

Global Separable Tapered Roller Bearing Market Growth 2023-2029

https://marketpublishers.com/r/G7A9A74E7FF5EN.html

Date: June 2023

Pages: 111

Price: US\$ 3,660.00 (Single User License)

ID: G7A9A74E7FF5EN

Abstracts

The report requires updating with new data and is sent in 48 hours after order is placed.

The global Separable Tapered Roller Bearing market size is projected to grow from US\$ million in 2022 to US\$ million in 2029; it is expected to grow at a CAGR of % from 2023 to 2029.

United States market for Separable Tapered Roller Bearing is estimated to increase from US\$ million in 2022 to US\$ million by 2029, at a CAGR of % from 2023 through 2029.

China market for Separable Tapered Roller Bearing is estimated to increase from US\$ million in 2022 to US\$ million by 2029, at a CAGR of % from 2023 through 2029.

Europe market for Separable Tapered Roller Bearing is estimated to increase from US\$ million in 2022 to US\$ million by 2029, at a CAGR of % from 2023 through 2029.

Global key Separable Tapered Roller Bearing players cover Timken, SKF, NTN, NSK, AmRoll, AST Bearings, Schaeffler, American Roller Bearing Company and THB Bearings, etc. In terms of revenue, the global two largest companies occupied for a share nearly % in 2022.

Separable tapered roller bearings generally use steel stamping solid pillar cages. The inner and outer rings of the bearings have tapered raceways, and the inner rollers are also tapered. The inner ring, rollers, and cage form the inner ring assembly and the outer ring. The inner ring, outer ring raceway generatrix and roller center line of the separable tapered roller bearing intersect with the axis of the bearing at one point to



bear the joint load.

LPI (LP Information)' newest research report, the "Separable Tapered Roller Bearing Industry Forecast" looks at past sales and reviews total world Separable Tapered Roller Bearing sales in 2022, providing a comprehensive analysis by region and market sector of projected Separable Tapered Roller Bearing sales for 2023 through 2029. With Separable Tapered Roller Bearing sales broken down by region, market sector and subsector, this report provides a detailed analysis in US\$ millions of the world Separable Tapered Roller Bearing industry.

This Insight Report provides a comprehensive analysis of the global Separable Tapered Roller Bearing landscape and highlights key trends related to product segmentation, company formation, revenue, and market share, latest development, and M&A activity. This report also analyzes the strategies of leading global companies with a focus on Separable Tapered Roller Bearing portfolios and capabilities, market entry strategies, market positions, and geographic footprints, to better understand these firms' unique position in an accelerating global Separable Tapered Roller Bearing market.

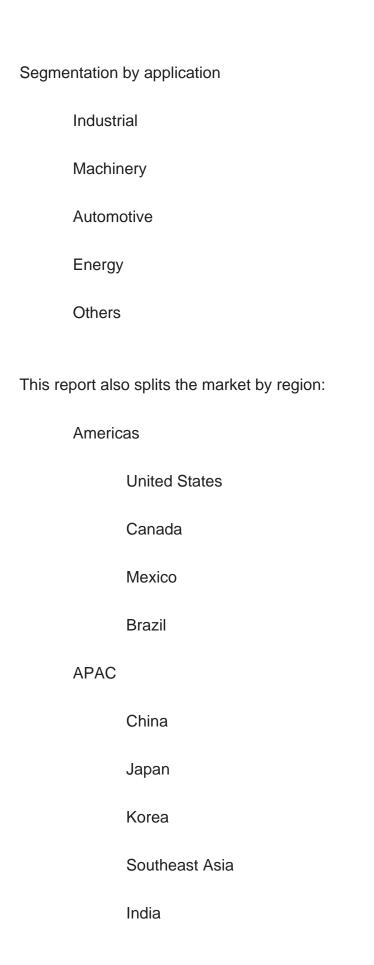
This Insight Report evaluates the key market trends, drivers, and affecting factors shaping the global outlook for Separable Tapered Roller Bearing and breaks down the forecast by type, by application, geography, and market size to highlight emerging pockets of opportunity. With a transparent methodology based on hundreds of bottom-up qualitative and quantitative market inputs, this study forecast offers a highly nuanced view of the current state and future trajectory in the global Separable Tapered Roller Bearing.

This report presents a comprehensive overview, market shares, and growth opportunities of Separable Tapered Roller Bearing market by product type, application, key manufacturers and key regions and countries.

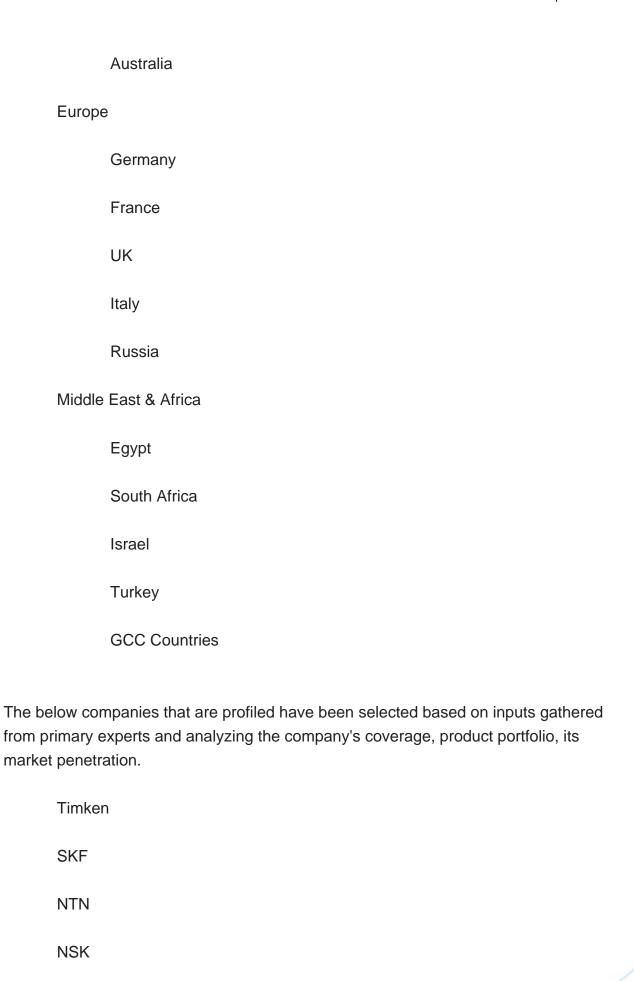
Market Segmentation:
Segmentation by type
Single Row
Double Row

Four Row

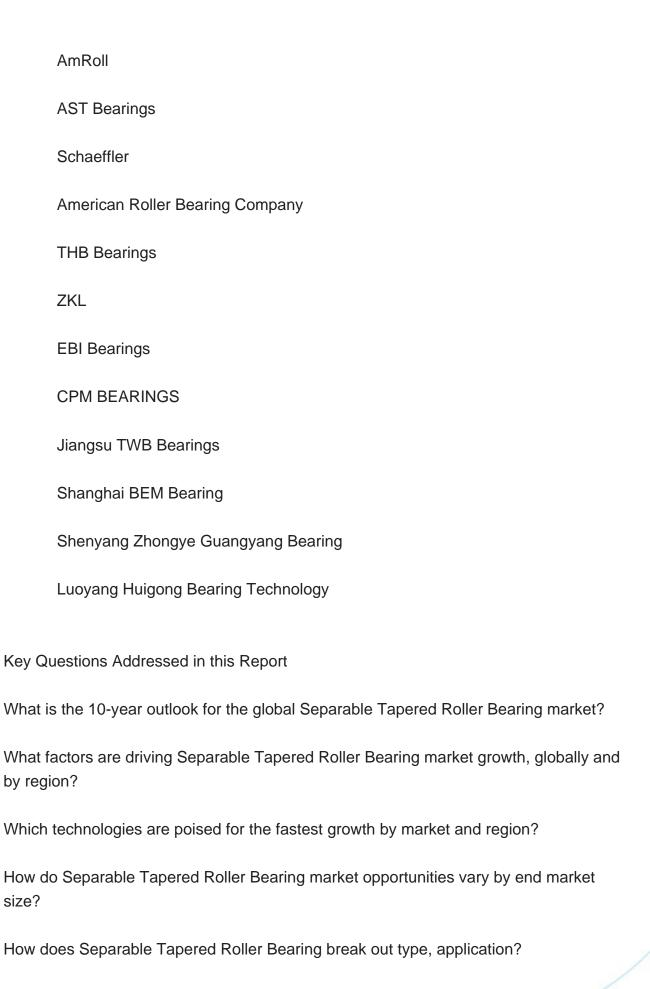














What are the influences of COVID-19 and Russia-Ukraine war?



Contents

1 SCOPE OF THE REPORT

- 1.1 Market Introduction
- 1.2 Years Considered
- 1.3 Research Objectives
- 1.4 Market Research Methodology
- 1.5 Research Process and Data Source
- 1.6 Economic Indicators
- 1.7 Currency Considered
- 1.8 Market Estimation Caveats

2 EXECUTIVE SUMMARY

- 2.1 World Market Overview
 - 2.1.1 Global Separable Tapered Roller Bearing Annual Sales 2018-2029
- 2.1.2 World Current & Future Analysis for Separable Tapered Roller Bearing by Geographic Region, 2018, 2022 & 2029
- 2.1.3 World Current & Future Analysis for Separable Tapered Roller Bearing by Country/Region, 2018, 2022 & 2029
- 2.2 Separable Tapered Roller Bearing Segment by Type
 - 2.2.1 Single Row
 - 2.2.2 Double Row
 - 2.2.3 Four Row
- 2.3 Separable Tapered Roller Bearing Sales by Type
- 2.3.1 Global Separable Tapered Roller Bearing Sales Market Share by Type (2018-2023)
- 2.3.2 Global Separable Tapered Roller Bearing Revenue and Market Share by Type (2018-2023)
- 2.3.3 Global Separable Tapered Roller Bearing Sale Price by Type (2018-2023)
- 2.4 Separable Tapered Roller Bearing Segment by Application
 - 2.4.1 Industrial
 - 2.4.2 Machinery
 - 2.4.3 Automotive
 - 2.4.4 Energy
 - 2.4.5 Others
- 2.5 Separable Tapered Roller Bearing Sales by Application
 - 2.5.1 Global Separable Tapered Roller Bearing Sale Market Share by Application



(2018-2023)

- 2.5.2 Global Separable Tapered Roller Bearing Revenue and Market Share by Application (2018-2023)
- 2.5.3 Global Separable Tapered Roller Bearing Sale Price by Application (2018-2023)

3 GLOBAL SEPARABLE TAPERED ROLLER BEARING BY COMPANY

- 3.1 Global Separable Tapered Roller Bearing Breakdown Data by Company
- 3.1.1 Global Separable Tapered Roller Bearing Annual Sales by Company (2018-2023)
- 3.1.2 Global Separable Tapered Roller Bearing Sales Market Share by Company (2018-2023)
- 3.2 Global Separable Tapered Roller Bearing Annual Revenue by Company (2018-2023)
 - 3.2.1 Global Separable Tapered Roller Bearing Revenue by Company (2018-2023)
- 3.2.2 Global Separable Tapered Roller Bearing Revenue Market Share by Company (2018-2023)
- 3.3 Global Separable Tapered Roller Bearing Sale Price by Company
- 3.4 Key Manufacturers Separable Tapered Roller Bearing Producing Area Distribution, Sales Area, Product Type
- 3.4.1 Key Manufacturers Separable Tapered Roller Bearing Product Location Distribution
- 3.4.2 Players Separable Tapered Roller Bearing Products Offered
- 3.5 Market Concentration Rate Analysis
 - 3.5.1 Competition Landscape Analysis
 - 3.5.2 Concentration Ratio (CR3, CR5 and CR10) & (2018-2023)
- 3.6 New Products and Potential Entrants
- 3.7 Mergers & Acquisitions, Expansion

4 WORLD HISTORIC REVIEW FOR SEPARABLE TAPERED ROLLER BEARING BY GEOGRAPHIC REGION

- 4.1 World Historic Separable Tapered Roller Bearing Market Size by Geographic Region (2018-2023)
- 4.1.1 Global Separable Tapered Roller Bearing Annual Sales by Geographic Region (2018-2023)
- 4.1.2 Global Separable Tapered Roller Bearing Annual Revenue by Geographic Region (2018-2023)
- 4.2 World Historic Separable Tapered Roller Bearing Market Size by Country/Region



(2018-2023)

- 4.2.1 Global Separable Tapered Roller Bearing Annual Sales by Country/Region (2018-2023)
- 4.2.2 Global Separable Tapered Roller Bearing Annual Revenue by Country/Region (2018-2023)
- 4.3 Americas Separable Tapered Roller Bearing Sales Growth
- 4.4 APAC Separable Tapered Roller Bearing Sales Growth
- 4.5 Europe Separable Tapered Roller Bearing Sales Growth
- 4.6 Middle East & Africa Separable Tapered Roller Bearing Sales Growth

5 AMERICAS

- 5.1 Americas Separable Tapered Roller Bearing Sales by Country
 - 5.1.1 Americas Separable Tapered Roller Bearing Sales by Country (2018-2023)
- 5.1.2 Americas Separable Tapered Roller Bearing Revenue by Country (2018-2023)
- 5.2 Americas Separable Tapered Roller Bearing Sales by Type
- 5.3 Americas Separable Tapered Roller Bearing Sales by Application
- 5.4 United States
- 5.5 Canada
- 5.6 Mexico
- 5.7 Brazil

6 APAC

- 6.1 APAC Separable Tapered Roller Bearing Sales by Region
 - 6.1.1 APAC Separable Tapered Roller Bearing Sales by Region (2018-2023)
 - 6.1.2 APAC Separable Tapered Roller Bearing Revenue by Region (2018-2023)
- 6.2 APAC Separable Tapered Roller Bearing Sales by Type
- 6.3 APAC Separable Tapered Roller Bearing Sales by Application
- 6.4 China
- 6.5 Japan
- 6.6 South Korea
- 6.7 Southeast Asia
- 6.8 India
- 6.9 Australia
- 6.10 China Taiwan

7 EUROPE



- 7.1 Europe Separable Tapered Roller Bearing by Country
 - 7.1.1 Europe Separable Tapered Roller Bearing Sales by Country (2018-2023)
 - 7.1.2 Europe Separable Tapered Roller Bearing Revenue by Country (2018-2023)
- 7.2 Europe Separable Tapered Roller Bearing Sales by Type
- 7.3 Europe Separable Tapered Roller Bearing Sales by Application
- 7.4 Germany
- 7.5 France
- 7.6 UK
- 7.7 Italy
- 7.8 Russia

8 MIDDLE EAST & AFRICA

- 8.1 Middle East & Africa Separable Tapered Roller Bearing by Country
- 8.1.1 Middle East & Africa Separable Tapered Roller Bearing Sales by Country (2018-2023)
- 8.1.2 Middle East & Africa Separable Tapered Roller Bearing Revenue by Country (2018-2023)
- 8.2 Middle East & Africa Separable Tapered Roller Bearing Sales by Type
- 8.3 Middle East & Africa Separable Tapered Roller Bearing Sales by Application
- 8.4 Egypt
- 8.5 South Africa
- 8.6 Israel
- 8.7 Turkey
- 8.8 GCC Countries

9 MARKET DRIVERS, CHALLENGES AND TRENDS

- 9.1 Market Drivers & Growth Opportunities
- 9.2 Market Challenges & Risks
- 9.3 Industry Trends

10 MANUFACTURING COST STRUCTURE ANALYSIS

- 10.1 Raw Material and Suppliers
- 10.2 Manufacturing Cost Structure Analysis of Separable Tapered Roller Bearing
- 10.3 Manufacturing Process Analysis of Separable Tapered Roller Bearing
- 10.4 Industry Chain Structure of Separable Tapered Roller Bearing



11 MARKETING, DISTRIBUTORS AND CUSTOMER

- 11.1 Sales Channel
 - 11.1.1 Direct Channels
 - 11.1.2 Indirect Channels
- 11.2 Separable Tapered Roller Bearing Distributors
- 11.3 Separable Tapered Roller Bearing Customer

12 WORLD FORECAST REVIEW FOR SEPARABLE TAPERED ROLLER BEARING BY GEOGRAPHIC REGION

- 12.1 Global Separable Tapered Roller Bearing Market Size Forecast by Region
 - 12.1.1 Global Separable Tapered Roller Bearing Forecast by Region (2024-2029)
- 12.1.2 Global Separable Tapered Roller Bearing Annual Revenue Forecast by Region (2024-2029)
- 12.2 Americas Forecast by Country
- 12.3 APAC Forecast by Region
- 12.4 Europe Forecast by Country
- 12.5 Middle East & Africa Forecast by Country
- 12.6 Global Separable Tapered Roller Bearing Forecast by Type
- 12.7 Global Separable Tapered Roller Bearing Forecast by Application

13 KEY PLAYERS ANALYSIS

- 13.1 Timken
 - 13.1.1 Timken Company Information
 - 13.1.2 Timken Separable Tapered Roller Bearing Product Portfolios and Specifications
- 13.1.3 Timken Separable Tapered Roller Bearing Sales, Revenue, Price and Gross Margin (2018-2023)
 - 13.1.4 Timken Main Business Overview
 - 13.1.5 Timken Latest Developments
- 13.2 SKF
 - 13.2.1 SKF Company Information
 - 13.2.2 SKF Separable Tapered Roller Bearing Product Portfolios and Specifications
- 13.2.3 SKF Separable Tapered Roller Bearing Sales, Revenue, Price and Gross
- Margin (2018-2023)
 - 13.2.4 SKF Main Business Overview
 - 13.2.5 SKF Latest Developments
- 13.3 NTN



- 13.3.1 NTN Company Information
- 13.3.2 NTN Separable Tapered Roller Bearing Product Portfolios and Specifications
- 13.3.3 NTN Separable Tapered Roller Bearing Sales, Revenue, Price and Gross Margin (2018-2023)
 - 13.3.4 NTN Main Business Overview
 - 13.3.5 NTN Latest Developments
- 13.4 NSK
 - 13.4.1 NSK Company Information
 - 13.4.2 NSK Separable Tapered Roller Bearing Product Portfolios and Specifications
- 13.4.3 NSK Separable Tapered Roller Bearing Sales, Revenue, Price and Gross Margin (2018-2023)
 - 13.4.4 NSK Main Business Overview
 - 13.4.5 NSK Latest Developments
- 13.5 AmRoll
 - 13.5.1 AmRoll Company Information
 - 13.5.2 AmRoll Separable Tapered Roller Bearing Product Portfolios and Specifications
- 13.5.3 AmRoll Separable Tapered Roller Bearing Sales, Revenue, Price and Gross Margin (2018-2023)
 - 13.5.4 AmRoll Main Business Overview
 - 13.5.5 AmRoll Latest Developments
- 13.6 AST Bearings
 - 13.6.1 AST Bearings Company Information
- 13.6.2 AST Bearings Separable Tapered Roller Bearing Product Portfolios and Specifications
- 13.6.3 AST Bearings Separable Tapered Roller Bearing Sales, Revenue, Price and Gross Margin (2018-2023)
 - 13.6.4 AST Bearings Main Business Overview
 - 13.6.5 AST Bearings Latest Developments
- 13.7 Schaeffler
 - 13.7.1 Schaeffler Company Information
- 13.7.2 Schaeffler Separable Tapered Roller Bearing Product Portfolios and Specifications
- 13.7.3 Schaeffler Separable Tapered Roller Bearing Sales, Revenue, Price and Gross Margin (2018-2023)
 - 13.7.4 Schaeffler Main Business Overview
 - 13.7.5 Schaeffler Latest Developments
- 13.8 American Roller Bearing Company
- 13.8.1 American Roller Bearing Company Company Information
- 13.8.2 American Roller Bearing Company Separable Tapered Roller Bearing Product



Portfolios and Specifications

- 13.8.3 American Roller Bearing Company Separable Tapered Roller Bearing Sales, Revenue, Price and Gross Margin (2018-2023)
 - 13.8.4 American Roller Bearing Company Main Business Overview
- 13.8.5 American Roller Bearing Company Latest Developments
- 13.9 THB Bearings
 - 13.9.1 THB Bearings Company Information
- 13.9.2 THB Bearings Separable Tapered Roller Bearing Product Portfolios and Specifications
- 13.9.3 THB Bearings Separable Tapered Roller Bearing Sales, Revenue, Price and Gross Margin (2018-2023)
 - 13.9.4 THB Bearings Main Business Overview
 - 13.9.5 THB Bearings Latest Developments
- 13.10 ZKL
 - 13.10.1 ZKL Company Information
 - 13.10.2 ZKL Separable Tapered Roller Bearing Product Portfolios and Specifications
- 13.10.3 ZKL Separable Tapered Roller Bearing Sales, Revenue, Price and Gross Margin (2018-2023)
 - 13.10.4 ZKL Main Business Overview
 - 13.10.5 ZKL Latest Developments
- 13.11 EBI Bearings
 - 13.11.1 EBI Bearings Company Information
- 13.11.2 EBI Bearings Separable Tapered Roller Bearing Product Portfolios and Specifications
- 13.11.3 EBI Bearings Separable Tapered Roller Bearing Sales, Revenue, Price and Gross Margin (2018-2023)
 - 13.11.4 EBI Bearings Main Business Overview
 - 13.11.5 EBI Bearings Latest Developments
- 13.12 CPM BEARINGS
 - 13.12.1 CPM BEARINGS Company Information
- 13.12.2 CPM BEARINGS Separable Tapered Roller Bearing Product Portfolios and Specifications
- 13.12.3 CPM BEARINGS Separable Tapered Roller Bearing Sales, Revenue, Price and Gross Margin (2018-2023)
 - 13.12.4 CPM BEARINGS Main Business Overview
 - 13.12.5 CPM BEARINGS Latest Developments
- 13.13 Jiangsu TWB Bearings
 - 13.13.1 Jiangsu TWB Bearings Company Information
- 13.13.2 Jiangsu TWB Bearings Separable Tapered Roller Bearing Product Portfolios



and Specifications

- 13.13.3 Jiangsu TWB Bearings Separable Tapered Roller Bearing Sales, Revenue, Price and Gross Margin (2018-2023)
 - 13.13.4 Jiangsu TWB Bearings Main Business Overview
 - 13.13.5 Jiangsu TWB Bearings Latest Developments
- 13.14 Shanghai BEM Bearing
 - 13.14.1 Shanghai BEM Bearing Company Information
- 13.14.2 Shanghai BEM Bearing Separable Tapered Roller Bearing Product Portfolios and Specifications
- 13.14.3 Shanghai BEM Bearing Separable Tapered Roller Bearing Sales, Revenue, Price and Gross Margin (2018-2023)
 - 13.14.4 Shanghai BEM Bearing Main Business Overview
 - 13.14.5 Shanghai BEM Bearing Latest Developments
- 13.15 Shenyang Zhongye Guangyang Bearing
- 13.15.1 Shenyang Zhongye Guangyang Bearing Company Information
- 13.15.2 Shenyang Zhongye Guangyang Bearing Separable Tapered Roller Bearing Product Portfolios and Specifications
- 13.15.3 Shenyang Zhongye Guangyang Bearing Separable Tapered Roller Bearing Sales, Revenue, Price and Gross Margin (2018-2023)
 - 13.15.4 Shenyang Zhongye Guangyang Bearing Main Business Overview
 - 13.15.5 Shenyang Zhongye Guangyang Bearing Latest Developments
- 13.16 Luoyang Huigong Bearing Technology
 - 13.16.1 Luoyang Huigong Bearing Technology Company Information
- 13.16.2 Luoyang Huigong Bearing Technology Separable Tapered Roller Bearing Product Portfolios and Specifications
- 13.16.3 Luoyang Huigong Bearing Technology Separable Tapered Roller Bearing Sales, Revenue, Price and Gross Margin (2018-2023)
 - 13.16.4 Luoyang Huigong Bearing Technology Main Business Overview
 - 13.16.5 Luoyang Huigong Bearing Technology Latest Developments

14 RESEARCH FINDINGS AND CONCLUSION



List Of Tables

LIST OF TABLES

- Table 1. Separable Tapered Roller Bearing Annual Sales CAGR by Geographic Region (2018, 2022 & 2029) & (\$ millions)
- Table 2. Separable Tapered Roller Bearing Annual Sales CAGR by Country/Region (2018, 2022 & 2029) & (\$ millions)
- Table 3. Major Players of Single Row
- Table 4. Major Players of Double Row
- Table 5. Major Players of Four Row
- Table 6. Global Separable Tapered Roller Bearing Sales by Type (2018-2023) & (Units)
- Table 7. Global Separable Tapered Roller Bearing Sales Market Share by Type (2018-2023)
- Table 8. Global Separable Tapered Roller Bearing Revenue by Type (2018-2023) & (\$ million)
- Table 9. Global Separable Tapered Roller Bearing Revenue Market Share by Type (2018-2023)
- Table 10. Global Separable Tapered Roller Bearing Sale Price by Type (2018-2023) & (US\$/Unit)
- Table 11. Global Separable Tapered Roller Bearing Sales by Application (2018-2023) & (Units)
- Table 12. Global Separable Tapered Roller Bearing Sales Market Share by Application (2018-2023)
- Table 13. Global Separable Tapered Roller Bearing Revenue by Application (2018-2023)
- Table 14. Global Separable Tapered Roller Bearing Revenue Market Share by Application (2018-2023)
- Table 15. Global Separable Tapered Roller Bearing Sale Price by Application (2018-2023) & (US\$/Unit)
- Table 16. Global Separable Tapered Roller Bearing Sales by Company (2018-2023) & (Units)
- Table 17. Global Separable Tapered Roller Bearing Sales Market Share by Company (2018-2023)
- Table 18. Global Separable Tapered Roller Bearing Revenue by Company (2018-2023) (\$ Millions)
- Table 19. Global Separable Tapered Roller Bearing Revenue Market Share by Company (2018-2023)
- Table 20. Global Separable Tapered Roller Bearing Sale Price by Company



(2018-2023) & (US\$/Unit)

Table 21. Key Manufacturers Separable Tapered Roller Bearing Producing Area Distribution and Sales Area

Table 22. Players Separable Tapered Roller Bearing Products Offered

Table 23. Separable Tapered Roller Bearing Concentration Ratio (CR3, CR5 and CR10) & (2018-2023)

Table 24. New Products and Potential Entrants

Table 25. Mergers & Acquisitions, Expansion

Table 26. Global Separable Tapered Roller Bearing Sales by Geographic Region (2018-2023) & (Units)

Table 27. Global Separable Tapered Roller Bearing Sales Market Share Geographic Region (2018-2023)

Table 28. Global Separable Tapered Roller Bearing Revenue by Geographic Region (2018-2023) & (\$ millions)

Table 29. Global Separable Tapered Roller Bearing Revenue Market Share by Geographic Region (2018-2023)

Table 30. Global Separable Tapered Roller Bearing Sales by Country/Region (2018-2023) & (Units)

Table 31. Global Separable Tapered Roller Bearing Sales Market Share by Country/Region (2018-2023)

Table 32. Global Separable Tapered Roller Bearing Revenue by Country/Region (2018-2023) & (\$ millions)

Table 33. Global Separable Tapered Roller Bearing Revenue Market Share by Country/Region (2018-2023)

Table 34. Americas Separable Tapered Roller Bearing Sales by Country (2018-2023) & (Units)

Table 35. Americas Separable Tapered Roller Bearing Sales Market Share by Country (2018-2023)

Table 36. Americas Separable Tapered Roller Bearing Revenue by Country (2018-2023) & (\$ Millions)

Table 37. Americas Separable Tapered Roller Bearing Revenue Market Share by Country (2018-2023)

Table 38. Americas Separable Tapered Roller Bearing Sales by Type (2018-2023) & (Units)

Table 39. Americas Separable Tapered Roller Bearing Sales by Application (2018-2023) & (Units)

Table 40. APAC Separable Tapered Roller Bearing Sales by Region (2018-2023) & (Units)

Table 41. APAC Separable Tapered Roller Bearing Sales Market Share by Region



(2018-2023)

Table 42. APAC Separable Tapered Roller Bearing Revenue by Region (2018-2023) & (\$ Millions)

Table 43. APAC Separable Tapered Roller Bearing Revenue Market Share by Region (2018-2023)

Table 44. APAC Separable Tapered Roller Bearing Sales by Type (2018-2023) & (Units)

Table 45. APAC Separable Tapered Roller Bearing Sales by Application (2018-2023) & (Units)

Table 46. Europe Separable Tapered Roller Bearing Sales by Country (2018-2023) & (Units)

Table 47. Europe Separable Tapered Roller Bearing Sales Market Share by Country (2018-2023)

Table 48. Europe Separable Tapered Roller Bearing Revenue by Country (2018-2023) & (\$ Millions)

Table 49. Europe Separable Tapered Roller Bearing Revenue Market Share by Country (2018-2023)

Table 50. Europe Separable Tapered Roller Bearing Sales by Type (2018-2023) & (Units)

Table 51. Europe Separable Tapered Roller Bearing Sales by Application (2018-2023) & (Units)

Table 52. Middle East & Africa Separable Tapered Roller Bearing Sales by Country (2018-2023) & (Units)

Table 53. Middle East & Africa Separable Tapered Roller Bearing Sales Market Share by Country (2018-2023)

Table 54. Middle East & Africa Separable Tapered Roller Bearing Revenue by Country (2018-2023) & (\$ Millions)

Table 55. Middle East & Africa Separable Tapered Roller Bearing Revenue Market Share by Country (2018-2023)

Table 56. Middle East & Africa Separable Tapered Roller Bearing Sales by Type (2018-2023) & (Units)

Table 57. Middle East & Africa Separable Tapered Roller Bearing Sales by Application (2018-2023) & (Units)

Table 58. Key Market Drivers & Growth Opportunities of Separable Tapered Roller Bearing

Table 59. Key Market Challenges & Risks of Separable Tapered Roller Bearing

Table 60. Key Industry Trends of Separable Tapered Roller Bearing

Table 61. Separable Tapered Roller Bearing Raw Material

Table 62. Key Suppliers of Raw Materials



- Table 63. Separable Tapered Roller Bearing Distributors List
- Table 64. Separable Tapered Roller Bearing Customer List
- Table 65. Global Separable Tapered Roller Bearing Sales Forecast by Region (2024-2029) & (Units)
- Table 66. Global Separable Tapered Roller Bearing Revenue Forecast by Region (2024-2029) & (\$ millions)
- Table 67. Americas Separable Tapered Roller Bearing Sales Forecast by Country (2024-2029) & (Units)
- Table 68. Americas Separable Tapered Roller Bearing Revenue Forecast by Country (2024-2029) & (\$ millions)
- Table 69. APAC Separable Tapered Roller Bearing Sales Forecast by Region (2024-2029) & (Units)
- Table 70. APAC Separable Tapered Roller Bearing Revenue Forecast by Region (2024-2029) & (\$ millions)
- Table 71. Europe Separable Tapered Roller Bearing Sales Forecast by Country (2024-2029) & (Units)
- Table 72. Europe Separable Tapered Roller Bearing Revenue Forecast by Country (2024-2029) & (\$ millions)
- Table 73. Middle East & Africa Separable Tapered Roller Bearing Sales Forecast by Country (2024-2029) & (Units)
- Table 74. Middle East & Africa Separable Tapered Roller Bearing Revenue Forecast by Country (2024-2029) & (\$ millions)
- Table 75. Global Separable Tapered Roller Bearing Sales Forecast by Type (2024-2029) & (Units)
- Table 76. Global Separable Tapered Roller Bearing Revenue Forecast by Type (2024-2029) & (\$ Millions)
- Table 77. Global Separable Tapered Roller Bearing Sales Forecast by Application (2024-2029) & (Units)
- Table 78. Global Separable Tapered Roller Bearing Revenue Forecast by Application (2024-2029) & (\$ Millions)
- Table 79. Timken Basic Information, Separable Tapered Roller Bearing Manufacturing Base, Sales Area and Its Competitors
- Table 80. Timken Separable Tapered Roller Bearing Product Portfolios and Specifications
- Table 81. Timken Separable Tapered Roller Bearing Sales (Units), Revenue (\$ Million), Price (US\$/Unit) and Gross Margin (2018-2023)
- Table 82. Timken Main Business
- Table 83. Timken Latest Developments
- Table 84. SKF Basic Information, Separable Tapered Roller Bearing Manufacturing



Base, Sales Area and Its Competitors

Table 85. SKF Separable Tapered Roller Bearing Product Portfolios and Specifications

Table 86. SKF Separable Tapered Roller Bearing Sales (Units), Revenue (\$ Million),

Price (US\$/Unit) and Gross Margin (2018-2023)

Table 87. SKF Main Business

Table 88. SKF Latest Developments

Table 89. NTN Basic Information, Separable Tapered Roller Bearing Manufacturing

Base, Sales Area and Its Competitors

Table 90. NTN Separable Tapered Roller Bearing Product Portfolios and Specifications

Table 91. NTN Separable Tapered Roller Bearing Sales (Units), Revenue (\$ Million),

Price (US\$/Unit) and Gross Margin (2018-2023)

Table 92. NTN Main Business

Table 93. NTN Latest Developments

Table 94. NSK Basic Information, Separable Tapered Roller Bearing Manufacturing

Base, Sales Area and Its Competitors

Table 95. NSK Separable Tapered Roller Bearing Product Portfolios and Specifications

Table 96. NSK Separable Tapered Roller Bearing Sales (Units), Revenue (\$ Million),

Price (US\$/Unit) and Gross Margin (2018-2023)

Table 97. NSK Main Business

Table 98. NSK Latest Developments

Table 99. AmRoll Basic Information, Separable Tapered Roller Bearing Manufacturing

Base, Sales Area and Its Competitors

Table 100. AmRoll Separable Tapered Roller Bearing Product Portfolios and

Specifications

Table 101. AmRoll Separable Tapered Roller Bearing Sales (Units), Revenue (\$

Million), Price (US\$/Unit) and Gross Margin (2018-2023)

Table 102. AmRoll Main Business

Table 103. AmRoll Latest Developments

Table 104. AST Bearings Basic Information, Separable Tapered Roller Bearing

Manufacturing Base, Sales Area and Its Competitors

Table 105. AST Bearings Separable Tapered Roller Bearing Product Portfolios and

Specifications

Table 106. AST Bearings Separable Tapered Roller Bearing Sales (Units), Revenue (\$

Million), Price (US\$/Unit) and Gross Margin (2018-2023)

Table 107. AST Bearings Main Business

Table 108. AST Bearings Latest Developments

Table 109. Schaeffler Basic Information, Separable Tapered Roller Bearing

Manufacturing Base, Sales Area and Its Competitors

Table 110. Schaeffler Separable Tapered Roller Bearing Product Portfolios and



Specifications

Table 111. Schaeffler Separable Tapered Roller Bearing Sales (Units), Revenue (\$ Million), Price (US\$/Unit) and Gross Margin (2018-2023)

Table 112. Schaeffler Main Business

Table 113. Schaeffler Latest Developments

Table 114. American Roller Bearing Company Basic Information, Separable Tapered

Roller Bearing Manufacturing Base, Sales Area and Its Competitors

Table 115. American Roller Bearing Company Separable Tapered Roller Bearing Product Portfolios and Specifications

Table 116. American Roller Bearing Company Separable Tapered Roller Bearing Sales (Units), Revenue (\$ Million), Price (US\$/Unit) and Gross Margin (2018-2023)

Table 117. American Roller Bearing Company Main Business

Table 118. American Roller Bearing Company Latest Developments

Table 119. THB Bearings Basic Information, Separable Tapered Roller Bearing Manufacturing Base, Sales Area and Its Competitors

Table 120. THB Bearings Separable Tapered Roller Bearing Product Portfolios and Specifications

Table 121. THB Bearings Separable Tapered Roller Bearing Sales (Units), Revenue (\$ Million), Price (US\$/Unit) and Gross Margin (2018-2023)

Table 122. THB Bearings Main Business

Table 123. THB Bearings Latest Developments

Table 124. ZKL Basic Information, Separable Tapered Roller Bearing Manufacturing Base, Sales Area and Its Competitors

Table 125. ZKL Separable Tapered Roller Bearing Product Portfolios and Specifications

Table 126. ZKL Separable Tapered Roller Bearing Sales (Units), Revenue (\$ Million),

Price (US\$/Unit) and Gross Margin (2018-2023)

Table 127. ZKL Main Business

Table 128. ZKL Latest Developments

Table 129. EBI Bearings Basic Information, Separable Tapered Roller Bearing Manufacturing Base, Sales Area and Its Competitors

Table 130. EBI Bearings Separable Tapered Roller Bearing Product Portfolios and Specifications

Table 131. EBI Bearings Separable Tapered Roller Bearing Sales (Units), Revenue (\$ Million), Price (US\$/Unit) and Gross Margin (2018-2023)

Table 132. EBI Bearings Main Business

Table 133. EBI Bearings Latest Developments

Table 134. CPM BEARINGS Basic Information, Separable Tapered Roller Bearing Manufacturing Base, Sales Area and Its Competitors

Table 135. CPM BEARINGS Separable Tapered Roller Bearing Product Portfolios and



Specifications

Table 136. CPM BEARINGS Separable Tapered Roller Bearing Sales (Units), Revenue (\$ Million), Price (US\$/Unit) and Gross Margin (2018-2023)

Table 137. CPM BEARINGS Main Business

Table 138. CPM BEARINGS Latest Developments

Table 139. Jiangsu TWB Bearings Basic Information, Separable Tapered Roller Bearing Manufacturing Base, Sales Area and Its Competitors

Table 140. Jiangsu TWB Bearings Separable Tapered Roller Bearing Product Portfolios and Specifications

Table 141. Jiangsu TWB Bearings Separable Tapered Roller Bearing Sales (Units),

Revenue (\$ Million), Price (US\$/Unit) and Gross Margin (2018-2023)

Table 142. Jiangsu TWB Bearings Main Business

Table 143. Jiangsu TWB Bearings Latest Developments

Table 144. Shanghai BEM Bearing Basic Information, Separable Tapered Roller

Bearing Manufacturing Base, Sales Area and Its Competitors

Table 145. Shanghai BEM Bearing Separable Tapered Roller Bearing Product Portfolios and Specifications

Table 146. Shanghai BEM Bearing Separable Tapered Roller Bearing Sales (Units),

Revenue (\$ Million), Price (US\$/Unit) and Gross Margin (2018-2023)

Table 147. Shanghai BEM Bearing Main Business

Table 148. Shanghai BEM Bearing Latest Developments

Table 149. Shenyang Zhongye Guangyang Bearing Basic Information, Separable

Tapered Roller Bearing Manufacturing Base, Sales Area and Its Competitors

Table 150. Shenyang Zhongye Guangyang Bearing Separable Tapered Roller Bearing Product Portfolios and Specifications

Table 151. Shenyang Zhongye Guangyang Bearing Separable Tapered Roller Bearing

Sales (Units), Revenue (\$ Million), Price (US\$/Unit) and Gross Margin (2018-2023)

Table 152. Shenyang Zhongye Guangyang Bearing Main Business

Table 153. Shenyang Zhongye Guangyang Bearing Latest Developments

Table 154. Luoyang Huigong Bearing Technology Basic Information, Separable

Tapered Roller Bearing Manufacturing Base, Sales Area and Its Competitors

Table 155. Luoyang Huigong Bearing Technology Separable Tapered Roller Bearing Product Portfolios and Specifications

Table 156. Luoyang Huigong Bearing Technology Separable Tapered Roller Bearing

Sales (Units), Revenue (\$ Million), Price (US\$/Unit) and Gross Margin (2018-2023)

Table 157. Luoyang Huigong Bearing Technology Main Business

Table 158. Luoyang Huigong Bearing Technology Latest Developments



List Of Figures

LIST OF FIGURES

- Figure 1. Picture of Separable Tapered Roller Bearing
- Figure 2. Separable Tapered Roller Bearing Report Years Considered
- Figure 3. Research Objectives
- Figure 4. Research Methodology
- Figure 5. Research Process and Data Source
- Figure 6. Global Separable Tapered Roller Bearing Sales Growth Rate 2018-2029 (Units)
- Figure 7. Global Separable Tapered Roller Bearing Revenue Growth Rate 2018-2029 (\$ Millions)
- Figure 8. Separable Tapered Roller Bearing Sales by Region (2018, 2022 & 2029) & (\$ Millions)
- Figure 9. Product Picture of Single Row
- Figure 10. Product Picture of Double Row
- Figure 11. Product Picture of Four Row
- Figure 12. Global Separable Tapered Roller Bearing Sales Market Share by Type in 2022
- Figure 13. Global Separable Tapered Roller Bearing Revenue Market Share by Type (2018-2023)
- Figure 14. Separable Tapered Roller Bearing Consumed in Industrial
- Figure 15. Global Separable Tapered Roller Bearing Market: Industrial (2018-2023) & (Units)
- Figure 16. Separable Tapered Roller Bearing Consumed in Machinery
- Figure 17. Global Separable Tapered Roller Bearing Market: Machinery (2018-2023) & (Units)
- Figure 18. Separable Tapered Roller Bearing Consumed in Automotive
- Figure 19. Global Separable Tapered Roller Bearing Market: Automotive (2018-2023) & (Units)
- Figure 20. Separable Tapered Roller Bearing Consumed in Energy
- Figure 21. Global Separable Tapered Roller Bearing Market: Energy (2018-2023) & (Units)
- Figure 22. Separable Tapered Roller Bearing Consumed in Others
- Figure 23. Global Separable Tapered Roller Bearing Market: Others (2018-2023) & (Units)
- Figure 24. Global Separable Tapered Roller Bearing Sales Market Share by Application (2022)



- Figure 25. Global Separable Tapered Roller Bearing Revenue Market Share by Application in 2022
- Figure 26. Separable Tapered Roller Bearing Sales Market by Company in 2022 (Units)
- Figure 27. Global Separable Tapered Roller Bearing Sales Market Share by Company in 2022
- Figure 28. Separable Tapered Roller Bearing Revenue Market by Company in 2022 (\$ Million)
- Figure 29. Global Separable Tapered Roller Bearing Revenue Market Share by Company in 2022
- Figure 30. Global Separable Tapered Roller Bearing Sales Market Share by Geographic Region (2018-2023)
- Figure 31. Global Separable Tapered Roller Bearing Revenue Market Share by Geographic Region in 2022
- Figure 32. Americas Separable Tapered Roller Bearing Sales 2018-2023 (Units)
- Figure 33. Americas Separable Tapered Roller Bearing Revenue 2018-2023 (\$ Millions)
- Figure 34. APAC Separable Tapered Roller Bearing Sales 2018-2023 (Units)
- Figure 35. APAC Separable Tapered Roller Bearing Revenue 2018-2023 (\$ Millions)
- Figure 36. Europe Separable Tapered Roller Bearing Sales 2018-2023 (Units)
- Figure 37. Europe Separable Tapered Roller Bearing Revenue 2018-2023 (\$ Millions)
- Figure 38. Middle East & Africa Separable Tapered Roller Bearing Sales 2018-2023 (Units)
- Figure 39. Middle East & Africa Separable Tapered Roller Bearing Revenue 2018-2023 (\$ Millions)
- Figure 40. Americas Separable Tapered Roller Bearing Sales Market Share by Country in 2022
- Figure 41. Americas Separable Tapered Roller Bearing Revenue Market Share by Country in 2022
- Figure 42. Americas Separable Tapered Roller Bearing Sales Market Share by Type (2018-2023)
- Figure 43. Americas Separable Tapered Roller Bearing Sales Market Share by Application (2018-2023)
- Figure 44. United States Separable Tapered Roller Bearing Revenue Growth 2018-2023 (\$ Millions)
- Figure 45. Canada Separable Tapered Roller Bearing Revenue Growth 2018-2023 (\$ Millions)
- Figure 46. Mexico Separable Tapered Roller Bearing Revenue Growth 2018-2023 (\$ Millions)
- Figure 47. Brazil Separable Tapered Roller Bearing Revenue Growth 2018-2023 (\$ Millions)



- Figure 48. APAC Separable Tapered Roller Bearing Sales Market Share by Region in 2022
- Figure 49. APAC Separable Tapered Roller Bearing Revenue Market Share by Regions in 2022
- Figure 50. APAC Separable Tapered Roller Bearing Sales Market Share by Type (2018-2023)
- Figure 51. APAC Separable Tapered Roller Bearing Sales Market Share by Application (2018-2023)
- Figure 52. China Separable Tapered Roller Bearing Revenue Growth 2018-2023 (\$ Millions)
- Figure 53. Japan Separable Tapered Roller Bearing Revenue Growth 2018-2023 (\$ Millions)
- Figure 54. South Korea Separable Tapered Roller Bearing Revenue Growth 2018-2023 (\$ Millions)
- Figure 55. Southeast Asia Separable Tapered Roller Bearing Revenue Growth 2018-2023 (\$ Millions)
- Figure 56. India Separable Tapered Roller Bearing Revenue Growth 2018-2023 (\$ Millions)
- Figure 57. Australia Separable Tapered Roller Bearing Revenue Growth 2018-2023 (\$ Millions)
- Figure 58. China Taiwan Separable Tapered Roller Bearing Revenue Growth 2018-2023 (\$ Millions)
- Figure 59. Europe Separable Tapered Roller Bearing Sales Market Share by Country in 2022
- Figure 60. Europe Separable Tapered Roller Bearing Revenue Market Share by Country in 2022
- Figure 61. Europe Separable Tapered Roller Bearing Sales Market Share by Type (2018-2023)
- Figure 62. Europe Separable Tapered Roller Bearing Sales Market Share by Application (2018-2023)
- Figure 63. Germany Separable Tapered Roller Bearing Revenue Growth 2018-2023 (\$ Millions)
- Figure 64. France Separable Tapered Roller Bearing Revenue Growth 2018-2023 (\$ Millions)
- Figure 65. UK Separable Tapered Roller Bearing Revenue Growth 2018-2023 (\$ Millions)
- Figure 66. Italy Separable Tapered Roller Bearing Revenue Growth 2018-2023 (\$ Millions)
- Figure 67. Russia Separable Tapered Roller Bearing Revenue Growth 2018-2023 (\$



Millions)

Figure 68. Middle East & Africa Separable Tapered Roller Bearing Sales Market Share by Country in 2022

Figure 69. Middle East & Africa Separable Tapered Roller Bearing Revenue Market Share by Country in 2022

Figure 70. Middle East & Africa Separable Tapered Roller Bearing Sales Market Share by Type (2018-2023)

Figure 71. Middle East & Africa Separable Tapered Roller Bearing Sales Market Share by Application (2018-2023)

Figure 72. Egypt Separable Tapered Roller Bearing Revenue Growth 2018-2023 (\$ Millions)

Figure 73. South Africa Separable Tapered Roller Bearing Revenue Growth 2018-2023 (\$ Millions)

Figure 74. Israel Separable Tapered Roller Bearing Revenue Growth 2018-2023 (\$ Millions)

Figure 75. Turkey Separable Tapered Roller Bearing Revenue Growth 2018-2023 (\$ Millions)

Figure 76. GCC Country Separable Tapered Roller Bearing Revenue Growth 2018-2023 (\$ Millions)

Figure 77. Manufacturing Cost Structure Analysis of Separable Tapered Roller Bearing in 2022

Figure 78. Manufacturing Process Analysis of Separable Tapered Roller Bearing

Figure 79. Industry Chain Structure of Separable Tapered Roller Bearing

Figure 80. Channels of Distribution

Figure 81. Global Separable Tapered Roller Bearing Sales Market Forecast by Region (2024-2029)

Figure 82. Global Separable Tapered Roller Bearing Revenue Market Share Forecast by Region (2024-2029)

Figure 83. Global Separable Tapered Roller Bearing Sales Market Share Forecast by Type (2024-2029)

Figure 84. Global Separable Tapered Roller Bearing Revenue Market Share Forecast by Type (2024-2029)

Figure 85. Global Separable Tapered Roller Bearing Sales Market Share Forecast by Application (2024-2029)

Figure 86. Global Separable Tapered Roller Bearing Revenue Market Share Forecast by Application (2024-2029)



I would like to order

Product name: Global Separable Tapered Roller Bearing Market Growth 2023-2029

Product link: https://marketpublishers.com/r/G7A9A74E7FF5EN.html

Price: US\$ 3,660.00 (Single User License / Electronic Delivery)

If you want to order Corporate License or Hard Copy, please, contact our Customer

Service:

info@marketpublishers.com

Payment

First name: Last name:

To pay by Credit Card (Visa, MasterCard, American Express, PayPal), please, click button on product page https://marketpublishers.com/r/G7A9A74E7FF5EN.html

To pay by Wire Transfer, please, fill in your contact details in the form below:

Email:	
Company:	
Address:	
City:	
Zip code:	
Country:	
Tel:	
Fax:	
Your message:	
	**All fields are required
	Custumer signature

To place an order via fax simply print this form, fill in the information below and fax the completed form to +44 20 7900 3970

& Conditions at https://marketpublishers.com/docs/terms.html

Please, note that by ordering from marketpublishers.com you are agreeing to our Terms