

## **Global Senior Sports Shoes Market Growth 2024-2030**

https://marketpublishers.com/r/G150DEE149D3EN.html

Date: July 2024

Pages: 118

Price: US\$ 3,660.00 (Single User License)

ID: G150DEE149D3EN

## **Abstracts**

The report requires updating with new data and is sent in 48 hours after order is placed.

Senior sports shoes are designed to improve the walking comfort and safety of the elderly and help them better enjoy the fun of life and sports.

The global Senior Sports Shoes market size is projected to grow from US\$ million in 2024 to US\$ million in 2030; it is expected to grow at a CAGR of %from 2024 to 2030.

LP Information, Inc. (LPI) 'newest research report, the "Senior Sports Shoes Industry Forecast" looks at past sales and reviews total world Senior Sports Shoes sales in 2023, providing a comprehensive analysis by region and market sector of projected Senior Sports Shoes sales for 2024 through 2030. With Senior Sports Shoes sales broken down by region, market sector and sub-sector, this report provides a detailed analysis in US\$ millions of the world Senior Sports Shoes industry.

This Insight Report provides a comprehensive analysis of the global Senior Sports Shoes landscape and highlights key trends related to product segmentation, company formation, revenue, and market share, latest development, and M&A activity. This report also analyzes the strategies of leading global companies with a focus on Senior Sports Shoes portfolios and capabilities, market entry strategies, market positions, and geographic footprints, to better understand these firms' unique position in an accelerating global Senior Sports Shoes market.

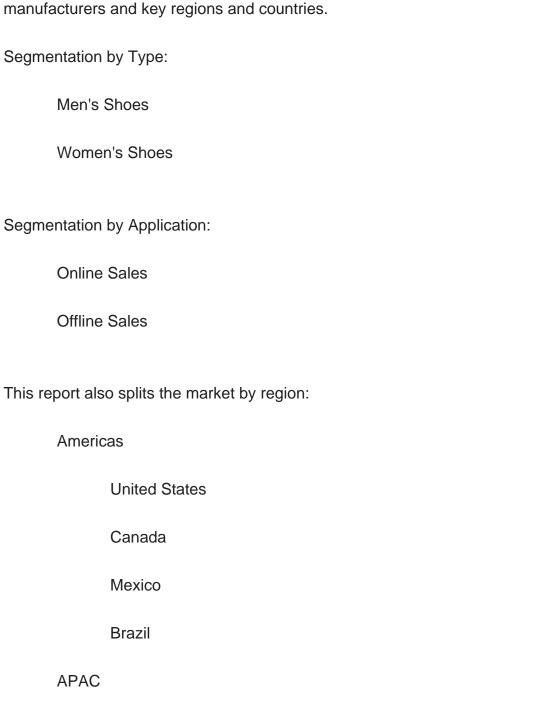
This Insight Report evaluates the key market trends, drivers, and affecting factors shaping the global outlook for Senior Sports Shoes and breaks down the forecast by Type, by Application, geography, and market size to highlight emerging pockets of opportunity. With a transparent methodology based on hundreds of bottom-up qualitative and quantitative market inputs, this study forecast offers a highly nuanced



view of the current state and future trajectory in the global Senior Sports Shoes.

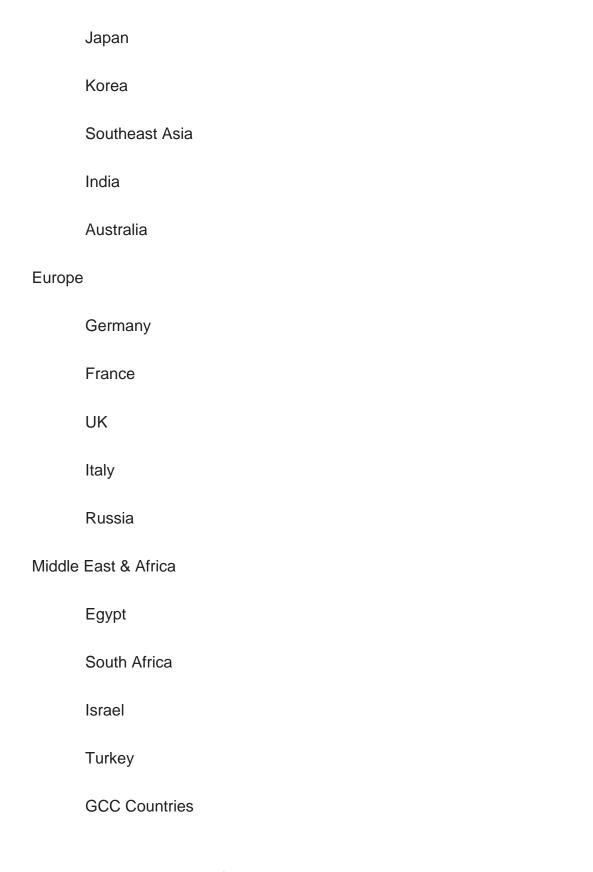
Sports shoes for the elderly are designed to improve the walking comfort and safety of the elderly and help them better enjoy the fun of life and sports.

This report presents a comprehensive overview, market shares, and growth opportunities of Senior Sports Shoes market by product type, application, key manufacturers and key regions and countries.



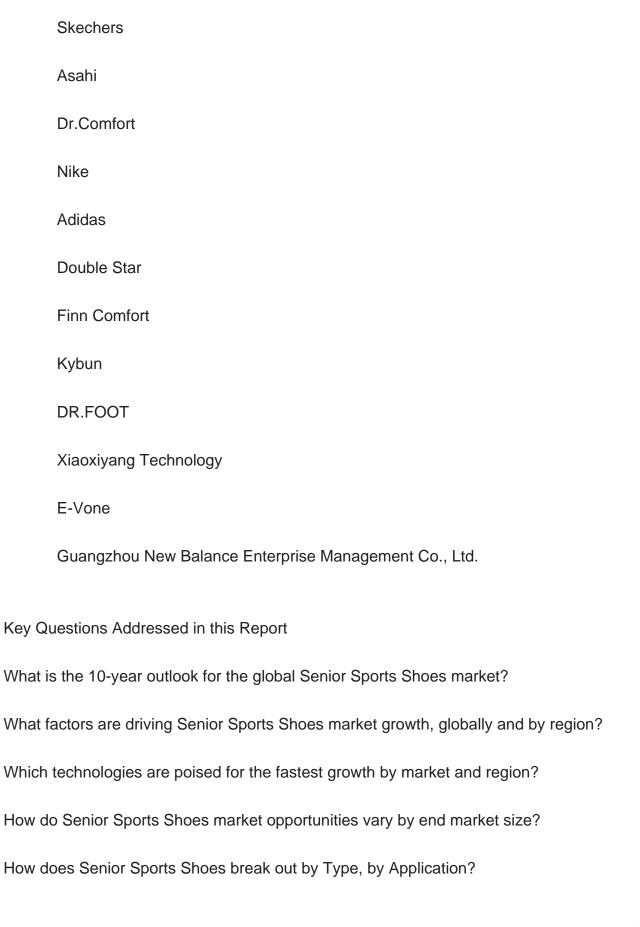
China





The below companies that are profiled have been selected based on inputs gathered from primary experts and analysing the company's coverage, product portfolio, its market penetration.







## **Contents**

## 1 SCOPE OF THE REPORT

- 1.1 Market Introduction
- 1.2 Years Considered
- 1.3 Research Objectives
- 1.4 Market Research Methodology
- 1.5 Research Process and Data Source
- 1.6 Economic Indicators
- 1.7 Currency Considered
- 1.8 Market Estimation Caveats

## **2 EXECUTIVE SUMMARY**

- 2.1 World Market Overview
  - 2.1.1 Global Senior Sports Shoes Annual Sales 2019-2030
- 2.1.2 World Current & Future Analysis for Senior Sports Shoes by Geographic Region, 2019, 2023 & 2030
- 2.1.3 World Current & Future Analysis for Senior Sports Shoes by Country/Region, 2019, 2023 & 2030
- 2.2 Senior Sports Shoes Segment by Type
  - 2.2.1 Men's Shoes
  - 2.2.2 Women's Shoes
- 2.3 Senior Sports Shoes Sales by Type
  - 2.3.1 Global Senior Sports Shoes Sales Market Share by Type (2019-2024)
  - 2.3.2 Global Senior Sports Shoes Revenue and Market Share by Type (2019-2024)
  - 2.3.3 Global Senior Sports Shoes Sale Price by Type (2019-2024)
- 2.4 Senior Sports Shoes Segment by Application
  - 2.4.1 Online Sales
  - 2.4.2 Offline Sales
- 2.5 Senior Sports Shoes Sales by Application
  - 2.5.1 Global Senior Sports Shoes Sale Market Share by Application (2019-2024)
- 2.5.2 Global Senior Sports Shoes Revenue and Market Share by Application (2019-2024)
- 2.5.3 Global Senior Sports Shoes Sale Price by Application (2019-2024)

#### 3 GLOBAL BY COMPANY



- 3.1 Global Senior Sports Shoes Breakdown Data by Company
  - 3.1.1 Global Senior Sports Shoes Annual Sales by Company (2019-2024)
  - 3.1.2 Global Senior Sports Shoes Sales Market Share by Company (2019-2024)
- 3.2 Global Senior Sports Shoes Annual Revenue by Company (2019-2024)
  - 3.2.1 Global Senior Sports Shoes Revenue by Company (2019-2024)
  - 3.2.2 Global Senior Sports Shoes Revenue Market Share by Company (2019-2024)
- 3.3 Global Senior Sports Shoes Sale Price by Company
- 3.4 Key Manufacturers Senior Sports Shoes Producing Area Distribution, Sales Area, Product Type
  - 3.4.1 Key Manufacturers Senior Sports Shoes Product Location Distribution
  - 3.4.2 Players Senior Sports Shoes Products Offered
- 3.5 Market Concentration Rate Analysis
  - 3.5.1 Competition Landscape Analysis
  - 3.5.2 Concentration Ratio (CR3, CR5 and CR10) & (2019-2024)
- 3.6 New Products and Potential Entrants
- 3.7 Market M&A Activity & Strategy

## 4 WORLD HISTORIC REVIEW FOR SENIOR SPORTS SHOES BY GEOGRAPHIC REGION

- 4.1 World Historic Senior Sports Shoes Market Size by Geographic Region (2019-2024)
  - 4.1.1 Global Senior Sports Shoes Annual Sales by Geographic Region (2019-2024)
- 4.1.2 Global Senior Sports Shoes Annual Revenue by Geographic Region (2019-2024)
- 4.2 World Historic Senior Sports Shoes Market Size by Country/Region (2019-2024)
- 4.2.1 Global Senior Sports Shoes Annual Sales by Country/Region (2019-2024)
- 4.2.2 Global Senior Sports Shoes Annual Revenue by Country/Region (2019-2024)
- 4.3 Americas Senior Sports Shoes Sales Growth
- 4.4 APAC Senior Sports Shoes Sales Growth
- 4.5 Europe Senior Sports Shoes Sales Growth
- 4.6 Middle East & Africa Senior Sports Shoes Sales Growth

## **5 AMERICAS**

- 5.1 Americas Senior Sports Shoes Sales by Country
  - 5.1.1 Americas Senior Sports Shoes Sales by Country (2019-2024)
  - 5.1.2 Americas Senior Sports Shoes Revenue by Country (2019-2024)
- 5.2 Americas Senior Sports Shoes Sales by Type (2019-2024)
- 5.3 Americas Senior Sports Shoes Sales by Application (2019-2024)



- 5.4 United States
- 5.5 Canada
- 5.6 Mexico
- 5.7 Brazil

## 6 APAC

- 6.1 APAC Senior Sports Shoes Sales by Region
  - 6.1.1 APAC Senior Sports Shoes Sales by Region (2019-2024)
  - 6.1.2 APAC Senior Sports Shoes Revenue by Region (2019-2024)
- 6.2 APAC Senior Sports Shoes Sales by Type (2019-2024)
- 6.3 APAC Senior Sports Shoes Sales by Application (2019-2024)
- 6.4 China
- 6.5 Japan
- 6.6 South Korea
- 6.7 Southeast Asia
- 6.8 India
- 6.9 Australia
- 6.10 China Taiwan

## **7 EUROPE**

- 7.1 Europe Senior Sports Shoes by Country
- 7.1.1 Europe Senior Sports Shoes Sales by Country (2019-2024)
- 7.1.2 Europe Senior Sports Shoes Revenue by Country (2019-2024)
- 7.2 Europe Senior Sports Shoes Sales by Type (2019-2024)
- 7.3 Europe Senior Sports Shoes Sales by Application (2019-2024)
- 7.4 Germany
- 7.5 France
- 7.6 UK
- 7.7 Italy
- 7.8 Russia

## **8 MIDDLE EAST & AFRICA**

- 8.1 Middle East & Africa Senior Sports Shoes by Country
  - 8.1.1 Middle East & Africa Senior Sports Shoes Sales by Country (2019-2024)
  - 8.1.2 Middle East & Africa Senior Sports Shoes Revenue by Country (2019-2024)
- 8.2 Middle East & Africa Senior Sports Shoes Sales by Type (2019-2024)



- 8.3 Middle East & Africa Senior Sports Shoes Sales by Application (2019-2024)
- 8.4 Egypt
- 8.5 South Africa
- 8.6 Israel
- 8.7 Turkey
- 8.8 GCC Countries

## 9 MARKET DRIVERS, CHALLENGES AND TRENDS

- 9.1 Market Drivers & Growth Opportunities
- 9.2 Market Challenges & Risks
- 9.3 Industry Trends

#### 10 MANUFACTURING COST STRUCTURE ANALYSIS

- 10.1 Raw Material and Suppliers
- 10.2 Manufacturing Cost Structure Analysis of Senior Sports Shoes
- 10.3 Manufacturing Process Analysis of Senior Sports Shoes
- 10.4 Industry Chain Structure of Senior Sports Shoes

## 11 MARKETING, DISTRIBUTORS AND CUSTOMER

- 11.1 Sales Channel
  - 11.1.1 Direct Channels
  - 11.1.2 Indirect Channels
- 11.2 Senior Sports Shoes Distributors
- 11.3 Senior Sports Shoes Customer

# 12 WORLD FORECAST REVIEW FOR SENIOR SPORTS SHOES BY GEOGRAPHIC REGION

- 12.1 Global Senior Sports Shoes Market Size Forecast by Region
  - 12.1.1 Global Senior Sports Shoes Forecast by Region (2025-2030)
- 12.1.2 Global Senior Sports Shoes Annual Revenue Forecast by Region (2025-2030)
- 12.2 Americas Forecast by Country (2025-2030)
- 12.3 APAC Forecast by Region (2025-2030)
- 12.4 Europe Forecast by Country (2025-2030)
- 12.5 Middle East & Africa Forecast by Country (2025-2030)
- 12.6 Global Senior Sports Shoes Forecast by Type (2025-2030)



## 12.7 Global Senior Sports Shoes Forecast by Application (2025-2030)

## 13 KEY PLAYERS ANALYSIS

1	3	1	S	k	Δ	$\sim$	h	۵	rc

- 13.1.1 Skechers Company Information
- 13.1.2 Skechers Senior Sports Shoes Product Portfolios and Specifications
- 13.1.3 Skechers Senior Sports Shoes Sales, Revenue, Price and Gross Margin (2019-2024)
  - 13.1.4 Skechers Main Business Overview
  - 13.1.5 Skechers Latest Developments

#### 13.2 Asahi

- 13.2.1 Asahi Company Information
- 13.2.2 Asahi Senior Sports Shoes Product Portfolios and Specifications
- 13.2.3 Asahi Senior Sports Shoes Sales, Revenue, Price and Gross Margin (2019-2024)
  - 13.2.4 Asahi Main Business Overview
  - 13.2.5 Asahi Latest Developments

#### 13.3 Dr.Comfort

- 13.3.1 Dr.Comfort Company Information
- 13.3.2 Dr.Comfort Senior Sports Shoes Product Portfolios and Specifications
- 13.3.3 Dr.Comfort Senior Sports Shoes Sales, Revenue, Price and Gross Margin (2019-2024)
  - 13.3.4 Dr. Comfort Main Business Overview
  - 13.3.5 Dr.Comfort Latest Developments

#### 13.4 Nike

- 13.4.1 Nike Company Information
- 13.4.2 Nike Senior Sports Shoes Product Portfolios and Specifications
- 13.4.3 Nike Senior Sports Shoes Sales, Revenue, Price and Gross Margin (2019-2024)
  - 13.4.4 Nike Main Business Overview
  - 13.4.5 Nike Latest Developments

## 13.5 Adidas

- 13.5.1 Adidas Company Information
- 13.5.2 Adidas Senior Sports Shoes Product Portfolios and Specifications
- 13.5.3 Adidas Senior Sports Shoes Sales, Revenue, Price and Gross Margin (2019-2024)
  - 13.5.4 Adidas Main Business Overview
  - 13.5.5 Adidas Latest Developments



- 13.6 Double Star
  - 13.6.1 Double Star Company Information
  - 13.6.2 Double Star Senior Sports Shoes Product Portfolios and Specifications
- 13.6.3 Double Star Senior Sports Shoes Sales, Revenue, Price and Gross Margin (2019-2024)
  - 13.6.4 Double Star Main Business Overview
  - 13.6.5 Double Star Latest Developments
- 13.7 Finn Comfort
  - 13.7.1 Finn Comfort Company Information
  - 13.7.2 Finn Comfort Senior Sports Shoes Product Portfolios and Specifications
- 13.7.3 Finn Comfort Senior Sports Shoes Sales, Revenue, Price and Gross Margin (2019-2024)
  - 13.7.4 Finn Comfort Main Business Overview
  - 13.7.5 Finn Comfort Latest Developments
- 13.8 Kybun
  - 13.8.1 Kybun Company Information
  - 13.8.2 Kybun Senior Sports Shoes Product Portfolios and Specifications
- 13.8.3 Kybun Senior Sports Shoes Sales, Revenue, Price and Gross Margin (2019-2024)
  - 13.8.4 Kybun Main Business Overview
  - 13.8.5 Kybun Latest Developments
- 13.9 DR.FOOT
  - 13.9.1 DR.FOOT Company Information
  - 13.9.2 DR.FOOT Senior Sports Shoes Product Portfolios and Specifications
- 13.9.3 DR.FOOT Senior Sports Shoes Sales, Revenue, Price and Gross Margin (2019-2024)
  - 13.9.4 DR.FOOT Main Business Overview
  - 13.9.5 DR.FOOT Latest Developments
- 13.10 Xiaoxiyang Technology
  - 13.10.1 Xiaoxiyang Technology Company Information
- 13.10.2 Xiaoxiyang Technology Senior Sports Shoes Product Portfolios and Specifications
- 13.10.3 Xiaoxiyang Technology Senior Sports Shoes Sales, Revenue, Price and Gross Margin (2019-2024)
  - 13.10.4 Xiaoxiyang Technology Main Business Overview
  - 13.10.5 Xiaoxiyang Technology Latest Developments
- 13.11 E-Vone
- 13.11.1 E-Vone Company Information
- 13.11.2 E-Vone Senior Sports Shoes Product Portfolios and Specifications



- 13.11.3 E-Vone Senior Sports Shoes Sales, Revenue, Price and Gross Margin (2019-2024)
  - 13.11.4 E-Vone Main Business Overview
  - 13.11.5 E-Vone Latest Developments
- 13.12 Guangzhou New Balance Enterprise Management Co., Ltd.
- 13.12.1 Guangzhou New Balance Enterprise Management Co., Ltd. Company Information
- 13.12.2 Guangzhou New Balance Enterprise Management Co., Ltd. Senior Sports Shoes Product Portfolios and Specifications
- 13.12.3 Guangzhou New Balance Enterprise Management Co., Ltd. Senior Sports Shoes Sales, Revenue, Price and Gross Margin (2019-2024)
- 13.12.4 Guangzhou New Balance Enterprise Management Co., Ltd. Main Business Overview
- 13.12.5 Guangzhou New Balance Enterprise Management Co., Ltd. Latest Developments

## 14 RESEARCH FINDINGS AND CONCLUSION



## **List Of Tables**

## LIST OF TABLES

- Table 1. Senior Sports Shoes Annual Sales CAGR by Geographic Region (2019, 2023 & 2030) & (\$ millions)
- Table 2. Senior Sports Shoes Annual Sales CAGR by Country/Region (2019, 2023 & 2030) & (\$ millions)
- Table 3. Major Players of Men's Shoes
- Table 4. Major Players of Women's Shoes
- Table 5. Global Senior Sports Shoes Sales by Type (2019-2024) & (K Units)
- Table 6. Global Senior Sports Shoes Sales Market Share by Type (2019-2024)
- Table 7. Global Senior Sports Shoes Revenue by Type (2019-2024) & (\$ million)
- Table 8. Global Senior Sports Shoes Revenue Market Share by Type (2019-2024)
- Table 9. Global Senior Sports Shoes Sale Price by Type (2019-2024) & (US\$/Unit)
- Table 10. Global Senior Sports Shoes Sale by Application (2019-2024) & (K Units)
- Table 11. Global Senior Sports Shoes Sale Market Share by Application (2019-2024)
- Table 12. Global Senior Sports Shoes Revenue by Application (2019-2024) & (\$ million)
- Table 13. Global Senior Sports Shoes Revenue Market Share by Application (2019-2024)
- Table 14. Global Senior Sports Shoes Sale Price by Application (2019-2024) & (US\$/Unit)
- Table 15. Global Senior Sports Shoes Sales by Company (2019-2024) & (K Units)
- Table 16. Global Senior Sports Shoes Sales Market Share by Company (2019-2024)
- Table 17. Global Senior Sports Shoes Revenue by Company (2019-2024) & (\$ millions)
- Table 18. Global Senior Sports Shoes Revenue Market Share by Company (2019-2024)
- Table 19. Global Senior Sports Shoes Sale Price by Company (2019-2024) & (US\$/Unit)
- Table 20. Key Manufacturers Senior Sports Shoes Producing Area Distribution and Sales Area
- Table 21. Players Senior Sports Shoes Products Offered
- Table 22. Senior Sports Shoes Concentration Ratio (CR3, CR5 and CR10) & (2019-2024)
- Table 23. New Products and Potential Entrants
- Table 24. Market M&A Activity & Strategy
- Table 25. Global Senior Sports Shoes Sales by Geographic Region (2019-2024) & (K Units)
- Table 26. Global Senior Sports Shoes Sales Market Share Geographic Region (2019-2024)



- Table 27. Global Senior Sports Shoes Revenue by Geographic Region (2019-2024) & (\$ millions)
- Table 28. Global Senior Sports Shoes Revenue Market Share by Geographic Region (2019-2024)
- Table 29. Global Senior Sports Shoes Sales by Country/Region (2019-2024) & (K Units)
- Table 30. Global Senior Sports Shoes Sales Market Share by Country/Region (2019-2024)
- Table 31. Global Senior Sports Shoes Revenue by Country/Region (2019-2024) & (\$ millions)
- Table 32. Global Senior Sports Shoes Revenue Market Share by Country/Region (2019-2024)
- Table 33. Americas Senior Sports Shoes Sales by Country (2019-2024) & (K Units)
- Table 34. Americas Senior Sports Shoes Sales Market Share by Country (2019-2024)
- Table 35. Americas Senior Sports Shoes Revenue by Country (2019-2024) & (\$ millions)
- Table 36. Americas Senior Sports Shoes Sales by Type (2019-2024) & (K Units)
- Table 37. Americas Senior Sports Shoes Sales by Application (2019-2024) & (K Units)
- Table 38. APAC Senior Sports Shoes Sales by Region (2019-2024) & (K Units)
- Table 39. APAC Senior Sports Shoes Sales Market Share by Region (2019-2024)
- Table 40. APAC Senior Sports Shoes Revenue by Region (2019-2024) & (\$ millions)
- Table 41. APAC Senior Sports Shoes Sales by Type (2019-2024) & (K Units)
- Table 42. APAC Senior Sports Shoes Sales by Application (2019-2024) & (K Units)
- Table 43. Europe Senior Sports Shoes Sales by Country (2019-2024) & (K Units)
- Table 44. Europe Senior Sports Shoes Revenue by Country (2019-2024) & (\$ millions)
- Table 45. Europe Senior Sports Shoes Sales by Type (2019-2024) & (K Units)
- Table 46. Europe Senior Sports Shoes Sales by Application (2019-2024) & (K Units)
- Table 47. Middle East & Africa Senior Sports Shoes Sales by Country (2019-2024) & (K Units)
- Table 48. Middle East & Africa Senior Sports Shoes Revenue Market Share by Country (2019-2024)
- Table 49. Middle East & Africa Senior Sports Shoes Sales by Type (2019-2024) & (K Units)
- Table 50. Middle East & Africa Senior Sports Shoes Sales by Application (2019-2024) & (K Units)
- Table 51. Key Market Drivers & Growth Opportunities of Senior Sports Shoes
- Table 52. Key Market Challenges & Risks of Senior Sports Shoes
- Table 53. Key Industry Trends of Senior Sports Shoes
- Table 54. Senior Sports Shoes Raw Material
- Table 55. Key Suppliers of Raw Materials



- Table 56. Senior Sports Shoes Distributors List
- Table 57. Senior Sports Shoes Customer List
- Table 58. Global Senior Sports Shoes Sales Forecast by Region (2025-2030) & (K Units)
- Table 59. Global Senior Sports Shoes Revenue Forecast by Region (2025-2030) & (\$ millions)
- Table 60. Americas Senior Sports Shoes Sales Forecast by Country (2025-2030) & (K Units)
- Table 61. Americas Senior Sports Shoes Annual Revenue Forecast by Country (2025-2030) & (\$ millions)
- Table 62. APAC Senior Sports Shoes Sales Forecast by Region (2025-2030) & (K Units)
- Table 63. APAC Senior Sports Shoes Annual Revenue Forecast by Region (2025-2030) & (\$ millions)
- Table 64. Europe Senior Sports Shoes Sales Forecast by Country (2025-2030) & (K Units)
- Table 65. Europe Senior Sports Shoes Revenue Forecast by Country (2025-2030) & (\$ millions)
- Table 66. Middle East & Africa Senior Sports Shoes Sales Forecast by Country (2025-2030) & (K Units)
- Table 67. Middle East & Africa Senior Sports Shoes Revenue Forecast by Country (2025-2030) & (\$ millions)
- Table 68. Global Senior Sports Shoes Sales Forecast by Type (2025-2030) & (K Units)
- Table 69. Global Senior Sports Shoes Revenue Forecast by Type (2025-2030) & (\$ millions)
- Table 70. Global Senior Sports Shoes Sales Forecast by Application (2025-2030) & (K Units)
- Table 71. Global Senior Sports Shoes Revenue Forecast by Application (2025-2030) & (\$ millions)
- Table 72. Skechers Basic Information, Senior Sports Shoes Manufacturing Base, Sales Area and Its Competitors
- Table 73. Skechers Senior Sports Shoes Product Portfolios and Specifications
- Table 74. Skechers Senior Sports Shoes Sales (K Units), Revenue (\$ Million), Price (US\$/Unit) and Gross Margin (2019-2024)
- Table 75. Skechers Main Business
- Table 76. Skechers Latest Developments
- Table 77. Asahi Basic Information, Senior Sports Shoes Manufacturing Base, Sales Area and Its Competitors
- Table 78. Asahi Senior Sports Shoes Product Portfolios and Specifications



Table 79. Asahi Senior Sports Shoes Sales (K Units), Revenue (\$ Million), Price (US\$/Unit) and Gross Margin (2019-2024)

Table 80. Asahi Main Business

Table 81. Asahi Latest Developments

Table 82. Dr.Comfort Basic Information, Senior Sports Shoes Manufacturing Base,

Sales Area and Its Competitors

Table 83. Dr.Comfort Senior Sports Shoes Product Portfolios and Specifications

Table 84. Dr.Comfort Senior Sports Shoes Sales (K Units), Revenue (\$ Million), Price (US\$/Unit) and Gross Margin (2019-2024)

Table 85. Dr. Comfort Main Business

Table 86. Dr.Comfort Latest Developments

Table 87. Nike Basic Information, Senior Sports Shoes Manufacturing Base, Sales Area and Its Competitors

Table 88. Nike Senior Sports Shoes Product Portfolios and Specifications

Table 89. Nike Senior Sports Shoes Sales (K Units), Revenue (\$ Million), Price (US\$/Unit) and Gross Margin (2019-2024)

Table 90. Nike Main Business

Table 91. Nike Latest Developments

Table 92. Adidas Basic Information, Senior Sports Shoes Manufacturing Base, Sales Area and Its Competitors

Table 93. Adidas Senior Sports Shoes Product Portfolios and Specifications

Table 94. Adidas Senior Sports Shoes Sales (K Units), Revenue (\$ Million), Price (US\$/Unit) and Gross Margin (2019-2024)

Table 95. Adidas Main Business

Table 96. Adidas Latest Developments

Table 97. Double Star Basic Information, Senior Sports Shoes Manufacturing Base,

Sales Area and Its Competitors

Table 98. Double Star Senior Sports Shoes Product Portfolios and Specifications

Table 99. Double Star Senior Sports Shoes Sales (K Units), Revenue (\$ Million), Price (US\$/Unit) and Gross Margin (2019-2024)

Table 100. Double Star Main Business

Table 101. Double Star Latest Developments

Table 102. Finn Comfort Basic Information, Senior Sports Shoes Manufacturing Base,

Sales Area and Its Competitors

Table 103. Finn Comfort Senior Sports Shoes Product Portfolios and Specifications

Table 104. Finn Comfort Senior Sports Shoes Sales (K Units), Revenue (\$ Million),

Price (US\$/Unit) and Gross Margin (2019-2024)

Table 105. Finn Comfort Main Business

Table 106. Finn Comfort Latest Developments



Table 107. Kybun Basic Information, Senior Sports Shoes Manufacturing Base, Sales Area and Its Competitors

Table 108. Kybun Senior Sports Shoes Product Portfolios and Specifications

Table 109. Kybun Senior Sports Shoes Sales (K Units), Revenue (\$ Million), Price (US\$/Unit) and Gross Margin (2019-2024)

Table 110. Kybun Main Business

Table 111. Kybun Latest Developments

Table 112. DR.FOOT Basic Information, Senior Sports Shoes Manufacturing Base,

Sales Area and Its Competitors

Table 113. DR.FOOT Senior Sports Shoes Product Portfolios and Specifications

Table 114. DR.FOOT Senior Sports Shoes Sales (K Units), Revenue (\$ Million), Price (US\$/Unit) and Gross Margin (2019-2024)

Table 115. DR.FOOT Main Business

Table 116. DR.FOOT Latest Developments

Table 117. Xiaoxiyang Technology Basic Information, Senior Sports Shoes

Manufacturing Base, Sales Area and Its Competitors

Table 118. Xiaoxiyang Technology Senior Sports Shoes Product Portfolios and Specifications

Table 119. Xiaoxiyang Technology Senior Sports Shoes Sales (K Units), Revenue (\$ Million), Price (US\$/Unit) and Gross Margin (2019-2024)

Table 120. Xiaoxiyang Technology Main Business

Table 121. Xiaoxiyang Technology Latest Developments

Table 122. E-Vone Basic Information, Senior Sports Shoes Manufacturing Base, Sales Area and Its Competitors

Table 123. E-Vone Senior Sports Shoes Product Portfolios and Specifications

Table 124. E-Vone Senior Sports Shoes Sales (K Units), Revenue (\$ Million), Price (US\$/Unit) and Gross Margin (2019-2024)

Table 125. E-Vone Main Business

Table 126. E-Vone Latest Developments

Table 127. Guangzhou New Balance Enterprise Management Co., Ltd. Basic

Information, Senior Sports Shoes Manufacturing Base, Sales Area and Its Competitors

Table 128. Guangzhou New Balance Enterprise Management Co., Ltd. Senior Sports Shoes Product Portfolios and Specifications

Table 129. Guangzhou New Balance Enterprise Management Co., Ltd. Senior Sports Shoes Sales (K Units), Revenue (\$ Million), Price (US\$/Unit) and Gross Margin (2019-2024)

Table 130. Guangzhou New Balance Enterprise Management Co., Ltd. Main Business

Table 131. Guangzhou New Balance Enterprise Management Co., Ltd. Latest

Developments







## **List Of Figures**

## **LIST OF FIGURES**

- Figure 1. Picture of Senior Sports Shoes
- Figure 2. Senior Sports Shoes Report Years Considered
- Figure 3. Research Objectives
- Figure 4. Research Methodology
- Figure 5. Research Process and Data Source
- Figure 6. Global Senior Sports Shoes Sales Growth Rate 2019-2030 (K Units)
- Figure 7. Global Senior Sports Shoes Revenue Growth Rate 2019-2030 (\$ millions)
- Figure 8. Senior Sports Shoes Sales by Geographic Region (2019, 2023 & 2030) & (\$ millions)
- Figure 9. Senior Sports Shoes Sales Market Share by Country/Region (2023)
- Figure 10. Senior Sports Shoes Sales Market Share by Country/Region (2019, 2023 & 2030)
- Figure 11. Product Picture of Men's Shoes
- Figure 12. Product Picture of Women's Shoes
- Figure 13. Global Senior Sports Shoes Sales Market Share by Type in 2023
- Figure 14. Global Senior Sports Shoes Revenue Market Share by Type (2019-2024)
- Figure 15. Senior Sports Shoes Consumed in Online Sales
- Figure 16. Global Senior Sports Shoes Market: Online Sales (2019-2024) & (K Units)
- Figure 17. Senior Sports Shoes Consumed in Offline Sales
- Figure 18. Global Senior Sports Shoes Market: Offline Sales (2019-2024) & (K Units)
- Figure 19. Global Senior Sports Shoes Sale Market Share by Application (2023)
- Figure 20. Global Senior Sports Shoes Revenue Market Share by Application in 2023
- Figure 21. Senior Sports Shoes Sales by Company in 2023 (K Units)
- Figure 22. Global Senior Sports Shoes Sales Market Share by Company in 2023
- Figure 23. Senior Sports Shoes Revenue by Company in 2023 (\$ millions)
- Figure 24. Global Senior Sports Shoes Revenue Market Share by Company in 2023
- Figure 25. Global Senior Sports Shoes Sales Market Share by Geographic Region (2019-2024)
- Figure 26. Global Senior Sports Shoes Revenue Market Share by Geographic Region in 2023
- Figure 27. Americas Senior Sports Shoes Sales 2019-2024 (K Units)
- Figure 28. Americas Senior Sports Shoes Revenue 2019-2024 (\$ millions)
- Figure 29. APAC Senior Sports Shoes Sales 2019-2024 (K Units)
- Figure 30. APAC Senior Sports Shoes Revenue 2019-2024 (\$ millions)
- Figure 31. Europe Senior Sports Shoes Sales 2019-2024 (K Units)



- Figure 32. Europe Senior Sports Shoes Revenue 2019-2024 (\$ millions)
- Figure 33. Middle East & Africa Senior Sports Shoes Sales 2019-2024 (K Units)
- Figure 34. Middle East & Africa Senior Sports Shoes Revenue 2019-2024 (\$ millions)
- Figure 35. Americas Senior Sports Shoes Sales Market Share by Country in 2023
- Figure 36. Americas Senior Sports Shoes Revenue Market Share by Country (2019-2024)
- Figure 37. Americas Senior Sports Shoes Sales Market Share by Type (2019-2024)
- Figure 38. Americas Senior Sports Shoes Sales Market Share by Application (2019-2024)
- Figure 39. United States Senior Sports Shoes Revenue Growth 2019-2024 (\$ millions)
- Figure 40. Canada Senior Sports Shoes Revenue Growth 2019-2024 (\$ millions)
- Figure 41. Mexico Senior Sports Shoes Revenue Growth 2019-2024 (\$ millions)
- Figure 42. Brazil Senior Sports Shoes Revenue Growth 2019-2024 (\$ millions)
- Figure 43. APAC Senior Sports Shoes Sales Market Share by Region in 2023
- Figure 44. APAC Senior Sports Shoes Revenue Market Share by Region (2019-2024)
- Figure 45. APAC Senior Sports Shoes Sales Market Share by Type (2019-2024)
- Figure 46. APAC Senior Sports Shoes Sales Market Share by Application (2019-2024)
- Figure 47. China Senior Sports Shoes Revenue Growth 2019-2024 (\$ millions)
- Figure 48. Japan Senior Sports Shoes Revenue Growth 2019-2024 (\$ millions)
- Figure 49. South Korea Senior Sports Shoes Revenue Growth 2019-2024 (\$ millions)
- Figure 50. Southeast Asia Senior Sports Shoes Revenue Growth 2019-2024 (\$ millions)
- Figure 51. India Senior Sports Shoes Revenue Growth 2019-2024 (\$ millions)
- Figure 52. Australia Senior Sports Shoes Revenue Growth 2019-2024 (\$ millions)
- Figure 53. China Taiwan Senior Sports Shoes Revenue Growth 2019-2024 (\$ millions)
- Figure 54. Europe Senior Sports Shoes Sales Market Share by Country in 2023
- Figure 55. Europe Senior Sports Shoes Revenue Market Share by Country (2019-2024)
- Figure 56. Europe Senior Sports Shoes Sales Market Share by Type (2019-2024)
- Figure 57. Europe Senior Sports Shoes Sales Market Share by Application (2019-2024)
- Figure 58. Germany Senior Sports Shoes Revenue Growth 2019-2024 (\$ millions)
- Figure 59. France Senior Sports Shoes Revenue Growth 2019-2024 (\$ millions)
- Figure 60. UK Senior Sports Shoes Revenue Growth 2019-2024 (\$ millions)
- Figure 61. Italy Senior Sports Shoes Revenue Growth 2019-2024 (\$ millions)
- Figure 62. Russia Senior Sports Shoes Revenue Growth 2019-2024 (\$ millions)
- Figure 63. Middle East & Africa Senior Sports Shoes Sales Market Share by Country (2019-2024)
- Figure 64. Middle East & Africa Senior Sports Shoes Sales Market Share by Type (2019-2024)
- Figure 65. Middle East & Africa Senior Sports Shoes Sales Market Share by Application (2019-2024)



- Figure 66. Egypt Senior Sports Shoes Revenue Growth 2019-2024 (\$ millions)
- Figure 67. South Africa Senior Sports Shoes Revenue Growth 2019-2024 (\$ millions)
- Figure 68. Israel Senior Sports Shoes Revenue Growth 2019-2024 (\$ millions)
- Figure 69. Turkey Senior Sports Shoes Revenue Growth 2019-2024 (\$ millions)
- Figure 70. GCC Countries Senior Sports Shoes Revenue Growth 2019-2024 (\$ millions)
- Figure 71. Manufacturing Cost Structure Analysis of Senior Sports Shoes in 2023
- Figure 72. Manufacturing Process Analysis of Senior Sports Shoes
- Figure 73. Industry Chain Structure of Senior Sports Shoes
- Figure 74. Channels of Distribution
- Figure 75. Global Senior Sports Shoes Sales Market Forecast by Region (2025-2030)
- Figure 76. Global Senior Sports Shoes Revenue Market Share Forecast by Region (2025-2030)
- Figure 77. Global Senior Sports Shoes Sales Market Share Forecast by Type (2025-2030)
- Figure 78. Global Senior Sports Shoes Revenue Market Share Forecast by Type (2025-2030)
- Figure 79. Global Senior Sports Shoes Sales Market Share Forecast by Application (2025-2030)
- Figure 80. Global Senior Sports Shoes Revenue Market Share Forecast by Application (2025-2030)



## I would like to order

Product name: Global Senior Sports Shoes Market Growth 2024-2030
Product link: <a href="https://marketpublishers.com/r/G150DEE149D3EN.html">https://marketpublishers.com/r/G150DEE149D3EN.html</a>

Price: US\$ 3,660.00 (Single User License / Electronic Delivery)

If you want to order Corporate License or Hard Copy, please, contact our Customer

Service:

info@marketpublishers.com

## **Payment**

To pay by Credit Card (Visa, MasterCard, American Express, PayPal), please, click button on product page <a href="https://marketpublishers.com/r/G150DEE149D3EN.html">https://marketpublishers.com/r/G150DEE149D3EN.html</a>

To pay by Wire Transfer, please, fill in your contact details in the form below:

First name:	
Last name:	
Email:	
Company:	
Address:	
City:	
Zip code:	
Country:	
Tel:	
Fax:	
Your message:	
	**All fields are required
	Custumer signature

Please, note that by ordering from marketpublishers.com you are agreeing to our Terms & Conditions at <a href="https://marketpublishers.com/docs/terms.html">https://marketpublishers.com/docs/terms.html</a>

To place an order via fax simply print this form, fill in the information below and fax the completed form to +44 20 7900 3970