

Global Semiconductor Fabrication Market Growth 2024-2030

https://marketpublishers.com/r/GBEB014B32C2EN.html

Date: August 2024

Pages: 212

Price: US\$ 3,660.00 (Single User License)

ID: GBEB014B32C2EN

Abstracts

The report requires updating with new data and is sent in 48 hours after order is placed.

Semiconductor device fabrication is the process used to manufacture semiconductor devices, typically integrated circuits (ICs) such as computer processors, microcontrollers, and memory chips (such as NAND flash and DRAM).

This report studies the semiconductor device fabrication, key semiconductor manufacturers include IDM and Foundries companies.

Typical foundries players are TSMC, GlobalFoundries, SMIC, UMC, PSMC, VIS (Vanguard International Semiconductor) and Tower Semiconductor, etc.

Typical IDMs are Intel, Samsung Electronics, SK Hynix, Infineon,STMicroelectronics, Texas Instruments, Micron Technology, NXP, ADI (Analog Devices, Inc),Renesas Electronics Corporation, Microchip Technology, Onsemi, Mitsubishi Electric, Bosch and Rohm, etc.

The global Semiconductor Fabrication market size is projected to grow from US\$ 344470 million in 2024 to US\$ 490830 million in 2030; it is expected to grow at a CAGR of 6.1% from 2024 to 2030.

LP Information, Inc. (LPI) 'newest research report, the "Semiconductor Fabrication Industry Forecast" looks at past sales and reviews total world Semiconductor Fabrication sales in 2023, providing a comprehensive analysis by region and market sector of projected Semiconductor Fabrication sales for 2024 through 2030. With Semiconductor Fabrication sales broken down by region, market sector and sub-sector,



this report provides a detailed analysis in US\$ millions of the world Semiconductor Fabrication industry.

This Insight Report provides a comprehensive analysis of the global Semiconductor Fabrication landscape and highlights key trends related to product segmentation, company formation, revenue, and market share, latest development, and M&A activity. This report also analyzes the strategies of leading global companies with a focus on Semiconductor Fabrication portfolios and capabilities, market entry strategies, market positions, and geographic footprints, to better understand these firms' unique position in an accelerating global Semiconductor Fabrication market.

This Insight Report evaluates the key market trends, drivers, and affecting factors shaping the global outlook for Semiconductor Fabrication and breaks down the forecast by Type, by Business Model, geography, and market size to highlight emerging pockets of opportunity. With a transparent methodology based on hundreds of bottom-up qualitative and quantitative market inputs, this study forecast offers a highly nuanced view of the current state and future trajectory in the global Semiconductor Fabrication.

United States market for Semiconductor Fabrication is estimated to increase from US\$ million in 2023 to US\$ million by 2030, at a CAGR of % from 2024 through 2030.

China market for Semiconductor Fabrication is estimated to increase from US\$ million in 2023 to US\$ million by 2030, at a CAGR of % from 2024 through 2030.

Europe market for Semiconductor Fabrication is estimated to increase from US\$ million in 2023 to US\$ million by 2030, at a CAGR of % from 2024 through 2030.

Global key Semiconductor Fabrication players cover Samsung, Intel, SK Hynix, Micron Technology, Texas Instruments (TI), etc. In terms of revenue, the global two largest companies occupied for a share nearly

% in 2023.

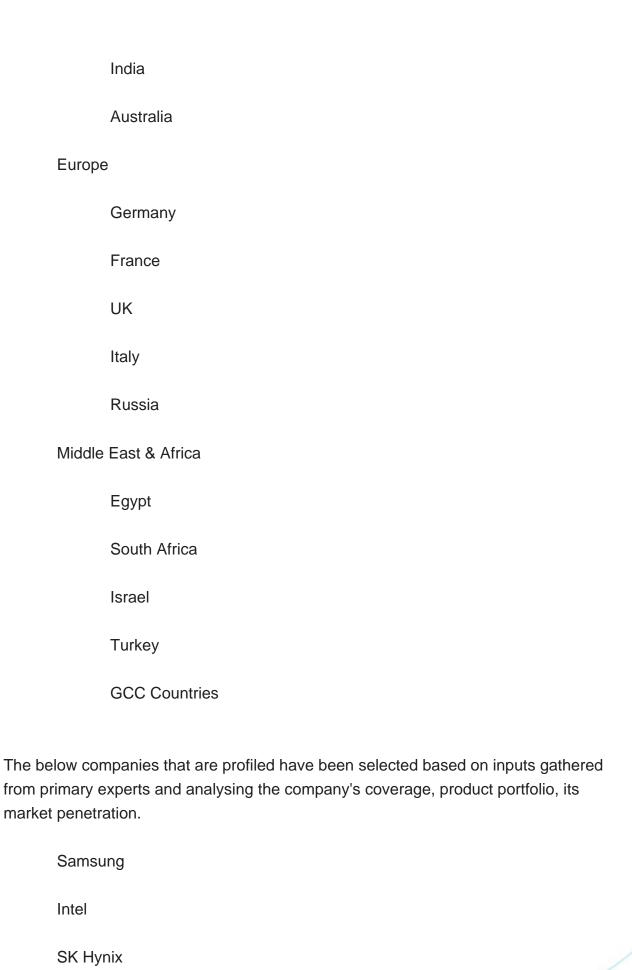
This report presents a comprehensive overview, market shares, and growth opportunities of Semiconductor Fabrication market by product type, application, key manufacturers and key regions and countries.

Segmentation by Type:

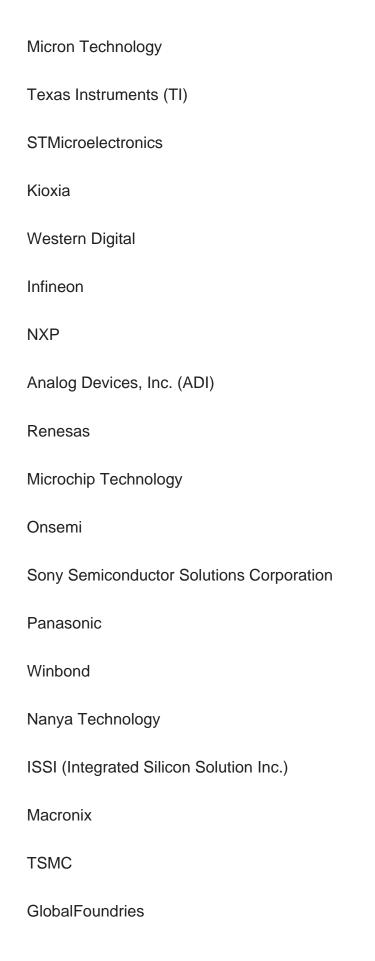










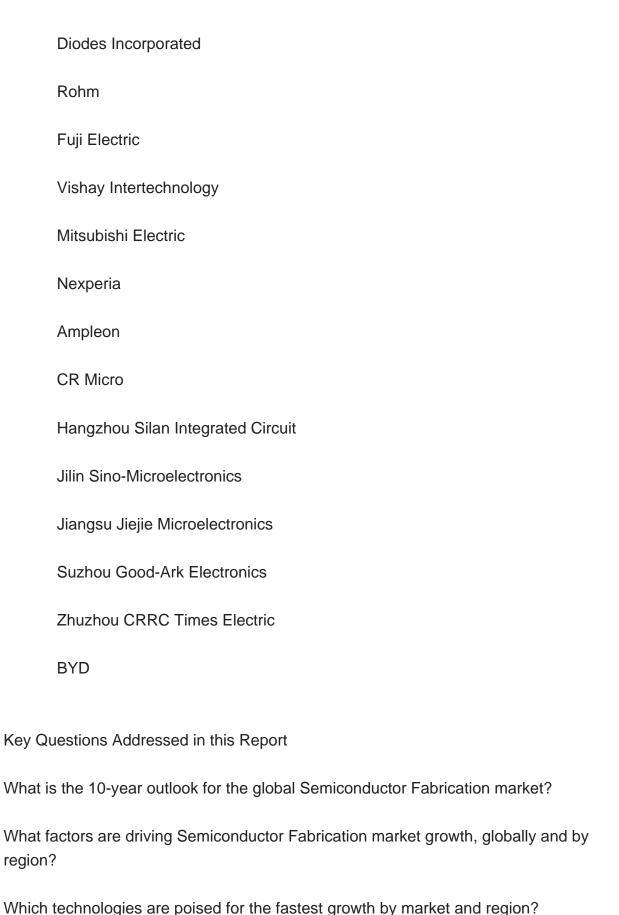




United Microelectronics Corporation (UMC)	
SMIC	
Tower Semiconductor	
PSMC	
VIS (Vanguard International Semiconductor))
Hua Hong Semiconductor	
HLMC	
X-FAB	
DB HiTek	
Nexchip	
Giantec Semiconductor	
Sharp	
Magnachip	
Toshiba	
JS Foundry KK.	
Hitachi	
Murata	
Skyworks Solutions Inc	
Wolfspeed	
1.200-16	

Littelfuse







How do Semiconductor Fabrication market opportunities vary by end market size?

How does Semiconductor Fabrication break out by Type, by Business Model?



Contents

1 SCOPE OF THE REPORT

- 1.1 Market Introduction
- 1.2 Years Considered
- 1.3 Research Objectives
- 1.4 Market Research Methodology
- 1.5 Research Process and Data Source
- 1.6 Economic Indicators
- 1.7 Currency Considered
- 1.8 Market Estimation Caveats

2 EXECUTIVE SUMMARY

- 2.1 World Market Overview
 - 2.1.1 Global Semiconductor Fabrication Annual Sales 2019-2030
- 2.1.2 World Current & Future Analysis for Semiconductor Fabrication by Geographic Region, 2019, 2023 & 2030
- 2.1.3 World Current & Future Analysis for Semiconductor Fabrication by Country/Region, 2019, 2023 & 2030
- 2.2 Semiconductor Fabrication Segment by Type
 - 2.2.1 Analog IC
 - 2.2.2 Micro IC (MCU and MPU)
 - 2.2.3 Logic IC
 - 2.2.4 Memory IC
 - 2.2.5 Optoelectronics, Discretes, and Sensors
- 2.3 Semiconductor Fabrication Sales by Type
 - 2.3.1 Global Semiconductor Fabrication Sales Market Share by Type (2019-2024)
- 2.3.2 Global Semiconductor Fabrication Revenue and Market Share by Type (2019-2024)
- 2.3.3 Global Semiconductor Fabrication Sale Price by Type (2019-2024)
- 2.4 Semiconductor Fabrication Segment by Business Model
 - 2.4.1 IDM
 - 2.4.2 Foundry
- 2.5 Semiconductor Fabrication Sales by Business Model
- 2.5.1 Global Semiconductor Fabrication Sale Market Share by Business Model (2019-2024)
- 2.5.2 Global Semiconductor Fabrication Revenue and Market Share by Business



Model (2019-2024)

2.5.3 Global Semiconductor Fabrication Sale Price by Business Model (2019-2024)

3 GLOBAL BY COMPANY

- 3.1 Global Semiconductor Fabrication Breakdown Data by Company
 - 3.1.1 Global Semiconductor Fabrication Annual Sales by Company (2019-2024)
- 3.1.2 Global Semiconductor Fabrication Sales Market Share by Company (2019-2024)
- 3.2 Global Semiconductor Fabrication Annual Revenue by Company (2019-2024)
 - 3.2.1 Global Semiconductor Fabrication Revenue by Company (2019-2024)
- 3.2.2 Global Semiconductor Fabrication Revenue Market Share by Company (2019-2024)
- 3.3 Global Semiconductor Fabrication Sale Price by Company
- 3.4 Key Manufacturers Semiconductor Fabrication Producing Area Distribution, Sales Area, Product Type
 - 3.4.1 Key Manufacturers Semiconductor Fabrication Product Location Distribution
 - 3.4.2 Players Semiconductor Fabrication Products Offered
- 3.5 Market Concentration Rate Analysis
 - 3.5.1 Competition Landscape Analysis
 - 3.5.2 Concentration Ratio (CR3, CR5 and CR10) & (2019-2024)
- 3.6 New Products and Potential Entrants
- 3.7 Market M&A Activity & Strategy

4 WORLD HISTORIC REVIEW FOR SEMICONDUCTOR FABRICATION BY GEOGRAPHIC REGION

- 4.1 World Historic Semiconductor Fabrication Market Size by Geographic Region (2019-2024)
- 4.1.1 Global Semiconductor Fabrication Annual Sales by Geographic Region (2019-2024)
- 4.1.2 Global Semiconductor Fabrication Annual Revenue by Geographic Region (2019-2024)
- 4.2 World Historic Semiconductor Fabrication Market Size by Country/Region (2019-2024)
 - 4.2.1 Global Semiconductor Fabrication Annual Sales by Country/Region (2019-2024)
- 4.2.2 Global Semiconductor Fabrication Annual Revenue by Country/Region (2019-2024)
- 4.3 Americas Semiconductor Fabrication Sales Growth
- 4.4 APAC Semiconductor Fabrication Sales Growth



- 4.5 Europe Semiconductor Fabrication Sales Growth
- 4.6 Middle East & Africa Semiconductor Fabrication Sales Growth

5 AMERICAS

- 5.1 Americas Semiconductor Fabrication Sales by Country
 - 5.1.1 Americas Semiconductor Fabrication Sales by Country (2019-2024)
 - 5.1.2 Americas Semiconductor Fabrication Revenue by Country (2019-2024)
- 5.2 Americas Semiconductor Fabrication Sales by Type (2019-2024)
- 5.3 Americas Semiconductor Fabrication Sales by Business Model (2019-2024)
- 5.4 United States
- 5.5 Canada
- 5.6 Mexico
- 5.7 Brazil

6 APAC

- 6.1 APAC Semiconductor Fabrication Sales by Region
 - 6.1.1 APAC Semiconductor Fabrication Sales by Region (2019-2024)
 - 6.1.2 APAC Semiconductor Fabrication Revenue by Region (2019-2024)
- 6.2 APAC Semiconductor Fabrication Sales by Type (2019-2024)
- 6.3 APAC Semiconductor Fabrication Sales by Business Model (2019-2024)
- 6.4 China
- 6.5 Japan
- 6.6 South Korea
- 6.7 Southeast Asia
- 6.8 India
- 6.9 Australia
- 6.10 China Taiwan

7 EUROPE

- 7.1 Europe Semiconductor Fabrication by Country
- 7.1.1 Europe Semiconductor Fabrication Sales by Country (2019-2024)
- 7.1.2 Europe Semiconductor Fabrication Revenue by Country (2019-2024)
- 7.2 Europe Semiconductor Fabrication Sales by Type (2019-2024)
- 7.3 Europe Semiconductor Fabrication Sales by Business Model (2019-2024)
- 7.4 Germany
- 7.5 France



- 7.6 UK
- 7.7 Italy
- 7.8 Russia

8 MIDDLE EAST & AFRICA

- 8.1 Middle East & Africa Semiconductor Fabrication by Country
 - 8.1.1 Middle East & Africa Semiconductor Fabrication Sales by Country (2019-2024)
- 8.1.2 Middle East & Africa Semiconductor Fabrication Revenue by Country (2019-2024)
- 8.2 Middle East & Africa Semiconductor Fabrication Sales by Type (2019-2024)
- 8.3 Middle East & Africa Semiconductor Fabrication Sales by Business Model (2019-2024)
- 8.4 Egypt
- 8.5 South Africa
- 8.6 Israel
- 8.7 Turkey
- 8.8 GCC Countries

9 MARKET DRIVERS, CHALLENGES AND TRENDS

- 9.1 Market Drivers & Growth Opportunities
- 9.2 Market Challenges & Risks
- 9.3 Industry Trends

10 MANUFACTURING COST STRUCTURE ANALYSIS

- 10.1 Raw Material and Suppliers
- 10.2 Manufacturing Cost Structure Analysis of Semiconductor Fabrication
- 10.3 Manufacturing Process Analysis of Semiconductor Fabrication
- 10.4 Industry Chain Structure of Semiconductor Fabrication

11 MARKETING, DISTRIBUTORS AND CUSTOMER

- 11.1 Sales Channel
 - 11.1.1 Direct Channels
 - 11.1.2 Indirect Channels
- 11.2 Semiconductor Fabrication Distributors
- 11.3 Semiconductor Fabrication Customer



12 WORLD FORECAST REVIEW FOR SEMICONDUCTOR FABRICATION BY GEOGRAPHIC REGION

- 12.1 Global Semiconductor Fabrication Market Size Forecast by Region
 - 12.1.1 Global Semiconductor Fabrication Forecast by Region (2025-2030)
- 12.1.2 Global Semiconductor Fabrication Annual Revenue Forecast by Region (2025-2030)
- 12.2 Americas Forecast by Country (2025-2030)
- 12.3 APAC Forecast by Region (2025-2030)
- 12.4 Europe Forecast by Country (2025-2030)
- 12.5 Middle East & Africa Forecast by Country (2025-2030)
- 12.6 Global Semiconductor Fabrication Forecast by Type (2025-2030)
- 12.7 Global Semiconductor Fabrication Forecast by Business Model (2025-2030)

13 KEY PLAYERS ANALYSIS

- 13.1 Samsung
 - 13.1.1 Samsung Company Information
 - 13.1.2 Samsung Semiconductor Fabrication Product Portfolios and Specifications
- 13.1.3 Samsung Semiconductor Fabrication Sales, Revenue, Price and Gross Margin (2019-2024)
 - 13.1.4 Samsung Main Business Overview
 - 13.1.5 Samsung Latest Developments
- 13.2 Intel
 - 13.2.1 Intel Company Information
 - 13.2.2 Intel Semiconductor Fabrication Product Portfolios and Specifications
- 13.2.3 Intel Semiconductor Fabrication Sales, Revenue, Price and Gross Margin (2019-2024)
 - 13.2.4 Intel Main Business Overview
 - 13.2.5 Intel Latest Developments
- 13.3 SK Hynix
 - 13.3.1 SK Hynix Company Information
 - 13.3.2 SK Hynix Semiconductor Fabrication Product Portfolios and Specifications
- 13.3.3 SK Hynix Semiconductor Fabrication Sales, Revenue, Price and Gross Margin (2019-2024)
 - 13.3.4 SK Hynix Main Business Overview
 - 13.3.5 SK Hynix Latest Developments
- 13.4 Micron Technology



- 13.4.1 Micron Technology Company Information
- 13.4.2 Micron Technology Semiconductor Fabrication Product Portfolios and Specifications
- 13.4.3 Micron Technology Semiconductor Fabrication Sales, Revenue, Price and Gross Margin (2019-2024)
 - 13.4.4 Micron Technology Main Business Overview
 - 13.4.5 Micron Technology Latest Developments
- 13.5 Texas Instruments (TI)
 - 13.5.1 Texas Instruments (TI) Company Information
- 13.5.2 Texas Instruments (TI) Semiconductor Fabrication Product Portfolios and Specifications
- 13.5.3 Texas Instruments (TI) Semiconductor Fabrication Sales, Revenue, Price and Gross Margin (2019-2024)
 - 13.5.4 Texas Instruments (TI) Main Business Overview
 - 13.5.5 Texas Instruments (TI) Latest Developments
- 13.6 STMicroelectronics
 - 13.6.1 STMicroelectronics Company Information
- 13.6.2 STMicroelectronics Semiconductor Fabrication Product Portfolios and Specifications
- 13.6.3 STMicroelectronics Semiconductor Fabrication Sales, Revenue, Price and Gross Margin (2019-2024)
 - 13.6.4 STMicroelectronics Main Business Overview
 - 13.6.5 STMicroelectronics Latest Developments
- 13.7 Kioxia
 - 13.7.1 Kioxia Company Information
 - 13.7.2 Kioxia Semiconductor Fabrication Product Portfolios and Specifications
- 13.7.3 Kioxia Semiconductor Fabrication Sales, Revenue, Price and Gross Margin (2019-2024)
 - 13.7.4 Kioxia Main Business Overview
 - 13.7.5 Kioxia Latest Developments
- 13.8 Western Digital
 - 13.8.1 Western Digital Company Information
- 13.8.2 Western Digital Semiconductor Fabrication Product Portfolios and Specifications
- 13.8.3 Western Digital Semiconductor Fabrication Sales, Revenue, Price and Gross Margin (2019-2024)
 - 13.8.4 Western Digital Main Business Overview
 - 13.8.5 Western Digital Latest Developments
- 13.9 Infineon



- 13.9.1 Infineon Company Information
- 13.9.2 Infineon Semiconductor Fabrication Product Portfolios and Specifications
- 13.9.3 Infineon Semiconductor Fabrication Sales, Revenue, Price and Gross Margin (2019-2024)
 - 13.9.4 Infineon Main Business Overview
 - 13.9.5 Infineon Latest Developments
- 13.10 NXP
 - 13.10.1 NXP Company Information
 - 13.10.2 NXP Semiconductor Fabrication Product Portfolios and Specifications
- 13.10.3 NXP Semiconductor Fabrication Sales, Revenue, Price and Gross Margin (2019-2024)
 - 13.10.4 NXP Main Business Overview
 - 13.10.5 NXP Latest Developments
- 13.11 Analog Devices, Inc. (ADI)
 - 13.11.1 Analog Devices, Inc. (ADI) Company Information
- 13.11.2 Analog Devices, Inc. (ADI) Semiconductor Fabrication Product Portfolios and Specifications
- 13.11.3 Analog Devices, Inc. (ADI) Semiconductor Fabrication Sales, Revenue, Price and Gross Margin (2019-2024)
 - 13.11.4 Analog Devices, Inc. (ADI) Main Business Overview
 - 13.11.5 Analog Devices, Inc. (ADI) Latest Developments
- 13.12 Renesas
 - 13.12.1 Renesas Company Information
- 13.12.2 Renesas Semiconductor Fabrication Product Portfolios and Specifications
- 13.12.3 Renesas Semiconductor Fabrication Sales, Revenue, Price and Gross Margin (2019-2024)
 - 13.12.4 Renesas Main Business Overview
 - 13.12.5 Renesas Latest Developments
- 13.13 Microchip Technology
 - 13.13.1 Microchip Technology Company Information
- 13.13.2 Microchip Technology Semiconductor Fabrication Product Portfolios and Specifications
- 13.13.3 Microchip Technology Semiconductor Fabrication Sales, Revenue, Price and Gross Margin (2019-2024)
 - 13.13.4 Microchip Technology Main Business Overview
 - 13.13.5 Microchip Technology Latest Developments
- 13.14 Onsemi
 - 13.14.1 Onsemi Company Information
 - 13.14.2 Onsemi Semiconductor Fabrication Product Portfolios and Specifications



- 13.14.3 Onsemi Semiconductor Fabrication Sales, Revenue, Price and Gross Margin (2019-2024)
 - 13.14.4 Onsemi Main Business Overview
 - 13.14.5 Onsemi Latest Developments
- 13.15 Sony Semiconductor Solutions Corporation
- 13.15.1 Sony Semiconductor Solutions Corporation Company Information
- 13.15.2 Sony Semiconductor Solutions Corporation Semiconductor Fabrication

Product Portfolios and Specifications

- 13.15.3 Sony Semiconductor Solutions Corporation Semiconductor Fabrication Sales, Revenue, Price and Gross Margin (2019-2024)
 - 13.15.4 Sony Semiconductor Solutions Corporation Main Business Overview
 - 13.15.5 Sony Semiconductor Solutions Corporation Latest Developments
- 13.16 Panasonic
 - 13.16.1 Panasonic Company Information
- 13.16.2 Panasonic Semiconductor Fabrication Product Portfolios and Specifications
- 13.16.3 Panasonic Semiconductor Fabrication Sales, Revenue, Price and Gross Margin (2019-2024)
 - 13.16.4 Panasonic Main Business Overview
 - 13.16.5 Panasonic Latest Developments
- 13.17 Winbond
 - 13.17.1 Winbond Company Information
 - 13.17.2 Winbond Semiconductor Fabrication Product Portfolios and Specifications
- 13.17.3 Winbond Semiconductor Fabrication Sales, Revenue, Price and Gross Margin (2019-2024)
 - 13.17.4 Winbond Main Business Overview
 - 13.17.5 Winbond Latest Developments
- 13.18 Nanya Technology
 - 13.18.1 Nanya Technology Company Information
- 13.18.2 Nanya Technology Semiconductor Fabrication Product Portfolios and Specifications
- 13.18.3 Nanya Technology Semiconductor Fabrication Sales, Revenue, Price and Gross Margin (2019-2024)
 - 13.18.4 Nanya Technology Main Business Overview
 - 13.18.5 Nanya Technology Latest Developments
- 13.19 ISSI (Integrated Silicon Solution Inc.)
 - 13.19.1 ISSI (Integrated Silicon Solution Inc.) Company Information
- 13.19.2 ISSI (Integrated Silicon Solution Inc.) Semiconductor Fabrication Product Portfolios and Specifications
 - 13.19.3 ISSI (Integrated Silicon Solution Inc.) Semiconductor Fabrication Sales,



Revenue, Price and Gross Margin (2019-2024)

13.19.4 ISSI (Integrated Silicon Solution Inc.) Main Business Overview

13.19.5 ISSI (Integrated Silicon Solution Inc.) Latest Developments

13.20 Macronix

13.20.1 Macronix Company Information

13.20.2 Macronix Semiconductor Fabrication Product Portfolios and Specifications

13.20.3 Macronix Semiconductor Fabrication Sales, Revenue, Price and Gross Margin (2019-2024)

13.20.4 Macronix Main Business Overview

13.20.5 Macronix Latest Developments

13.21 TSMC

13.21.1 TSMC Company Information

13.21.2 TSMC Semiconductor Fabrication Product Portfolios and Specifications

13.21.3 TSMC Semiconductor Fabrication Sales, Revenue, Price and Gross Margin (2019-2024)

13.21.4 TSMC Main Business Overview

13.21.5 TSMC Latest Developments

13.22 GlobalFoundries

13.22.1 GlobalFoundries Company Information

13.22.2 GlobalFoundries Semiconductor Fabrication Product Portfolios and

Specifications

13.22.3 GlobalFoundries Semiconductor Fabrication Sales, Revenue, Price and Gross Margin (2019-2024)

13.22.4 GlobalFoundries Main Business Overview

13.22.5 GlobalFoundries Latest Developments

13.23 United Microelectronics Corporation (UMC)

13.23.1 United Microelectronics Corporation (UMC) Company Information

13.23.2 United Microelectronics Corporation (UMC) Semiconductor Fabrication

Product Portfolios and Specifications

13.23.3 United Microelectronics Corporation (UMC) Semiconductor Fabrication Sales,

Revenue, Price and Gross Margin (2019-2024)

13.23.4 United Microelectronics Corporation (UMC) Main Business Overview

13.23.5 United Microelectronics Corporation (UMC) Latest Developments

13.24 SMIC

13.24.1 SMIC Company Information

13.24.2 SMIC Semiconductor Fabrication Product Portfolios and Specifications

13.24.3 SMIC Semiconductor Fabrication Sales, Revenue, Price and Gross Margin (2019-2024)

13.24.4 SMIC Main Business Overview



- 13.24.5 SMIC Latest Developments
- 13.25 Tower Semiconductor
 - 13.25.1 Tower Semiconductor Company Information
- 13.25.2 Tower Semiconductor Semiconductor Fabrication Product Portfolios and Specifications
- 13.25.3 Tower Semiconductor Semiconductor Fabrication Sales, Revenue, Price and Gross Margin (2019-2024)
 - 13.25.4 Tower Semiconductor Main Business Overview
 - 13.25.5 Tower Semiconductor Latest Developments
- 13.26 PSMC
 - 13.26.1 PSMC Company Information
 - 13.26.2 PSMC Semiconductor Fabrication Product Portfolios and Specifications
- 13.26.3 PSMC Semiconductor Fabrication Sales, Revenue, Price and Gross Margin (2019-2024)
 - 13.26.4 PSMC Main Business Overview
 - 13.26.5 PSMC Latest Developments
- 13.27 VIS (Vanguard International Semiconductor)
- 13.27.1 VIS (Vanguard International Semiconductor) Company Information
- 13.27.2 VIS (Vanguard International Semiconductor) Semiconductor Fabrication Product Portfolios and Specifications
- 13.27.3 VIS (Vanguard International Semiconductor) Semiconductor Fabrication Sales, Revenue, Price and Gross Margin (2019-2024)
 - 13.27.4 VIS (Vanguard International Semiconductor) Main Business Overview
 - 13.27.5 VIS (Vanguard International Semiconductor) Latest Developments
- 13.28 Hua Hong Semiconductor
 - 13.28.1 Hua Hong Semiconductor Company Information
- 13.28.2 Hua Hong Semiconductor Semiconductor Fabrication Product Portfolios and Specifications
- 13.28.3 Hua Hong Semiconductor Semiconductor Fabrication Sales, Revenue, Price and Gross Margin (2019-2024)
 - 13.28.4 Hua Hong Semiconductor Main Business Overview
 - 13.28.5 Hua Hong Semiconductor Latest Developments
- 13.29 HLMC
 - 13.29.1 HLMC Company Information
 - 13.29.2 HLMC Semiconductor Fabrication Product Portfolios and Specifications
- 13.29.3 HLMC Semiconductor Fabrication Sales, Revenue, Price and Gross Margin (2019-2024)
 - 13.29.4 HLMC Main Business Overview
 - 13.29.5 HLMC Latest Developments



- 13.30 X-FAB
 - 13.30.1 X-FAB Company Information
 - 13.30.2 X-FAB Semiconductor Fabrication Product Portfolios and Specifications
- 13.30.3 X-FAB Semiconductor Fabrication Sales, Revenue, Price and Gross Margin (2019-2024)
 - 13.30.4 X-FAB Main Business Overview
 - 13.30.5 X-FAB Latest Developments
- 13.31 DB HiTek
 - 13.31.1 DB HiTek Company Information
 - 13.31.2 DB HiTek Semiconductor Fabrication Product Portfolios and Specifications
- 13.31.3 DB HiTek Semiconductor Fabrication Sales, Revenue, Price and Gross
- Margin (2019-2024)
 - 13.31.4 DB HiTek Main Business Overview
 - 13.31.5 DB HiTek Latest Developments
- 13.32 Nexchip
 - 13.32.1 Nexchip Company Information
 - 13.32.2 Nexchip Semiconductor Fabrication Product Portfolios and Specifications
- 13.32.3 Nexchip Semiconductor Fabrication Sales, Revenue, Price and Gross Margin (2019-2024)
 - 13.32.4 Nexchip Main Business Overview
 - 13.32.5 Nexchip Latest Developments
- 13.33 Giantec Semiconductor
 - 13.33.1 Giantec Semiconductor Company Information
- 13.33.2 Giantec Semiconductor Semiconductor Fabrication Product Portfolios and Specifications
- 13.33.3 Giantec Semiconductor Semiconductor Fabrication Sales, Revenue, Price and Gross Margin (2019-2024)
 - 13.33.4 Giantec Semiconductor Main Business Overview
 - 13.33.5 Giantec Semiconductor Latest Developments
- 13.34 Sharp
 - 13.34.1 Sharp Company Information
 - 13.34.2 Sharp Semiconductor Fabrication Product Portfolios and Specifications
- 13.34.3 Sharp Semiconductor Fabrication Sales, Revenue, Price and Gross Margin (2019-2024)
 - 13.34.4 Sharp Main Business Overview
 - 13.34.5 Sharp Latest Developments
- 13.35 Magnachip
- 13.35.1 Magnachip Company Information
- 13.35.2 Magnachip Semiconductor Fabrication Product Portfolios and Specifications



- 13.35.3 Magnachip Semiconductor Fabrication Sales, Revenue, Price and Gross Margin (2019-2024)
 - 13.35.4 Magnachip Main Business Overview
 - 13.35.5 Magnachip Latest Developments
- 13.36 Toshiba
- 13.36.1 Toshiba Company Information
- 13.36.2 Toshiba Semiconductor Fabrication Product Portfolios and Specifications
- 13.36.3 Toshiba Semiconductor Fabrication Sales, Revenue, Price and Gross Margin (2019-2024)
 - 13.36.4 Toshiba Main Business Overview
 - 13.36.5 Toshiba Latest Developments
- 13.37 JS Foundry KK.
 - 13.37.1 JS Foundry KK. Company Information
- 13.37.2 JS Foundry KK. Semiconductor Fabrication Product Portfolios and Specifications
- 13.37.3 JS Foundry KK. Semiconductor Fabrication Sales, Revenue, Price and Gross Margin (2019-2024)
 - 13.37.4 JS Foundry KK. Main Business Overview
 - 13.37.5 JS Foundry KK. Latest Developments
- 13.38 Hitachi
 - 13.38.1 Hitachi Company Information
 - 13.38.2 Hitachi Semiconductor Fabrication Product Portfolios and Specifications
- 13.38.3 Hitachi Semiconductor Fabrication Sales, Revenue, Price and Gross Margin (2019-2024)
 - 13.38.4 Hitachi Main Business Overview
 - 13.38.5 Hitachi Latest Developments
- 13.39 Murata
 - 13.39.1 Murata Company Information
 - 13.39.2 Murata Semiconductor Fabrication Product Portfolios and Specifications
- 13.39.3 Murata Semiconductor Fabrication Sales, Revenue, Price and Gross Margin (2019-2024)
 - 13.39.4 Murata Main Business Overview
 - 13.39.5 Murata Latest Developments
- 13.40 Skyworks Solutions Inc
 - 13.40.1 Skyworks Solutions Inc Company Information
- 13.40.2 Skyworks Solutions Inc Semiconductor Fabrication Product Portfolios and Specifications
- 13.40.3 Skyworks Solutions Inc Semiconductor Fabrication Sales, Revenue, Price and Gross Margin (2019-2024)



- 13.40.4 Skyworks Solutions Inc Main Business Overview
- 13.40.5 Skyworks Solutions Inc Latest Developments
- 13.41 Wolfspeed
 - 13.41.1 Wolfspeed Company Information
 - 13.41.2 Wolfspeed Semiconductor Fabrication Product Portfolios and Specifications
- 13.41.3 Wolfspeed Semiconductor Fabrication Sales, Revenue, Price and Gross Margin (2019-2024)
 - 13.41.4 Wolfspeed Main Business Overview
 - 13.41.5 Wolfspeed Latest Developments
- 13.42 Littelfuse
 - 13.42.1 Littelfuse Company Information
 - 13.42.2 Littelfuse Semiconductor Fabrication Product Portfolios and Specifications
- 13.42.3 Littelfuse Semiconductor Fabrication Sales, Revenue, Price and Gross Margin (2019-2024)
 - 13.42.4 Littelfuse Main Business Overview
 - 13.42.5 Littelfuse Latest Developments
- 13.43 Diodes Incorporated
 - 13.43.1 Diodes Incorporated Company Information
- 13.43.2 Diodes Incorporated Semiconductor Fabrication Product Portfolios and Specifications
- 13.43.3 Diodes Incorporated Semiconductor Fabrication Sales, Revenue, Price and Gross Margin (2019-2024)
 - 13.43.4 Diodes Incorporated Main Business Overview
 - 13.43.5 Diodes Incorporated Latest Developments
- 13.44 Rohm
 - 13.44.1 Rohm Company Information
 - 13.44.2 Rohm Semiconductor Fabrication Product Portfolios and Specifications
- 13.44.3 Rohm Semiconductor Fabrication Sales, Revenue, Price and Gross Margin (2019-2024)
 - 13.44.4 Rohm Main Business Overview
 - 13.44.5 Rohm Latest Developments
- 13.45 Fuji Electric
 - 13.45.1 Fuji Electric Company Information
 - 13.45.2 Fuji Electric Semiconductor Fabrication Product Portfolios and Specifications
- 13.45.3 Fuji Electric Semiconductor Fabrication Sales, Revenue, Price and Gross
- Margin (2019-2024)
 - 13.45.4 Fuji Electric Main Business Overview
 - 13.45.5 Fuji Electric Latest Developments



14 RESEARCH FINDINGS AND CONCLUSION

br>



List Of Tables

LIST OF TABLES

Table 1. Residential Door Entry Video Intercom Devices Annual Sales CAGR by Geographic Region (2019, 2023 & 2030) & (\$ millions)

Table 2. Residential Door Entry Video Intercom Devices Annual Sales CAGR by Country/Region (2019, 2023 & 2030) & (\$ millions)

Table 3. Major Players of Door Station

Table 4. Major Players of Video Intercom Master

Table 5. Major Players of Indoor Units

Table 6. Global Residential Door Entry Video Intercom Devices Sales by Type (2019-2024) & (K Units)

Table 7. Global Residential Door Entry Video Intercom Devices Sales Market Share by Type (2019-2024)

Table 8. Global Residential Door Entry Video Intercom Devices Revenue by Type (2019-2024) & (\$ million)

Table 9. Global Residential Door Entry Video Intercom Devices Revenue Market Share by Type (2019-2024)

Table 10. Global Residential Door Entry Video Intercom Devices Sale Price by Type (2019-2024) & (US\$/Unit)

Table 11. Global Residential Door Entry Video Intercom Devices Sale by Application (2019-2024) & (K Units)

Table 12. Global Residential Door Entry Video Intercom Devices Sale Market Share by Application (2019-2024)

Table 13. Global Residential Door Entry Video Intercom Devices Revenue by Application (2019-2024) & (\$ million)

Table 14. Global Residential Door Entry Video Intercom Devices Revenue Market Share by Application (2019-2024)

Table 15. Global Residential Door Entry Video Intercom Devices Sale Price by Application (2019-2024) & (US\$/Unit)

Table 16. Global Residential Door Entry Video Intercom Devices Sales by Company (2019-2024) & (K Units)

Table 17. Global Residential Door Entry Video Intercom Devices Sales Market Share by Company (2019-2024)

Table 18. Global Residential Door Entry Video Intercom Devices Revenue by Company (2019-2024) & (\$ millions)

Table 19. Global Residential Door Entry Video Intercom Devices Revenue Market Share by Company (2019-2024)



Table 20. Global Residential Door Entry Video Intercom Devices Sale Price by Company (2019-2024) & (US\$/Unit)

Table 21. Key Manufacturers Residential Door Entry Video Intercom Devices Producing Area Distribution and Sales Area

Table 22. Players Residential Door Entry Video Intercom Devices Products Offered

Table 23. Residential Door Entry Video Intercom Devices Concentration Ratio (CR3, CR5 and CR10) & (2019-2024)

Table 24. New Products and Potential Entrants

Table 25. Market M&A Activity & Strategy

Table 26. Global Residential Door Entry Video Intercom Devices Sales by Geographic Region (2019-2024) & (K Units)

Table 27. Global Residential Door Entry Video Intercom Devices Sales Market Share Geographic Region (2019-2024)

Table 28. Global Residential Door Entry Video Intercom Devices Revenue by Geographic Region (2019-2024) & (\$ millions)

Table 29. Global Residential Door Entry Video Intercom Devices Revenue Market Share by Geographic Region (2019-2024)

Table 30. Global Residential Door Entry Video Intercom Devices Sales by Country/Region (2019-2024) & (K Units)

Table 31. Global Residential Door Entry Video Intercom Devices Sales Market Share by Country/Region (2019-2024)

Table 32. Global Residential Door Entry Video Intercom Devices Revenue by Country/Region (2019-2024) & (\$ millions)

Table 33. Global Residential Door Entry Video Intercom Devices Revenue Market Share by Country/Region (2019-2024)

Table 34. Americas Residential Door Entry Video Intercom Devices Sales by Country (2019-2024) & (K Units)

Table 35. Americas Residential Door Entry Video Intercom Devices Sales Market Share by Country (2019-2024)

Table 36. Americas Residential Door Entry Video Intercom Devices Revenue by Country (2019-2024) & (\$ millions)

Table 37. Americas Residential Door Entry Video Intercom Devices Sales by Type (2019-2024) & (K Units)

Table 38. Americas Residential Door Entry Video Intercom Devices Sales by Application (2019-2024) & (K Units)

Table 39. APAC Residential Door Entry Video Intercom Devices Sales by Region (2019-2024) & (K Units)

Table 40. APAC Residential Door Entry Video Intercom Devices Sales Market Share by Region (2019-2024)



- Table 41. APAC Residential Door Entry Video Intercom Devices Revenue by Region (2019-2024) & (\$ millions)
- Table 42. APAC Residential Door Entry Video Intercom Devices Sales by Type (2019-2024) & (K Units)
- Table 43. APAC Residential Door Entry Video Intercom Devices Sales by Application (2019-2024) & (K Units)
- Table 44. Europe Residential Door Entry Video Intercom Devices Sales by Country (2019-2024) & (K Units)
- Table 45. Europe Residential Door Entry Video Intercom Devices Revenue by Country (2019-2024) & (\$ millions)
- Table 46. Europe Residential Door Entry Video Intercom Devices Sales by Type (2019-2024) & (K Units)
- Table 47. Europe Residential Door Entry Video Intercom Devices Sales by Application (2019-2024) & (K Units)
- Table 48. Middle East & Africa Residential Door Entry Video Intercom Devices Sales by Country (2019-2024) & (K Units)
- Table 49. Middle East & Africa Residential Door Entry Video Intercom Devices Revenue Market Share by Country (2019-2024)
- Table 50. Middle East & Africa Residential Door Entry Video Intercom Devices Sales by Type (2019-2024) & (K Units)
- Table 51. Middle East & Africa Residential Door Entry Video Intercom Devices Sales by Application (2019-2024) & (K Units)
- Table 52. Key Market Drivers & Growth Opportunities of Residential Door Entry Video Intercom Devices
- Table 53. Key Market Challenges & Risks of Residential Door Entry Video Intercom Devices
- Table 54. Key Industry Trends of Residential Door Entry Video Intercom Devices
- Table 55. Residential Door Entry Video Intercom Devices Raw Material
- Table 56. Key Suppliers of Raw Materials
- Table 57. Residential Door Entry Video Intercom Devices Distributors List
- Table 58. Residential Door Entry Video Intercom Devices Customer List
- Table 59. Global Residential Door Entry Video Intercom Devices Sales Forecast by Region (2025-2030) & (K Units)
- Table 60. Global Residential Door Entry Video Intercom Devices Revenue Forecast by Region (2025-2030) & (\$ millions)
- Table 61. Americas Residential Door Entry Video Intercom Devices Sales Forecast by Country (2025-2030) & (K Units)
- Table 62. Americas Residential Door Entry Video Intercom Devices Annual Revenue Forecast by Country (2025-2030) & (\$ millions)



Table 63. APAC Residential Door Entry Video Intercom Devices Sales Forecast by Region (2025-2030) & (K Units)

Table 64. APAC Residential Door Entry Video Intercom Devices Annual Revenue Forecast by Region (2025-2030) & (\$ millions)

Table 65. Europe Residential Door Entry Video Intercom Devices Sales Forecast by Country (2025-2030) & (K Units)

Table 66. Europe Residential Door Entry Video Intercom Devices Revenue Forecast by Country (2025-2030) & (\$ millions)

Table 67. Middle East & Africa Residential Door Entry Video Intercom Devices Sales Forecast by Country (2025-2030) & (K Units)

Table 68. Middle East & Africa Residential Door Entry Video Intercom Devices Revenue Forecast by Country (2025-2030) & (\$ millions)

Table 69. Global Residential Door Entry Video Intercom Devices Sales Forecast by Type (2025-2030) & (K Units)

Table 70. Global Residential Door Entry Video Intercom Devices Revenue Forecast by Type (2025-2030) & (\$ millions)

Table 71. Global Residential Door Entry Video Intercom Devices Sales Forecast by Application (2025-2030) & (K Units)

Table 72. Global Residential Door Entry Video Intercom Devices Revenue Forecast by Application (2025-2030) & (\$ millions)

Table 73. Aiphone Basic Information, Residential Door Entry Video Intercom Devices Manufacturing Base, Sales Area and Its Competitors

Table 74. Aiphone Residential Door Entry Video Intercom Devices Product Portfolios and Specifications

Table 75. Aiphone Residential Door Entry Video Intercom Devices Sales (K Units),

Revenue (\$ Million), Price (US\$/Unit) and Gross Margin (2019-2024)

Table 76. Aiphone Main Business

Table 77. Aiphone Latest Developments

Table 78. Panasonic Basic Information, Residential Door Entry Video Intercom Devices Manufacturing Base, Sales Area and Its Competitors

Table 79. Panasonic Residential Door Entry Video Intercom Devices Product Portfolios and Specifications

Table 80. Panasonic Residential Door Entry Video Intercom Devices Sales (K Units),

Revenue (\$ Million), Price (US\$/Unit) and Gross Margin (2019-2024)

Table 81. Panasonic Main Business

Table 82. Panasonic Latest Developments

Table 83. Legrand Basic Information, Residential Door Entry Video Intercom Devices Manufacturing Base, Sales Area and Its Competitors

Table 84. Legrand Residential Door Entry Video Intercom Devices Product Portfolios



and Specifications

Table 85. Legrand Residential Door Entry Video Intercom Devices Sales (K Units),

Revenue (\$ Million), Price (US\$/Unit) and Gross Margin (2019-2024)

Table 86. Legrand Main Business

Table 87. Legrand Latest Developments

Table 88. DNAKE Basic Information, Residential Door Entry Video Intercom Devices

Manufacturing Base, Sales Area and Its Competitors

Table 89. DNAKE Residential Door Entry Video Intercom Devices Product Portfolios and Specifications

Table 90. DNAKE Residential Door Entry Video Intercom Devices Sales (K Units),

Revenue (\$ Million), Price (US\$/Unit) and Gross Margin (2019-2024)

Table 91. DNAKE Main Business

Table 92. DNAKE Latest Developments

Table 93. ABB Basic Information, Residential Door Entry Video Intercom Devices

Manufacturing Base, Sales Area and Its Competitors

Table 94. ABB Residential Door Entry Video Intercom Devices Product Portfolios and Specifications

Table 95. ABB Residential Door Entry Video Intercom Devices Sales (K Units),

Revenue (\$ Million), Price (US\$/Unit) and Gross Margin (2019-2024)

Table 96. ABB Main Business

Table 97. ABB Latest Developments

Table 98. Samsung Basic Information, Residential Door Entry Video Intercom Devices Manufacturing Base, Sales Area and Its Competitors

Table 99. Samsung Residential Door Entry Video Intercom Devices Product Portfolios and Specifications

Table 100. Samsung Residential Door Entry Video Intercom Devices Sales (K Units),

Revenue (\$ Million), Price (US\$/Unit) and Gross Margin (2019-2024)

Table 101. Samsung Main Business

Table 102. Samsung Latest Developments

Table 103. Aurine Technology Basic Information, Residential Door Entry Video Intercom

Devices Manufacturing Base, Sales Area and Its Competitors

Table 104. Aurine Technology Residential Door Entry Video Intercom Devices Product Portfolios and Specifications

Table 105. Aurine Technology Residential Door Entry Video Intercom Devices Sales (K

Units), Revenue (\$ Million), Price (US\$/Unit) and Gross Margin (2019-2024)

Table 106. Aurine Technology Main Business

Table 107. Aurine Technology Latest Developments

Table 108. Hager Basic Information, Residential Door Entry Video Intercom Devices

Manufacturing Base, Sales Area and Its Competitors



Table 109. Hager Residential Door Entry Video Intercom Devices Product Portfolios and Specifications

Table 110. Hager Residential Door Entry Video Intercom Devices Sales (K Units),

Revenue (\$ Million), Price (US\$/Unit) and Gross Margin (2019-2024)

Table 111. Hager Main Business

Table 112. Hager Latest Developments

Table 113. Commax Basic Information, Residential Door Entry Video Intercom Devices Manufacturing Base, Sales Area and Its Competitors

Table 114. Commax Residential Door Entry Video Intercom Devices Product Portfolios and Specifications

Table 115. Commax Residential Door Entry Video Intercom Devices Sales (K Units),

Revenue (\$ Million), Price (US\$/Unit) and Gross Margin (2019-2024)

Table 116. Commax Main Business

Table 117. Commax Latest Developments

Table 118. Honeywell Basic Information, Residential Door Entry Video Intercom

Devices Manufacturing Base, Sales Area and Its Competitors

Table 119. Honeywell Residential Door Entry Video Intercom Devices Product Portfolios and Specifications

Table 120. Honeywell Residential Door Entry Video Intercom Devices Sales (K Units),

Revenue (\$ Million), Price (US\$/Unit) and Gross Margin (2019-2024)

Table 121. Honeywell Main Business

Table 122. Honeywell Latest Developments

Table 123. Siedle Basic Information, Residential Door Entry Video Intercom Devices Manufacturing Base, Sales Area and Its Competitors

Table 124. Siedle Residential Door Entry Video Intercom Devices Product Portfolios and Specifications

Table 125. Siedle Residential Door Entry Video Intercom Devices Sales (K Units),

Revenue (\$ Million), Price (US\$/Unit) and Gross Margin (2019-2024)

Table 126. Siedle Main Business

Table 127. Siedle Latest Developments

Table 128. Hikvision Basic Information, Residential Door Entry Video Intercom Devices Manufacturing Base, Sales Area and Its Competitors

Table 129. Hikvision Residential Door Entry Video Intercom Devices Product Portfolios and Specifications

Table 130. Hikvision Residential Door Entry Video Intercom Devices Sales (K Units),

Revenue (\$ Million), Price (US\$/Unit) and Gross Margin (2019-2024)

Table 131. Hikvision Main Business

Table 132. Hikvision Latest Developments

Table 133. Urmet Basic Information, Residential Door Entry Video Intercom Devices



Manufacturing Base, Sales Area and Its Competitors

Table 134. Urmet Residential Door Entry Video Intercom Devices Product Portfolios and Specifications

Table 135. Urmet Residential Door Entry Video Intercom Devices Sales (K Units),

Revenue (\$ Million), Price (US\$/Unit) and Gross Margin (2019-2024)

Table 136. Urmet Main Business

Table 137. Urmet Latest Developments

Table 138. TCS Basic Information, Residential Door Entry Video Intercom Devices Manufacturing Base, Sales Area and Its Competitors

Table 139. TCS Residential Door Entry Video Intercom Devices Product Portfolios and Specifications

Table 140. TCS Residential Door Entry Video Intercom Devices Sales (K Units),

Revenue (\$ Million), Price (US\$/Unit) and Gross Margin (2019-2024)

Table 141. TCS Main Business

Table 142. TCS Latest Developments

Table 143. Fermax Basic Information, Residential Door Entry Video Intercom Devices Manufacturing Base, Sales Area and Its Competitors

Table 144. Fermax Residential Door Entry Video Intercom Devices Product Portfolios and Specifications

Table 145. Fermax Residential Door Entry Video Intercom Devices Sales (K Units),

Revenue (\$ Million), Price (US\$/Unit) and Gross Margin (2019-2024)

Table 146. Fermax Main Business

Table 147. Fermax Latest Developments

Table 148. Leelen Technology Basic Information, Residential Door Entry Video

Intercom Devices Manufacturing Base, Sales Area and Its Competitors

Table 149. Leelen Technology Residential Door Entry Video Intercom Devices Product Portfolios and Specifications

Table 150. Leelen Technology Residential Door Entry Video Intercom Devices Sales (K Units), Revenue (\$ Million), Price (US\$/Unit) and Gross Margin (2019-2024)

Table 151. Leelen Technology Main Business

Table 152. Leelen Technology Latest Developments

Table 153. Axis (ZN) Basic Information, Residential Door Entry Video Intercom Devices Manufacturing Base, Sales Area and Its Competitors

Table 154. Axis (ZN) Residential Door Entry Video Intercom Devices Product Portfolios and Specifications

Table 155. Axis (ZN) Residential Door Entry Video Intercom Devices Sales (K Units),

Revenue (\$ Million), Price (US\$/Unit) and Gross Margin (2019-2024)

Table 156. Axis (ZN) Main Business

Table 157. Axis (ZN) Latest Developments



Table 158. Vimar Basic Information, Residential Door Entry Video Intercom Devices Manufacturing Base, Sales Area and Its Competitors

Table 159. Vimar Residential Door Entry Video Intercom Devices Product Portfolios and Specifications

Table 160. Vimar Residential Door Entry Video Intercom Devices Sales (K Units),

Revenue (\$ Million), Price (US\$/Unit) and Gross Margin (2019-2024)

Table 161. Vimar Main Business

Table 162. Vimar Latest Developments

Table 163. Guangdong Anjubao Basic Information, Residential Door Entry Video

Intercom Devices Manufacturing Base, Sales Area and Its Competitors

Table 164. Guangdong Anjubao Residential Door Entry Video Intercom Devices

Product Portfolios and Specifications

Table 165. Guangdong Anjubao Residential Door Entry Video Intercom Devices Sales

(K Units), Revenue (\$ Million), Price (US\$/Unit) and Gross Margin (2019-2024)

Table 166. Guangdong Anjubao Main Business

Table 167. Guangdong Anjubao Latest Developments

Table 168. Comelit Group Basic Information, Residential Door Entry Video Intercom

Devices Manufacturing Base, Sales Area and Its Competitors

Table 169. Comelit Group Residential Door Entry Video Intercom Devices Product Portfolios and Specifications

Table 170. Comelit Group Residential Door Entry Video Intercom Devices Sales (K

Units), Revenue (\$ Million), Price (US\$/Unit) and Gross Margin (2019-2024)

Table 171. Comelit Group Main Business

Table 172. Comelit Group Latest Developments

Table 173. Akuvox Basic Information, Residential Door Entry Video Intercom Devices Manufacturing Base, Sales Area and Its Competitors

Table 174. Akuvox Residential Door Entry Video Intercom Devices Product Portfolios and Specifications

Table 175. Akuvox Residential Door Entry Video Intercom Devices Sales (K Units),

Revenue (\$ Million), Price (US\$/Unit) and Gross Margin (2019-2024)

Table 176. Akuvox Main Business

Table 177. Akuvox Latest Developments

Table 178. WRT Security System Basic Information, Residential Door Entry Video

Intercom Devices Manufacturing Base, Sales Area and Its Competitors

Table 179. WRT Security System Residential Door Entry Video Intercom Devices

Product Portfolios and Specifications

Table 180. WRT Security System Residential Door Entry Video Intercom Devices Sales

(K Units), Revenue (\$ Million), Price (US\$/Unit) and Gross Margin (2019-2024)

Table 181. WRT Security System Main Business



Table 182. WRT Security System Latest Developments

br>



List Of Figures

LIST OF FIGURES

- Figure 1. Picture of Residential Door Entry Video Intercom Devices
- Figure 2. Residential Door Entry Video Intercom Devices Report Years Considered
- Figure 3. Research Objectives
- Figure 4. Research Methodology
- Figure 5. Research Process and Data Source
- Figure 6. Global Residential Door Entry Video Intercom Devices Sales Growth Rate 2019-2030 (K Units)
- Figure 7. Global Residential Door Entry Video Intercom Devices Revenue Growth Rate 2019-2030 (\$ millions)
- Figure 8. Residential Door Entry Video Intercom Devices Sales by Geographic Region (2019, 2023 & 2030) & (\$ millions)
- Figure 9. Residential Door Entry Video Intercom Devices Sales Market Share by Country/Region (2023)
- Figure 10. Residential Door Entry Video Intercom Devices Sales Market Share by Country/Region (2019, 2023 & 2030)
- Figure 11. Product Picture of Door Station
- Figure 12. Product Picture of Video Intercom Master
- Figure 13. Product Picture of Indoor Units
- Figure 14. Global Residential Door Entry Video Intercom Devices Sales Market Share by Type in 2023
- Figure 15. Global Residential Door Entry Video Intercom Devices Revenue Market Share by Type (2019-2024)
- Figure 16. Residential Door Entry Video Intercom Devices Consumed in Apartment
- Figure 17. Global Residential Door Entry Video Intercom Devices Market: Apartment (2019-2024) & (K Units)
- Figure 18. Residential Door Entry Video Intercom Devices Consumed in House
- Figure 19. Global Residential Door Entry Video Intercom Devices Market: House (2019-2024) & (K Units)
- Figure 20. Global Residential Door Entry Video Intercom Devices Sale Market Share by Application (2023)
- Figure 21. Global Residential Door Entry Video Intercom Devices Revenue Market Share by Application in 2023
- Figure 22. Residential Door Entry Video Intercom Devices Sales by Company in 2023 (K Units)
- Figure 23. Global Residential Door Entry Video Intercom Devices Sales Market Share



by Company in 2023

Figure 24. Residential Door Entry Video Intercom Devices Revenue by Company in 2023 (\$ millions)

Figure 25. Global Residential Door Entry Video Intercom Devices Revenue Market Share by Company in 2023

Figure 26. Global Residential Door Entry Video Intercom Devices Sales Market Share by Geographic Region (2019-2024)

Figure 27. Global Residential Door Entry Video Intercom Devices Revenue Market Share by Geographic Region in 2023

Figure 28. Americas Residential Door Entry Video Intercom Devices Sales 2019-2024 (K Units)

Figure 29. Americas Residential Door Entry Video Intercom Devices Revenue 2019-2024 (\$ millions)

Figure 30. APAC Residential Door Entry Video Intercom Devices Sales 2019-2024 (K Units)

Figure 31. APAC Residential Door Entry Video Intercom Devices Revenue 2019-2024 (\$ millions)

Figure 32. Europe Residential Door Entry Video Intercom Devices Sales 2019-2024 (K Units)

Figure 33. Europe Residential Door Entry Video Intercom Devices Revenue 2019-2024 (\$ millions)

Figure 34. Middle East & Africa Residential Door Entry Video Intercom Devices Sales 2019-2024 (K Units)

Figure 35. Middle East & Africa Residential Door Entry Video Intercom Devices Revenue 2019-2024 (\$ millions)

Figure 36. Americas Residential Door Entry Video Intercom Devices Sales Market Share by Country in 2023

Figure 37. Americas Residential Door Entry Video Intercom Devices Revenue Market Share by Country (2019-2024)

Figure 38. Americas Residential Door Entry Video Intercom Devices Sales Market Share by Type (2019-2024)

Figure 39. Americas Residential Door Entry Video Intercom Devices Sales Market Share by Application (2019-2024)

Figure 40. United States Residential Door Entry Video Intercom Devices Revenue Growth 2019-2024 (\$ millions)

Figure 41. Canada Residential Door Entry Video Intercom Devices Revenue Growth 2019-2024 (\$ millions)

Figure 42. Mexico Residential Door Entry Video Intercom Devices Revenue Growth 2019-2024 (\$ millions)



Figure 43. Brazil Residential Door Entry Video Intercom Devices Revenue Growth 2019-2024 (\$ millions)

Figure 44. APAC Residential Door Entry Video Intercom Devices Sales Market Share by Region in 2023

Figure 45. APAC Residential Door Entry Video Intercom Devices Revenue Market Share by Region (2019-2024)

Figure 46. APAC Residential Door Entry Video Intercom Devices Sales Market Share by Type (2019-2024)

Figure 47. APAC Residential Door Entry Video Intercom Devices Sales Market Share by Application (2019-2024)

Figure 48. China Residential Door Entry Video Intercom Devices Revenue Growth 2019-2024 (\$ millions)

Figure 49. Japan Residential Door Entry Video Intercom Devices Revenue Growth 2019-2024 (\$ millions)

Figure 50. South Korea Residential Door Entry Video Intercom Devices Revenue Growth 2019-2024 (\$ millions)

Figure 51. Southeast Asia Residential Door Entry Video Intercom Devices Revenue Growth 2019-2024 (\$ millions)

Figure 52. India Residential Door Entry Video Intercom Devices Revenue Growth 2019-2024 (\$ millions)

Figure 53. Australia Residential Door Entry Video Intercom Devices Revenue Growth 2019-2024 (\$ millions)

Figure 54. China Taiwan Residential Door Entry Video Intercom Devices Revenue Growth 2019-2024 (\$ millions)

Figure 55. Europe Residential Door Entry Video Intercom Devices Sales Market Share by Country in 2023

Figure 56. Europe Residential Door Entry Video Intercom Devices Revenue Market Share by Country (2019-2024)

Figure 57. Europe Residential Door Entry Video Intercom Devices Sales Market Share by Type (2019-2024)

Figure 58. Europe Residential Door Entry Video Intercom Devices Sales Market Share by Application (2019-2024)

Figure 59. Germany Residential Door Entry Video Intercom Devices Revenue Growth 2019-2024 (\$ millions)

Figure 60. France Residential Door Entry Video Intercom Devices Revenue Growth 2019-2024 (\$ millions)

Figure 61. UK Residential Door Entry Video Intercom Devices Revenue Growth 2019-2024 (\$ millions)

Figure 62. Italy Residential Door Entry Video Intercom Devices Revenue Growth



2019-2024 (\$ millions)

Figure 63. Russia Residential Door Entry Video Intercom Devices Revenue Growth 2019-2024 (\$ millions)

Figure 64. Middle East & Africa Residential Door Entry Video Intercom Devices Sales Market Share by Country (2019-2024)

Figure 65. Middle East & Africa Residential Door Entry Video Intercom Devices Sales Market Share by Type (2019-2024)

Figure 66. Middle East & Africa Residential Door Entry Video Intercom Devices Sales Market Share by Application (2019-2024)

Figure 67. Egypt Residential Door Entry Video Intercom Devices Revenue Growth 2019-2024 (\$ millions)

Figure 68. South Africa Residential Door Entry Video Intercom Devices Revenue Growth 2019-2024 (\$ millions)

Figure 69. Israel Residential Door Entry Video Intercom Devices Revenue Growth 2019-2024 (\$ millions)

Figure 70. Turkey Residential Door Entry Video Intercom Devices Revenue Growth 2019-2024 (\$ millions)

Figure 71. GCC Countries Residential Door Entry Video Intercom Devices Revenue Growth 2019-2024 (\$ millions)

Figure 72. Manufacturing Cost Structure Analysis of Residential Door Entry Video Intercom Devices in 2023

Figure 73. Manufacturing Process Analysis of Residential Door Entry Video Intercom Devices

Figure 74. Industry Chain Structure of Residential Door Entry Video Intercom Devices Figure 75. Channels of Distribution

Figure 76. Global Residential Door Entry Video Intercom Devices Sales Market Forecast by Region (2025-2030)

Figure 77. Global Residential Door Entry Video Intercom Devices Revenue Market Share Forecast by Region (2025-2030)

Figure 78. Global Residential Door Entry Video Intercom Devices Sales Market Share Forecast by Type (2025-2030)

Figure 79. Global Residential Door Entry Video Intercom Devices Revenue Market Share Forecast by Type (2025-2030)

Figure 80. Global Residential Door Entry Video Intercom Devices Sales Market Share Forecast by Application (2025-2030)

Figure 81. Global Residential Door Entry Video Intercom Devices Revenue Market Share Forecast by Application (2025-2030)



I would like to order

Product name: Global Semiconductor Fabrication Market Growth 2024-2030

Product link: https://marketpublishers.com/r/GBEB014B32C2EN.html

Price: US\$ 3,660.00 (Single User License / Electronic Delivery)

If you want to order Corporate License or Hard Copy, please, contact our Customer

Service:

info@marketpublishers.com

Payment

To pay by Credit Card (Visa, MasterCard, American Express, PayPal), please, click button on product page https://marketpublishers.com/r/GBEB014B32C2EN.html