

Global Self Bag Drop Equipment Market Growth 2024-2030

https://marketpublishers.com/r/GB801B57A0F9EN.html

Date: June 2024

Pages: 120

Price: US\$ 3,660.00 (Single User License)

ID: GB801B57A0F9EN

Abstracts

The report requires updating with new data and is sent in 48 hours after order is placed.

According to our LPI (LP Information) latest study, the global Self Bag Drop Equipment market size was valued at US\$ million in 2023. With growing demand in downstream market, the Self Bag Drop Equipment is forecast to a readjusted size of US\$ million by 2030 with a CAGR of % during review period.

The research report highlights the growth potential of the global Self Bag Drop Equipment market. Self Bag Drop Equipment are expected to show stable growth in the future market. However, product differentiation, reducing costs, and supply chain optimization remain crucial for the widespread adoption of Self Bag Drop Equipment. Market players need to invest in research and development, forge strategic partnerships, and align their offerings with evolving consumer preferences to capitalize on the immense opportunities presented by the Self Bag Drop Equipment market.

Key Features:

The report on Self Bag Drop Equipment market reflects various aspects and provide valuable insights into the industry.

Market Size and Growth: The research report provide an overview of the current size and growth of the Self Bag Drop Equipment market. It may include historical data, market segmentation by Type (e.g., Single Channel, Multi-Channel), and regional breakdowns.

Market Drivers and Challenges: The report can identify and analyse the factors driving



the growth of the Self Bag Drop Equipment market, such as government regulations, environmental concerns, technological advancements, and changing consumer preferences. It can also highlight the challenges faced by the industry, including infrastructure limitations, range anxiety, and high upfront costs.

Competitive Landscape: The research report provides analysis of the competitive landscape within the Self Bag Drop Equipment market. It includes profiles of key players, their market share, strategies, and product offerings. The report can also highlight emerging players and their potential impact on the market.

Technological Developments: The research report can delve into the latest technological developments in the Self Bag Drop Equipment industry. This include advancements in Self Bag Drop Equipment technology, Self Bag Drop Equipment new entrants, Self Bag Drop Equipment new investment, and other innovations that are shaping the future of Self Bag Drop Equipment.

Downstream Procumbent Preference: The report can shed light on customer procumbent behaviour and adoption trends in the Self Bag Drop Equipment market. It includes factors influencing customer 'purchasing decisions, preferences for Self Bag Drop Equipment product.

Government Policies and Incentives: The research report analyse the impact of government policies and incentives on the Self Bag Drop Equipment market. This may include an assessment of regulatory frameworks, subsidies, tax incentives, and other measures aimed at promoting Self Bag Drop Equipment market. The report also evaluates the effectiveness of these policies in driving market growth.

Environmental Impact and Sustainability: The research report assess the environmental impact and sustainability aspects of the Self Bag Drop Equipment market.

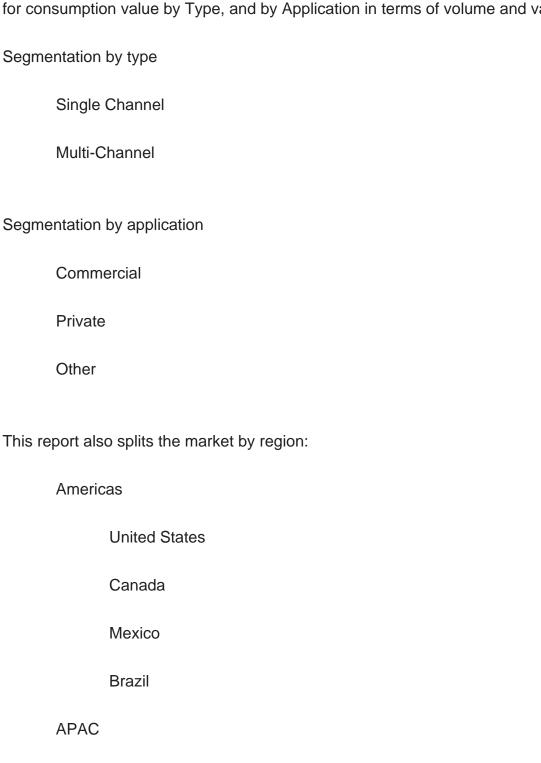
Market Forecasts and Future Outlook: Based on the analysis conducted, the research report provide market forecasts and outlook for the Self Bag Drop Equipment industry. This includes projections of market size, growth rates, regional trends, and predictions on technological advancements and policy developments.

Recommendations and Opportunities: The report conclude with recommendations for industry stakeholders, policymakers, and investors. It highlights potential opportunities for market players to capitalize on emerging trends, overcome challenges, and contribute to the growth and development of the Self Bag Drop Equipment market.



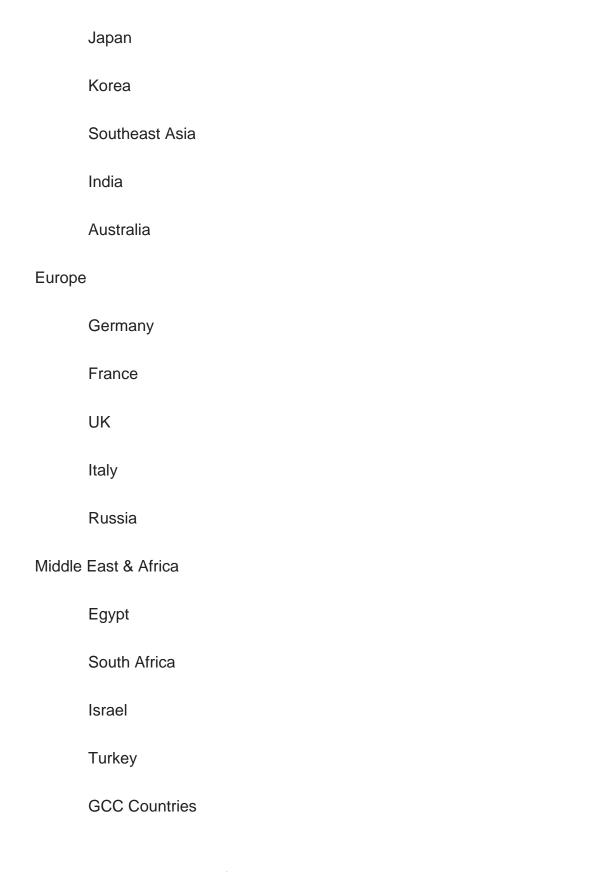
Market Segmentation:

Self Bag Drop Equipment market is split by Type and by Application. For the period 2019-2030, the growth among segments provides accurate calculations and forecasts for consumption value by Type, and by Application in terms of volume and value.



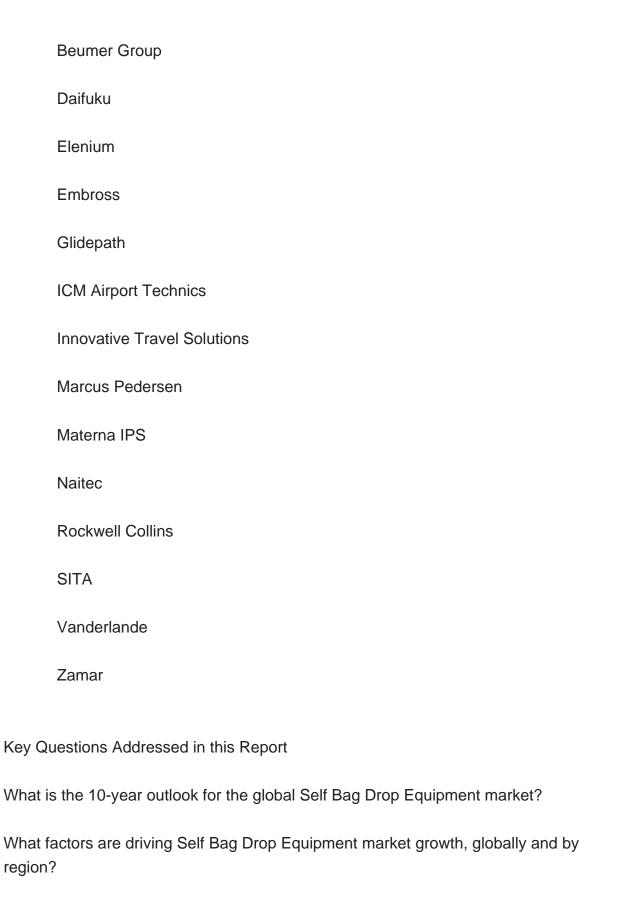
China





The below companies that are profiled have been selected based on inputs gathered from primary experts and analyzing the company's coverage, product portfolio, its market penetration.





How do Self Bag Drop Equipment market opportunities vary by end market size?

Which technologies are poised for the fastest growth by market and region?



How does Self Bag Drop Equipment break out type, application?



Contents

1 SCOPE OF THE REPORT

- 1.1 Market Introduction
- 1.2 Years Considered
- 1.3 Research Objectives
- 1.4 Market Research Methodology
- 1.5 Research Process and Data Source
- 1.6 Economic Indicators
- 1.7 Currency Considered
- 1.8 Market Estimation Caveats

2 EXECUTIVE SUMMARY

- 2.1 World Market Overview
 - 2.1.1 Global Self Bag Drop Equipment Annual Sales 2019-2030
- 2.1.2 World Current & Future Analysis for Self Bag Drop Equipment by Geographic Region, 2019, 2023 & 2030
- 2.1.3 World Current & Future Analysis for Self Bag Drop Equipment by Country/Region, 2019, 2023 & 2030
- 2.2 Self Bag Drop Equipment Segment by Type
 - 2.2.1 Single Channel
 - 2.2.2 Multi-Channel
- 2.3 Self Bag Drop Equipment Sales by Type
 - 2.3.1 Global Self Bag Drop Equipment Sales Market Share by Type (2019-2024)
- 2.3.2 Global Self Bag Drop Equipment Revenue and Market Share by Type (2019-2024)
- 2.3.3 Global Self Bag Drop Equipment Sale Price by Type (2019-2024)
- 2.4 Self Bag Drop Equipment Segment by Application
 - 2.4.1 Commercial
 - 2.4.2 Private
 - 2.4.3 Other
- 2.5 Self Bag Drop Equipment Sales by Application
 - 2.5.1 Global Self Bag Drop Equipment Sale Market Share by Application (2019-2024)
- 2.5.2 Global Self Bag Drop Equipment Revenue and Market Share by Application (2019-2024)
- 2.5.3 Global Self Bag Drop Equipment Sale Price by Application (2019-2024)



3 GLOBAL SELF BAG DROP EQUIPMENT BY COMPANY

- 3.1 Global Self Bag Drop Equipment Breakdown Data by Company
 - 3.1.1 Global Self Bag Drop Equipment Annual Sales by Company (2019-2024)
 - 3.1.2 Global Self Bag Drop Equipment Sales Market Share by Company (2019-2024)
- 3.2 Global Self Bag Drop Equipment Annual Revenue by Company (2019-2024)
 - 3.2.1 Global Self Bag Drop Equipment Revenue by Company (2019-2024)
- 3.2.2 Global Self Bag Drop Equipment Revenue Market Share by Company (2019-2024)
- 3.3 Global Self Bag Drop Equipment Sale Price by Company
- 3.4 Key Manufacturers Self Bag Drop Equipment Producing Area Distribution, Sales Area, Product Type
 - 3.4.1 Key Manufacturers Self Bag Drop Equipment Product Location Distribution
 - 3.4.2 Players Self Bag Drop Equipment Products Offered
- 3.5 Market Concentration Rate Analysis
 - 3.5.1 Competition Landscape Analysis
 - 3.5.2 Concentration Ratio (CR3, CR5 and CR10) & (2019-2024)
- 3.6 New Products and Potential Entrants
- 3.7 Mergers & Acquisitions, Expansion

4 WORLD HISTORIC REVIEW FOR SELF BAG DROP EQUIPMENT BY GEOGRAPHIC REGION

- 4.1 World Historic Self Bag Drop Equipment Market Size by Geographic Region (2019-2024)
- 4.1.1 Global Self Bag Drop Equipment Annual Sales by Geographic Region (2019-2024)
- 4.1.2 Global Self Bag Drop Equipment Annual Revenue by Geographic Region (2019-2024)
- 4.2 World Historic Self Bag Drop Equipment Market Size by Country/Region (2019-2024)
 - 4.2.1 Global Self Bag Drop Equipment Annual Sales by Country/Region (2019-2024)
- 4.2.2 Global Self Bag Drop Equipment Annual Revenue by Country/Region (2019-2024)
- 4.3 Americas Self Bag Drop Equipment Sales Growth
- 4.4 APAC Self Bag Drop Equipment Sales Growth
- 4.5 Europe Self Bag Drop Equipment Sales Growth
- 4.6 Middle East & Africa Self Bag Drop Equipment Sales Growth



5 AMERICAS

- 5.1 Americas Self Bag Drop Equipment Sales by Country
 - 5.1.1 Americas Self Bag Drop Equipment Sales by Country (2019-2024)
 - 5.1.2 Americas Self Bag Drop Equipment Revenue by Country (2019-2024)
- 5.2 Americas Self Bag Drop Equipment Sales by Type
- 5.3 Americas Self Bag Drop Equipment Sales by Application
- 5.4 United States
- 5.5 Canada
- 5.6 Mexico
- 5.7 Brazil

6 APAC

- 6.1 APAC Self Bag Drop Equipment Sales by Region
 - 6.1.1 APAC Self Bag Drop Equipment Sales by Region (2019-2024)
 - 6.1.2 APAC Self Bag Drop Equipment Revenue by Region (2019-2024)
- 6.2 APAC Self Bag Drop Equipment Sales by Type
- 6.3 APAC Self Bag Drop Equipment Sales by Application
- 6.4 China
- 6.5 Japan
- 6.6 South Korea
- 6.7 Southeast Asia
- 6.8 India
- 6.9 Australia
- 6.10 China Taiwan

7 EUROPE

- 7.1 Europe Self Bag Drop Equipment by Country
 - 7.1.1 Europe Self Bag Drop Equipment Sales by Country (2019-2024)
 - 7.1.2 Europe Self Bag Drop Equipment Revenue by Country (2019-2024)
- 7.2 Europe Self Bag Drop Equipment Sales by Type
- 7.3 Europe Self Bag Drop Equipment Sales by Application
- 7.4 Germany
- 7.5 France
- 7.6 UK
- 7.7 Italy
- 7.8 Russia



8 MIDDLE EAST & AFRICA

- 8.1 Middle East & Africa Self Bag Drop Equipment by Country
 - 8.1.1 Middle East & Africa Self Bag Drop Equipment Sales by Country (2019-2024)
- 8.1.2 Middle East & Africa Self Bag Drop Equipment Revenue by Country (2019-2024)
- 8.2 Middle East & Africa Self Bag Drop Equipment Sales by Type
- 8.3 Middle East & Africa Self Bag Drop Equipment Sales by Application
- 8.4 Egypt
- 8.5 South Africa
- 8.6 Israel
- 8.7 Turkey
- 8.8 GCC Countries

9 MARKET DRIVERS, CHALLENGES AND TRENDS

- 9.1 Market Drivers & Growth Opportunities
- 9.2 Market Challenges & Risks
- 9.3 Industry Trends

10 MANUFACTURING COST STRUCTURE ANALYSIS

- 10.1 Raw Material and Suppliers
- 10.2 Manufacturing Cost Structure Analysis of Self Bag Drop Equipment
- 10.3 Manufacturing Process Analysis of Self Bag Drop Equipment
- 10.4 Industry Chain Structure of Self Bag Drop Equipment

11 MARKETING, DISTRIBUTORS AND CUSTOMER

- 11.1 Sales Channel
 - 11.1.1 Direct Channels
- 11.1.2 Indirect Channels
- 11.2 Self Bag Drop Equipment Distributors
- 11.3 Self Bag Drop Equipment Customer

12 WORLD FORECAST REVIEW FOR SELF BAG DROP EQUIPMENT BY GEOGRAPHIC REGION

12.1 Global Self Bag Drop Equipment Market Size Forecast by Region



- 12.1.1 Global Self Bag Drop Equipment Forecast by Region (2025-2030)
- 12.1.2 Global Self Bag Drop Equipment Annual Revenue Forecast by Region (2025-2030)
- 12.2 Americas Forecast by Country
- 12.3 APAC Forecast by Region
- 12.4 Europe Forecast by Country
- 12.5 Middle East & Africa Forecast by Country
- 12.6 Global Self Bag Drop Equipment Forecast by Type
- 12.7 Global Self Bag Drop Equipment Forecast by Application

13 KEY PLAYERS ANALYSIS

- 13.1 Beumer Group
 - 13.1.1 Beumer Group Company Information
- 13.1.2 Beumer Group Self Bag Drop Equipment Product Portfolios and Specifications
- 13.1.3 Beumer Group Self Bag Drop Equipment Sales, Revenue, Price and Gross Margin (2019-2024)
 - 13.1.4 Beumer Group Main Business Overview
 - 13.1.5 Beumer Group Latest Developments
- 13.2 Daifuku
 - 13.2.1 Daifuku Company Information
 - 13.2.2 Daifuku Self Bag Drop Equipment Product Portfolios and Specifications
- 13.2.3 Daifuku Self Bag Drop Equipment Sales, Revenue, Price and Gross Margin (2019-2024)
 - 13.2.4 Daifuku Main Business Overview
 - 13.2.5 Daifuku Latest Developments
- 13.3 Elenium
 - 13.3.1 Elenium Company Information
 - 13.3.2 Elenium Self Bag Drop Equipment Product Portfolios and Specifications
- 13.3.3 Elenium Self Bag Drop Equipment Sales, Revenue, Price and Gross Margin (2019-2024)
 - 13.3.4 Elenium Main Business Overview
 - 13.3.5 Elenium Latest Developments
- 13.4 Embross
 - 13.4.1 Embross Company Information
 - 13.4.2 Embross Self Bag Drop Equipment Product Portfolios and Specifications
- 13.4.3 Embross Self Bag Drop Equipment Sales, Revenue, Price and Gross Margin (2019-2024)
 - 13.4.4 Embross Main Business Overview



- 13.4.5 Embross Latest Developments
- 13.5 Glidepath
 - 13.5.1 Glidepath Company Information
 - 13.5.2 Glidepath Self Bag Drop Equipment Product Portfolios and Specifications
- 13.5.3 Glidepath Self Bag Drop Equipment Sales, Revenue, Price and Gross Margin (2019-2024)
 - 13.5.4 Glidepath Main Business Overview
 - 13.5.5 Glidepath Latest Developments
- 13.6 ICM Airport Technics
 - 13.6.1 ICM Airport Technics Company Information
- 13.6.2 ICM Airport Technics Self Bag Drop Equipment Product Portfolios and Specifications
- 13.6.3 ICM Airport Technics Self Bag Drop Equipment Sales, Revenue, Price and Gross Margin (2019-2024)
 - 13.6.4 ICM Airport Technics Main Business Overview
 - 13.6.5 ICM Airport Technics Latest Developments
- 13.7 Innovative Travel Solutions
 - 13.7.1 Innovative Travel Solutions Company Information
- 13.7.2 Innovative Travel Solutions Self Bag Drop Equipment Product Portfolios and Specifications
- 13.7.3 Innovative Travel Solutions Self Bag Drop Equipment Sales, Revenue, Price and Gross Margin (2019-2024)
 - 13.7.4 Innovative Travel Solutions Main Business Overview
 - 13.7.5 Innovative Travel Solutions Latest Developments
- 13.8 Marcus Pedersen
 - 13.8.1 Marcus Pedersen Company Information
- 13.8.2 Marcus Pedersen Self Bag Drop Equipment Product Portfolios and Specifications
- 13.8.3 Marcus Pedersen Self Bag Drop Equipment Sales, Revenue, Price and Gross Margin (2019-2024)
 - 13.8.4 Marcus Pedersen Main Business Overview
 - 13.8.5 Marcus Pedersen Latest Developments
- 13.9 Materna IPS
 - 13.9.1 Materna IPS Company Information
 - 13.9.2 Materna IPS Self Bag Drop Equipment Product Portfolios and Specifications
- 13.9.3 Materna IPS Self Bag Drop Equipment Sales, Revenue, Price and Gross Margin (2019-2024)
 - 13.9.4 Materna IPS Main Business Overview
 - 13.9.5 Materna IPS Latest Developments



- 13.10 Naitec
 - 13.10.1 Naitec Company Information
 - 13.10.2 Naitec Self Bag Drop Equipment Product Portfolios and Specifications
- 13.10.3 Naitec Self Bag Drop Equipment Sales, Revenue, Price and Gross Margin (2019-2024)
 - 13.10.4 Naitec Main Business Overview
 - 13.10.5 Naitec Latest Developments
- 13.11 Rockwell Collins
 - 13.11.1 Rockwell Collins Company Information
- 13.11.2 Rockwell Collins Self Bag Drop Equipment Product Portfolios and Specifications
- 13.11.3 Rockwell Collins Self Bag Drop Equipment Sales, Revenue, Price and Gross Margin (2019-2024)
 - 13.11.4 Rockwell Collins Main Business Overview
 - 13.11.5 Rockwell Collins Latest Developments
- 13.12 SITA
 - 13.12.1 SITA Company Information
 - 13.12.2 SITA Self Bag Drop Equipment Product Portfolios and Specifications
- 13.12.3 SITA Self Bag Drop Equipment Sales, Revenue, Price and Gross Margin (2019-2024)
- 13.12.4 SITA Main Business Overview
- 13.12.5 SITA Latest Developments
- 13.13 Vanderlande
 - 13.13.1 Vanderlande Company Information
 - 13.13.2 Vanderlande Self Bag Drop Equipment Product Portfolios and Specifications
- 13.13.3 Vanderlande Self Bag Drop Equipment Sales, Revenue, Price and Gross Margin (2019-2024)
 - 13.13.4 Vanderlande Main Business Overview
 - 13.13.5 Vanderlande Latest Developments
- 13.14 Zamar
 - 13.14.1 Zamar Company Information
 - 13.14.2 Zamar Self Bag Drop Equipment Product Portfolios and Specifications
- 13.14.3 Zamar Self Bag Drop Equipment Sales, Revenue, Price and Gross Margin (2019-2024)
 - 13.14.4 Zamar Main Business Overview
 - 13.14.5 Zamar Latest Developments

14 RESEARCH FINDINGS AND CONCLUSION







List Of Tables

LIST OF TABLES

- Table 1. Self Bag Drop Equipment Annual Sales CAGR by Geographic Region (2019, 2023 & 2030) & (\$ millions)
- Table 2. Self Bag Drop Equipment Annual Sales CAGR by Country/Region (2019, 2023 & 2030) & (\$ millions)
- Table 3. Major Players of Single Channel
- Table 4. Major Players of Multi-Channel
- Table 5. Global Self Bag Drop Equipment Sales by Type (2019-2024) & (K Units)
- Table 6. Global Self Bag Drop Equipment Sales Market Share by Type (2019-2024)
- Table 7. Global Self Bag Drop Equipment Revenue by Type (2019-2024) & (\$ million)
- Table 8. Global Self Bag Drop Equipment Revenue Market Share by Type (2019-2024)
- Table 9. Global Self Bag Drop Equipment Sale Price by Type (2019-2024) & (US\$/Unit)
- Table 10. Global Self Bag Drop Equipment Sales by Application (2019-2024) & (K Units)
- Table 11. Global Self Bag Drop Equipment Sales Market Share by Application (2019-2024)
- Table 12. Global Self Bag Drop Equipment Revenue by Application (2019-2024)
- Table 13. Global Self Bag Drop Equipment Revenue Market Share by Application (2019-2024)
- Table 14. Global Self Bag Drop Equipment Sale Price by Application (2019-2024) & (US\$/Unit)
- Table 15. Global Self Bag Drop Equipment Sales by Company (2019-2024) & (K Units)
- Table 16. Global Self Bag Drop Equipment Sales Market Share by Company (2019-2024)
- Table 17. Global Self Bag Drop Equipment Revenue by Company (2019-2024) (\$ Millions)
- Table 18. Global Self Bag Drop Equipment Revenue Market Share by Company (2019-2024)
- Table 19. Global Self Bag Drop Equipment Sale Price by Company (2019-2024) & (US\$/Unit)
- Table 20. Key Manufacturers Self Bag Drop Equipment Producing Area Distribution and Sales Area
- Table 21. Players Self Bag Drop Equipment Products Offered
- Table 22. Self Bag Drop Equipment Concentration Ratio (CR3, CR5 and CR10) & (2019-2024)
- Table 23. New Products and Potential Entrants



- Table 24. Mergers & Acquisitions, Expansion
- Table 25. Global Self Bag Drop Equipment Sales by Geographic Region (2019-2024) & (K Units)
- Table 26. Global Self Bag Drop Equipment Sales Market Share Geographic Region (2019-2024)
- Table 27. Global Self Bag Drop Equipment Revenue by Geographic Region (2019-2024) & (\$ millions)
- Table 28. Global Self Bag Drop Equipment Revenue Market Share by Geographic Region (2019-2024)
- Table 29. Global Self Bag Drop Equipment Sales by Country/Region (2019-2024) & (K Units)
- Table 30. Global Self Bag Drop Equipment Sales Market Share by Country/Region (2019-2024)
- Table 31. Global Self Bag Drop Equipment Revenue by Country/Region (2019-2024) & (\$ millions)
- Table 32. Global Self Bag Drop Equipment Revenue Market Share by Country/Region (2019-2024)
- Table 33. Americas Self Bag Drop Equipment Sales by Country (2019-2024) & (K Units)
- Table 34. Americas Self Bag Drop Equipment Sales Market Share by Country (2019-2024)
- Table 35. Americas Self Bag Drop Equipment Revenue by Country (2019-2024) & (\$ Millions)
- Table 36. Americas Self Bag Drop Equipment Revenue Market Share by Country (2019-2024)
- Table 37. Americas Self Bag Drop Equipment Sales by Type (2019-2024) & (K Units)
- Table 38. Americas Self Bag Drop Equipment Sales by Application (2019-2024) & (K Units)
- Table 39. APAC Self Bag Drop Equipment Sales by Region (2019-2024) & (K Units)
- Table 40. APAC Self Bag Drop Equipment Sales Market Share by Region (2019-2024)
- Table 41. APAC Self Bag Drop Equipment Revenue by Region (2019-2024) & (\$ Millions)
- Table 42. APAC Self Bag Drop Equipment Revenue Market Share by Region (2019-2024)
- Table 43. APAC Self Bag Drop Equipment Sales by Type (2019-2024) & (K Units)
- Table 44. APAC Self Bag Drop Equipment Sales by Application (2019-2024) & (K Units)
- Table 45. Europe Self Bag Drop Equipment Sales by Country (2019-2024) & (K Units)
- Table 46. Europe Self Bag Drop Equipment Sales Market Share by Country (2019-2024)
- Table 47. Europe Self Bag Drop Equipment Revenue by Country (2019-2024) & (\$



Millions)

Table 48. Europe Self Bag Drop Equipment Revenue Market Share by Country (2019-2024)

Table 49. Europe Self Bag Drop Equipment Sales by Type (2019-2024) & (K Units)

Table 50. Europe Self Bag Drop Equipment Sales by Application (2019-2024) & (K Units)

Table 51. Middle East & Africa Self Bag Drop Equipment Sales by Country (2019-2024) & (K Units)

Table 52. Middle East & Africa Self Bag Drop Equipment Sales Market Share by Country (2019-2024)

Table 53. Middle East & Africa Self Bag Drop Equipment Revenue by Country (2019-2024) & (\$ Millions)

Table 54. Middle East & Africa Self Bag Drop Equipment Revenue Market Share by Country (2019-2024)

Table 55. Middle East & Africa Self Bag Drop Equipment Sales by Type (2019-2024) & (K Units)

Table 56. Middle East & Africa Self Bag Drop Equipment Sales by Application (2019-2024) & (K Units)

Table 57. Key Market Drivers & Growth Opportunities of Self Bag Drop Equipment

Table 58. Key Market Challenges & Risks of Self Bag Drop Equipment

Table 59. Key Industry Trends of Self Bag Drop Equipment

Table 60. Self Bag Drop Equipment Raw Material

Table 61. Key Suppliers of Raw Materials

Table 62. Self Bag Drop Equipment Distributors List

Table 63. Self Bag Drop Equipment Customer List

Table 64. Global Self Bag Drop Equipment Sales Forecast by Region (2025-2030) & (K Units)

Table 65. Global Self Bag Drop Equipment Revenue Forecast by Region (2025-2030) & (\$ millions)

Table 66. Americas Self Bag Drop Equipment Sales Forecast by Country (2025-2030) & (K Units)

Table 67. Americas Self Bag Drop Equipment Revenue Forecast by Country (2025-2030) & (\$ millions)

Table 68. APAC Self Bag Drop Equipment Sales Forecast by Region (2025-2030) & (K Units)

Table 69. APAC Self Bag Drop Equipment Revenue Forecast by Region (2025-2030) & (\$ millions)

Table 70. Europe Self Bag Drop Equipment Sales Forecast by Country (2025-2030) & (K Units)



Table 71. Europe Self Bag Drop Equipment Revenue Forecast by Country (2025-2030) & (\$ millions)

Table 72. Middle East & Africa Self Bag Drop Equipment Sales Forecast by Country (2025-2030) & (K Units)

Table 73. Middle East & Africa Self Bag Drop Equipment Revenue Forecast by Country (2025-2030) & (\$ millions)

Table 74. Global Self Bag Drop Equipment Sales Forecast by Type (2025-2030) & (K Units)

Table 75. Global Self Bag Drop Equipment Revenue Forecast by Type (2025-2030) & (\$ Millions)

Table 76. Global Self Bag Drop Equipment Sales Forecast by Application (2025-2030) & (K Units)

Table 77. Global Self Bag Drop Equipment Revenue Forecast by Application (2025-2030) & (\$ Millions)

Table 78. Beumer Group Basic Information, Self Bag Drop Equipment Manufacturing Base, Sales Area and Its Competitors

Table 79. Beumer Group Self Bag Drop Equipment Product Portfolios and Specifications

Table 80. Beumer Group Self Bag Drop Equipment Sales (K Units), Revenue (\$ Million), Price (US\$/Unit) and Gross Margin (2019-2024)

Table 81. Beumer Group Main Business

Table 82. Beumer Group Latest Developments

Table 83. Daifuku Basic Information, Self Bag Drop Equipment Manufacturing Base, Sales Area and Its Competitors

Table 84. Daifuku Self Bag Drop Equipment Product Portfolios and Specifications

Table 85. Daifuku Self Bag Drop Equipment Sales (K Units), Revenue (\$ Million), Price (US\$/Unit) and Gross Margin (2019-2024)

Table 86. Daifuku Main Business

Table 87. Daifuku Latest Developments

Table 88. Elenium Basic Information, Self Bag Drop Equipment Manufacturing Base, Sales Area and Its Competitors

Table 89. Elenium Self Bag Drop Equipment Product Portfolios and Specifications

Table 90. Elenium Self Bag Drop Equipment Sales (K Units), Revenue (\$ Million), Price (US\$/Unit) and Gross Margin (2019-2024)

Table 91. Elenium Main Business

Table 92. Elenium Latest Developments

Table 93. Embross Basic Information, Self Bag Drop Equipment Manufacturing Base, Sales Area and Its Competitors

Table 94. Embross Self Bag Drop Equipment Product Portfolios and Specifications



Table 95. Embross Self Bag Drop Equipment Sales (K Units), Revenue (\$ Million), Price (US\$/Unit) and Gross Margin (2019-2024)

Table 96. Embross Main Business

Table 97. Embross Latest Developments

Table 98. Glidepath Basic Information, Self Bag Drop Equipment Manufacturing Base,

Sales Area and Its Competitors

Table 99. Glidepath Self Bag Drop Equipment Product Portfolios and Specifications

Table 100. Glidepath Self Bag Drop Equipment Sales (K Units), Revenue (\$ Million),

Price (US\$/Unit) and Gross Margin (2019-2024)

Table 101. Glidepath Main Business

Table 102. Glidepath Latest Developments

Table 103. ICM Airport Technics Basic Information, Self Bag Drop Equipment

Manufacturing Base, Sales Area and Its Competitors

Table 104. ICM Airport Technics Self Bag Drop Equipment Product Portfolios and Specifications

Table 105. ICM Airport Technics Self Bag Drop Equipment Sales (K Units), Revenue (\$ Million), Price (US\$/Unit) and Gross Margin (2019-2024)

Table 106. ICM Airport Technics Main Business

Table 107. ICM Airport Technics Latest Developments

Table 108. Innovative Travel Solutions Basic Information, Self Bag Drop Equipment Manufacturing Base, Sales Area and Its Competitors

Table 109. Innovative Travel Solutions Self Bag Drop Equipment Product Portfolios and Specifications

Table 110. Innovative Travel Solutions Self Bag Drop Equipment Sales (K Units),

Revenue (\$ Million), Price (US\$/Unit) and Gross Margin (2019-2024)

Table 111. Innovative Travel Solutions Main Business

Table 112. Innovative Travel Solutions Latest Developments

Table 113. Marcus Pedersen Basic Information, Self Bag Drop Equipment

Manufacturing Base, Sales Area and Its Competitors

Table 114. Marcus Pedersen Self Bag Drop Equipment Product Portfolios and Specifications

Table 115. Marcus Pedersen Self Bag Drop Equipment Sales (K Units), Revenue (\$ Million), Price (US\$/Unit) and Gross Margin (2019-2024)

Table 116. Marcus Pedersen Main Business

Table 117. Marcus Pedersen Latest Developments

Table 118. Materna IPS Basic Information, Self Bag Drop Equipment Manufacturing

Base, Sales Area and Its Competitors

Table 119. Materna IPS Self Bag Drop Equipment Product Portfolios and Specifications

Table 120. Materna IPS Self Bag Drop Equipment Sales (K Units), Revenue (\$ Million),



Price (US\$/Unit) and Gross Margin (2019-2024)

Table 121. Materna IPS Main Business

Table 122. Materna IPS Latest Developments

Table 123. Naitec Basic Information, Self Bag Drop Equipment Manufacturing Base,

Sales Area and Its Competitors

Table 124. Naitec Self Bag Drop Equipment Product Portfolios and Specifications

Table 125. Naitec Self Bag Drop Equipment Sales (K Units), Revenue (\$ Million), Price

(US\$/Unit) and Gross Margin (2019-2024)

Table 126. Naitec Main Business

Table 127. Naitec Latest Developments

Table 128. Rockwell Collins Basic Information, Self Bag Drop Equipment Manufacturing

Base, Sales Area and Its Competitors

Table 129. Rockwell Collins Self Bag Drop Equipment Product Portfolios and

Specifications

Table 130. Rockwell Collins Self Bag Drop Equipment Sales (K Units), Revenue (\$

Million), Price (US\$/Unit) and Gross Margin (2019-2024)

Table 131. Rockwell Collins Main Business

Table 132. Rockwell Collins Latest Developments

Table 133. SITA Basic Information, Self Bag Drop Equipment Manufacturing Base,

Sales Area and Its Competitors

Table 134. SITA Self Bag Drop Equipment Product Portfolios and Specifications

Table 135. SITA Self Bag Drop Equipment Sales (K Units), Revenue (\$ Million), Price

(US\$/Unit) and Gross Margin (2019-2024)

Table 136. SITA Main Business

Table 137. SITA Latest Developments

Table 138. Vanderlande Basic Information, Self Bag Drop Equipment Manufacturing

Base, Sales Area and Its Competitors

Table 139. Vanderlande Self Bag Drop Equipment Product Portfolios and Specifications

Table 140. Vanderlande Self Bag Drop Equipment Sales (K Units), Revenue (\$ Million),

Price (US\$/Unit) and Gross Margin (2019-2024)

Table 141. Vanderlande Main Business

Table 142. Vanderlande Latest Developments

Table 143. Zamar Basic Information, Self Bag Drop Equipment Manufacturing Base,

Sales Area and Its Competitors

Table 144. Zamar Self Bag Drop Equipment Product Portfolios and Specifications

Table 145. Zamar Self Bag Drop Equipment Sales (K Units), Revenue (\$ Million), Price

(US\$/Unit) and Gross Margin (2019-2024)

Table 146. Zamar Main Business

Table 147. Zamar Latest Developments







List Of Figures

LIST OF FIGURES

- Figure 1. Picture of Self Bag Drop Equipment
- Figure 2. Self Bag Drop Equipment Report Years Considered
- Figure 3. Research Objectives
- Figure 4. Research Methodology
- Figure 5. Research Process and Data Source
- Figure 6. Global Self Bag Drop Equipment Sales Growth Rate 2019-2030 (K Units)
- Figure 7. Global Self Bag Drop Equipment Revenue Growth Rate 2019-2030 (\$ Millions)
- Figure 8. Self Bag Drop Equipment Sales by Region (2019, 2023 & 2030) & (\$ Millions)
- Figure 9. Product Picture of Single Channel
- Figure 10. Product Picture of Multi-Channel
- Figure 11. Global Self Bag Drop Equipment Sales Market Share by Type in 2023
- Figure 12. Global Self Bag Drop Equipment Revenue Market Share by Type (2019-2024)
- Figure 13. Self Bag Drop Equipment Consumed in Commercial
- Figure 14. Global Self Bag Drop Equipment Market: Commercial (2019-2024) & (K Units)
- Figure 15. Self Bag Drop Equipment Consumed in Private
- Figure 16. Global Self Bag Drop Equipment Market: Private (2019-2024) & (K Units)
- Figure 17. Self Bag Drop Equipment Consumed in Other
- Figure 18. Global Self Bag Drop Equipment Market: Other (2019-2024) & (K Units)
- Figure 19. Global Self Bag Drop Equipment Sales Market Share by Application (2023)
- Figure 20. Global Self Bag Drop Equipment Revenue Market Share by Application in 2023
- Figure 21. Self Bag Drop Equipment Sales Market by Company in 2023 (K Units)
- Figure 22. Global Self Bag Drop Equipment Sales Market Share by Company in 2023
- Figure 23. Self Bag Drop Equipment Revenue Market by Company in 2023 (\$ Million)
- Figure 24. Global Self Bag Drop Equipment Revenue Market Share by Company in 2023
- Figure 25. Global Self Bag Drop Equipment Sales Market Share by Geographic Region (2019-2024)
- Figure 26. Global Self Bag Drop Equipment Revenue Market Share by Geographic Region in 2023
- Figure 27. Americas Self Bag Drop Equipment Sales 2019-2024 (K Units)
- Figure 28. Americas Self Bag Drop Equipment Revenue 2019-2024 (\$ Millions)



- Figure 29. APAC Self Bag Drop Equipment Sales 2019-2024 (K Units)
- Figure 30. APAC Self Bag Drop Equipment Revenue 2019-2024 (\$ Millions)
- Figure 31. Europe Self Bag Drop Equipment Sales 2019-2024 (K Units)
- Figure 32. Europe Self Bag Drop Equipment Revenue 2019-2024 (\$ Millions)
- Figure 33. Middle East & Africa Self Bag Drop Equipment Sales 2019-2024 (K Units)
- Figure 34. Middle East & Africa Self Bag Drop Equipment Revenue 2019-2024 (\$ Millions)
- Figure 35. Americas Self Bag Drop Equipment Sales Market Share by Country in 2023
- Figure 36. Americas Self Bag Drop Equipment Revenue Market Share by Country in 2023
- Figure 37. Americas Self Bag Drop Equipment Sales Market Share by Type (2019-2024)
- Figure 38. Americas Self Bag Drop Equipment Sales Market Share by Application (2019-2024)
- Figure 39. United States Self Bag Drop Equipment Revenue Growth 2019-2024 (\$ Millions)
- Figure 40. Canada Self Bag Drop Equipment Revenue Growth 2019-2024 (\$ Millions)
- Figure 41. Mexico Self Bag Drop Equipment Revenue Growth 2019-2024 (\$ Millions)
- Figure 42. Brazil Self Bag Drop Equipment Revenue Growth 2019-2024 (\$ Millions)
- Figure 43. APAC Self Bag Drop Equipment Sales Market Share by Region in 2023
- Figure 44. APAC Self Bag Drop Equipment Revenue Market Share by Regions in 2023
- Figure 45. APAC Self Bag Drop Equipment Sales Market Share by Type (2019-2024)
- Figure 46. APAC Self Bag Drop Equipment Sales Market Share by Application (2019-2024)
- Figure 47. China Self Bag Drop Equipment Revenue Growth 2019-2024 (\$ Millions)
- Figure 48. Japan Self Bag Drop Equipment Revenue Growth 2019-2024 (\$ Millions)
- Figure 49. South Korea Self Bag Drop Equipment Revenue Growth 2019-2024 (\$ Millions)
- Figure 50. Southeast Asia Self Bag Drop Equipment Revenue Growth 2019-2024 (\$ Millions)
- Figure 51. India Self Bag Drop Equipment Revenue Growth 2019-2024 (\$ Millions)
- Figure 52. Australia Self Bag Drop Equipment Revenue Growth 2019-2024 (\$ Millions)
- Figure 53. China Taiwan Self Bag Drop Equipment Revenue Growth 2019-2024 (\$ Millions)
- Figure 54. Europe Self Bag Drop Equipment Sales Market Share by Country in 2023
- Figure 55. Europe Self Bag Drop Equipment Revenue Market Share by Country in 2023
- Figure 56. Europe Self Bag Drop Equipment Sales Market Share by Type (2019-2024)
- Figure 57. Europe Self Bag Drop Equipment Sales Market Share by Application (2019-2024)



- Figure 58. Germany Self Bag Drop Equipment Revenue Growth 2019-2024 (\$ Millions)
- Figure 59. France Self Bag Drop Equipment Revenue Growth 2019-2024 (\$ Millions)
- Figure 60. UK Self Bag Drop Equipment Revenue Growth 2019-2024 (\$ Millions)
- Figure 61. Italy Self Bag Drop Equipment Revenue Growth 2019-2024 (\$ Millions)
- Figure 62. Russia Self Bag Drop Equipment Revenue Growth 2019-2024 (\$ Millions)
- Figure 63. Middle East & Africa Self Bag Drop Equipment Sales Market Share by Country in 2023
- Figure 64. Middle East & Africa Self Bag Drop Equipment Revenue Market Share by Country in 2023
- Figure 65. Middle East & Africa Self Bag Drop Equipment Sales Market Share by Type (2019-2024)
- Figure 66. Middle East & Africa Self Bag Drop Equipment Sales Market Share by Application (2019-2024)
- Figure 67. Egypt Self Bag Drop Equipment Revenue Growth 2019-2024 (\$ Millions)
- Figure 68. South Africa Self Bag Drop Equipment Revenue Growth 2019-2024 (\$ Millions)
- Figure 69. Israel Self Bag Drop Equipment Revenue Growth 2019-2024 (\$ Millions)
- Figure 70. Turkey Self Bag Drop Equipment Revenue Growth 2019-2024 (\$ Millions)
- Figure 71. GCC Country Self Bag Drop Equipment Revenue Growth 2019-2024 (\$ Millions)
- Figure 72. Manufacturing Cost Structure Analysis of Self Bag Drop Equipment in 2023
- Figure 73. Manufacturing Process Analysis of Self Bag Drop Equipment
- Figure 74. Industry Chain Structure of Self Bag Drop Equipment
- Figure 75. Channels of Distribution
- Figure 76. Global Self Bag Drop Equipment Sales Market Forecast by Region (2025-2030)
- Figure 77. Global Self Bag Drop Equipment Revenue Market Share Forecast by Region (2025-2030)
- Figure 78. Global Self Bag Drop Equipment Sales Market Share Forecast by Type (2025-2030)
- Figure 79. Global Self Bag Drop Equipment Revenue Market Share Forecast by Type (2025-2030)
- Figure 80. Global Self Bag Drop Equipment Sales Market Share Forecast by Application (2025-2030)
- Figure 81. Global Self Bag Drop Equipment Revenue Market Share Forecast by Application (2025-2030)



I would like to order

Product name: Global Self Bag Drop Equipment Market Growth 2024-2030

Product link: https://marketpublishers.com/r/GB801B57A0F9EN.html

Price: US\$ 3,660.00 (Single User License / Electronic Delivery)

If you want to order Corporate License or Hard Copy, please, contact our Customer

Service:

info@marketpublishers.com

Payment

To pay by Credit Card (Visa, MasterCard, American Express, PayPal), please, click button on product page https://marketpublishers.com/r/GB801B57A0F9EN.html

To pay by Wire Transfer, please, fill in your contact details in the form below:

First name:	
Last name:	
Email:	
Company:	
Address:	
City:	
Zip code:	
Country:	
Tel:	
Fax:	
Your message:	
	**All fields are required
	Custumer signature

Please, note that by ordering from marketpublishers.com you are agreeing to our Terms & Conditions at https://marketpublishers.com/docs/terms.html

To place an order via fax simply print this form, fill in the information below and fax the completed form to +44 20 7900 3970