

Global Sectional Garage Doors Market Growth 2024-2030

https://marketpublishers.com/r/G50BFF38C083EN.html

Date: June 2024

Pages: 111

Price: US\$ 3,660.00 (Single User License)

ID: G50BFF38C083EN

Abstracts

The report requires updating with new data and is sent in 48 hours after order is placed.

According to our LPI (LP Information) latest study, the global Sectional Garage Doors market size was valued at US\$ million in 2023. With growing demand in downstream market, the Sectional Garage Doors is forecast to a readjusted size of US\$ million by 2030 with a CAGR of % during review period.

The research report highlights the growth potential of the global Sectional Garage Doors market. Sectional Garage Doors are expected to show stable growth in the future market. However, product differentiation, reducing costs, and supply chain optimization remain crucial for the widespread adoption of Sectional Garage Doors. Market players need to invest in research and development, forge strategic partnerships, and align their offerings with evolving consumer preferences to capitalize on the immense opportunities presented by the Sectional Garage Doors market.

Key Features:

The report on Sectional Garage Doors market reflects various aspects and provide valuable insights into the industry.

Market Size and Growth: The research report provide an overview of the current size and growth of the Sectional Garage Doors market. It may include historical data, market segmentation by Type (e.g., Automatic Type, Manual Type), and regional breakdowns.

Market Drivers and Challenges: The report can identify and analyse the factors driving the growth of the Sectional Garage Doors market, such as government regulations,



environmental concerns, technological advancements, and changing consumer preferences. It can also highlight the challenges faced by the industry, including infrastructure limitations, range anxiety, and high upfront costs.

Competitive Landscape: The research report provides analysis of the competitive landscape within the Sectional Garage Doors market. It includes profiles of key players, their market share, strategies, and product offerings. The report can also highlight emerging players and their potential impact on the market.

Technological Developments: The research report can delve into the latest technological developments in the Sectional Garage Doors industry. This include advancements in Sectional Garage Doors technology, Sectional Garage Doors new entrants, Sectional Garage Doors new investment, and other innovations that are shaping the future of Sectional Garage Doors.

Downstream Procumbent Preference: The report can shed light on customer procumbent behaviour and adoption trends in the Sectional Garage Doors market. It includes factors influencing customer 'purchasing decisions, preferences for Sectional Garage Doors product.

Government Policies and Incentives: The research report analyse the impact of government policies and incentives on the Sectional Garage Doors market. This may include an assessment of regulatory frameworks, subsidies, tax incentives, and other measures aimed at promoting Sectional Garage Doors market. The report also evaluates the effectiveness of these policies in driving market growth.

Environmental Impact and Sustainability: The research report assess the environmental impact and sustainability aspects of the Sectional Garage Doors market.

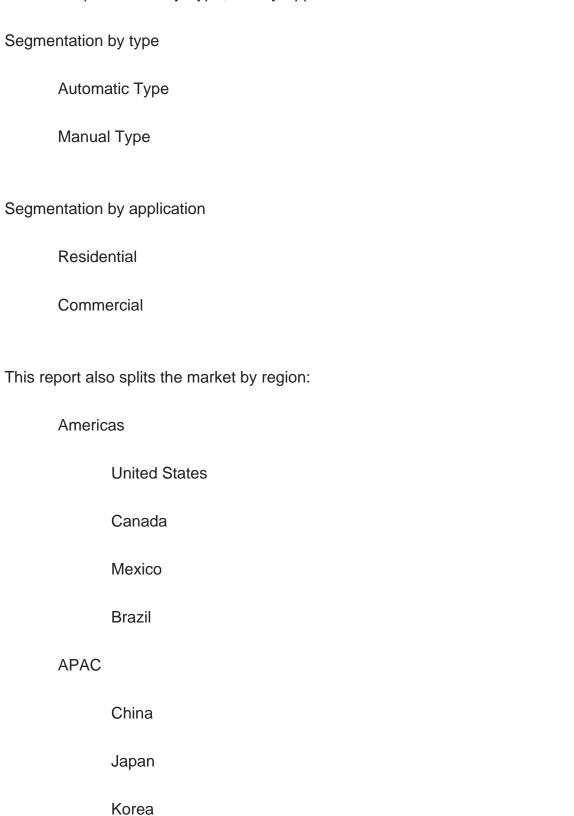
Market Forecasts and Future Outlook: Based on the analysis conducted, the research report provide market forecasts and outlook for the Sectional Garage Doors industry. This includes projections of market size, growth rates, regional trends, and predictions on technological advancements and policy developments.

Recommendations and Opportunities: The report conclude with recommendations for industry stakeholders, policymakers, and investors. It highlights potential opportunities for market players to capitalize on emerging trends, overcome challenges, and contribute to the growth and development of the Sectional Garage Doors market.




Market Segmentation:

Sectional Garage Doors market is split by Type and by Application. For the period 2019-2030, the growth among segments provides accurate calculations and forecasts for consumption value by Type, and by Application in terms of volume and value.





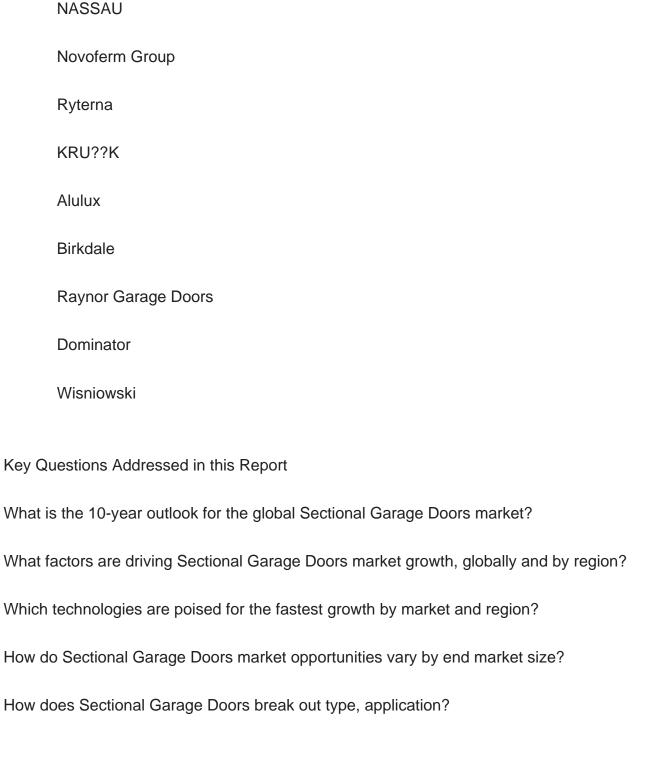


The below companies that are profiled have been selected based on inputs gathered from primary experts and analyzing the company's coverage, product portfolio, its market penetration.

Hormann

DAKO







Contents

1 SCOPE OF THE REPORT

- 1.1 Market Introduction
- 1.2 Years Considered
- 1.3 Research Objectives
- 1.4 Market Research Methodology
- 1.5 Research Process and Data Source
- 1.6 Economic Indicators
- 1.7 Currency Considered
- 1.8 Market Estimation Caveats

2 EXECUTIVE SUMMARY

- 2.1 World Market Overview
- 2.1.1 Global Sectional Garage Doors Annual Sales 2019-2030
- 2.1.2 World Current & Future Analysis for Sectional Garage Doors by Geographic Region, 2019, 2023 & 2030
- 2.1.3 World Current & Future Analysis for Sectional Garage Doors by Country/Region, 2019, 2023 & 2030
- 2.2 Sectional Garage Doors Segment by Type
 - 2.2.1 Automatic Type
 - 2.2.2 Manual Type
- 2.3 Sectional Garage Doors Sales by Type
 - 2.3.1 Global Sectional Garage Doors Sales Market Share by Type (2019-2024)
 - 2.3.2 Global Sectional Garage Doors Revenue and Market Share by Type (2019-2024)
 - 2.3.3 Global Sectional Garage Doors Sale Price by Type (2019-2024)
- 2.4 Sectional Garage Doors Segment by Application
 - 2.4.1 Residential
 - 2.4.2 Commercial
- 2.5 Sectional Garage Doors Sales by Application
 - 2.5.1 Global Sectional Garage Doors Sale Market Share by Application (2019-2024)
- 2.5.2 Global Sectional Garage Doors Revenue and Market Share by Application (2019-2024)
 - 2.5.3 Global Sectional Garage Doors Sale Price by Application (2019-2024)

3 GLOBAL SECTIONAL GARAGE DOORS BY COMPANY



- 3.1 Global Sectional Garage Doors Breakdown Data by Company
 - 3.1.1 Global Sectional Garage Doors Annual Sales by Company (2019-2024)
 - 3.1.2 Global Sectional Garage Doors Sales Market Share by Company (2019-2024)
- 3.2 Global Sectional Garage Doors Annual Revenue by Company (2019-2024)
 - 3.2.1 Global Sectional Garage Doors Revenue by Company (2019-2024)
- 3.2.2 Global Sectional Garage Doors Revenue Market Share by Company (2019-2024)
- 3.3 Global Sectional Garage Doors Sale Price by Company
- 3.4 Key Manufacturers Sectional Garage Doors Producing Area Distribution, Sales Area, Product Type
 - 3.4.1 Key Manufacturers Sectional Garage Doors Product Location Distribution
 - 3.4.2 Players Sectional Garage Doors Products Offered
- 3.5 Market Concentration Rate Analysis
 - 3.5.1 Competition Landscape Analysis
 - 3.5.2 Concentration Ratio (CR3, CR5 and CR10) & (2019-2024)
- 3.6 New Products and Potential Entrants
- 3.7 Mergers & Acquisitions, Expansion

4 WORLD HISTORIC REVIEW FOR SECTIONAL GARAGE DOORS BY GEOGRAPHIC REGION

- 4.1 World Historic Sectional Garage Doors Market Size by Geographic Region (2019-2024)
- 4.1.1 Global Sectional Garage Doors Annual Sales by Geographic Region (2019-2024)
- 4.1.2 Global Sectional Garage Doors Annual Revenue by Geographic Region (2019-2024)
- 4.2 World Historic Sectional Garage Doors Market Size by Country/Region (2019-2024)
- 4.2.1 Global Sectional Garage Doors Annual Sales by Country/Region (2019-2024)
- 4.2.2 Global Sectional Garage Doors Annual Revenue by Country/Region (2019-2024)
- 4.3 Americas Sectional Garage Doors Sales Growth
- 4.4 APAC Sectional Garage Doors Sales Growth
- 4.5 Europe Sectional Garage Doors Sales Growth
- 4.6 Middle East & Africa Sectional Garage Doors Sales Growth

5 AMERICAS

- 5.1 Americas Sectional Garage Doors Sales by Country
 - 5.1.1 Americas Sectional Garage Doors Sales by Country (2019-2024)



- 5.1.2 Americas Sectional Garage Doors Revenue by Country (2019-2024)
- 5.2 Americas Sectional Garage Doors Sales by Type
- 5.3 Americas Sectional Garage Doors Sales by Application
- 5.4 United States
- 5.5 Canada
- 5.6 Mexico
- 5.7 Brazil

6 APAC

- 6.1 APAC Sectional Garage Doors Sales by Region
- 6.1.1 APAC Sectional Garage Doors Sales by Region (2019-2024)
- 6.1.2 APAC Sectional Garage Doors Revenue by Region (2019-2024)
- 6.2 APAC Sectional Garage Doors Sales by Type
- 6.3 APAC Sectional Garage Doors Sales by Application
- 6.4 China
- 6.5 Japan
- 6.6 South Korea
- 6.7 Southeast Asia
- 6.8 India
- 6.9 Australia
- 6.10 China Taiwan

7 EUROPE

- 7.1 Europe Sectional Garage Doors by Country
 - 7.1.1 Europe Sectional Garage Doors Sales by Country (2019-2024)
 - 7.1.2 Europe Sectional Garage Doors Revenue by Country (2019-2024)
- 7.2 Europe Sectional Garage Doors Sales by Type
- 7.3 Europe Sectional Garage Doors Sales by Application
- 7.4 Germany
- 7.5 France
- 7.6 UK
- 7.7 Italy
- 7.8 Russia

8 MIDDLE EAST & AFRICA

8.1 Middle East & Africa Sectional Garage Doors by Country



- 8.1.1 Middle East & Africa Sectional Garage Doors Sales by Country (2019-2024)
- 8.1.2 Middle East & Africa Sectional Garage Doors Revenue by Country (2019-2024)
- 8.2 Middle East & Africa Sectional Garage Doors Sales by Type
- 8.3 Middle East & Africa Sectional Garage Doors Sales by Application
- 8.4 Egypt
- 8.5 South Africa
- 8.6 Israel
- 8.7 Turkey
- 8.8 GCC Countries

9 MARKET DRIVERS, CHALLENGES AND TRENDS

- 9.1 Market Drivers & Growth Opportunities
- 9.2 Market Challenges & Risks
- 9.3 Industry Trends

10 MANUFACTURING COST STRUCTURE ANALYSIS

- 10.1 Raw Material and Suppliers
- 10.2 Manufacturing Cost Structure Analysis of Sectional Garage Doors
- 10.3 Manufacturing Process Analysis of Sectional Garage Doors
- 10.4 Industry Chain Structure of Sectional Garage Doors

11 MARKETING, DISTRIBUTORS AND CUSTOMER

- 11.1 Sales Channel
 - 11.1.1 Direct Channels
 - 11.1.2 Indirect Channels
- 11.2 Sectional Garage Doors Distributors
- 11.3 Sectional Garage Doors Customer

12 WORLD FORECAST REVIEW FOR SECTIONAL GARAGE DOORS BY GEOGRAPHIC REGION

- 12.1 Global Sectional Garage Doors Market Size Forecast by Region
 - 12.1.1 Global Sectional Garage Doors Forecast by Region (2025-2030)
- 12.1.2 Global Sectional Garage Doors Annual Revenue Forecast by Region (2025-2030)
- 12.2 Americas Forecast by Country



- 12.3 APAC Forecast by Region
- 12.4 Europe Forecast by Country
- 12.5 Middle East & Africa Forecast by Country
- 12.6 Global Sectional Garage Doors Forecast by Type
- 12.7 Global Sectional Garage Doors Forecast by Application

13 KEY PLAYERS ANALYSIS

- 13.1 Hormann
 - 13.1.1 Hormann Company Information
 - 13.1.2 Hormann Sectional Garage Doors Product Portfolios and Specifications
- 13.1.3 Hormann Sectional Garage Doors Sales, Revenue, Price and Gross Margin (2019-2024)
 - 13.1.4 Hormann Main Business Overview
 - 13.1.5 Hormann Latest Developments
- 13.2 DAKO
 - 13.2.1 DAKO Company Information
 - 13.2.2 DAKO Sectional Garage Doors Product Portfolios and Specifications
- 13.2.3 DAKO Sectional Garage Doors Sales, Revenue, Price and Gross Margin (2019-2024)
- 13.2.4 DAKO Main Business Overview
- 13.2.5 DAKO Latest Developments
- 13.3 NASSAU
 - 13.3.1 NASSAU Company Information
 - 13.3.2 NASSAU Sectional Garage Doors Product Portfolios and Specifications
- 13.3.3 NASSAU Sectional Garage Doors Sales, Revenue, Price and Gross Margin (2019-2024)
 - 13.3.4 NASSAU Main Business Overview
 - 13.3.5 NASSAU Latest Developments
- 13.4 Novoferm Group
 - 13.4.1 Novoferm Group Company Information
- 13.4.2 Novoferm Group Sectional Garage Doors Product Portfolios and Specifications
- 13.4.3 Novoferm Group Sectional Garage Doors Sales, Revenue, Price and Gross Margin (2019-2024)
 - 13.4.4 Novoferm Group Main Business Overview
 - 13.4.5 Novoferm Group Latest Developments
- 13.5 Ryterna
 - 13.5.1 Ryterna Company Information
 - 13.5.2 Ryterna Sectional Garage Doors Product Portfolios and Specifications



- 13.5.3 Ryterna Sectional Garage Doors Sales, Revenue, Price and Gross Margin (2019-2024)
 - 13.5.4 Ryterna Main Business Overview
 - 13.5.5 Ryterna Latest Developments
- 13.6 KRU??K
- 13.6.1 KRU??K Company Information
- 13.6.2 KRU??K Sectional Garage Doors Product Portfolios and Specifications
- 13.6.3 KRU??K Sectional Garage Doors Sales, Revenue, Price and Gross Margin (2019-2024)
 - 13.6.4 KRU??K Main Business Overview
 - 13.6.5 KRU??K Latest Developments
- 13.7 Alulux
- 13.7.1 Alulux Company Information
- 13.7.2 Alulux Sectional Garage Doors Product Portfolios and Specifications
- 13.7.3 Alulux Sectional Garage Doors Sales, Revenue, Price and Gross Margin (2019-2024)
 - 13.7.4 Alulux Main Business Overview
 - 13.7.5 Alulux Latest Developments
- 13.8 Birkdale
 - 13.8.1 Birkdale Company Information
 - 13.8.2 Birkdale Sectional Garage Doors Product Portfolios and Specifications
- 13.8.3 Birkdale Sectional Garage Doors Sales, Revenue, Price and Gross Margin (2019-2024)
 - 13.8.4 Birkdale Main Business Overview
 - 13.8.5 Birkdale Latest Developments
- 13.9 Raynor Garage Doors
 - 13.9.1 Raynor Garage Doors Company Information
- 13.9.2 Raynor Garage Doors Sectional Garage Doors Product Portfolios and Specifications
- 13.9.3 Raynor Garage Doors Sectional Garage Doors Sales, Revenue, Price and Gross Margin (2019-2024)
 - 13.9.4 Raynor Garage Doors Main Business Overview
 - 13.9.5 Raynor Garage Doors Latest Developments
- 13.10 Dominator
 - 13.10.1 Dominator Company Information
 - 13.10.2 Dominator Sectional Garage Doors Product Portfolios and Specifications
- 13.10.3 Dominator Sectional Garage Doors Sales, Revenue, Price and Gross Margin (2019-2024)
 - 13.10.4 Dominator Main Business Overview



- 13.10.5 Dominator Latest Developments
- 13.11 Wisniowski
- 13.11.1 Wisniowski Company Information
- 13.11.2 Wisniowski Sectional Garage Doors Product Portfolios and Specifications
- 13.11.3 Wisniowski Sectional Garage Doors Sales, Revenue, Price and Gross Margin (2019-2024)
 - 13.11.4 Wisniowski Main Business Overview
 - 13.11.5 Wisniowski Latest Developments

14 RESEARCH FINDINGS AND CONCLUSION



List Of Tables

LIST OF TABLES

- Table 1. Sectional Garage Doors Annual Sales CAGR by Geographic Region (2019, 2023 & 2030) & (\$ millions)
- Table 2. Sectional Garage Doors Annual Sales CAGR by Country/Region (2019, 2023 & 2030) & (\$ millions)
- Table 3. Major Players of Automatic Type
- Table 4. Major Players of Manual Type
- Table 5. Global Sectional Garage Doors Sales by Type (2019-2024) & (K Units)
- Table 6. Global Sectional Garage Doors Sales Market Share by Type (2019-2024)
- Table 7. Global Sectional Garage Doors Revenue by Type (2019-2024) & (\$ million)
- Table 8. Global Sectional Garage Doors Revenue Market Share by Type (2019-2024)
- Table 9. Global Sectional Garage Doors Sale Price by Type (2019-2024) & (US\$/Unit)
- Table 10. Global Sectional Garage Doors Sales by Application (2019-2024) & (K Units)
- Table 11. Global Sectional Garage Doors Sales Market Share by Application (2019-2024)
- Table 12. Global Sectional Garage Doors Revenue by Application (2019-2024)
- Table 13. Global Sectional Garage Doors Revenue Market Share by Application (2019-2024)
- Table 14. Global Sectional Garage Doors Sale Price by Application (2019-2024) & (US\$/Unit)
- Table 15. Global Sectional Garage Doors Sales by Company (2019-2024) & (K Units)
- Table 16. Global Sectional Garage Doors Sales Market Share by Company (2019-2024)
- Table 17. Global Sectional Garage Doors Revenue by Company (2019-2024) (\$ Millions)
- Table 18. Global Sectional Garage Doors Revenue Market Share by Company (2019-2024)
- Table 19. Global Sectional Garage Doors Sale Price by Company (2019-2024) & (US\$/Unit)
- Table 20. Key Manufacturers Sectional Garage Doors Producing Area Distribution and Sales Area
- Table 21. Players Sectional Garage Doors Products Offered
- Table 22. Sectional Garage Doors Concentration Ratio (CR3, CR5 and CR10) & (2019-2024)
- Table 23. New Products and Potential Entrants
- Table 24. Mergers & Acquisitions, Expansion
- Table 25. Global Sectional Garage Doors Sales by Geographic Region (2019-2024) &



(K Units)

- Table 26. Global Sectional Garage Doors Sales Market Share Geographic Region (2019-2024)
- Table 27. Global Sectional Garage Doors Revenue by Geographic Region (2019-2024) & (\$ millions)
- Table 28. Global Sectional Garage Doors Revenue Market Share by Geographic Region (2019-2024)
- Table 29. Global Sectional Garage Doors Sales by Country/Region (2019-2024) & (K Units)
- Table 30. Global Sectional Garage Doors Sales Market Share by Country/Region (2019-2024)
- Table 31. Global Sectional Garage Doors Revenue by Country/Region (2019-2024) & (\$ millions)
- Table 32. Global Sectional Garage Doors Revenue Market Share by Country/Region (2019-2024)
- Table 33. Americas Sectional Garage Doors Sales by Country (2019-2024) & (K Units)
- Table 34. Americas Sectional Garage Doors Sales Market Share by Country (2019-2024)
- Table 35. Americas Sectional Garage Doors Revenue by Country (2019-2024) & (\$ Millions)
- Table 36. Americas Sectional Garage Doors Revenue Market Share by Country (2019-2024)
- Table 37. Americas Sectional Garage Doors Sales by Type (2019-2024) & (K Units)
- Table 38. Americas Sectional Garage Doors Sales by Application (2019-2024) & (K Units)
- Table 39. APAC Sectional Garage Doors Sales by Region (2019-2024) & (K Units)
- Table 40. APAC Sectional Garage Doors Sales Market Share by Region (2019-2024)
- Table 41. APAC Sectional Garage Doors Revenue by Region (2019-2024) & (\$ Millions)
- Table 42. APAC Sectional Garage Doors Revenue Market Share by Region (2019-2024)
- Table 43. APAC Sectional Garage Doors Sales by Type (2019-2024) & (K Units)
- Table 44. APAC Sectional Garage Doors Sales by Application (2019-2024) & (K Units)
- Table 45. Europe Sectional Garage Doors Sales by Country (2019-2024) & (K Units)
- Table 46. Europe Sectional Garage Doors Sales Market Share by Country (2019-2024)
- Table 47. Europe Sectional Garage Doors Revenue by Country (2019-2024) & (\$ Millions)
- Table 48. Europe Sectional Garage Doors Revenue Market Share by Country (2019-2024)
- Table 49. Europe Sectional Garage Doors Sales by Type (2019-2024) & (K Units)



- Table 50. Europe Sectional Garage Doors Sales by Application (2019-2024) & (K Units)
- Table 51. Middle East & Africa Sectional Garage Doors Sales by Country (2019-2024) & (K Units)
- Table 52. Middle East & Africa Sectional Garage Doors Sales Market Share by Country (2019-2024)
- Table 53. Middle East & Africa Sectional Garage Doors Revenue by Country (2019-2024) & (\$ Millions)
- Table 54. Middle East & Africa Sectional Garage Doors Revenue Market Share by Country (2019-2024)
- Table 55. Middle East & Africa Sectional Garage Doors Sales by Type (2019-2024) & (K Units)
- Table 56. Middle East & Africa Sectional Garage Doors Sales by Application (2019-2024) & (K Units)
- Table 57. Key Market Drivers & Growth Opportunities of Sectional Garage Doors
- Table 58. Key Market Challenges & Risks of Sectional Garage Doors
- Table 59. Key Industry Trends of Sectional Garage Doors
- Table 60. Sectional Garage Doors Raw Material
- Table 61. Key Suppliers of Raw Materials
- Table 62. Sectional Garage Doors Distributors List
- Table 63. Sectional Garage Doors Customer List
- Table 64. Global Sectional Garage Doors Sales Forecast by Region (2025-2030) & (K Units)
- Table 65. Global Sectional Garage Doors Revenue Forecast by Region (2025-2030) & (\$ millions)
- Table 66. Americas Sectional Garage Doors Sales Forecast by Country (2025-2030) & (K Units)
- Table 67. Americas Sectional Garage Doors Revenue Forecast by Country (2025-2030) & (\$ millions)
- Table 68. APAC Sectional Garage Doors Sales Forecast by Region (2025-2030) & (K Units)
- Table 69. APAC Sectional Garage Doors Revenue Forecast by Region (2025-2030) & (\$ millions)
- Table 70. Europe Sectional Garage Doors Sales Forecast by Country (2025-2030) & (K Units)
- Table 71. Europe Sectional Garage Doors Revenue Forecast by Country (2025-2030) & (\$ millions)
- Table 72. Middle East & Africa Sectional Garage Doors Sales Forecast by Country (2025-2030) & (K Units)
- Table 73. Middle East & Africa Sectional Garage Doors Revenue Forecast by Country



(2025-2030) & (\$ millions)

Table 74. Global Sectional Garage Doors Sales Forecast by Type (2025-2030) & (K Units)

Table 75. Global Sectional Garage Doors Revenue Forecast by Type (2025-2030) & (\$ Millions)

Table 76. Global Sectional Garage Doors Sales Forecast by Application (2025-2030) & (K Units)

Table 77. Global Sectional Garage Doors Revenue Forecast by Application (2025-2030) & (\$ Millions)

Table 78. Hormann Basic Information, Sectional Garage Doors Manufacturing Base, Sales Area and Its Competitors

Table 79. Hormann Sectional Garage Doors Product Portfolios and Specifications

Table 80. Hormann Sectional Garage Doors Sales (K Units), Revenue (\$ Million), Price (US\$/Unit) and Gross Margin (2019-2024)

Table 81. Hormann Main Business

Table 82. Hormann Latest Developments

Table 83. DAKO Basic Information, Sectional Garage Doors Manufacturing Base, Sales Area and Its Competitors

Table 84. DAKO Sectional Garage Doors Product Portfolios and Specifications

Table 85. DAKO Sectional Garage Doors Sales (K Units), Revenue (\$ Million), Price (US\$/Unit) and Gross Margin (2019-2024)

Table 86. DAKO Main Business

Table 87. DAKO Latest Developments

Table 88. NASSAU Basic Information, Sectional Garage Doors Manufacturing Base,

Sales Area and Its Competitors

Table 89. NASSAU Sectional Garage Doors Product Portfolios and Specifications

Table 90. NASSAU Sectional Garage Doors Sales (K Units), Revenue (\$ Million), Price (US\$/Unit) and Gross Margin (2019-2024)

Table 91. NASSAU Main Business

Table 92. NASSAU Latest Developments

Table 93. Novoferm Group Basic Information, Sectional Garage Doors Manufacturing Base, Sales Area and Its Competitors

Table 94. Novoferm Group Sectional Garage Doors Product Portfolios and Specifications

Table 95. Novoferm Group Sectional Garage Doors Sales (K Units), Revenue (\$

Million), Price (US\$/Unit) and Gross Margin (2019-2024)

Table 96. Novoferm Group Main Business

Table 97. Novoferm Group Latest Developments

Table 98. Ryterna Basic Information, Sectional Garage Doors Manufacturing Base,



Sales Area and Its Competitors

Table 99. Ryterna Sectional Garage Doors Product Portfolios and Specifications

Table 100. Ryterna Sectional Garage Doors Sales (K Units), Revenue (\$ Million), Price (US\$/Unit) and Gross Margin (2019-2024)

Table 101. Ryterna Main Business

Table 102. Ryterna Latest Developments

Table 103. KRU??K Basic Information, Sectional Garage Doors Manufacturing Base,

Sales Area and Its Competitors

Table 104. KRU??K Sectional Garage Doors Product Portfolios and Specifications

Table 105. KRU??K Sectional Garage Doors Sales (K Units), Revenue (\$ Million), Price

(US\$/Unit) and Gross Margin (2019-2024)

Table 106. KRU??K Main Business

Table 107. KRU??K Latest Developments

Table 108. Alulux Basic Information, Sectional Garage Doors Manufacturing Base,

Sales Area and Its Competitors

Table 109. Alulux Sectional Garage Doors Product Portfolios and Specifications

Table 110. Alulux Sectional Garage Doors Sales (K Units), Revenue (\$ Million), Price

(US\$/Unit) and Gross Margin (2019-2024)

Table 111. Alulux Main Business

Table 112. Alulux Latest Developments

Table 113. Birkdale Basic Information, Sectional Garage Doors Manufacturing Base,

Sales Area and Its Competitors

Table 114. Birkdale Sectional Garage Doors Product Portfolios and Specifications

Table 115. Birkdale Sectional Garage Doors Sales (K Units), Revenue (\$ Million), Price

(US\$/Unit) and Gross Margin (2019-2024)

Table 116. Birkdale Main Business

Table 117. Birkdale Latest Developments

Table 118. Raynor Garage Doors Basic Information, Sectional Garage Doors

Manufacturing Base, Sales Area and Its Competitors

Table 119. Raynor Garage Doors Sectional Garage Doors Product Portfolios and

Specifications

Table 120. Raynor Garage Doors Sectional Garage Doors Sales (K Units), Revenue (\$

Million), Price (US\$/Unit) and Gross Margin (2019-2024)

Table 121. Raynor Garage Doors Main Business

Table 122. Raynor Garage Doors Latest Developments

Table 123. Dominator Basic Information, Sectional Garage Doors Manufacturing Base,

Sales Area and Its Competitors

Table 124. Dominator Sectional Garage Doors Product Portfolios and Specifications

Table 125. Dominator Sectional Garage Doors Sales (K Units), Revenue (\$ Million),



Price (US\$/Unit) and Gross Margin (2019-2024)

Table 126. Dominator Main Business

Table 127. Dominator Latest Developments

Table 128. Wisniowski Basic Information, Sectional Garage Doors Manufacturing Base,

Sales Area and Its Competitors

Table 129. Wisniowski Sectional Garage Doors Product Portfolios and Specifications

Table 130. Wisniowski Sectional Garage Doors Sales (K Units), Revenue (\$ Million),

Price (US\$/Unit) and Gross Margin (2019-2024)

Table 131. Wisniowski Main Business

Table 132. Wisniowski Latest Developments



List Of Figures

LIST OF FIGURES

- Figure 1. Picture of Sectional Garage Doors
- Figure 2. Sectional Garage Doors Report Years Considered
- Figure 3. Research Objectives
- Figure 4. Research Methodology
- Figure 5. Research Process and Data Source
- Figure 6. Global Sectional Garage Doors Sales Growth Rate 2019-2030 (K Units)
- Figure 7. Global Sectional Garage Doors Revenue Growth Rate 2019-2030 (\$ Millions)
- Figure 8. Sectional Garage Doors Sales by Region (2019, 2023 & 2030) & (\$ Millions)
- Figure 9. Product Picture of Automatic Type
- Figure 10. Product Picture of Manual Type
- Figure 11. Global Sectional Garage Doors Sales Market Share by Type in 2023
- Figure 12. Global Sectional Garage Doors Revenue Market Share by Type (2019-2024)
- Figure 13. Sectional Garage Doors Consumed in Residential
- Figure 14. Global Sectional Garage Doors Market: Residential (2019-2024) & (K Units)
- Figure 15. Sectional Garage Doors Consumed in Commercial
- Figure 16. Global Sectional Garage Doors Market: Commercial (2019-2024) & (K Units)
- Figure 17. Global Sectional Garage Doors Sales Market Share by Application (2023)
- Figure 18. Global Sectional Garage Doors Revenue Market Share by Application in 2023
- Figure 19. Sectional Garage Doors Sales Market by Company in 2023 (K Units)
- Figure 20. Global Sectional Garage Doors Sales Market Share by Company in 2023
- Figure 21. Sectional Garage Doors Revenue Market by Company in 2023 (\$ Million)
- Figure 22. Global Sectional Garage Doors Revenue Market Share by Company in 2023
- Figure 23. Global Sectional Garage Doors Sales Market Share by Geographic Region (2019-2024)
- Figure 24. Global Sectional Garage Doors Revenue Market Share by Geographic Region in 2023
- Figure 25. Americas Sectional Garage Doors Sales 2019-2024 (K Units)
- Figure 26. Americas Sectional Garage Doors Revenue 2019-2024 (\$ Millions)
- Figure 27. APAC Sectional Garage Doors Sales 2019-2024 (K Units)
- Figure 28. APAC Sectional Garage Doors Revenue 2019-2024 (\$ Millions)
- Figure 29. Europe Sectional Garage Doors Sales 2019-2024 (K Units)
- Figure 30. Europe Sectional Garage Doors Revenue 2019-2024 (\$ Millions)
- Figure 31. Middle East & Africa Sectional Garage Doors Sales 2019-2024 (K Units)
- Figure 32. Middle East & Africa Sectional Garage Doors Revenue 2019-2024 (\$



Millions)

- Figure 33. Americas Sectional Garage Doors Sales Market Share by Country in 2023
- Figure 34. Americas Sectional Garage Doors Revenue Market Share by Country in 2023
- Figure 35. Americas Sectional Garage Doors Sales Market Share by Type (2019-2024)
- Figure 36. Americas Sectional Garage Doors Sales Market Share by Application (2019-2024)
- Figure 37. United States Sectional Garage Doors Revenue Growth 2019-2024 (\$ Millions)
- Figure 38. Canada Sectional Garage Doors Revenue Growth 2019-2024 (\$ Millions)
- Figure 39. Mexico Sectional Garage Doors Revenue Growth 2019-2024 (\$ Millions)
- Figure 40. Brazil Sectional Garage Doors Revenue Growth 2019-2024 (\$ Millions)
- Figure 41. APAC Sectional Garage Doors Sales Market Share by Region in 2023
- Figure 42. APAC Sectional Garage Doors Revenue Market Share by Regions in 2023
- Figure 43. APAC Sectional Garage Doors Sales Market Share by Type (2019-2024)
- Figure 44. APAC Sectional Garage Doors Sales Market Share by Application (2019-2024)
- Figure 45. China Sectional Garage Doors Revenue Growth 2019-2024 (\$ Millions)
- Figure 46. Japan Sectional Garage Doors Revenue Growth 2019-2024 (\$ Millions)
- Figure 47. South Korea Sectional Garage Doors Revenue Growth 2019-2024 (\$ Millions)
- Figure 48. Southeast Asia Sectional Garage Doors Revenue Growth 2019-2024 (\$ Millions)
- Figure 49. India Sectional Garage Doors Revenue Growth 2019-2024 (\$ Millions)
- Figure 50. Australia Sectional Garage Doors Revenue Growth 2019-2024 (\$ Millions)
- Figure 51. China Taiwan Sectional Garage Doors Revenue Growth 2019-2024 (\$ Millions)
- Figure 52. Europe Sectional Garage Doors Sales Market Share by Country in 2023
- Figure 53. Europe Sectional Garage Doors Revenue Market Share by Country in 2023
- Figure 54. Europe Sectional Garage Doors Sales Market Share by Type (2019-2024)
- Figure 55. Europe Sectional Garage Doors Sales Market Share by Application (2019-2024)
- Figure 56. Germany Sectional Garage Doors Revenue Growth 2019-2024 (\$ Millions)
- Figure 57. France Sectional Garage Doors Revenue Growth 2019-2024 (\$ Millions)
- Figure 58. UK Sectional Garage Doors Revenue Growth 2019-2024 (\$ Millions)
- Figure 59. Italy Sectional Garage Doors Revenue Growth 2019-2024 (\$ Millions)
- Figure 60. Russia Sectional Garage Doors Revenue Growth 2019-2024 (\$ Millions)
- Figure 61. Middle East & Africa Sectional Garage Doors Sales Market Share by Country in 2023



Figure 62. Middle East & Africa Sectional Garage Doors Revenue Market Share by Country in 2023

Figure 63. Middle East & Africa Sectional Garage Doors Sales Market Share by Type (2019-2024)

Figure 64. Middle East & Africa Sectional Garage Doors Sales Market Share by Application (2019-2024)

Figure 65. Egypt Sectional Garage Doors Revenue Growth 2019-2024 (\$ Millions)

Figure 66. South Africa Sectional Garage Doors Revenue Growth 2019-2024 (\$ Millions)

Figure 67. Israel Sectional Garage Doors Revenue Growth 2019-2024 (\$ Millions)

Figure 68. Turkey Sectional Garage Doors Revenue Growth 2019-2024 (\$ Millions)

Figure 69. GCC Country Sectional Garage Doors Revenue Growth 2019-2024 (\$ Millions)

Figure 70. Manufacturing Cost Structure Analysis of Sectional Garage Doors in 2023

Figure 71. Manufacturing Process Analysis of Sectional Garage Doors

Figure 72. Industry Chain Structure of Sectional Garage Doors

Figure 73. Channels of Distribution

Figure 74. Global Sectional Garage Doors Sales Market Forecast by Region (2025-2030)

Figure 75. Global Sectional Garage Doors Revenue Market Share Forecast by Region (2025-2030)

Figure 76. Global Sectional Garage Doors Sales Market Share Forecast by Type (2025-2030)

Figure 77. Global Sectional Garage Doors Revenue Market Share Forecast by Type (2025-2030)

Figure 78. Global Sectional Garage Doors Sales Market Share Forecast by Application (2025-2030)

Figure 79. Global Sectional Garage Doors Revenue Market Share Forecast by Application (2025-2030)



I would like to order

Product name: Global Sectional Garage Doors Market Growth 2024-2030 Product link: https://marketpublishers.com/r/G50BFF38C083EN.html

Price: US\$ 3,660.00 (Single User License / Electronic Delivery)

If you want to order Corporate License or Hard Copy, please, contact our Customer

Service:

info@marketpublishers.com

Payment

To pay by Credit Card (Visa, MasterCard, American Express, PayPal), please, click button on product page https://marketpublishers.com/r/G50BFF38C083EN.html

To pay by Wire Transfer, please, fill in your contact details in the form below:

First name:	
Last name:	
Email:	
Company:	
Address:	
City:	
Zip code:	
Country:	
Tel:	
Fax:	
Your message:	
	**All fields are required
	Custumer signature

Please, note that by ordering from marketpublishers.com you are agreeing to our Terms & Conditions at https://marketpublishers.com/docs/terms.html

To place an order via fax simply print this form, fill in the information below and fax the completed form to +44 20 7900 3970