

# Global Search and Rescue Equipments Market Growth 2020-2025

https://marketpublishers.com/r/G83B183090FEN.html

Date: October 2020

Pages: 160

Price: US\$ 3,660.00 (Single User License)

ID: G83B183090FEN

# **Abstracts**

The report requires updating with new data and is sent in 48 hours after order is placed.

According to this study, over the next five years the Search and Rescue Equipments market will register a 4.2%% CAGR in terms of revenue, the global market size will reach \$ 19150 million by 2025, from \$ 16260 million in 2019. In particular, this report presents the global market share (sales and revenue) of key companies in Search and Rescue Equipments business, shared in Chapter 3.

This report presents a comprehensive overview, market shares, and growth opportunities of Search and Rescue Equipments market by product type, application, key manufacturers and key regions and countries.

This study specially analyses the impact of Covid-19 outbreak on the Search and Rescue Equipments, covering the supply chain analysis, impact assessment to the Search and Rescue Equipments market size growth rate in several scenarios, and the measures to be undertaken by Search and Rescue Equipments companies in response to the COVID-19 epidemic.

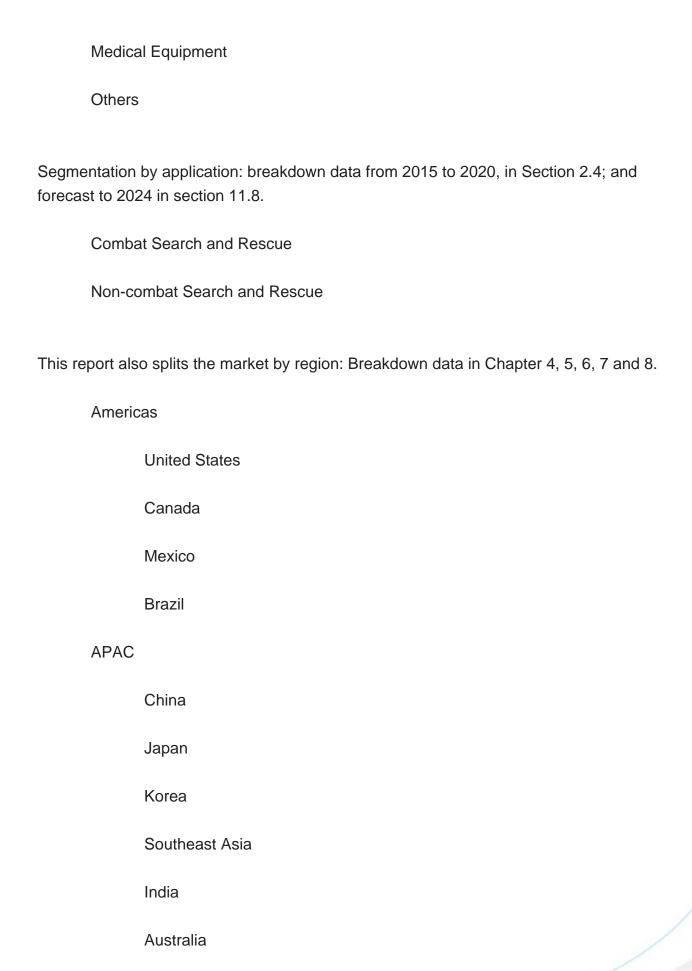
Segmentation by type: breakdown data from 2015 to 2020, in Section 2.3; and forecast to 2025 in section 11.7.

Rescue Equipment

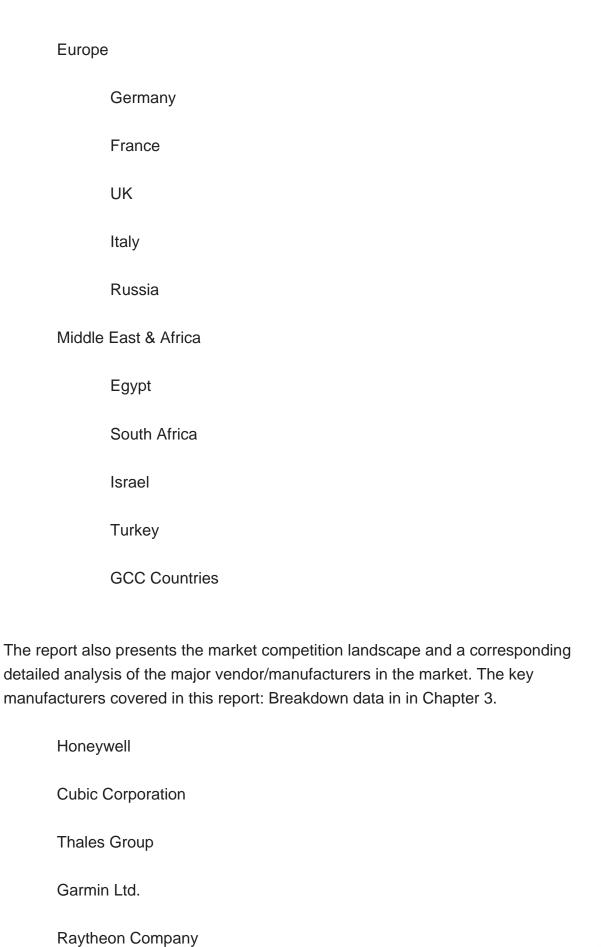
Search Equipment

Communication Equipment

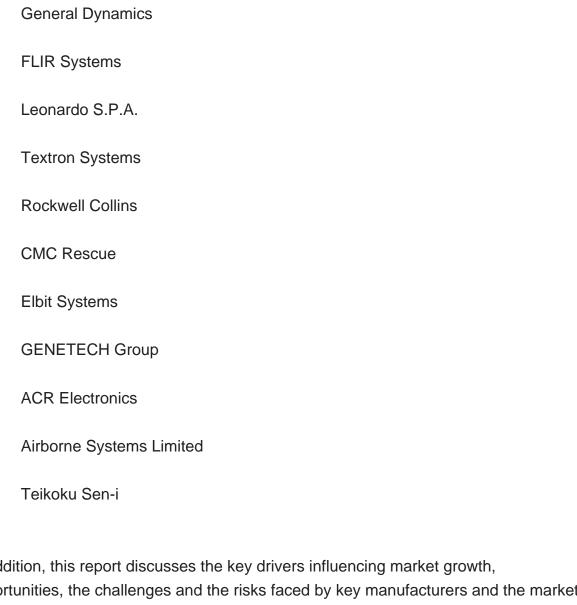












In addition, this report discusses the key drivers influencing market growth, opportunities, the challenges and the risks faced by key manufacturers and the market as a whole. It also analyzes key emerging trends and their impact on present and future development.

# Research objectives

To study and analyze the global Search and Rescue Equipments consumption (value & volume) by key regions/countries, type and application, history data from 2015 to 2019, and forecast to 2025.

To understand the structure of Search and Rescue Equipments market by identifying its various subsegments.

Focuses on the key global Search and Rescue Equipments manufacturers, to



define, describe and analyze the sales volume, value, market share, market competition landscape, SWOT analysis and development plans in next few years.

To analyze the Search and Rescue Equipments with respect to individual growth trends, future prospects, and their contribution to the total market.

To share detailed information about the key factors influencing the growth of the market (growth potential, opportunities, drivers, industry-specific challenges and risks).

To project the consumption of Search and Rescue Equipments submarkets, with respect to key regions (along with their respective key countries).

To analyze competitive developments such as expansions, agreements, new product launches, and acquisitions in the market.

To strategically profile the key players and comprehensively analyze their growth strategies.



# **Contents**

#### 1 SCOPE OF THE REPORT

- 1.1 Market Introduction
- 1.2 Research Objectives
- 1.3 Years Considered
- 1.4 Market Research Methodology
- 1.5 Data Source
- 1.6 Economic Indicators
- 1.7 Currency Considered

# **2 EXECUTIVE SUMMARY**

- 2.1 World Market Overview
  - 2.1.1 Global Search and Rescue Equipments Consumption 2015-2025
  - 2.1.2 Search and Rescue Equipments Consumption CAGR by Region
- 2.2 Search and Rescue Equipments Segment by Type
  - 2.2.1 Rescue Equipment
  - 2.2.2 Search Equipment
  - 2.2.3 Communication Equipment
  - 2.2.4 Medical Equipment
  - 2.2.5 Others
- 2.3 Search and Rescue Equipments Consumption by Type
- 2.3.1 Global Search and Rescue Equipments Consumption Market Share by Type (2015-2020)
- 2.3.2 Global Search and Rescue Equipments Revenue and Market Share by Type (2015-2020)
  - 2.3.3 Global Search and Rescue Equipments Sale Price by Type (2015-2020)
- 2.4 Search and Rescue Equipments Segment by Application
  - 2.4.1 Combat Search and Rescue
  - 2.4.2 Non-combat Search and Rescue
- 2.5 Search and Rescue Equipments Consumption by Application
- 2.5.1 Global Search and Rescue Equipments Consumption Market Share by Type (2015-2020)
- 2.5.2 Global Search and Rescue Equipments Value and Market Share by Type (2015-2020)
- 2.5.3 Global Search and Rescue Equipments Sale Price by Type (2015-2020)



#### 3 GLOBAL SEARCH AND RESCUE EQUIPMENTS BY COMPANY

- 3.1 Global Search and Rescue Equipments Sales Market Share by Company
  - 3.1.1 Global Search and Rescue Equipments Sales by Company (2018-2020)
- 3.1.2 Global Search and Rescue Equipments Sales Market Share by Company (2018-2020)
- 3.2 Global Search and Rescue Equipments Revenue Market Share by Company
  - 3.2.1 Global Search and Rescue Equipments Revenue by Company (2018-2020)
- 3.2.2 Global Search and Rescue Equipments Revenue Market Share by Company (2018-2020)
- 3.3 Global Search and Rescue Equipments Sale Price by Company
- 3.4 Global Search and Rescue Equipments Manufacturing Base Distribution, Sales Area, Type by Company
- 3.4.1 Global Search and Rescue Equipments Manufacturing Base Distribution and Sales Area by Company
- 3.4.2 Players Search and Rescue Equipments Products Offered
- 3.5 Market Concentration Rate Analysis
  - 3.5.1 Competition Landscape Analysis
  - 3.5.2 Concentration Ratio (CR3, CR5 and CR10) (2018-2020)
- 3.6 New Products and Potential Entrants
- 3.7 Mergers & Acquisitions, Expansion

#### 4 SEARCH AND RESCUE EQUIPMENTS BY REGIONS

- 4.1 Search and Rescue Equipments by Regions
- 4.2 Americas Search and Rescue Equipments Consumption Growth
- 4.3 APAC Search and Rescue Equipments Consumption Growth
- 4.4 Europe Search and Rescue Equipments Consumption Growth
- 4.5 Middle East & Africa Search and Rescue Equipments Consumption Growth

#### **5 AMERICAS**

- 5.1 Americas Search and Rescue Equipments Consumption by Countries
- 5.1.1 Americas Search and Rescue Equipments Consumption by Countries (2015-2020)
  - 5.1.2 Americas Search and Rescue Equipments Value by Countries (2015-2020)
- 5.2 Americas Search and Rescue Equipments Consumption by Type
- 5.3 Americas Search and Rescue Equipments Consumption by Application
- 5.4 United States



- 5.5 Canada
- 5.6 Mexico
- 5.7 Brazil
- 5.8 Key Economic Indicators of Few Americas Countries

#### 6 APAC

- 6.1 APAC Search and Rescue Equipments Consumption by Regions
  - 6.1.1 APAC Search and Rescue Equipments Consumption by Regions (2015-2020)
  - 6.1.2 APAC Search and Rescue Equipments Value by Regions (2015-2020)
- 6.2 APAC Search and Rescue Equipments Consumption by Type
- 6.3 APAC Search and Rescue Equipments Consumption by Application
- 6.4 China
- 6.5 Japan
- 6.6 Korea
- 6.7 Southeast Asia
- 6.8 India
- 6.9 Australia
- 6.10 Key Economic Indicators of Few APAC Regions

#### **7 EUROPE**

- 7.1 Europe Search and Rescue Equipments by Countries
  - 7.1.1 Europe Search and Rescue Equipments Consumption by Countries (2015-2020)
  - 7.1.2 Europe Search and Rescue Equipments Value by Countries (2015-2020)
- 7.2 Europe Search and Rescue Equipments Consumption by Type
- 7.3 Europe Search and Rescue Equipments Consumption by Application
- 7.4 Germany
- 7.5 France
- 7.6 UK
- 7.7 Italy
- 7.8 Russia
- 7.9 Key Economic Indicators of Few Europe Countries

# **8 MIDDLE EAST & AFRICA**

- 8.1 Middle East & Africa Search and Rescue Equipments by Countries
- 8.1.1 Middle East & Africa Search and Rescue Equipments Consumption by Countries (2015-2020)



- 8.1.2 Middle East & Africa Search and Rescue Equipments Value by Countries (2015-2020)
- 8.2 Middle East & Africa Search and Rescue Equipments Consumption by Type
- 8.3 Middle East & Africa Search and Rescue Equipments Consumption by Application
- 8.4 Egypt
- 8.5 South Africa
- 8.6 Israel
- 8.7 Turkey
- 8.8 GCC Countries

# 9 MARKET DRIVERS, CHALLENGES AND TRENDS

- 9.1 Market Drivers and Impact
  - 9.1.1 Growing Demand from Key Regions
- 9.1.2 Growing Demand from Key Applications and Potential Industries
- 9.2 Market Challenges and Impact
- 9.3 Market Trends

# 10 MARKETING, DISTRIBUTORS AND CUSTOMER

- 10.1 Sales Channel
  - 10.1.1 Direct Channels
  - 10.1.2 Indirect Channels
- 10.2 Search and Rescue Equipments Distributors
- 10.3 Search and Rescue Equipments Customer

#### 11 GLOBAL SEARCH AND RESCUE EQUIPMENTS MARKET FORECAST

- 11.1 Global Search and Rescue Equipments Consumption Forecast (2021-2025)
- 11.2 Global Search and Rescue Equipments Forecast by Regions
- 11.2.1 Global Search and Rescue Equipments Forecast by Regions (2021-2025)
- 11.2.2 Global Search and Rescue Equipments Value Forecast by Regions (2021-2025)
  - 11.2.3 Americas Consumption Forecast
  - 11.2.4 APAC Consumption Forecast
  - 11.2.5 Europe Consumption Forecast
  - 11.2.6 Middle East & Africa Consumption Forecast
- 11.3 Americas Forecast by Countries
- 11.3.1 United States Market Forecast



- 11.3.2 Canada Market Forecast
- 11.3.3 Mexico Market Forecast
- 11.3.4 Brazil Market Forecast
- 11.4 APAC Forecast by Countries
  - 11.4.1 China Market Forecast
  - 11.4.2 Japan Market Forecast
  - 11.4.3 Korea Market Forecast
  - 11.4.4 Southeast Asia Market Forecast
  - 11.4.5 India Market Forecast
  - 11.4.6 Australia Market Forecast
- 11.5 Europe Forecast by Countries
  - 11.5.1 Germany Market Forecast
  - 11.5.2 France Market Forecast
  - 11.5.3 UK Market Forecast
  - 11.5.4 Italy Market Forecast
  - 11.5.5 Russia Market Forecast
- 11.6 Middle East & Africa Forecast by Countries
  - 11.6.1 Egypt Market Forecast
  - 11.6.2 South Africa Market Forecast
  - 11.6.3 Israel Market Forecast
  - 11.6.4 Turkey Market Forecast
  - 11.6.5 GCC Countries Market Forecast
- 11.7 Global Search and Rescue Equipments Forecast by Type
- 11.8 Global Search and Rescue Equipments Forecast by Application

#### 12 KEY PLAYERS ANALYSIS

- 12.1 Honeywell
  - 12.1.1 Company Information
  - 12.1.2 Search and Rescue Equipments Product Offered
- 12.1.3 Honeywell Search and Rescue Equipments Sales, Revenue, Price and Gross Margin (2018-2020)
  - 12.1.4 Main Business Overview
  - 12.1.5 Honeywell Latest Developments
- 12.2 Cubic Corporation
  - 12.2.1 Company Information
  - 12.2.2 Search and Rescue Equipments Product Offered
- 12.2.3 Cubic Corporation Search and Rescue Equipments Sales, Revenue, Price and Gross Margin (2018-2020)



- 12.2.4 Main Business Overview
- 12.2.5 Cubic Corporation Latest Developments
- 12.3 Thales Group
  - 12.3.1 Company Information
  - 12.3.2 Search and Rescue Equipments Product Offered
  - 12.3.3 Thales Group Search and Rescue Equipments Sales, Revenue, Price and

## Gross Margin (2018-2020)

- 12.3.4 Main Business Overview
- 12.3.5 Thales Group Latest Developments
- 12.4 Garmin Ltd.
- 12.4.1 Company Information
- 12.4.2 Search and Rescue Equipments Product Offered
- 12.4.3 Garmin Ltd. Search and Rescue Equipments Sales, Revenue, Price and Gross Margin (2018-2020)
  - 12.4.4 Main Business Overview
  - 12.4.5 Garmin Ltd. Latest Developments
- 12.5 Raytheon Company
  - 12.5.1 Company Information
  - 12.5.2 Search and Rescue Equipments Product Offered
- 12.5.3 Raytheon Company Search and Rescue Equipments Sales, Revenue, Price and Gross Margin (2018-2020)
  - 12.5.4 Main Business Overview
  - 12.5.5 Raytheon Company Latest Developments
- 12.6 General Dynamics
  - 12.6.1 Company Information
  - 12.6.2 Search and Rescue Equipments Product Offered
- 12.6.3 General Dynamics Search and Rescue Equipments Sales, Revenue, Price and Gross Margin (2018-2020)
  - 12.6.4 Main Business Overview
  - 12.6.5 General Dynamics Latest Developments
- 12.7 FLIR Systems
  - 12.7.1 Company Information
  - 12.7.2 Search and Rescue Equipments Product Offered
- 12.7.3 FLIR Systems Search and Rescue Equipments Sales, Revenue, Price and
- Gross Margin (2018-2020)
  - 12.7.4 Main Business Overview
  - 12.7.5 FLIR Systems Latest Developments
- 12.8 Leonardo S.P.A.
- 12.8.1 Company Information



- 12.8.2 Search and Rescue Equipments Product Offered
- 12.8.3 Leonardo S.P.A. Search and Rescue Equipments Sales, Revenue, Price and Gross Margin (2018-2020)
  - 12.8.4 Main Business Overview
  - 12.8.5 Leonardo S.P.A. Latest Developments
- 12.9 Textron Systems
  - 12.9.1 Company Information
  - 12.9.2 Search and Rescue Equipments Product Offered
- 12.9.3 Textron Systems Search and Rescue Equipments Sales, Revenue, Price and Gross Margin (2018-2020)
  - 12.9.4 Main Business Overview
  - 12.9.5 Textron Systems Latest Developments
- 12.10 Rockwell Collins
  - 12.10.1 Company Information
  - 12.10.2 Search and Rescue Equipments Product Offered
- 12.10.3 Rockwell Collins Search and Rescue Equipments Sales, Revenue, Price and Gross Margin (2018-2020)
- 12.10.4 Main Business Overview
- 12.10.5 Rockwell Collins Latest Developments
- 12.11 CMC Rescue
  - 12.11.1 Company Information
  - 12.11.2 Search and Rescue Equipments Product Offered
- 12.11.3 CMC Rescue Search and Rescue Equipments Sales, Revenue, Price and Gross Margin (2018-2020)
  - 12.11.4 Main Business Overview
  - 12.11.5 CMC Rescue Latest Developments
- 12.12 Elbit Systems
  - 12.12.1 Company Information
  - 12.12.2 Search and Rescue Equipments Product Offered
- 12.12.3 Elbit Systems Search and Rescue Equipments Sales, Revenue, Price and Gross Margin (2018-2020)
  - 12.12.4 Main Business Overview
  - 12.12.5 Elbit Systems Latest Developments
- 12.13 GENETECH Group
  - 12.13.1 Company Information
  - 12.13.2 Search and Rescue Equipments Product Offered
- 12.13.3 GENETECH Group Search and Rescue Equipments Sales, Revenue, Price and Gross Margin (2018-2020)
  - 12.13.4 Main Business Overview



## 12.13.5 GENETECH Group Latest Developments

- 12.14 ACR Electronics
  - 12.14.1 Company Information
  - 12.14.2 Search and Rescue Equipments Product Offered
- 12.14.3 ACR Electronics Search and Rescue Equipments Sales, Revenue, Price and Gross Margin (2018-2020)
  - 12.14.4 Main Business Overview
  - 12.14.5 ACR Electronics Latest Developments
- 12.15 Airborne Systems Limited
  - 12.15.1 Company Information
  - 12.15.2 Search and Rescue Equipments Product Offered
- 12.15.3 Airborne Systems Limited Search and Rescue Equipments Sales, Revenue,

# Price and Gross Margin (2018-2020)

- 12.15.4 Main Business Overview
- 12.15.5 Airborne Systems Limited Latest Developments
- 12.16 Teikoku Sen-i
  - 12.16.1 Company Information
  - 12.16.2 Search and Rescue Equipments Product Offered
- 12.16.3 Teikoku Sen-i Search and Rescue Equipments Sales, Revenue, Price and Gross Margin (2018-2020)
  - 12.16.4 Main Business Overview
  - 12.16.5 Teikoku Sen-i Latest Developments

#### 13 RESEARCH FINDINGS AND CONCLUSION



# **List Of Tables**

#### LIST OF TABLES

- Table 1. Research Methodology
- Table 2. Data Source
- Table 3. Search and Rescue Equipments Consumption CAGR by Region 2015-2025 (\$ Millions)
- Table 4. Major Players of Rescue Equipment
- Table 5. Major Players of Search Equipment
- Table 6. Major Players of Communication Equipment
- Table 7. Major Players of Medical Equipment
- Table 8. Major Players of Others
- Table 9. Global Consumption Sales by Type (2015-2020)
- Table 10. Global Search and Rescue Equipments Consumption Market Share by Type (2015-2020)
- Table 11. Global Search and Rescue Equipments Revenue by Type (2015-2020) (\$ million)
- Table 12. Global Search and Rescue Equipments Value Market Share by Type (2015-2020) (\$ Millions)
- Table 13. Global Search and Rescue Equipments Sale Price by Type (2015-2020)
- Table 14. Global Consumption Sales by Application (2015-2020)
- Table 15. Global Search and Rescue Equipments Consumption Market Share by Application (2015-2020)
- Table 16. Global Search and Rescue Equipments Value by Application (2015-2020)
- Table 17. Global Search and Rescue Equipments Value Market Share by Application (2015-2020)
- Table 18. Global Search and Rescue Equipments Sale Price by Application (2015-2020)
- Table 19. Global Search and Rescue Equipments Sales by Company (2017-2019) (K Units)
- Table 20. Global Search and Rescue Equipments Sales Market Share by Company (2017-2019)
- Table 21. Global Search and Rescue Equipments Revenue by Company (2017-2019) (\$ Millions)
- Table 22. Global Search and Rescue Equipments Revenue Market Share by Company (2017-2019)
- Table 23. Global Search and Rescue Equipments Sale Price by Company (2017-2019)
- Table 24. Global Search and Rescue Equipments Manufacturing Base Distribution and



- Sales Area by Manufacturers
- Table 25. Players Search and Rescue Equipments Products Offered
- Table 26. Search and Rescue Equipments Concentration Ratio (CR3, CR5 and CR10) (2017-2019)
- Table 27. Global Search and Rescue Equipments Consumption by Regions 2015-2020 (K Units)
- Table 28. Global Search and Rescue Equipments Consumption Market Share by Regions 2015-2020
- Table 29. Global Search and Rescue Equipments Value by Regions 2015-2020 (\$ Millions)
- Table 30. Global Search and Rescue Equipments Value Market Share by Regions 2015-2020
- Table 31. Americas Search and Rescue Equipments Consumption by Countries (2015-2020) (K Units)
- Table 32. Americas Search and Rescue Equipments Consumption Market Share by Countries (2015-2020)
- Table 33. Americas Search and Rescue Equipments Value by Countries (2015-2020) (\$ Millions)
- Table 34. Americas Search and Rescue Equipments Value Market Share by Countries (2015-2020)
- Table 35. Americas Search and Rescue Equipments Consumption by Type (2015-2020) (K Units)
- Table 36. Americas Search and Rescue Equipments Consumption Market Share by Type (2015-2020)
- Table 37. Americas Search and Rescue Equipments Consumption by Application (2015-2020) (K Units)
- Table 38. Americas Search and Rescue Equipments Consumption Market Share by Application (2015-2020)
- Table 39. APAC Search and Rescue Equipments Consumption by Countries (2015-2020) (K Units)
- Table 40. APAC Search and Rescue Equipments Consumption Market Share by Countries (2015-2020)
- Table 41. APAC Search and Rescue Equipments Value by Regions (2015-2020) (\$ Millions)
- Table 42. APAC Search and Rescue Equipments Value Market Share by Regions (2015-2020)
- Table 43. APAC Search and Rescue Equipments Consumption by Type (2015-2020) (K Units)
- Table 44. APAC Search and Rescue Equipments Consumption Market Share by Type



(2015-2020)

Table 45. APAC Search and Rescue Equipments Consumption by Application (2015-2020) (K Units)

Table 46. APAC Search and Rescue Equipments Consumption Market Share by Application (2015-2020)

Table 47. Europe Search and Rescue Equipments Consumption by Countries (2015-2020) (K Units)

Table 48. Europe Search and Rescue Equipments Consumption Market Share by Countries (2015-2020)

Table 49. Europe Search and Rescue Equipments Value by Countries (2015-2020) (\$ Millions)

Table 50. Europe Search and Rescue Equipments Value Market Share by Countries (2015-2020)

Table 51. Europe Search and Rescue Equipments Consumption by Type (2015-2020) (K Units)

Table 52. Europe Search and Rescue Equipments Consumption Market Share by Type (2015-2020)

Table 53. Europe Search and Rescue Equipments Consumption by Application (2015-2020) (K Units)

Table 54. Europe Search and Rescue Equipments Consumption Market Share by Application (2015-2020)

Table 55. Middle East & Africa Search and Rescue Equipments Consumption by Countries (2015-2020) (K Units)

Table 56. Middle East & Africa Search and Rescue Equipments Consumption Market Share by Countries (2015-2020)

Table 57. Middle East & Africa Search and Rescue Equipments Value by Countries (2015-2020) (\$ Millions)

Table 58. Middle East & Africa Search and Rescue Equipments Value Market Share by Countries (2015-2020)

Table 59. Middle East & Africa Search and Rescue Equipments Consumption by Type (2015-2020) (K Units)

Table 60. Middle East & Africa Search and Rescue Equipments Consumption Market Share by Type (2015-2020)

Table 61. Middle East & Africa Search and Rescue Equipments Consumption by Application (2015-2020) (K Units)

Table 62. Middle East & Africa Search and Rescue Equipments Consumption Market Share by Application (2015-2020)

Table 63. Search and Rescue Equipments Distributors List

Table 64. Search and Rescue Equipments Customer List



Table 65. Global Search and Rescue Equipments Consumption Forecast by Countries (2021-2025) (K Units)

Table 66. Global Search and Rescue Equipments Consumption Market Forecast by Regions

Table 67. Global Search and Rescue Equipments Value Forecast by Countries (2021-2025) (\$ Millions)

Table 68. Global Search and Rescue Equipments Value Market Share Forecast by Regions

Table 69. Global Search and Rescue Equipments Consumption Forecast by Type (2021-2025) (K Units)

Table 70. Global Search and Rescue Equipments Consumption Market Share Forecast by Type (2021-2025)

Table 71. Global Search and Rescue Equipments Value Forecast by Type (2021-2025) (\$ Millions)

Table 72. Global Search and Rescue Equipments Value Market Share Forecast by Type (2021-2025)

Table 73. Global Search and Rescue Equipments Consumption Forecast by Application (2021-2025) (K Units)

Table 74. Global Search and Rescue Equipments Consumption Market Share Forecast by Application (2021-2025)

Table 75. Global Search and Rescue Equipments Value Forecast by Application (2021-2025) (\$ Millions)

Table 76. Global Search and Rescue Equipments Value Market Share Forecast by Application (2021-2025)

Table 77. Honeywell Product Offered

Table 78. Honeywell Search and Rescue Equipments Sales (K Units), Revenue (\$ Million), Price (USD/Unit) and Gross Margin (2018-2020E)

Table 79. Honeywell Main Business

Table 80. Honeywell Latest Developments

Table 81. Honeywell Basic Information, Company Total Revenue (in \$ million), Search and Rescue Equipments Manufacturing Base, Sales Area and Its Competitors

Table 82. Cubic Corporation Product Offered

Table 83. Cubic Corporation Search and Rescue Equipments Sales (K Units), Revenue (\$ Million), Price (USD/Unit) and Gross Margin (2018-2020E)

Table 84. Cubic Corporation Main Business

Table 85. Cubic Corporation Latest Developments

Table 86. Cubic Corporation Basic Information, Company Total Revenue (in \$ million), Search and Rescue Equipments Manufacturing Base, Sales Area and Its Competitors Table 87. Thales Group Product Offered



Table 88. Thales Group Search and Rescue Equipments Sales (K Units), Revenue (\$ Million), Price (USD/Unit) and Gross Margin (2018-2020E)

Table 89. Thales Group Main Business

Table 90. Thales Group Latest Developments

Table 91. Thales Group Basic Information, Company Total Revenue (in \$ million),

Search and Rescue Equipments Manufacturing Base, Sales Area and Its Competitors

Table 92. Garmin Ltd. Product Offered

Table 93. Garmin Ltd. Search and Rescue Equipments Sales (K Units), Revenue (\$ Million), Price (USD/Unit) and Gross Margin (2018-2020E)

Table 94. Garmin Ltd. Main Business

Table 95. Garmin Ltd. Latest Developments

Table 96. Garmin Ltd. Basic Information, Company Total Revenue (in \$ million), Search and Rescue Equipments Manufacturing Base, Sales Area and Its Competitors

Table 97. Raytheon Company Product Offered

Table 98. Raytheon Company Search and Rescue Equipments Sales (K Units),

Revenue (\$ Million), Price (USD/Unit) and Gross Margin (2018-2020E)

Table 99. Raytheon Company Main Business

Table 100. Raytheon Company Latest Developments

Table 101. Raytheon Company Basic Information, Company Total Revenue (in \$ million), Search and Rescue Equipments Manufacturing Base, Sales Area and Its Competitors

Table 102. General Dynamics Product Offered

Table 103. General Dynamics Search and Rescue Equipments Sales (K Units),

Revenue (\$ Million), Price (USD/Unit) and Gross Margin (2018-2020E)

Table 104. General Dynamics Main Business

Table 105. General Dynamics Latest Developments

Table 106. General Dynamics Basic Information, Company Total Revenue (in \$ million),

Search and Rescue Equipments Manufacturing Base, Sales Area and Its Competitors

Table 107. FLIR Systems Product Offered

Table 108. FLIR Systems Basic Information, Company Total Revenue (in \$ million),

Search and Rescue Equipments Manufacturing Base, Sales Area and Its Competitors

Table 109. FLIR Systems Main Business

Table 110. FLIR Systems Latest Developments

Table 111. FLIR Systems Search and Rescue Equipments Sales (K Units), Revenue (\$ Million), Price (USD/Unit) and Gross Margin (2018-2020E)

Table 112. Leonardo S.P.A. Product Offered

Table 113. Leonardo S.P.A. Search and Rescue Equipments Sales (K Units), Revenue (\$ Million), Price (USD/Unit) and Gross Margin (2018-2020E)

Table 114. Leonardo S.P.A. Main Business



Table 115. Leonardo S.P.A. Latest Developments

Table 116. Leonardo S.P.A. Basic Information, Company Total Revenue (in \$ million),

Search and Rescue Equipments Manufacturing Base, Sales Area and Its Competitors

Table 117. Textron Systems Product Offered

Table 118. Textron Systems Search and Rescue Equipments Sales (K Units), Revenue

(\$ Million), Price (USD/Unit) and Gross Margin (2018-2020E)

Table 119. Textron Systems Main Business

Table 120. Textron Systems Latest Developments

Table 121. Textron Systems Basic Information, Company Total Revenue (in \$ million),

Search and Rescue Equipments Manufacturing Base, Sales Area and Its Competitors

Table 122. Rockwell Collins Product Offered

Table 123. Rockwell Collins Search and Rescue Equipments Sales (K Units), Revenue

(\$ Million), Price (USD/Unit) and Gross Margin (2018-2020E)

Table 124. Rockwell Collins Main Business

Table 125. Rockwell Collins Latest Developments

Table 126. Rockwell Collins Basic Information, Company Total Revenue (in \$ million),

Search and Rescue Equipments Manufacturing Base, Sales Area and Its Competitors

Table 127. CMC Rescue Product Offered

Table 128. CMC Rescue Search and Rescue Equipments Sales (K Units), Revenue (\$

Million), Price (USD/Unit) and Gross Margin (2018-2020E)

Table 129. CMC Rescue Main Business

Table 130. CMC Rescue Basic Information, Manufacturing Base, Sales Area and Its

Competitors

Table 131. CMC Rescue Latest Developments

Table 132. Elbit Systems Product Offered

Table 133. Elbit Systems Search and Rescue Equipments Sales (K Units), Revenue (\$

Million), Price (USD/Unit) and Gross Margin (2018-2020E)

Table 134. Elbit Systems Main Business

Table 135. Elbit Systems Basic Information, Manufacturing Base, Sales Area and Its

Competitors

Table 136. Elbit Systems Latest Developments

Table 137. GENETECH Group Product Offered

Table 138. GENETECH Group Search and Rescue Equipments Sales (K Units),

Revenue (\$ Million), Price (USD/Unit) and Gross Margin (2018-2020E)

Table 139. GENETECH Group Main Business

Table 140. GENETECH Group Latest Developments

Table 141. GENETECH Group Basic Information, Manufacturing Base, Sales Area and

Its Competitors

Table 142. ACR Electronics Product Offered



Table 143. ACR Electronics Search and Rescue Equipments Sales (K Units), Revenue (\$ Million), Price (USD/Unit) and Gross Margin (2018-2020E)

Table 144. ACR Electronics Main Business

Table 145. ACR Electronics Latest Developments

Table 146. ACR Electronics Basic Information, Manufacturing Base, Sales Area and Its Competitors

Table 147. Airborne Systems Limited Product Offered

Table 148. Airborne Systems Limited Search and Rescue Equipments Sales (K Units),

Revenue (\$ Million), Price (USD/Unit) and Gross Margin (2018-2020E)

Table 149. Airborne Systems Limited Main Business

Table 150. Airborne Systems Limited Latest Developments

Table 151. Airborne Systems Limited Basic Information, Manufacturing Base, Sales Area and Its Competitors

Table 152. Teikoku Sen-i Product Offered

Table 153. Teikoku Sen-i Search and Rescue Equipments Sales (K Units), Revenue (\$ Million), Price (USD/Unit) and Gross Margin (2018-2020E)

Table 154. Teikoku Sen-i Main Business

Table 155. Teikoku Sen-i Latest Developments

Table 156. Teikoku Sen-i Basic Information, Manufacturing Base, Sales Area and Its Competitors



# **List Of Figures**

#### LIST OF FIGURES

- Figure 1. Picture of Search and Rescue Equipments
- Figure 2. Search and Rescue Equipments Report Years Considered
- Figure 3. Market Research Methodology
- Figure 4. Global Search and Rescue Equipments Consumption Growth Rate 2015-2025 (K Units)
- Figure 5. Global Search and Rescue Equipments Value Growth Rate 2015-2025 (\$ Millions)
- Figure 6. Product Picture of Rescue Equipment
- Figure 7. Product Picture of Search Equipment
- Figure 8. Product Picture of Communication Equipment
- Figure 9. Product Picture of Medical Equipment
- Figure 10. Product Picture of Others
- Figure 11. Global Search and Rescue Equipments Consumption Market Share by Type (2015-2020)
- Figure 12. Global Search and Rescue Equipments Value Market Share by Type (2015-2020)
- Figure 13. Search and Rescue Equipments Consumed in Combat Search and Rescue
- Figure 14. Global Search and Rescue Equipments Market: Combat Search and Rescue (2015-2020) (K Units)
- Figure 15. Global Search and Rescue Equipments Market: Combat Search and Rescue (2015-2020) (\$ Millions)
- Figure 16. Search and Rescue Equipments Consumed in Non-combat Search and Rescue
- Figure 17. Global Search and Rescue Equipments Market: Non-combat Search and Rescue (2015-2020) (K Units)
- Figure 18. Global Search and Rescue Equipments Market: Non-combat Search and Rescue (2015-2020) (\$ Millions)
- Figure 19. Global Search and Rescue Equipments Consumption Market Share by Application (2015-2020)
- Figure 20. Global Search and Rescue Equipments Value Market Share by Application (2015-2020)
- Figure 21. Global Search and Rescue Equipments Sales Market Share by Company in 2017
- Figure 22. Global Search and Rescue Equipments Sales Market Share by Company in 2019



- Figure 23. Global Search and Rescue Equipments Revenue Market Share by Company in 2017
- Figure 24. Global Search and Rescue Equipments Revenue Market Share by Company in 2019
- Figure 25. Global Search and Rescue Equipments Sale Price by Company in 2019
- Figure 26. Global Search and Rescue Equipments Consumption Market Share by Regions 2015-2020
- Figure 27. Global Search and Rescue Equipments Value Market Share by Regions 2015-2020
- Figure 28. Americas Search and Rescue Equipments Consumption 2015-2020 (K Units)
- Figure 29. Americas Search and Rescue Equipments Value 2015-2020 (\$ Millions)
- Figure 30. APAC Search and Rescue Equipments Consumption 2015-2020 (K Units)
- Figure 31. APAC Search and Rescue Equipments Value 2015-2020 (\$ Millions)
- Figure 32. Europe Search and Rescue Equipments Consumption 2015-2020 (K Units)
- Figure 33. Europe Search and Rescue Equipments Value 2015-2020 (\$ Millions)
- Figure 34. Middle East & Africa Search and Rescue Equipments Consumption 2015-2020 (K Units)
- Figure 35. Middle East & Africa Search and Rescue Equipments Value 2015-2020 (\$ Millions)
- Figure 36. Americas Search and Rescue Equipments Consumption Market Share by Countries in 2019
- Figure 37. Americas Search and Rescue Equipments Value Market Share by Countries in 2019
- Figure 38. Americas Search and Rescue Equipments Consumption Market Share by Type in 2019
- Figure 39. Americas Search and Rescue Equipments Consumption Market Share by Application in 2019
- Figure 40. United States Search and Rescue Equipments Consumption Growth 2015-2020 (K Units)
- Figure 41. United States Search and Rescue Equipments Value Growth 2015-2020 (\$ Millions)
- Figure 42. Canada Search and Rescue Equipments Consumption Growth 2015-2020 (K Units)
- Figure 43. Canada Search and Rescue Equipments Value Growth 2015-2020 (\$ Millions)
- Figure 44. Mexico Search and Rescue Equipments Consumption Growth 2015-2020 (K Units)
- Figure 45. Mexico Search and Rescue Equipments Value Growth 2015-2020 (\$ Millions)



- Figure 46. APAC Search and Rescue Equipments Consumption Market Share by Countries in 2019
- Figure 47. APAC Search and Rescue Equipments Value Market Share by Regions in 2019
- Figure 48. APAC Search and Rescue Equipments Consumption Market Share by Type in 2019
- Figure 49. APAC Search and Rescue Equipments Consumption Market Share by Application in 2019
- Figure 50. China Search and Rescue Equipments Consumption Growth 2015-2020 (K Units)
- Figure 51. China Search and Rescue Equipments Value Growth 2015-2020 (\$ Millions)
- Figure 52. Japan Search and Rescue Equipments Consumption Growth 2015-2020 (K Units)
- Figure 53. Japan Search and Rescue Equipments Value Growth 2015-2020 (\$ Millions)
- Figure 54. Korea Search and Rescue Equipments Consumption Growth 2015-2020 (K Units)
- Figure 55. Korea Search and Rescue Equipments Value Growth 2015-2020 (\$ Millions)
- Figure 56. Southeast Asia Search and Rescue Equipments Consumption Growth 2015-2020 (K Units)
- Figure 57. Southeast Asia Search and Rescue Equipments Value Growth 2015-2020 (\$ Millions)
- Figure 58. India Search and Rescue Equipments Consumption Growth 2015-2020 (K Units)
- Figure 59. India Search and Rescue Equipments Value Growth 2015-2020 (\$ Millions)
- Figure 60. Australia Search and Rescue Equipments Consumption Growth 2015-2020 (K Units)
- Figure 61. Australia Search and Rescue Equipments Value Growth 2015-2020 (\$ Millions)
- Figure 62. Europe Search and Rescue Equipments Consumption Market Share by Countries in 2019
- Figure 63. Europe Search and Rescue Equipments Value Market Share by Countries in 2019
- Figure 64. Europe Search and Rescue Equipments Consumption Market Share by Type in 2019
- Figure 65. Europe Search and Rescue Equipments Consumption Market Share by Application in 2019
- Figure 66. Germany Search and Rescue Equipments Consumption Growth 2015-2020 (K Units)
- Figure 67. Germany Search and Rescue Equipments Value Growth 2015-2020 (\$



Millions)

Figure 68. France Search and Rescue Equipments Consumption Growth 2015-2020 (K Units)

Figure 69. France Search and Rescue Equipments Value Growth 2015-2020 (\$ Millions)

Figure 70. UK Search and Rescue Equipments Consumption Growth 2015-2020 (K Units)

Figure 71. UK Search and Rescue Equipments Value Growth 2015-2020 (\$ Millions)

Figure 72. Italy Search and Rescue Equipments Consumption Growth 2015-2020 (K Units)

Figure 73. Italy Search and Rescue Equipments Value Growth 2015-2020 (\$ Millions)

Figure 74. Russia Search and Rescue Equipments Consumption Growth 2015-2020 (K Units)

Figure 75. Russia Search and Rescue Equipments Value Growth 2015-2020 (\$ Millions)

Figure 76. Middle East & Africa Search and Rescue Equipments Consumption Market Share by Countries in 2019

Figure 77. Middle East & Africa Search and Rescue Equipments Value Market Share by Countries in 2019

Figure 78. Middle East & Africa Search and Rescue Equipments Consumption Market Share by Type in 2019

Figure 79. Middle East & Africa Search and Rescue Equipments Consumption Market Share by Application in 2019

Figure 80. Egypt Search and Rescue Equipments Consumption Growth 2015-2020 (K Units)

Figure 81. Egypt Search and Rescue Equipments Value Growth 2015-2020 (\$ Millions)

Figure 82. South Africa Search and Rescue Equipments Consumption Growth 2015-2020 (K Units)

Figure 83. South Africa Search and Rescue Equipments Value Growth 2015-2020 (\$ Millions)

Figure 84. Israel Search and Rescue Equipments Consumption Growth 2015-2020 (K Units)

Figure 85. Israel Search and Rescue Equipments Value Growth 2015-2020 (\$ Millions)

Figure 86. Turkey Search and Rescue Equipments Consumption Growth 2015-2020 (K Units)

Figure 87. Turkey Search and Rescue Equipments Value Growth 2015-2020 (\$ Millions)

Figure 88. GCC Countries Search and Rescue Equipments Consumption Growth 2015-2020 (K Units)

Figure 89. GCC Countries Search and Rescue Equipments Value Growth 2015-2020 (\$ Millions)



Figure 90. Global Search and Rescue Equipments Consumption Growth Rate Forecast (2021-2025) (K Units)

Figure 91. Global Search and Rescue Equipments Value Growth Rate Forecast (2021-2025) (\$ Millions)

Figure 92. Americas Search and Rescue Equipments Consumption 2021-2025 (K Units)

Figure 93. Americas Search and Rescue Equipments Value 2021-2025 (\$ Millions)

Figure 94. APAC Search and Rescue Equipments Consumption 2021-2025 (K Units)

Figure 95. APAC Search and Rescue Equipments Value 2021-2025 (\$ Millions)

Figure 96. Europe Search and Rescue Equipments Consumption 2021-2025 (K Units)

Figure 97. Europe Search and Rescue Equipments Value 2021-2025 (\$ Millions)

Figure 98. Middle East & Africa Search and Rescue Equipments Consumption 2021-2025 (K Units)

Figure 99. Middle East & Africa Search and Rescue Equipments Value 2021-2025 (\$ Millions)

Figure 100. United States Search and Rescue Equipments Consumption 2021-2025 (K Units)

Figure 101. United States Search and Rescue Equipments Value 2021-2025 (\$ Millions)

Figure 102. Canada Search and Rescue Equipments Consumption 2021-2025 (K Units)

Figure 103. Canada Search and Rescue Equipments Value 2021-2025 (\$ Millions)

Figure 104. Mexico Search and Rescue Equipments Consumption 2021-2025 (K Units)

Figure 105. Mexico Search and Rescue Equipments Value 2021-2025 (\$ Millions)

Figure 106. Brazil Search and Rescue Equipments Consumption 2021-2025 (K Units)

Figure 107. Brazil Search and Rescue Equipments Value 2021-2025 (\$ Millions)

Figure 108. China Search and Rescue Equipments Consumption 2021-2025 (K Units)

Figure 109. China Search and Rescue Equipments Value 2021-2025 (\$ Millions)

Figure 110. Japan Search and Rescue Equipments Consumption 2021-2025 (K Units)

Figure 111. Japan Search and Rescue Equipments Value 2021-2025 (\$ Millions)

Figure 112. Korea Search and Rescue Equipments Consumption 2021-2025 (K Units)

Figure 113. Korea Search and Rescue Equipments Value 2021-2025 (\$ Millions)

Figure 114. Southeast Asia Search and Rescue Equipments Consumption 2021-2025 (K Units)

Figure 115. Southeast Asia Search and Rescue Equipments Value 2021-2025 (\$ Millions)

Figure 116. India Search and Rescue Equipments Consumption 2021-2025 (K Units)

Figure 117. India Search and Rescue Equipments Value 2021-2025 (\$ Millions)

Figure 118. Australia Search and Rescue Equipments Consumption 2021-2025 (K Units)

Figure 119. Australia Search and Rescue Equipments Value 2021-2025 (\$ Millions)

Figure 120. Germany Search and Rescue Equipments Consumption 2021-2025 (K



# Units)

- Figure 121. Germany Search and Rescue Equipments Value 2021-2025 (\$ Millions)
- Figure 122. France Search and Rescue Equipments Consumption 2021-2025 (K Units)
- Figure 123. France Search and Rescue Equipments Value 2021-2025 (\$ Millions)
- Figure 124. UK Search and Rescue Equipments Consumption 2021-2025 (K Units)
- Figure 125. UK Search and Rescue Equipments Value 2021-2025 (\$ Millions)
- Figure 126. Italy Search and Rescue Equipments Consumption 2021-2025 (K Units)
- Figure 127. Italy Search and Rescue Equipments Value 2021-2025 (\$ Millions)
- Figure 128. Russia Search and Rescue Equipments Consumption 2021-2025 (K Units)
- Figure 129. Russia Search and Rescue Equipments Value 2021-2025 (\$ Millions)
- Figure 130. Spain Search and Rescue Equipments Consumption 2021-2025 (K Units)
- Figure 131. Spain Search and Rescue Equipments Value 2021-2025 (\$ Millions)
- Figure 132. Egypt Search and Rescue Equipments Consumption 2021-2025 (K Units)
- Figure 133. Egypt Search and Rescue Equipments Value 2021-2025 (\$ Millions)
- Figure 134. South Africa Search and Rescue Equipments Consumption 2021-2025 (K Units)
- Figure 135. South Africa Search and Rescue Equipments Value 2021-2025 (\$ Millions)
- Figure 136. Israel Search and Rescue Equipments Consumption 2021-2025 (K Units)
- Figure 137. Israel Search and Rescue Equipments Value 2021-2025 (\$ Millions)
- Figure 138. Turkey Search and Rescue Equipments Consumption 2021-2025 (K Units)
- Figure 139. Turkey Search and Rescue Equipments Value 2021-2025 (\$ Millions)
- Figure 140. GCC Countries Search and Rescue Equipments Consumption 2021-2025 (K Units)
- Figure 141. GCC Countries Search and Rescue Equipments Value 2021-2025 (\$ Millions)
- Figure 142. Honeywell Search and Rescue Equipments Market Share (2018-2020)
- Figure 143. Cubic Corporation Search and Rescue Equipments Market Share (2018-2020)
- Figure 144. Thales Group Search and Rescue Equipments Market Share (2018-2020)
- Figure 145. Garmin Ltd. Search and Rescue Equipments Market Share (2018-2020)
- Figure 146. Raytheon Company Search and Rescue Equipments Market Share (2018-2020)
- Figure 147. General Dynamics Search and Rescue Equipments Market Share (2018-2020)
- Figure 148. FLIR Systems Search and Rescue Equipments Market Share (2018-2020)
- Figure 149. Leonardo S.P.A. Search and Rescue Equipments Market Share (2018-2020)
- Figure 150. Textron Systems Search and Rescue Equipments Market Share (2018-2020)



Figure 151. Rockwell Collins Search and Rescue Equipments Market Share (2018-2020)

Figure 152. CMC Rescue Search and Rescue Equipments Market Share (2018-2020)

Figure 153. Elbit Systems Search and Rescue Equipments Market Share (2018-2020)

Figure 154. GENETECH Group Search and Rescue Equipments Market Share (2018-2020)

Figure 155. ACR Electronics Search and Rescue Equipments Market Share (2018-2020)

Figure 156. Airborne Systems Limited Search and Rescue Equipments Market Share (2018-2020)

Figure 157. Teikoku Sen-i Search and Rescue Equipments Market Share (2018-2020)



#### I would like to order

Product name: Global Search and Rescue Equipments Market Growth 2020-2025

Product link: <a href="https://marketpublishers.com/r/G83B183090FEN.html">https://marketpublishers.com/r/G83B183090FEN.html</a>

Price: US\$ 3,660.00 (Single User License / Electronic Delivery)

If you want to order Corporate License or Hard Copy, please, contact our Customer

Service:

info@marketpublishers.com

# **Payment**

To pay by Credit Card (Visa, MasterCard, American Express, PayPal), please, click button on product page <a href="https://marketpublishers.com/r/G83B183090FEN.html">https://marketpublishers.com/r/G83B183090FEN.html</a>

To pay by Wire Transfer, please, fill in your contact details in the form below:

First name:	
Last name:	
Email:	
Company:	
Address:	
City:	
Zip code:	
Country:	
Tel:	
Fax:	
Your message:	
	**All fields are required
	Custumer signature

Please, note that by ordering from marketpublishers.com you are agreeing to our Terms & Conditions at <a href="https://marketpublishers.com/docs/terms.html">https://marketpublishers.com/docs/terms.html</a>

To place an order via fax simply print this form, fill in the information below and fax the completed form to +44 20 7900 3970