

Global Sealed Storage Jar Market Growth 2024-2030

https://marketpublishers.com/r/G52DA35BFDF8EN.html

Date: February 2024

Pages: 125

Price: US\$ 3,660.00 (Single User License)

ID: G52DA35BFDF8EN

Abstracts

The report requires updating with new data and is sent in 48 hours after order is placed.

According to our LPI (LP Information) latest study, the global Sealed Storage Jar market size was valued at US\$ million in 2023. With growing demand in downstream market, the Sealed Storage Jar is forecast to a readjusted size of US\$ million by 2030 with a CAGR of % during review period.

The research report highlights the growth potential of the global Sealed Storage Jar market. Sealed Storage Jar are expected to show stable growth in the future market. However, product differentiation, reducing costs, and supply chain optimization remain crucial for the widespread adoption of Sealed Storage Jar. Market players need to invest in research and development, forge strategic partnerships, and align their offerings with evolving consumer preferences to capitalize on the immense opportunities presented by the Sealed Storage Jar market.

Sealed Storage Jar are used to storage goods.

Key Features:

The report on Sealed Storage Jar market reflects various aspects and provide valuable insights into the industry.

Market Size and Growth: The research report provide an overview of the current size and growth of the Sealed Storage Jar market. It may include historical data, market segmentation by Type (e.g., Small Size, Middle Size), and regional breakdowns.

Market Drivers and Challenges: The report can identify and analyse the factors driving the growth of the Sealed Storage Jar market, such as government regulations,



environmental concerns, technological advancements, and changing consumer preferences. It can also highlight the challenges faced by the industry, including infrastructure limitations, range anxiety, and high upfront costs.

Competitive Landscape: The research report provides analysis of the competitive landscape within the Sealed Storage Jar market. It includes profiles of key players, their market share, strategies, and product offerings. The report can also highlight emerging players and their potential impact on the market.

Technological Developments: The research report can delve into the latest technological developments in the Sealed Storage Jar industry. This include advancements in Sealed Storage Jar technology, Sealed Storage Jar new entrants, Sealed Storage Jar new investment, and other innovations that are shaping the future of Sealed Storage Jar.

Downstream Procumbent Preference: The report can shed light on customer procumbent behaviour and adoption trends in the Sealed Storage Jar market. It includes factors influencing customer 'purchasing decisions, preferences for Sealed Storage Jar product.

Government Policies and Incentives: The research report analyse the impact of government policies and incentives on the Sealed Storage Jar market. This may include an assessment of regulatory frameworks, subsidies, tax incentives, and other measures aimed at promoting Sealed Storage Jar market. The report also evaluates the effectiveness of these policies in driving market growth.

Environmental Impact and Sustainability: The research report assess the environmental impact and sustainability aspects of the Sealed Storage Jar market.

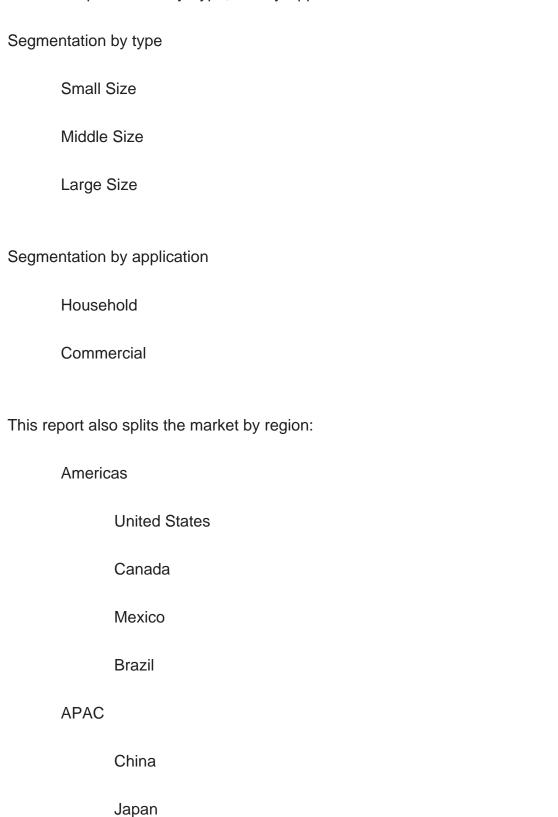
Market Forecasts and Future Outlook: Based on the analysis conducted, the research report provide market forecasts and outlook for the Sealed Storage Jar industry. This includes projections of market size, growth rates, regional trends, and predictions on technological advancements and policy developments.

Recommendations and Opportunities: The report conclude with recommendations for industry stakeholders, policymakers, and investors. It highlights potential opportunities for market players to capitalize on emerging trends, overcome challenges, and contribute to the growth and development of the Sealed Storage Jar market.

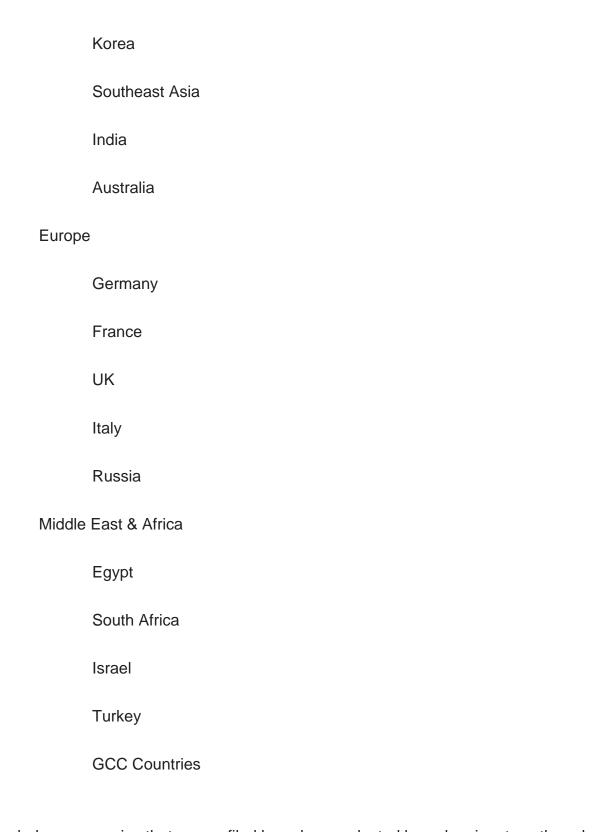


Market Segmentation:

Sealed Storage Jar market is split by Type and by Application. For the period 2019-2030, the growth among segments provides accurate calculations and forecasts for consumption value by Type, and by Application in terms of volume and value.



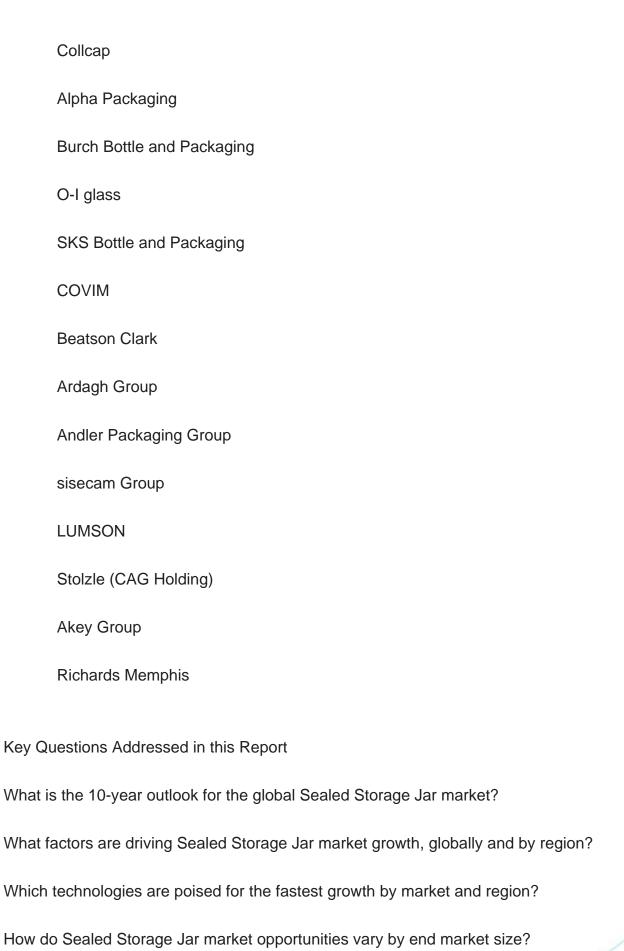




The below companies that are profiled have been selected based on inputs gathered from primary experts and analyzing the company's coverage, product portfolio, its market penetration.

Amcor







How does Sealed Storage Jar break out type, application?



Contents

1 SCOPE OF THE REPORT

- 1.1 Market Introduction
- 1.2 Years Considered
- 1.3 Research Objectives
- 1.4 Market Research Methodology
- 1.5 Research Process and Data Source
- 1.6 Economic Indicators
- 1.7 Currency Considered
- 1.8 Market Estimation Caveats

2 EXECUTIVE SUMMARY

- 2.1 World Market Overview
 - 2.1.1 Global Sealed Storage Jar Annual Sales 2019-2030
- 2.1.2 World Current & Future Analysis for Sealed Storage Jar by Geographic Region, 2019, 2023 & 2030
- 2.1.3 World Current & Future Analysis for Sealed Storage Jar by Country/Region, 2019, 2023 & 2030
- 2.2 Sealed Storage Jar Segment by Type
 - 2.2.1 Small Size
 - 2.2.2 Middle Size
 - 2.2.3 Large Size
- 2.3 Sealed Storage Jar Sales by Type
 - 2.3.1 Global Sealed Storage Jar Sales Market Share by Type (2019-2024)
 - 2.3.2 Global Sealed Storage Jar Revenue and Market Share by Type (2019-2024)
 - 2.3.3 Global Sealed Storage Jar Sale Price by Type (2019-2024)
- 2.4 Sealed Storage Jar Segment by Application
 - 2.4.1 Household
 - 2.4.2 Commercial
- 2.5 Sealed Storage Jar Sales by Application
 - 2.5.1 Global Sealed Storage Jar Sale Market Share by Application (2019-2024)
- 2.5.2 Global Sealed Storage Jar Revenue and Market Share by Application (2019-2024)
 - 2.5.3 Global Sealed Storage Jar Sale Price by Application (2019-2024)

3 GLOBAL SEALED STORAGE JAR BY COMPANY



- 3.1 Global Sealed Storage Jar Breakdown Data by Company
- 3.1.1 Global Sealed Storage Jar Annual Sales by Company (2019-2024)
- 3.1.2 Global Sealed Storage Jar Sales Market Share by Company (2019-2024)
- 3.2 Global Sealed Storage Jar Annual Revenue by Company (2019-2024)
 - 3.2.1 Global Sealed Storage Jar Revenue by Company (2019-2024)
 - 3.2.2 Global Sealed Storage Jar Revenue Market Share by Company (2019-2024)
- 3.3 Global Sealed Storage Jar Sale Price by Company
- 3.4 Key Manufacturers Sealed Storage Jar Producing Area Distribution, Sales Area, Product Type
 - 3.4.1 Key Manufacturers Sealed Storage Jar Product Location Distribution
 - 3.4.2 Players Sealed Storage Jar Products Offered
- 3.5 Market Concentration Rate Analysis
 - 3.5.1 Competition Landscape Analysis
 - 3.5.2 Concentration Ratio (CR3, CR5 and CR10) & (2019-2024)
- 3.6 New Products and Potential Entrants
- 3.7 Mergers & Acquisitions, Expansion

4 WORLD HISTORIC REVIEW FOR SEALED STORAGE JAR BY GEOGRAPHIC REGION

- 4.1 World Historic Sealed Storage Jar Market Size by Geographic Region (2019-2024)
 - 4.1.1 Global Sealed Storage Jar Annual Sales by Geographic Region (2019-2024)
- 4.1.2 Global Sealed Storage Jar Annual Revenue by Geographic Region (2019-2024)
- 4.2 World Historic Sealed Storage Jar Market Size by Country/Region (2019-2024)
 - 4.2.1 Global Sealed Storage Jar Annual Sales by Country/Region (2019-2024)
 - 4.2.2 Global Sealed Storage Jar Annual Revenue by Country/Region (2019-2024)
- 4.3 Americas Sealed Storage Jar Sales Growth
- 4.4 APAC Sealed Storage Jar Sales Growth
- 4.5 Europe Sealed Storage Jar Sales Growth
- 4.6 Middle East & Africa Sealed Storage Jar Sales Growth

5 AMERICAS

- 5.1 Americas Sealed Storage Jar Sales by Country
 - 5.1.1 Americas Sealed Storage Jar Sales by Country (2019-2024)
 - 5.1.2 Americas Sealed Storage Jar Revenue by Country (2019-2024)
- 5.2 Americas Sealed Storage Jar Sales by Type
- 5.3 Americas Sealed Storage Jar Sales by Application



- 5.4 United States
- 5.5 Canada
- 5.6 Mexico
- 5.7 Brazil

6 APAC

- 6.1 APAC Sealed Storage Jar Sales by Region
 - 6.1.1 APAC Sealed Storage Jar Sales by Region (2019-2024)
 - 6.1.2 APAC Sealed Storage Jar Revenue by Region (2019-2024)
- 6.2 APAC Sealed Storage Jar Sales by Type
- 6.3 APAC Sealed Storage Jar Sales by Application
- 6.4 China
- 6.5 Japan
- 6.6 South Korea
- 6.7 Southeast Asia
- 6.8 India
- 6.9 Australia
- 6.10 China Taiwan

7 EUROPE

- 7.1 Europe Sealed Storage Jar by Country
 - 7.1.1 Europe Sealed Storage Jar Sales by Country (2019-2024)
 - 7.1.2 Europe Sealed Storage Jar Revenue by Country (2019-2024)
- 7.2 Europe Sealed Storage Jar Sales by Type
- 7.3 Europe Sealed Storage Jar Sales by Application
- 7.4 Germany
- 7.5 France
- 7.6 UK
- 7.7 Italy
- 7.8 Russia

8 MIDDLE EAST & AFRICA

- 8.1 Middle East & Africa Sealed Storage Jar by Country
 - 8.1.1 Middle East & Africa Sealed Storage Jar Sales by Country (2019-2024)
 - 8.1.2 Middle East & Africa Sealed Storage Jar Revenue by Country (2019-2024)
- 8.2 Middle East & Africa Sealed Storage Jar Sales by Type



- 8.3 Middle East & Africa Sealed Storage Jar Sales by Application
- 8.4 Egypt
- 8.5 South Africa
- 8.6 Israel
- 8.7 Turkey
- 8.8 GCC Countries

9 MARKET DRIVERS, CHALLENGES AND TRENDS

- 9.1 Market Drivers & Growth Opportunities
- 9.2 Market Challenges & Risks
- 9.3 Industry Trends

10 MANUFACTURING COST STRUCTURE ANALYSIS

- 10.1 Raw Material and Suppliers
- 10.2 Manufacturing Cost Structure Analysis of Sealed Storage Jar
- 10.3 Manufacturing Process Analysis of Sealed Storage Jar
- 10.4 Industry Chain Structure of Sealed Storage Jar

11 MARKETING, DISTRIBUTORS AND CUSTOMER

- 11.1 Sales Channel
 - 11.1.1 Direct Channels
 - 11.1.2 Indirect Channels
- 11.2 Sealed Storage Jar Distributors
- 11.3 Sealed Storage Jar Customer

12 WORLD FORECAST REVIEW FOR SEALED STORAGE JAR BY GEOGRAPHIC REGION

- 12.1 Global Sealed Storage Jar Market Size Forecast by Region
 - 12.1.1 Global Sealed Storage Jar Forecast by Region (2025-2030)
 - 12.1.2 Global Sealed Storage Jar Annual Revenue Forecast by Region (2025-2030)
- 12.2 Americas Forecast by Country
- 12.3 APAC Forecast by Region
- 12.4 Europe Forecast by Country
- 12.5 Middle East & Africa Forecast by Country
- 12.6 Global Sealed Storage Jar Forecast by Type



12.7 Global Sealed Storage Jar Forecast by Application

13 KEY PLAYERS ANALYSIS

1	3	1	Α	m	\cap	r
- 1	U		<i>,</i> ,		v	

- 13.1.1 Amcor Company Information
- 13.1.2 Amcor Sealed Storage Jar Product Portfolios and Specifications
- 13.1.3 Amcor Sealed Storage Jar Sales, Revenue, Price and Gross Margin (2019-2024)
 - 13.1.4 Amcor Main Business Overview
 - 13.1.5 Amcor Latest Developments
- 13.2 Collcap
- 13.2.1 Collcap Company Information
- 13.2.2 Collcap Sealed Storage Jar Product Portfolios and Specifications
- 13.2.3 Collcap Sealed Storage Jar Sales, Revenue, Price and Gross Margin (2019-2024)
 - 13.2.4 Collcap Main Business Overview
 - 13.2.5 Collcap Latest Developments
- 13.3 Alpha Packaging
 - 13.3.1 Alpha Packaging Company Information
 - 13.3.2 Alpha Packaging Sealed Storage Jar Product Portfolios and Specifications
- 13.3.3 Alpha Packaging Sealed Storage Jar Sales, Revenue, Price and Gross Margin (2019-2024)
 - 13.3.4 Alpha Packaging Main Business Overview
 - 13.3.5 Alpha Packaging Latest Developments
- 13.4 Burch Bottle and Packaging
 - 13.4.1 Burch Bottle and Packaging Company Information
- 13.4.2 Burch Bottle and Packaging Sealed Storage Jar Product Portfolios and Specifications
- 13.4.3 Burch Bottle and Packaging Sealed Storage Jar Sales, Revenue, Price and Gross Margin (2019-2024)
 - 13.4.4 Burch Bottle and Packaging Main Business Overview
 - 13.4.5 Burch Bottle and Packaging Latest Developments
- 13.5 O-I glass
 - 13.5.1 O-I glass Company Information
 - 13.5.2 O-I glass Sealed Storage Jar Product Portfolios and Specifications
- 13.5.3 O-I glass Sealed Storage Jar Sales, Revenue, Price and Gross Margin (2019-2024)
 - 13.5.4 O-I glass Main Business Overview



- 13.5.5 O-I glass Latest Developments
- 13.6 SKS Bottle and Packaging
 - 13.6.1 SKS Bottle and Packaging Company Information
- 13.6.2 SKS Bottle and Packaging Sealed Storage Jar Product Portfolios and Specifications
- 13.6.3 SKS Bottle and Packaging Sealed Storage Jar Sales, Revenue, Price and Gross Margin (2019-2024)
 - 13.6.4 SKS Bottle and Packaging Main Business Overview
 - 13.6.5 SKS Bottle and Packaging Latest Developments
- 13.7 COVIM
 - 13.7.1 COVIM Company Information
 - 13.7.2 COVIM Sealed Storage Jar Product Portfolios and Specifications
- 13.7.3 COVIM Sealed Storage Jar Sales, Revenue, Price and Gross Margin (2019-2024)
 - 13.7.4 COVIM Main Business Overview
 - 13.7.5 COVIM Latest Developments
- 13.8 Beatson Clark
 - 13.8.1 Beatson Clark Company Information
 - 13.8.2 Beatson Clark Sealed Storage Jar Product Portfolios and Specifications
- 13.8.3 Beatson Clark Sealed Storage Jar Sales, Revenue, Price and Gross Margin (2019-2024)
 - 13.8.4 Beatson Clark Main Business Overview
 - 13.8.5 Beatson Clark Latest Developments
- 13.9 Ardagh Group
 - 13.9.1 Ardagh Group Company Information
 - 13.9.2 Ardagh Group Sealed Storage Jar Product Portfolios and Specifications
- 13.9.3 Ardagh Group Sealed Storage Jar Sales, Revenue, Price and Gross Margin (2019-2024)
 - 13.9.4 Ardagh Group Main Business Overview
 - 13.9.5 Ardagh Group Latest Developments
- 13.10 Andler Packaging Group
 - 13.10.1 Andler Packaging Group Company Information
- 13.10.2 Andler Packaging Group Sealed Storage Jar Product Portfolios and Specifications
- 13.10.3 Andler Packaging Group Sealed Storage Jar Sales, Revenue, Price and Gross Margin (2019-2024)
 - 13.10.4 Andler Packaging Group Main Business Overview
 - 13.10.5 Andler Packaging Group Latest Developments
- 13.11 sisecam Group



- 13.11.1 sisecam Group Company Information
- 13.11.2 sisecam Group Sealed Storage Jar Product Portfolios and Specifications
- 13.11.3 sisecam Group Sealed Storage Jar Sales, Revenue, Price and Gross Margin (2019-2024)
 - 13.11.4 sisecam Group Main Business Overview
- 13.11.5 sisecam Group Latest Developments
- 13.12 LUMSON
 - 13.12.1 LUMSON Company Information
 - 13.12.2 LUMSON Sealed Storage Jar Product Portfolios and Specifications
- 13.12.3 LUMSON Sealed Storage Jar Sales, Revenue, Price and Gross Margin (2019-2024)
 - 13.12.4 LUMSON Main Business Overview
 - 13.12.5 LUMSON Latest Developments
- 13.13 Stolzle (CAG Holding)
 - 13.13.1 Stolzle (CAG Holding) Company Information
- 13.13.2 Stolzle (CAG Holding) Sealed Storage Jar Product Portfolios and Specifications
- 13.13.3 Stolzle (CAG Holding) Sealed Storage Jar Sales, Revenue, Price and Gross Margin (2019-2024)
 - 13.13.4 Stolzle (CAG Holding) Main Business Overview
 - 13.13.5 Stolzle (CAG Holding) Latest Developments
- 13.14 Akey Group
 - 13.14.1 Akey Group Company Information
 - 13.14.2 Akey Group Sealed Storage Jar Product Portfolios and Specifications
- 13.14.3 Akey Group Sealed Storage Jar Sales, Revenue, Price and Gross Margin (2019-2024)
 - 13.14.4 Akey Group Main Business Overview
 - 13.14.5 Akey Group Latest Developments
- 13.15 Richards Memphis
 - 13.15.1 Richards Memphis Company Information
- 13.15.2 Richards Memphis Sealed Storage Jar Product Portfolios and Specifications
- 13.15.3 Richards Memphis Sealed Storage Jar Sales, Revenue, Price and Gross Margin (2019-2024)
 - 13.15.4 Richards Memphis Main Business Overview
 - 13.15.5 Richards Memphis Latest Developments

14 RESEARCH FINDINGS AND CONCLUSION



List Of Tables

LIST OF TABLES

- Table 1. Sealed Storage Jar Annual Sales CAGR by Geographic Region (2019, 2023 &
- 2030) & (\$ millions)
- Table 2. Sealed Storage Jar Annual Sales CAGR by Country/Region (2019, 2023 &
- 2030) & (\$ millions)
- Table 3. Major Players of Small Size
- Table 4. Major Players of Middle Size
- Table 5. Major Players of Large Size
- Table 6. Global Sealed Storage Jar Sales by Type (2019-2024) & (K Units)
- Table 7. Global Sealed Storage Jar Sales Market Share by Type (2019-2024)
- Table 8. Global Sealed Storage Jar Revenue by Type (2019-2024) & (\$ million)
- Table 9. Global Sealed Storage Jar Revenue Market Share by Type (2019-2024)
- Table 10. Global Sealed Storage Jar Sale Price by Type (2019-2024) & (USD/Unit)
- Table 11. Global Sealed Storage Jar Sales by Application (2019-2024) & (K Units)
- Table 12. Global Sealed Storage Jar Sales Market Share by Application (2019-2024)
- Table 13. Global Sealed Storage Jar Revenue by Application (2019-2024)
- Table 14. Global Sealed Storage Jar Revenue Market Share by Application (2019-2024)
- Table 15. Global Sealed Storage Jar Sale Price by Application (2019-2024) & (USD/Unit)
- Table 16. Global Sealed Storage Jar Sales by Company (2019-2024) & (K Units)
- Table 17. Global Sealed Storage Jar Sales Market Share by Company (2019-2024)
- Table 18. Global Sealed Storage Jar Revenue by Company (2019-2024) (\$ Millions)
- Table 19. Global Sealed Storage Jar Revenue Market Share by Company (2019-2024)
- Table 20. Global Sealed Storage Jar Sale Price by Company (2019-2024) & (USD/Unit)
- Table 21. Key Manufacturers Sealed Storage Jar Producing Area Distribution and Sales Area
- Table 22. Players Sealed Storage Jar Products Offered
- Table 23. Sealed Storage Jar Concentration Ratio (CR3, CR5 and CR10) & (2019-2024)
- Table 24. New Products and Potential Entrants
- Table 25. Mergers & Acquisitions, Expansion
- Table 26. Global Sealed Storage Jar Sales by Geographic Region (2019-2024) & (K Units)
- Table 27. Global Sealed Storage Jar Sales Market Share Geographic Region (2019-2024)
- Table 28. Global Sealed Storage Jar Revenue by Geographic Region (2019-2024) & (\$



millions)

- Table 29. Global Sealed Storage Jar Revenue Market Share by Geographic Region (2019-2024)
- Table 30. Global Sealed Storage Jar Sales by Country/Region (2019-2024) & (K Units)
- Table 31. Global Sealed Storage Jar Sales Market Share by Country/Region (2019-2024)
- Table 32. Global Sealed Storage Jar Revenue by Country/Region (2019-2024) & (\$ millions)
- Table 33. Global Sealed Storage Jar Revenue Market Share by Country/Region (2019-2024)
- Table 34. Americas Sealed Storage Jar Sales by Country (2019-2024) & (K Units)
- Table 35. Americas Sealed Storage Jar Sales Market Share by Country (2019-2024)
- Table 36. Americas Sealed Storage Jar Revenue by Country (2019-2024) & (\$ Millions)
- Table 37. Americas Sealed Storage Jar Revenue Market Share by Country (2019-2024)
- Table 38. Americas Sealed Storage Jar Sales by Type (2019-2024) & (K Units)
- Table 39. Americas Sealed Storage Jar Sales by Application (2019-2024) & (K Units)
- Table 40. APAC Sealed Storage Jar Sales by Region (2019-2024) & (K Units)
- Table 41. APAC Sealed Storage Jar Sales Market Share by Region (2019-2024)
- Table 42. APAC Sealed Storage Jar Revenue by Region (2019-2024) & (\$ Millions)
- Table 43. APAC Sealed Storage Jar Revenue Market Share by Region (2019-2024)
- Table 44. APAC Sealed Storage Jar Sales by Type (2019-2024) & (K Units)
- Table 45. APAC Sealed Storage Jar Sales by Application (2019-2024) & (K Units)
- Table 46. Europe Sealed Storage Jar Sales by Country (2019-2024) & (K Units)
- Table 47. Europe Sealed Storage Jar Sales Market Share by Country (2019-2024)
- Table 48. Europe Sealed Storage Jar Revenue by Country (2019-2024) & (\$ Millions)
- Table 49. Europe Sealed Storage Jar Revenue Market Share by Country (2019-2024)
- Table 50. Europe Sealed Storage Jar Sales by Type (2019-2024) & (K Units)
- Table 51. Europe Sealed Storage Jar Sales by Application (2019-2024) & (K Units)
- Table 52. Middle East & Africa Sealed Storage Jar Sales by Country (2019-2024) & (K Units)
- Table 53. Middle East & Africa Sealed Storage Jar Sales Market Share by Country (2019-2024)
- Table 54. Middle East & Africa Sealed Storage Jar Revenue by Country (2019-2024) & (\$ Millions)
- Table 55. Middle East & Africa Sealed Storage Jar Revenue Market Share by Country (2019-2024)
- Table 56. Middle East & Africa Sealed Storage Jar Sales by Type (2019-2024) & (K Units)
- Table 57. Middle East & Africa Sealed Storage Jar Sales by Application (2019-2024) &



(K Units)

- Table 58. Key Market Drivers & Growth Opportunities of Sealed Storage Jar
- Table 59. Key Market Challenges & Risks of Sealed Storage Jar
- Table 60. Key Industry Trends of Sealed Storage Jar
- Table 61. Sealed Storage Jar Raw Material
- Table 62. Key Suppliers of Raw Materials
- Table 63. Sealed Storage Jar Distributors List
- Table 64. Sealed Storage Jar Customer List
- Table 65. Global Sealed Storage Jar Sales Forecast by Region (2025-2030) & (K Units)
- Table 66. Global Sealed Storage Jar Revenue Forecast by Region (2025-2030) & (\$ millions)
- Table 67. Americas Sealed Storage Jar Sales Forecast by Country (2025-2030) & (K Units)
- Table 68. Americas Sealed Storage Jar Revenue Forecast by Country (2025-2030) & (\$ millions)
- Table 69. APAC Sealed Storage Jar Sales Forecast by Region (2025-2030) & (K Units)
- Table 70. APAC Sealed Storage Jar Revenue Forecast by Region (2025-2030) & (\$ millions)
- Table 71. Europe Sealed Storage Jar Sales Forecast by Country (2025-2030) & (K Units)
- Table 72. Europe Sealed Storage Jar Revenue Forecast by Country (2025-2030) & (\$ millions)
- Table 73. Middle East & Africa Sealed Storage Jar Sales Forecast by Country (2025-2030) & (K Units)
- Table 74. Middle East & Africa Sealed Storage Jar Revenue Forecast by Country (2025-2030) & (\$ millions)
- Table 75. Global Sealed Storage Jar Sales Forecast by Type (2025-2030) & (K Units)
- Table 76. Global Sealed Storage Jar Revenue Forecast by Type (2025-2030) & (\$ Millions)
- Table 77. Global Sealed Storage Jar Sales Forecast by Application (2025-2030) & (K Units)
- Table 78. Global Sealed Storage Jar Revenue Forecast by Application (2025-2030) & (\$ Millions)
- Table 79. Amcor Basic Information, Sealed Storage Jar Manufacturing Base, Sales Area and Its Competitors
- Table 80. Amcor Sealed Storage Jar Product Portfolios and Specifications
- Table 81. Amcor Sealed Storage Jar Sales (K Units), Revenue (\$ Million), Price (USD/Unit) and Gross Margin (2019-2024)
- Table 82. Amcor Main Business



Table 83. Amcor Latest Developments

Table 84. Collcap Basic Information, Sealed Storage Jar Manufacturing Base, Sales Area and Its Competitors

Table 85. Collcap Sealed Storage Jar Product Portfolios and Specifications

Table 86. Collcap Sealed Storage Jar Sales (K Units), Revenue (\$ Million), Price (USD/Unit) and Gross Margin (2019-2024)

Table 87. Collcap Main Business

Table 88. Collcap Latest Developments

Table 89. Alpha Packaging Basic Information, Sealed Storage Jar Manufacturing Base, Sales Area and Its Competitors

Table 90. Alpha Packaging Sealed Storage Jar Product Portfolios and Specifications

Table 91. Alpha Packaging Sealed Storage Jar Sales (K Units), Revenue (\$ Million),

Price (USD/Unit) and Gross Margin (2019-2024)

Table 92. Alpha Packaging Main Business

Table 93. Alpha Packaging Latest Developments

Table 94. Burch Bottle and Packaging Basic Information, Sealed Storage Jar

Manufacturing Base, Sales Area and Its Competitors

Table 95. Burch Bottle and Packaging Sealed Storage Jar Product Portfolios and Specifications

Table 96. Burch Bottle and Packaging Sealed Storage Jar Sales (K Units), Revenue (\$ Million), Price (USD/Unit) and Gross Margin (2019-2024)

Table 97. Burch Bottle and Packaging Main Business

Table 98. Burch Bottle and Packaging Latest Developments

Table 99. O-I glass Basic Information, Sealed Storage Jar Manufacturing Base, Sales Area and Its Competitors

Table 100. O-I glass Sealed Storage Jar Product Portfolios and Specifications

Table 101. O-I glass Sealed Storage Jar Sales (K Units), Revenue (\$ Million), Price (USD/Unit) and Gross Margin (2019-2024)

Table 102. O-I glass Main Business

Table 103. O-I glass Latest Developments

Table 104. SKS Bottle and Packaging Basic Information, Sealed Storage Jar

Manufacturing Base, Sales Area and Its Competitors

Table 105. SKS Bottle and Packaging Sealed Storage Jar Product Portfolios and Specifications

Table 106. SKS Bottle and Packaging Sealed Storage Jar Sales (K Units), Revenue (\$

Million), Price (USD/Unit) and Gross Margin (2019-2024)

Table 107. SKS Bottle and Packaging Main Business

Table 108. SKS Bottle and Packaging Latest Developments

Table 109. COVIM Basic Information, Sealed Storage Jar Manufacturing Base, Sales



Area and Its Competitors

Table 110. COVIM Sealed Storage Jar Product Portfolios and Specifications

Table 111. COVIM Sealed Storage Jar Sales (K Units), Revenue (\$ Million), Price

(USD/Unit) and Gross Margin (2019-2024)

Table 112. COVIM Main Business

Table 113. COVIM Latest Developments

Table 114. Beatson Clark Basic Information, Sealed Storage Jar Manufacturing Base,

Sales Area and Its Competitors

Table 115. Beatson Clark Sealed Storage Jar Product Portfolios and Specifications

Table 116. Beatson Clark Sealed Storage Jar Sales (K Units), Revenue (\$ Million),

Price (USD/Unit) and Gross Margin (2019-2024)

Table 117. Beatson Clark Main Business

Table 118. Beatson Clark Latest Developments

Table 119. Ardagh Group Basic Information, Sealed Storage Jar Manufacturing Base,

Sales Area and Its Competitors

Table 120. Ardagh Group Sealed Storage Jar Product Portfolios and Specifications

Table 121. Ardagh Group Sealed Storage Jar Sales (K Units), Revenue (\$ Million),

Price (USD/Unit) and Gross Margin (2019-2024)

Table 122. Ardagh Group Main Business

Table 123. Ardagh Group Latest Developments

Table 124. Andler Packaging Group Basic Information, Sealed Storage Jar

Manufacturing Base, Sales Area and Its Competitors

Table 125. Andler Packaging Group Sealed Storage Jar Product Portfolios and Specifications

Table 126. Andler Packaging Group Sealed Storage Jar Sales (K Units), Revenue (\$

Million), Price (USD/Unit) and Gross Margin (2019-2024)

Table 127. Andler Packaging Group Main Business

Table 128. Andler Packaging Group Latest Developments

Table 129. sisecam Group Basic Information, Sealed Storage Jar Manufacturing Base,

Sales Area and Its Competitors

Table 130. sisecam Group Sealed Storage Jar Product Portfolios and Specifications

Table 131. sisecam Group Sealed Storage Jar Sales (K Units), Revenue (\$ Million),

Price (USD/Unit) and Gross Margin (2019-2024)

Table 132. sisecam Group Main Business

Table 133. sisecam Group Latest Developments

Table 134. LUMSON Basic Information, Sealed Storage Jar Manufacturing Base, Sales

Area and Its Competitors

Table 135. LUMSON Sealed Storage Jar Product Portfolios and Specifications

Table 136. LUMSON Sealed Storage Jar Sales (K Units), Revenue (\$ Million), Price



(USD/Unit) and Gross Margin (2019-2024)

Table 137. LUMSON Main Business

Table 138. LUMSON Latest Developments

Table 139. Stolzle (CAG Holding) Basic Information, Sealed Storage Jar Manufacturing

Base, Sales Area and Its Competitors

Table 140. Stolzle (CAG Holding) Sealed Storage Jar Product Portfolios and

Specifications

Table 141. Stolzle (CAG Holding) Sealed Storage Jar Sales (K Units), Revenue (\$

Million), Price (USD/Unit) and Gross Margin (2019-2024)

Table 142. Stolzle (CAG Holding) Main Business

Table 143. Stolzle (CAG Holding) Latest Developments

Table 144. Akey Group Basic Information, Sealed Storage Jar Manufacturing Base,

Sales Area and Its Competitors

Table 145. Akey Group Sealed Storage Jar Product Portfolios and Specifications

Table 146. Akey Group Sealed Storage Jar Sales (K Units), Revenue (\$ Million), Price

(USD/Unit) and Gross Margin (2019-2024)

Table 147. Akey Group Main Business

Table 148. Akey Group Latest Developments

Table 149. Richards Memphis Basic Information, Sealed Storage Jar Manufacturing

Base, Sales Area and Its Competitors

Table 150. Richards Memphis Sealed Storage Jar Product Portfolios and Specifications

Table 151. Richards Memphis Sealed Storage Jar Sales (K Units), Revenue (\$ Million),

Price (USD/Unit) and Gross Margin (2019-2024)

Table 152. Richards Memphis Main Business

Table 153. Richards Memphis Latest Developments



List Of Figures

LIST OF FIGURES

- Figure 1. Picture of Sealed Storage Jar
- Figure 2. Sealed Storage Jar Report Years Considered
- Figure 3. Research Objectives
- Figure 4. Research Methodology
- Figure 5. Research Process and Data Source
- Figure 6. Global Sealed Storage Jar Sales Growth Rate 2019-2030 (K Units)
- Figure 7. Global Sealed Storage Jar Revenue Growth Rate 2019-2030 (\$ Millions)
- Figure 8. Sealed Storage Jar Sales by Region (2019, 2023 & 2030) & (\$ Millions)
- Figure 9. Product Picture of Small Size
- Figure 10. Product Picture of Middle Size
- Figure 11. Product Picture of Large Size
- Figure 12. Global Sealed Storage Jar Sales Market Share by Type in 2023
- Figure 13. Global Sealed Storage Jar Revenue Market Share by Type (2019-2024)
- Figure 14. Sealed Storage Jar Consumed in Household
- Figure 15. Global Sealed Storage Jar Market: Household (2019-2024) & (K Units)
- Figure 16. Sealed Storage Jar Consumed in Commercial
- Figure 17. Global Sealed Storage Jar Market: Commercial (2019-2024) & (K Units)
- Figure 18. Global Sealed Storage Jar Sales Market Share by Application (2023)
- Figure 19. Global Sealed Storage Jar Revenue Market Share by Application in 2023
- Figure 20. Sealed Storage Jar Sales Market by Company in 2023 (K Units)
- Figure 21. Global Sealed Storage Jar Sales Market Share by Company in 2023
- Figure 22. Sealed Storage Jar Revenue Market by Company in 2023 (\$ Million)
- Figure 23. Global Sealed Storage Jar Revenue Market Share by Company in 2023
- Figure 24. Global Sealed Storage Jar Sales Market Share by Geographic Region (2019-2024)
- Figure 25. Global Sealed Storage Jar Revenue Market Share by Geographic Region in 2023
- Figure 26. Americas Sealed Storage Jar Sales 2019-2024 (K Units)
- Figure 27. Americas Sealed Storage Jar Revenue 2019-2024 (\$ Millions)
- Figure 28. APAC Sealed Storage Jar Sales 2019-2024 (K Units)
- Figure 29. APAC Sealed Storage Jar Revenue 2019-2024 (\$ Millions)
- Figure 30. Europe Sealed Storage Jar Sales 2019-2024 (K Units)
- Figure 31. Europe Sealed Storage Jar Revenue 2019-2024 (\$ Millions)
- Figure 32. Middle East & Africa Sealed Storage Jar Sales 2019-2024 (K Units)
- Figure 33. Middle East & Africa Sealed Storage Jar Revenue 2019-2024 (\$ Millions)



- Figure 34. Americas Sealed Storage Jar Sales Market Share by Country in 2023
- Figure 35. Americas Sealed Storage Jar Revenue Market Share by Country in 2023
- Figure 36. Americas Sealed Storage Jar Sales Market Share by Type (2019-2024)
- Figure 37. Americas Sealed Storage Jar Sales Market Share by Application (2019-2024)
- Figure 38. United States Sealed Storage Jar Revenue Growth 2019-2024 (\$ Millions)
- Figure 39. Canada Sealed Storage Jar Revenue Growth 2019-2024 (\$ Millions)
- Figure 40. Mexico Sealed Storage Jar Revenue Growth 2019-2024 (\$ Millions)
- Figure 41. Brazil Sealed Storage Jar Revenue Growth 2019-2024 (\$ Millions)
- Figure 42. APAC Sealed Storage Jar Sales Market Share by Region in 2023
- Figure 43. APAC Sealed Storage Jar Revenue Market Share by Regions in 2023
- Figure 44. APAC Sealed Storage Jar Sales Market Share by Type (2019-2024)
- Figure 45. APAC Sealed Storage Jar Sales Market Share by Application (2019-2024)
- Figure 46. China Sealed Storage Jar Revenue Growth 2019-2024 (\$ Millions)
- Figure 47. Japan Sealed Storage Jar Revenue Growth 2019-2024 (\$ Millions)
- Figure 48. South Korea Sealed Storage Jar Revenue Growth 2019-2024 (\$ Millions)
- Figure 49. Southeast Asia Sealed Storage Jar Revenue Growth 2019-2024 (\$ Millions)
- Figure 50. India Sealed Storage Jar Revenue Growth 2019-2024 (\$ Millions)
- Figure 51. Australia Sealed Storage Jar Revenue Growth 2019-2024 (\$ Millions)
- Figure 52. China Taiwan Sealed Storage Jar Revenue Growth 2019-2024 (\$ Millions)
- Figure 53. Europe Sealed Storage Jar Sales Market Share by Country in 2023
- Figure 54. Europe Sealed Storage Jar Revenue Market Share by Country in 2023
- Figure 55. Europe Sealed Storage Jar Sales Market Share by Type (2019-2024)
- Figure 56. Europe Sealed Storage Jar Sales Market Share by Application (2019-2024)
- Figure 57. Germany Sealed Storage Jar Revenue Growth 2019-2024 (\$ Millions)
- Figure 58. France Sealed Storage Jar Revenue Growth 2019-2024 (\$ Millions)
- Figure 59. UK Sealed Storage Jar Revenue Growth 2019-2024 (\$ Millions)
- Figure 60. Italy Sealed Storage Jar Revenue Growth 2019-2024 (\$ Millions)
- Figure 61. Russia Sealed Storage Jar Revenue Growth 2019-2024 (\$ Millions)
- Figure 62. Middle East & Africa Sealed Storage Jar Sales Market Share by Country in 2023
- Figure 63. Middle East & Africa Sealed Storage Jar Revenue Market Share by Country in 2023
- Figure 64. Middle East & Africa Sealed Storage Jar Sales Market Share by Type (2019-2024)
- Figure 65. Middle East & Africa Sealed Storage Jar Sales Market Share by Application (2019-2024)
- Figure 66. Egypt Sealed Storage Jar Revenue Growth 2019-2024 (\$ Millions)
- Figure 67. South Africa Sealed Storage Jar Revenue Growth 2019-2024 (\$ Millions)



- Figure 68. Israel Sealed Storage Jar Revenue Growth 2019-2024 (\$ Millions)
- Figure 69. Turkey Sealed Storage Jar Revenue Growth 2019-2024 (\$ Millions)
- Figure 70. GCC Country Sealed Storage Jar Revenue Growth 2019-2024 (\$ Millions)
- Figure 71. Manufacturing Cost Structure Analysis of Sealed Storage Jar in 2023
- Figure 72. Manufacturing Process Analysis of Sealed Storage Jar
- Figure 73. Industry Chain Structure of Sealed Storage Jar
- Figure 74. Channels of Distribution
- Figure 75. Global Sealed Storage Jar Sales Market Forecast by Region (2025-2030)
- Figure 76. Global Sealed Storage Jar Revenue Market Share Forecast by Region (2025-2030)
- Figure 77. Global Sealed Storage Jar Sales Market Share Forecast by Type (2025-2030)
- Figure 78. Global Sealed Storage Jar Revenue Market Share Forecast by Type (2025-2030)
- Figure 79. Global Sealed Storage Jar Sales Market Share Forecast by Application (2025-2030)
- Figure 80. Global Sealed Storage Jar Revenue Market Share Forecast by Application (2025-2030)



I would like to order

Product name: Global Sealed Storage Jar Market Growth 2024-2030

Product link: https://marketpublishers.com/r/G52DA35BFDF8EN.html

Price: US\$ 3,660.00 (Single User License / Electronic Delivery)

If you want to order Corporate License or Hard Copy, please, contact our Customer

Service:

info@marketpublishers.com

Payment

First name:

To pay by Credit Card (Visa, MasterCard, American Express, PayPal), please, click button on product page https://marketpublishers.com/r/G52DA35BFDF8EN.html

To pay by Wire Transfer, please, fill in your contact details in the form below:

Last name:	
Email:	
Company:	
Address:	
City:	
Zip code:	
Country:	
Tel:	
Fax:	
Your message:	
	**All fields are required
	Custumer signature

Please, note that by ordering from marketpublishers.com you are agreeing to our Terms & Conditions at https://marketpublishers.com/docs/terms.html

To place an order via fax simply print this form, fill in the information below and fax the completed form to +44 20 7900 3970