

# Global Se-enriched Yeast Market Growth 2024-2030

https://marketpublishers.com/r/G090FB69A3BDEN.html

Date: February 2024

Pages: 131

Price: US\$ 3,660.00 (Single User License)

ID: G090FB69A3BDEN

# **Abstracts**

The report requires updating with new data and is sent in 48 hours after order is placed.

According to our LPI (LP Information) latest study, the global Se-enriched Yeast market size was valued at US\$ million in 2023. With growing demand in downstream market, the Se-enriched Yeast is forecast to a readjusted size of US\$ million by 2030 with a CAGR of % during review period.

The research report highlights the growth potential of the global Se-enriched Yeast market. Se-enriched Yeast are expected to show stable growth in the future market. However, product differentiation, reducing costs, and supply chain optimization remain crucial for the widespread adoption of Se-enriched Yeast. Market players need to invest in research and development, forge strategic partnerships, and align their offerings with evolving consumer preferences to capitalize on the immense opportunities presented by the Se-enriched Yeast market.

# **Key Features:**

The report on Se-enriched Yeast market reflects various aspects and provide valuable insights into the industry.

Market Size and Growth: The research report provide an overview of the current size and growth of the Se-enriched Yeast market. It may include historical data, market segmentation by Type (e.g., 1000ppm Type, 2000ppm Type), and regional breakdowns.

Market Drivers and Challenges: The report can identify and analyse the factors driving the growth of the Se-enriched Yeast market, such as government regulations, environmental concerns, technological advancements, and changing consumer preferences. It can also highlight the challenges faced by the industry, including



infrastructure limitations, range anxiety, and high upfront costs.

Competitive Landscape: The research report provides analysis of the competitive landscape within the Se-enriched Yeast market. It includes profiles of key players, their market share, strategies, and product offerings. The report can also highlight emerging players and their potential impact on the market.

Technological Developments: The research report can delve into the latest technological developments in the Se-enriched Yeast industry. This include advancements in Se-enriched Yeast technology, Se-enriched Yeast new entrants, Se-enriched Yeast new investment, and other innovations that are shaping the future of Se-enriched Yeast.

Downstream Procumbent Preference: The report can shed light on customer procumbent behaviour and adoption trends in the Se-enriched Yeast market. It includes factors influencing customer 'purchasing decisions, preferences for Se-enriched Yeast product.

Government Policies and Incentives: The research report analyse the impact of government policies and incentives on the Se-enriched Yeast market. This may include an assessment of regulatory frameworks, subsidies, tax incentives, and other measures aimed at promoting Se-enriched Yeast market. The report also evaluates the effectiveness of these policies in driving market growth.

Environmental Impact and Sustainability: The research report assess the environmental impact and sustainability aspects of the Se-enriched Yeast market.

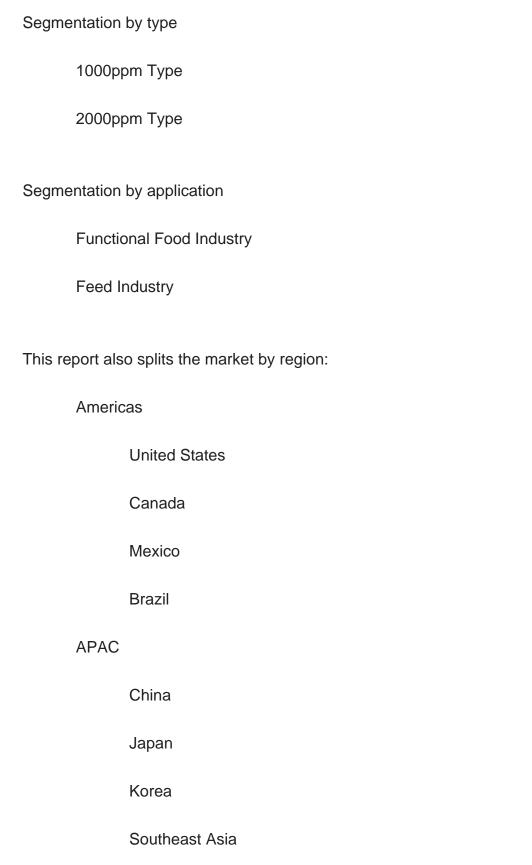
Market Forecasts and Future Outlook: Based on the analysis conducted, the research report provide market forecasts and outlook for the Se-enriched Yeast industry. This includes projections of market size, growth rates, regional trends, and predictions on technological advancements and policy developments.

Recommendations and Opportunities: The report conclude with recommendations for industry stakeholders, policymakers, and investors. It highlights potential opportunities for market players to capitalize on emerging trends, overcome challenges, and contribute to the growth and development of the Se-enriched Yeast market.

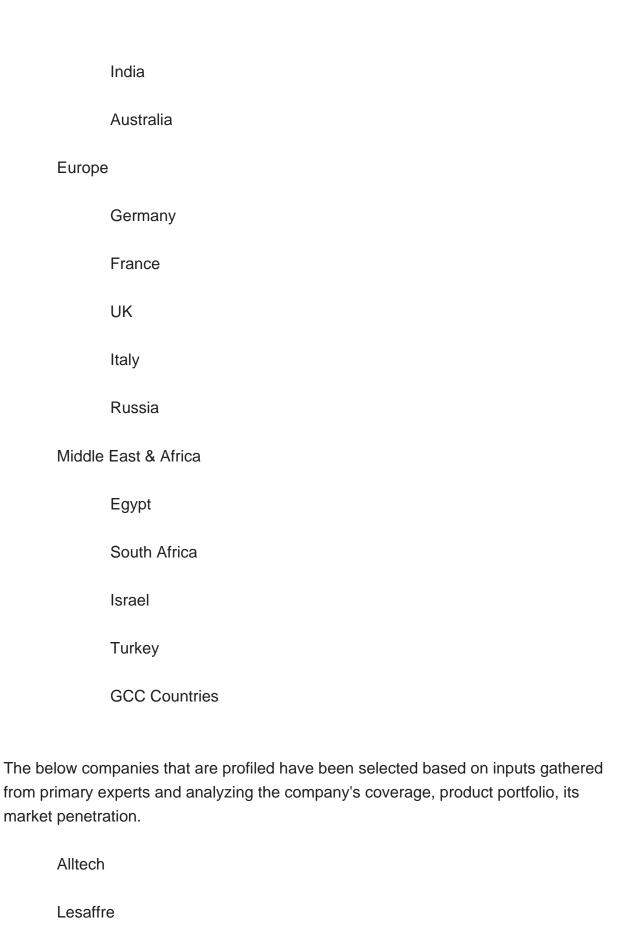
Market Segmentation:



Se-enriched Yeast market is split by Type and by Application. For the period 2019-2030, the growth among segments provides accurate calculations and forecasts for consumption value by Type, and by Application in terms of volume and value.

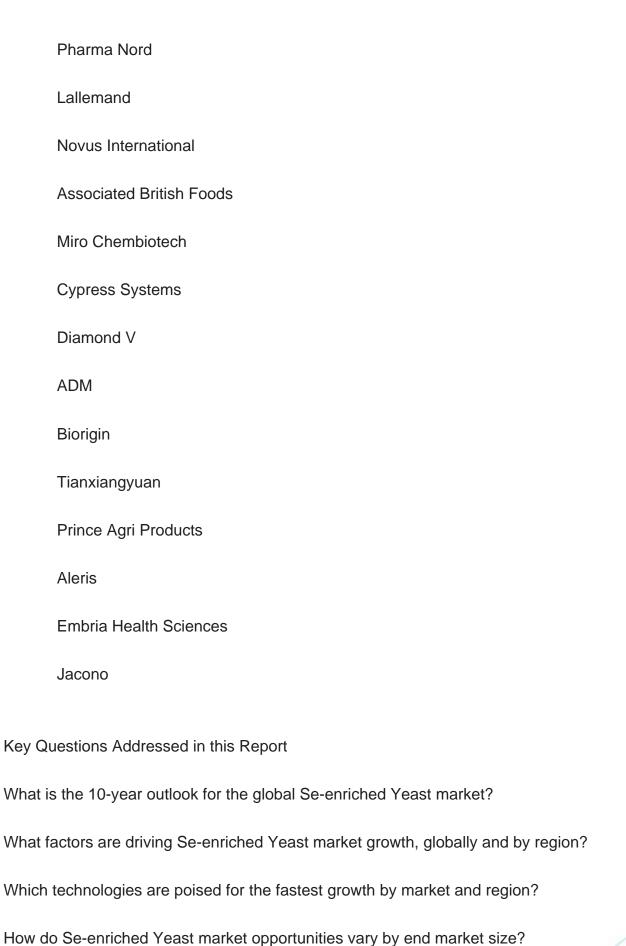






Angel







How does Se-enriched Yeast break out type, application?



# **Contents**

### 1 SCOPE OF THE REPORT

- 1.1 Market Introduction
- 1.2 Years Considered
- 1.3 Research Objectives
- 1.4 Market Research Methodology
- 1.5 Research Process and Data Source
- 1.6 Economic Indicators
- 1.7 Currency Considered
- 1.8 Market Estimation Caveats

#### 2 EXECUTIVE SUMMARY

- 2.1 World Market Overview
  - 2.1.1 Global Se-enriched Yeast Annual Sales 2019-2030
- 2.1.2 World Current & Future Analysis for Se-enriched Yeast by Geographic Region, 2019, 2023 & 2030
- 2.1.3 World Current & Future Analysis for Se-enriched Yeast by Country/Region, 2019, 2023 & 2030
- 2.2 Se-enriched Yeast Segment by Type
  - 2.2.1 1000ppm Type
  - 2.2.2 2000ppm Type
- 2.3 Se-enriched Yeast Sales by Type
  - 2.3.1 Global Se-enriched Yeast Sales Market Share by Type (2019-2024)
  - 2.3.2 Global Se-enriched Yeast Revenue and Market Share by Type (2019-2024)
  - 2.3.3 Global Se-enriched Yeast Sale Price by Type (2019-2024)
- 2.4 Se-enriched Yeast Segment by Application
  - 2.4.1 Functional Food Industry
  - 2.4.2 Feed Industry
- 2.5 Se-enriched Yeast Sales by Application
  - 2.5.1 Global Se-enriched Yeast Sale Market Share by Application (2019-2024)
- 2.5.2 Global Se-enriched Yeast Revenue and Market Share by Application (2019-2024)
  - 2.5.3 Global Se-enriched Yeast Sale Price by Application (2019-2024)

### 3 GLOBAL SE-ENRICHED YEAST BY COMPANY



- 3.1 Global Se-enriched Yeast Breakdown Data by Company
  - 3.1.1 Global Se-enriched Yeast Annual Sales by Company (2019-2024)
  - 3.1.2 Global Se-enriched Yeast Sales Market Share by Company (2019-2024)
- 3.2 Global Se-enriched Yeast Annual Revenue by Company (2019-2024)
  - 3.2.1 Global Se-enriched Yeast Revenue by Company (2019-2024)
  - 3.2.2 Global Se-enriched Yeast Revenue Market Share by Company (2019-2024)
- 3.3 Global Se-enriched Yeast Sale Price by Company
- 3.4 Key Manufacturers Se-enriched Yeast Producing Area Distribution, Sales Area, Product Type
  - 3.4.1 Key Manufacturers Se-enriched Yeast Product Location Distribution
- 3.4.2 Players Se-enriched Yeast Products Offered
- 3.5 Market Concentration Rate Analysis
  - 3.5.1 Competition Landscape Analysis
  - 3.5.2 Concentration Ratio (CR3, CR5 and CR10) & (2019-2024)
- 3.6 New Products and Potential Entrants
- 3.7 Mergers & Acquisitions, Expansion

# 4 WORLD HISTORIC REVIEW FOR SE-ENRICHED YEAST BY GEOGRAPHIC REGION

- 4.1 World Historic Se-enriched Yeast Market Size by Geographic Region (2019-2024)
- 4.1.1 Global Se-enriched Yeast Annual Sales by Geographic Region (2019-2024)
- 4.1.2 Global Se-enriched Yeast Annual Revenue by Geographic Region (2019-2024)
- 4.2 World Historic Se-enriched Yeast Market Size by Country/Region (2019-2024)
- 4.2.1 Global Se-enriched Yeast Annual Sales by Country/Region (2019-2024)
- 4.2.2 Global Se-enriched Yeast Annual Revenue by Country/Region (2019-2024)
- 4.3 Americas Se-enriched Yeast Sales Growth
- 4.4 APAC Se-enriched Yeast Sales Growth
- 4.5 Europe Se-enriched Yeast Sales Growth
- 4.6 Middle East & Africa Se-enriched Yeast Sales Growth

#### **5 AMERICAS**

- 5.1 Americas Se-enriched Yeast Sales by Country
  - 5.1.1 Americas Se-enriched Yeast Sales by Country (2019-2024)
- 5.1.2 Americas Se-enriched Yeast Revenue by Country (2019-2024)
- 5.2 Americas Se-enriched Yeast Sales by Type
- 5.3 Americas Se-enriched Yeast Sales by Application
- 5.4 United States



- 5.5 Canada
- 5.6 Mexico
- 5.7 Brazil

### 6 APAC

- 6.1 APAC Se-enriched Yeast Sales by Region
  - 6.1.1 APAC Se-enriched Yeast Sales by Region (2019-2024)
  - 6.1.2 APAC Se-enriched Yeast Revenue by Region (2019-2024)
- 6.2 APAC Se-enriched Yeast Sales by Type
- 6.3 APAC Se-enriched Yeast Sales by Application
- 6.4 China
- 6.5 Japan
- 6.6 South Korea
- 6.7 Southeast Asia
- 6.8 India
- 6.9 Australia
- 6.10 China Taiwan

### **7 EUROPE**

- 7.1 Europe Se-enriched Yeast by Country
  - 7.1.1 Europe Se-enriched Yeast Sales by Country (2019-2024)
  - 7.1.2 Europe Se-enriched Yeast Revenue by Country (2019-2024)
- 7.2 Europe Se-enriched Yeast Sales by Type
- 7.3 Europe Se-enriched Yeast Sales by Application
- 7.4 Germany
- 7.5 France
- 7.6 UK
- 7.7 Italy
- 7.8 Russia

# **8 MIDDLE EAST & AFRICA**

- 8.1 Middle East & Africa Se-enriched Yeast by Country
  - 8.1.1 Middle East & Africa Se-enriched Yeast Sales by Country (2019-2024)
  - 8.1.2 Middle East & Africa Se-enriched Yeast Revenue by Country (2019-2024)
- 8.2 Middle East & Africa Se-enriched Yeast Sales by Type
- 8.3 Middle East & Africa Se-enriched Yeast Sales by Application



- 8.4 Egypt
- 8.5 South Africa
- 8.6 Israel
- 8.7 Turkey
- 8.8 GCC Countries

# 9 MARKET DRIVERS, CHALLENGES AND TRENDS

- 9.1 Market Drivers & Growth Opportunities
- 9.2 Market Challenges & Risks
- 9.3 Industry Trends

### 10 MANUFACTURING COST STRUCTURE ANALYSIS

- 10.1 Raw Material and Suppliers
- 10.2 Manufacturing Cost Structure Analysis of Se-enriched Yeast
- 10.3 Manufacturing Process Analysis of Se-enriched Yeast
- 10.4 Industry Chain Structure of Se-enriched Yeast

# 11 MARKETING, DISTRIBUTORS AND CUSTOMER

- 11.1 Sales Channel
  - 11.1.1 Direct Channels
  - 11.1.2 Indirect Channels
- 11.2 Se-enriched Yeast Distributors
- 11.3 Se-enriched Yeast Customer

# 12 WORLD FORECAST REVIEW FOR SE-ENRICHED YEAST BY GEOGRAPHIC REGION

- 12.1 Global Se-enriched Yeast Market Size Forecast by Region
- 12.1.1 Global Se-enriched Yeast Forecast by Region (2025-2030)
- 12.1.2 Global Se-enriched Yeast Annual Revenue Forecast by Region (2025-2030)
- 12.2 Americas Forecast by Country
- 12.3 APAC Forecast by Region
- 12.4 Europe Forecast by Country
- 12.5 Middle East & Africa Forecast by Country
- 12.6 Global Se-enriched Yeast Forecast by Type
- 12.7 Global Se-enriched Yeast Forecast by Application



### 13 KEY PLAYERS ANALYSIS

1	2	1	ΛΙ	ltec	٠h
- 1	ıο.		$\neg$ ı	ルマし	, I I

- 13.1.1 Alltech Company Information
- 13.1.2 Alltech Se-enriched Yeast Product Portfolios and Specifications
- 13.1.3 Alltech Se-enriched Yeast Sales, Revenue, Price and Gross Margin (2019-2024)
  - 13.1.4 Alltech Main Business Overview
  - 13.1.5 Alltech Latest Developments

### 13.2 Lesaffre

- 13.2.1 Lesaffre Company Information
- 13.2.2 Lesaffre Se-enriched Yeast Product Portfolios and Specifications
- 13.2.3 Lesaffre Se-enriched Yeast Sales, Revenue, Price and Gross Margin (2019-2024)
  - 13.2.4 Lesaffre Main Business Overview
  - 13.2.5 Lesaffre Latest Developments

# 13.3 Angel

- 13.3.1 Angel Company Information
- 13.3.2 Angel Se-enriched Yeast Product Portfolios and Specifications
- 13.3.3 Angel Se-enriched Yeast Sales, Revenue, Price and Gross Margin (2019-2024)
- 13.3.4 Angel Main Business Overview
- 13.3.5 Angel Latest Developments

### 13.4 Pharma Nord

- 13.4.1 Pharma Nord Company Information
- 13.4.2 Pharma Nord Se-enriched Yeast Product Portfolios and Specifications
- 13.4.3 Pharma Nord Se-enriched Yeast Sales, Revenue, Price and Gross Margin (2019-2024)
- 13.4.4 Pharma Nord Main Business Overview
- 13.4.5 Pharma Nord Latest Developments

## 13.5 Lallemand

- 13.5.1 Lallemand Company Information
- 13.5.2 Lallemand Se-enriched Yeast Product Portfolios and Specifications
- 13.5.3 Lallemand Se-enriched Yeast Sales, Revenue, Price and Gross Margin (2019-2024)
  - 13.5.4 Lallemand Main Business Overview
  - 13.5.5 Lallemand Latest Developments
- 13.6 Novus International
- 13.6.1 Novus International Company Information



- 13.6.2 Novus International Se-enriched Yeast Product Portfolios and Specifications
- 13.6.3 Novus International Se-enriched Yeast Sales, Revenue, Price and Gross Margin (2019-2024)
  - 13.6.4 Novus International Main Business Overview
  - 13.6.5 Novus International Latest Developments
- 13.7 Associated British Foods
  - 13.7.1 Associated British Foods Company Information
- 13.7.2 Associated British Foods Se-enriched Yeast Product Portfolios and Specifications
- 13.7.3 Associated British Foods Se-enriched Yeast Sales, Revenue, Price and Gross Margin (2019-2024)
  - 13.7.4 Associated British Foods Main Business Overview
  - 13.7.5 Associated British Foods Latest Developments
- 13.8 Miro Chembiotech
  - 13.8.1 Miro Chembiotech Company Information
  - 13.8.2 Miro Chembiotech Se-enriched Yeast Product Portfolios and Specifications
- 13.8.3 Miro Chembiotech Se-enriched Yeast Sales, Revenue, Price and Gross Margin (2019-2024)
  - 13.8.4 Miro Chembiotech Main Business Overview
  - 13.8.5 Miro Chembiotech Latest Developments
- 13.9 Cypress Systems
  - 13.9.1 Cypress Systems Company Information
  - 13.9.2 Cypress Systems Se-enriched Yeast Product Portfolios and Specifications
- 13.9.3 Cypress Systems Se-enriched Yeast Sales, Revenue, Price and Gross Margin (2019-2024)
  - 13.9.4 Cypress Systems Main Business Overview
  - 13.9.5 Cypress Systems Latest Developments
- 13.10 Diamond V
  - 13.10.1 Diamond V Company Information
  - 13.10.2 Diamond V Se-enriched Yeast Product Portfolios and Specifications
- 13.10.3 Diamond V Se-enriched Yeast Sales, Revenue, Price and Gross Margin (2019-2024)
  - 13.10.4 Diamond V Main Business Overview
  - 13.10.5 Diamond V Latest Developments
- 13.11 ADM
  - 13.11.1 ADM Company Information
  - 13.11.2 ADM Se-enriched Yeast Product Portfolios and Specifications
- 13.11.3 ADM Se-enriched Yeast Sales, Revenue, Price and Gross Margin (2019-2024)



- 13.11.4 ADM Main Business Overview
- 13.11.5 ADM Latest Developments
- 13.12 Biorigin
  - 13.12.1 Biorigin Company Information
- 13.12.2 Biorigin Se-enriched Yeast Product Portfolios and Specifications
- 13.12.3 Biorigin Se-enriched Yeast Sales, Revenue, Price and Gross Margin (2019-2024)
  - 13.12.4 Biorigin Main Business Overview
  - 13.12.5 Biorigin Latest Developments
- 13.13 Tianxiangyuan
- 13.13.1 Tianxiangyuan Company Information
- 13.13.2 Tianxiangyuan Se-enriched Yeast Product Portfolios and Specifications
- 13.13.3 Tianxiangyuan Se-enriched Yeast Sales, Revenue, Price and Gross Margin (2019-2024)
  - 13.13.4 Tianxiangyuan Main Business Overview
  - 13.13.5 Tianxiangyuan Latest Developments
- 13.14 Prince Agri Products
  - 13.14.1 Prince Agri Products Company Information
  - 13.14.2 Prince Agri Products Se-enriched Yeast Product Portfolios and Specifications
- 13.14.3 Prince Agri Products Se-enriched Yeast Sales, Revenue, Price and Gross Margin (2019-2024)
  - 13.14.4 Prince Agri Products Main Business Overview
  - 13.14.5 Prince Agri Products Latest Developments
- 13.15 Aleris
  - 13.15.1 Aleris Company Information
  - 13.15.2 Aleris Se-enriched Yeast Product Portfolios and Specifications
- 13.15.3 Aleris Se-enriched Yeast Sales, Revenue, Price and Gross Margin (2019-2024)
  - 13.15.4 Aleris Main Business Overview
  - 13.15.5 Aleris Latest Developments
- 13.16 Embria Health Sciences
  - 13.16.1 Embria Health Sciences Company Information
- 13.16.2 Embria Health Sciences Se-enriched Yeast Product Portfolios and Specifications
- 13.16.3 Embria Health Sciences Se-enriched Yeast Sales, Revenue, Price and Gross Margin (2019-2024)
  - 13.16.4 Embria Health Sciences Main Business Overview
  - 13.16.5 Embria Health Sciences Latest Developments
- 13.17 Jacono



- 13.17.1 Jacono Company Information
- 13.17.2 Jacono Se-enriched Yeast Product Portfolios and Specifications
- 13.17.3 Jacono Se-enriched Yeast Sales, Revenue, Price and Gross Margin (2019-2024)
  - 13.17.4 Jacono Main Business Overview
  - 13.17.5 Jacono Latest Developments

# 14 RESEARCH FINDINGS AND CONCLUSION



# **List Of Tables**

### LIST OF TABLES

- Table 1. Se-enriched Yeast Annual Sales CAGR by Geographic Region (2019, 2023 &
- 2030) & (\$ millions)
- Table 2. Se-enriched Yeast Annual Sales CAGR by Country/Region (2019, 2023 &
- 2030) & (\$ millions)
- Table 3. Major Players of 1000ppm Type
- Table 4. Major Players of 2000ppm Type
- Table 5. Global Se-enriched Yeast Sales by Type (2019-2024) & (K MT)
- Table 6. Global Se-enriched Yeast Sales Market Share by Type (2019-2024)
- Table 7. Global Se-enriched Yeast Revenue by Type (2019-2024) & (\$ million)
- Table 8. Global Se-enriched Yeast Revenue Market Share by Type (2019-2024)
- Table 9. Global Se-enriched Yeast Sale Price by Type (2019-2024) & (USD/MT)
- Table 10. Global Se-enriched Yeast Sales by Application (2019-2024) & (K MT)
- Table 11. Global Se-enriched Yeast Sales Market Share by Application (2019-2024)
- Table 12. Global Se-enriched Yeast Revenue by Application (2019-2024)
- Table 13. Global Se-enriched Yeast Revenue Market Share by Application (2019-2024)
- Table 14. Global Se-enriched Yeast Sale Price by Application (2019-2024) & (USD/MT)
- Table 15. Global Se-enriched Yeast Sales by Company (2019-2024) & (K MT)
- Table 16. Global Se-enriched Yeast Sales Market Share by Company (2019-2024)
- Table 17. Global Se-enriched Yeast Revenue by Company (2019-2024) (\$ Millions)
- Table 18. Global Se-enriched Yeast Revenue Market Share by Company (2019-2024)
- Table 19. Global Se-enriched Yeast Sale Price by Company (2019-2024) & (USD/MT)
- Table 20. Key Manufacturers Se-enriched Yeast Producing Area Distribution and Sales Area
- Table 21. Players Se-enriched Yeast Products Offered
- Table 22. Se-enriched Yeast Concentration Ratio (CR3, CR5 and CR10) & (2019-2024)
- Table 23. New Products and Potential Entrants
- Table 24. Mergers & Acquisitions, Expansion
- Table 25. Global Se-enriched Yeast Sales by Geographic Region (2019-2024) & (K MT)
- Table 26. Global Se-enriched Yeast Sales Market Share Geographic Region (2019-2024)
- Table 27. Global Se-enriched Yeast Revenue by Geographic Region (2019-2024) & (\$ millions)
- Table 28. Global Se-enriched Yeast Revenue Market Share by Geographic Region (2019-2024)
- Table 29. Global Se-enriched Yeast Sales by Country/Region (2019-2024) & (K MT)



- Table 30. Global Se-enriched Yeast Sales Market Share by Country/Region (2019-2024)
- Table 31. Global Se-enriched Yeast Revenue by Country/Region (2019-2024) & (\$ millions)
- Table 32. Global Se-enriched Yeast Revenue Market Share by Country/Region (2019-2024)
- Table 33. Americas Se-enriched Yeast Sales by Country (2019-2024) & (K MT)
- Table 34. Americas Se-enriched Yeast Sales Market Share by Country (2019-2024)
- Table 35. Americas Se-enriched Yeast Revenue by Country (2019-2024) & (\$ Millions)
- Table 36. Americas Se-enriched Yeast Revenue Market Share by Country (2019-2024)
- Table 37. Americas Se-enriched Yeast Sales by Type (2019-2024) & (K MT)
- Table 38. Americas Se-enriched Yeast Sales by Application (2019-2024) & (K MT)
- Table 39. APAC Se-enriched Yeast Sales by Region (2019-2024) & (K MT)
- Table 40. APAC Se-enriched Yeast Sales Market Share by Region (2019-2024)
- Table 41. APAC Se-enriched Yeast Revenue by Region (2019-2024) & (\$ Millions)
- Table 42. APAC Se-enriched Yeast Revenue Market Share by Region (2019-2024)
- Table 43. APAC Se-enriched Yeast Sales by Type (2019-2024) & (K MT)
- Table 44. APAC Se-enriched Yeast Sales by Application (2019-2024) & (K MT)
- Table 45. Europe Se-enriched Yeast Sales by Country (2019-2024) & (K MT)
- Table 46. Europe Se-enriched Yeast Sales Market Share by Country (2019-2024)
- Table 47. Europe Se-enriched Yeast Revenue by Country (2019-2024) & (\$ Millions)
- Table 48. Europe Se-enriched Yeast Revenue Market Share by Country (2019-2024)
- Table 49. Europe Se-enriched Yeast Sales by Type (2019-2024) & (K MT)
- Table 50. Europe Se-enriched Yeast Sales by Application (2019-2024) & (K MT)
- Table 51. Middle East & Africa Se-enriched Yeast Sales by Country (2019-2024) & (K MT)
- Table 52. Middle East & Africa Se-enriched Yeast Sales Market Share by Country (2019-2024)
- Table 53. Middle East & Africa Se-enriched Yeast Revenue by Country (2019-2024) & (\$ Millions)
- Table 54. Middle East & Africa Se-enriched Yeast Revenue Market Share by Country (2019-2024)
- Table 55. Middle East & Africa Se-enriched Yeast Sales by Type (2019-2024) & (K MT)
- Table 56. Middle East & Africa Se-enriched Yeast Sales by Application (2019-2024) & (K MT)
- Table 57. Key Market Drivers & Growth Opportunities of Se-enriched Yeast
- Table 58. Key Market Challenges & Risks of Se-enriched Yeast
- Table 59. Key Industry Trends of Se-enriched Yeast
- Table 60. Se-enriched Yeast Raw Material



- Table 61. Key Suppliers of Raw Materials
- Table 62. Se-enriched Yeast Distributors List
- Table 63. Se-enriched Yeast Customer List
- Table 64. Global Se-enriched Yeast Sales Forecast by Region (2025-2030) & (K MT)
- Table 65. Global Se-enriched Yeast Revenue Forecast by Region (2025-2030) & (\$ millions)
- Table 66. Americas Se-enriched Yeast Sales Forecast by Country (2025-2030) & (K MT)
- Table 67. Americas Se-enriched Yeast Revenue Forecast by Country (2025-2030) & (\$ millions)
- Table 68. APAC Se-enriched Yeast Sales Forecast by Region (2025-2030) & (K MT)
- Table 69. APAC Se-enriched Yeast Revenue Forecast by Region (2025-2030) & (\$ millions)
- Table 70. Europe Se-enriched Yeast Sales Forecast by Country (2025-2030) & (K MT)
- Table 71. Europe Se-enriched Yeast Revenue Forecast by Country (2025-2030) & (\$ millions)
- Table 72. Middle East & Africa Se-enriched Yeast Sales Forecast by Country (2025-2030) & (K MT)
- Table 73. Middle East & Africa Se-enriched Yeast Revenue Forecast by Country (2025-2030) & (\$ millions)
- Table 74. Global Se-enriched Yeast Sales Forecast by Type (2025-2030) & (K MT)
- Table 75. Global Se-enriched Yeast Revenue Forecast by Type (2025-2030) & (\$ Millions)
- Table 76. Global Se-enriched Yeast Sales Forecast by Application (2025-2030) & (K MT)
- Table 77. Global Se-enriched Yeast Revenue Forecast by Application (2025-2030) & (\$ Millions)
- Table 78. Alltech Basic Information, Se-enriched Yeast Manufacturing Base, Sales Area and Its Competitors
- Table 79. Alltech Se-enriched Yeast Product Portfolios and Specifications
- Table 80. Alltech Se-enriched Yeast Sales (K MT), Revenue (\$ Million), Price (USD/MT) and Gross Margin (2019-2024)
- Table 81. Alltech Main Business
- Table 82. Alltech Latest Developments
- Table 83. Lesaffre Basic Information, Se-enriched Yeast Manufacturing Base, Sales Area and Its Competitors
- Table 84. Lesaffre Se-enriched Yeast Product Portfolios and Specifications
- Table 85. Lesaffre Se-enriched Yeast Sales (K MT), Revenue (\$ Million), Price (USD/MT) and Gross Margin (2019-2024)



Table 86. Lesaffre Main Business

Table 87. Lesaffre Latest Developments

Table 88. Angel Basic Information, Se-enriched Yeast Manufacturing Base, Sales Area and Its Competitors

Table 89. Angel Se-enriched Yeast Product Portfolios and Specifications

Table 90. Angel Se-enriched Yeast Sales (K MT), Revenue (\$ Million), Price (USD/MT) and Gross Margin (2019-2024)

Table 91. Angel Main Business

Table 92. Angel Latest Developments

Table 93. Pharma Nord Basic Information, Se-enriched Yeast Manufacturing Base,

Sales Area and Its Competitors

Table 94. Pharma Nord Se-enriched Yeast Product Portfolios and Specifications

Table 95. Pharma Nord Se-enriched Yeast Sales (K MT), Revenue (\$ Million), Price

(USD/MT) and Gross Margin (2019-2024)

Table 96. Pharma Nord Main Business

Table 97. Pharma Nord Latest Developments

Table 98. Lallemand Basic Information, Se-enriched Yeast Manufacturing Base, Sales Area and Its Competitors

Table 99. Lallemand Se-enriched Yeast Product Portfolios and Specifications

Table 100. Lallemand Se-enriched Yeast Sales (K MT), Revenue (\$ Million), Price (USD/MT) and Gross Margin (2019-2024)

Table 101. Lallemand Main Business

Table 102. Lallemand Latest Developments

Table 103. Novus International Basic Information, Se-enriched Yeast Manufacturing

Base, Sales Area and Its Competitors

Table 104. Novus International Se-enriched Yeast Product Portfolios and Specifications

Table 105. Novus International Se-enriched Yeast Sales (K MT), Revenue (\$ Million),

Price (USD/MT) and Gross Margin (2019-2024)

Table 106. Novus International Main Business

Table 107. Novus International Latest Developments

Table 108. Associated British Foods Basic Information, Se-enriched Yeast

Manufacturing Base, Sales Area and Its Competitors

Table 109. Associated British Foods Se-enriched Yeast Product Portfolios and Specifications

Table 110. Associated British Foods Se-enriched Yeast Sales (K MT), Revenue (\$

Million), Price (USD/MT) and Gross Margin (2019-2024)

Table 111. Associated British Foods Main Business

Table 112. Associated British Foods Latest Developments

Table 113. Miro Chembiotech Basic Information, Se-enriched Yeast Manufacturing



Base, Sales Area and Its Competitors

Table 114. Miro Chembiotech Se-enriched Yeast Product Portfolios and Specifications

Table 115. Miro Chembiotech Se-enriched Yeast Sales (K MT), Revenue (\$ Million),

Price (USD/MT) and Gross Margin (2019-2024)

Table 116. Miro Chembiotech Main Business

Table 117. Miro Chembiotech Latest Developments

Table 118. Cypress Systems Basic Information, Se-enriched Yeast Manufacturing

Base, Sales Area and Its Competitors

Table 119. Cypress Systems Se-enriched Yeast Product Portfolios and Specifications

Table 120. Cypress Systems Se-enriched Yeast Sales (K MT), Revenue (\$ Million),

Price (USD/MT) and Gross Margin (2019-2024)

Table 121. Cypress Systems Main Business

Table 122. Cypress Systems Latest Developments

Table 123. Diamond V Basic Information, Se-enriched Yeast Manufacturing Base, Sales Area and Its Competitors

Table 124. Diamond V Se-enriched Yeast Product Portfolios and Specifications

Table 125. Diamond V Se-enriched Yeast Sales (K MT), Revenue (\$ Million), Price

(USD/MT) and Gross Margin (2019-2024)

Table 126. Diamond V Main Business

Table 127. Diamond V Latest Developments

Table 128. ADM Basic Information, Se-enriched Yeast Manufacturing Base, Sales Area and Its Competitors

Table 129. ADM Se-enriched Yeast Product Portfolios and Specifications

Table 130. ADM Se-enriched Yeast Sales (K MT), Revenue (\$ Million), Price (USD/MT) and Gross Margin (2019-2024)

Table 131. ADM Main Business

Table 132. ADM Latest Developments

Table 133. Biorigin Basic Information, Se-enriched Yeast Manufacturing Base, Sales Area and Its Competitors

Table 134. Biorigin Se-enriched Yeast Product Portfolios and Specifications

Table 135. Biorigin Se-enriched Yeast Sales (K MT), Revenue (\$ Million), Price

(USD/MT) and Gross Margin (2019-2024)

Table 136. Biorigin Main Business

Table 137. Biorigin Latest Developments

Table 138. Tianxiangyuan Basic Information, Se-enriched Yeast Manufacturing Base,

Sales Area and Its Competitors

Table 139. Tianxiangyuan Se-enriched Yeast Product Portfolios and Specifications

Table 140. Tianxiangyuan Se-enriched Yeast Sales (K MT), Revenue (\$ Million), Price

(USD/MT) and Gross Margin (2019-2024)



Table 141. Tianxiangyuan Main Business

Table 142. Tianxiangyuan Latest Developments

Table 143. Prince Agri Products Basic Information, Se-enriched Yeast Manufacturing

Base, Sales Area and Its Competitors

Table 144. Prince Agri Products Se-enriched Yeast Product Portfolios and Specifications

Table 145. Prince Agri Products Se-enriched Yeast Sales (K MT), Revenue (\$ Million),

Price (USD/MT) and Gross Margin (2019-2024)

Table 146. Prince Agri Products Main Business

Table 147. Prince Agri Products Latest Developments

Table 148. Aleris Basic Information, Se-enriched Yeast Manufacturing Base, Sales Area and Its Competitors

Table 149. Aleris Se-enriched Yeast Product Portfolios and Specifications

Table 150. Aleris Se-enriched Yeast Sales (K MT), Revenue (\$ Million), Price (USD/MT)

and Gross Margin (2019-2024)

Table 151. Aleris Main Business

Table 152. Aleris Latest Developments

Table 153. Embria Health Sciences Basic Information, Se-enriched Yeast

Manufacturing Base, Sales Area and Its Competitors

Table 154. Embria Health Sciences Se-enriched Yeast Product Portfolios and Specifications

Table 155. Embria Health Sciences Se-enriched Yeast Sales (K MT), Revenue (\$

Million), Price (USD/MT) and Gross Margin (2019-2024)

Table 156. Embria Health Sciences Main Business

Table 157. Embria Health Sciences Latest Developments

Table 158. Jacono Basic Information, Se-enriched Yeast Manufacturing Base, Sales Area and Its Competitors

Table 159. Jacono Se-enriched Yeast Product Portfolios and Specifications

Table 160. Jacono Se-enriched Yeast Sales (K MT), Revenue (\$ Million), Price

(USD/MT) and Gross Margin (2019-2024)

Table 161. Jacono Main Business

Table 162. Jacono Latest Developments



# **List Of Figures**

### LIST OF FIGURES

- Figure 1. Picture of Se-enriched Yeast
- Figure 2. Se-enriched Yeast Report Years Considered
- Figure 3. Research Objectives
- Figure 4. Research Methodology
- Figure 5. Research Process and Data Source
- Figure 6. Global Se-enriched Yeast Sales Growth Rate 2019-2030 (K MT)
- Figure 7. Global Se-enriched Yeast Revenue Growth Rate 2019-2030 (\$ Millions)
- Figure 8. Se-enriched Yeast Sales by Region (2019, 2023 & 2030) & (\$ Millions)
- Figure 9. Product Picture of 1000ppm Type
- Figure 10. Product Picture of 2000ppm Type
- Figure 11. Global Se-enriched Yeast Sales Market Share by Type in 2023
- Figure 12. Global Se-enriched Yeast Revenue Market Share by Type (2019-2024)
- Figure 13. Se-enriched Yeast Consumed in Functional Food Industry
- Figure 14. Global Se-enriched Yeast Market: Functional Food Industry (2019-2024) & (K MT)
- Figure 15. Se-enriched Yeast Consumed in Feed Industry
- Figure 16. Global Se-enriched Yeast Market: Feed Industry (2019-2024) & (K MT)
- Figure 17. Global Se-enriched Yeast Sales Market Share by Application (2023)
- Figure 18. Global Se-enriched Yeast Revenue Market Share by Application in 2023
- Figure 19. Se-enriched Yeast Sales Market by Company in 2023 (K MT)
- Figure 20. Global Se-enriched Yeast Sales Market Share by Company in 2023
- Figure 21. Se-enriched Yeast Revenue Market by Company in 2023 (\$ Million)
- Figure 22. Global Se-enriched Yeast Revenue Market Share by Company in 2023
- Figure 23. Global Se-enriched Yeast Sales Market Share by Geographic Region (2019-2024)
- Figure 24. Global Se-enriched Yeast Revenue Market Share by Geographic Region in 2023
- Figure 25. Americas Se-enriched Yeast Sales 2019-2024 (K MT)
- Figure 26. Americas Se-enriched Yeast Revenue 2019-2024 (\$ Millions)
- Figure 27. APAC Se-enriched Yeast Sales 2019-2024 (K MT)
- Figure 28. APAC Se-enriched Yeast Revenue 2019-2024 (\$ Millions)
- Figure 29. Europe Se-enriched Yeast Sales 2019-2024 (K MT)
- Figure 30. Europe Se-enriched Yeast Revenue 2019-2024 (\$ Millions)
- Figure 31. Middle East & Africa Se-enriched Yeast Sales 2019-2024 (K MT)
- Figure 32. Middle East & Africa Se-enriched Yeast Revenue 2019-2024 (\$ Millions)



- Figure 33. Americas Se-enriched Yeast Sales Market Share by Country in 2023
- Figure 34. Americas Se-enriched Yeast Revenue Market Share by Country in 2023
- Figure 35. Americas Se-enriched Yeast Sales Market Share by Type (2019-2024)
- Figure 36. Americas Se-enriched Yeast Sales Market Share by Application (2019-2024)
- Figure 37. United States Se-enriched Yeast Revenue Growth 2019-2024 (\$ Millions)
- Figure 38. Canada Se-enriched Yeast Revenue Growth 2019-2024 (\$ Millions)
- Figure 39. Mexico Se-enriched Yeast Revenue Growth 2019-2024 (\$ Millions)
- Figure 40. Brazil Se-enriched Yeast Revenue Growth 2019-2024 (\$ Millions)
- Figure 41. APAC Se-enriched Yeast Sales Market Share by Region in 2023
- Figure 42. APAC Se-enriched Yeast Revenue Market Share by Regions in 2023
- Figure 43. APAC Se-enriched Yeast Sales Market Share by Type (2019-2024)
- Figure 44. APAC Se-enriched Yeast Sales Market Share by Application (2019-2024)
- Figure 45. China Se-enriched Yeast Revenue Growth 2019-2024 (\$ Millions)
- Figure 46. Japan Se-enriched Yeast Revenue Growth 2019-2024 (\$ Millions)
- Figure 47. South Korea Se-enriched Yeast Revenue Growth 2019-2024 (\$ Millions)
- Figure 48. Southeast Asia Se-enriched Yeast Revenue Growth 2019-2024 (\$ Millions)
- Figure 49. India Se-enriched Yeast Revenue Growth 2019-2024 (\$ Millions)
- Figure 50. Australia Se-enriched Yeast Revenue Growth 2019-2024 (\$ Millions)
- Figure 51. China Taiwan Se-enriched Yeast Revenue Growth 2019-2024 (\$ Millions)
- Figure 52. Europe Se-enriched Yeast Sales Market Share by Country in 2023
- Figure 53. Europe Se-enriched Yeast Revenue Market Share by Country in 2023
- Figure 54. Europe Se-enriched Yeast Sales Market Share by Type (2019-2024)
- Figure 55. Europe Se-enriched Yeast Sales Market Share by Application (2019-2024)
- Figure 56. Germany Se-enriched Yeast Revenue Growth 2019-2024 (\$ Millions)
- Figure 57. France Se-enriched Yeast Revenue Growth 2019-2024 (\$ Millions)
- Figure 58. UK Se-enriched Yeast Revenue Growth 2019-2024 (\$ Millions)
- Figure 59. Italy Se-enriched Yeast Revenue Growth 2019-2024 (\$ Millions)
- Figure 60. Russia Se-enriched Yeast Revenue Growth 2019-2024 (\$ Millions)
- Figure 61. Middle East & Africa Se-enriched Yeast Sales Market Share by Country in 2023
- Figure 62. Middle East & Africa Se-enriched Yeast Revenue Market Share by Country in 2023
- Figure 63. Middle East & Africa Se-enriched Yeast Sales Market Share by Type (2019-2024)
- Figure 64. Middle East & Africa Se-enriched Yeast Sales Market Share by Application (2019-2024)
- Figure 65. Egypt Se-enriched Yeast Revenue Growth 2019-2024 (\$ Millions)
- Figure 66. South Africa Se-enriched Yeast Revenue Growth 2019-2024 (\$ Millions)
- Figure 67. Israel Se-enriched Yeast Revenue Growth 2019-2024 (\$ Millions)



- Figure 68. Turkey Se-enriched Yeast Revenue Growth 2019-2024 (\$ Millions)
- Figure 69. GCC Country Se-enriched Yeast Revenue Growth 2019-2024 (\$ Millions)
- Figure 70. Manufacturing Cost Structure Analysis of Se-enriched Yeast in 2023
- Figure 71. Manufacturing Process Analysis of Se-enriched Yeast
- Figure 72. Industry Chain Structure of Se-enriched Yeast
- Figure 73. Channels of Distribution
- Figure 74. Global Se-enriched Yeast Sales Market Forecast by Region (2025-2030)
- Figure 75. Global Se-enriched Yeast Revenue Market Share Forecast by Region (2025-2030)
- Figure 76. Global Se-enriched Yeast Sales Market Share Forecast by Type (2025-2030)
- Figure 77. Global Se-enriched Yeast Revenue Market Share Forecast by Type (2025-2030)
- Figure 78. Global Se-enriched Yeast Sales Market Share Forecast by Application (2025-2030)
- Figure 79. Global Se-enriched Yeast Revenue Market Share Forecast by Application (2025-2030)



# I would like to order

Product name: Global Se-enriched Yeast Market Growth 2024-2030

Product link: https://marketpublishers.com/r/G090FB69A3BDEN.html

Price: US\$ 3,660.00 (Single User License / Electronic Delivery)

If you want to order Corporate License or Hard Copy, please, contact our Customer

Service:

info@marketpublishers.com

# **Payment**

To pay by Credit Card (Visa, MasterCard, American Express, PayPal), please, click button on product page <a href="https://marketpublishers.com/r/G090FB69A3BDEN.html">https://marketpublishers.com/r/G090FB69A3BDEN.html</a>

To pay by Wire Transfer, please, fill in your contact details in the form below:

First name:			
Last name:			
Email:			
Company:			
Address:			
City:			
Zip code:			
Country:			
Tel:			
Fax:			
Your message:			
	**All fields are required		
	Custumer signature		

Please, note that by ordering from marketpublishers.com you are agreeing to our Terms & Conditions at <a href="https://marketpublishers.com/docs/terms.html">https://marketpublishers.com/docs/terms.html</a>

To place an order via fax simply print this form, fill in the information below and fax the completed form to +44 20 7900 3970