

Global School Bags with Pull Rod Market Growth 2023-2029

https://marketpublishers.com/r/G4DB6DB73CD9EN.html

Date: November 2023

Pages: 139

Price: US\$ 3,660.00 (Single User License)

ID: G4DB6DB73CD9EN

Abstracts

The report requires updating with new data and is sent in 48 hours after order is placed.

According to our LPI (LP Information) latest study, the global School Bags with Pull Rod market size was valued at US\$ million in 2022. With growing demand in downstream market, the School Bags with Pull Rod is forecast to a readjusted size of US\$ million by 2029 with a CAGR of % during review period.

The research report highlights the growth potential of the global School Bags with Pull Rod market. School Bags with Pull Rod are expected to show stable growth in the future market. However, product differentiation, reducing costs, and supply chain optimization remain crucial for the widespread adoption of School Bags with Pull Rod. Market players need to invest in research and development, forge strategic partnerships, and align their offerings with evolving consumer preferences to capitalize on the immense opportunities presented by the School Bags with Pull Rod market.

Key Features:

The report on School Bags with Pull Rod market reflects various aspects and provide valuable insights into the industry.

Market Size and Growth: The research report provide an overview of the current size and growth of the School Bags with Pull Rod market. It may include historical data, market segmentation by Type (e.g., Single Handle, Double Handle), and regional breakdowns.

Market Drivers and Challenges: The report can identify and analyse the factors driving



the growth of the School Bags with Pull Rod market, such as government regulations, environmental concerns, technological advancements, and changing consumer preferences. It can also highlight the challenges faced by the industry, including infrastructure limitations, range anxiety, and high upfront costs.

Competitive Landscape: The research report provides analysis of the competitive landscape within the School Bags with Pull Rod market. It includes profiles of key players, their market share, strategies, and product offerings. The report can also highlight emerging players and their potential impact on the market.

Technological Developments: The research report can delve into the latest technological developments in the School Bags with Pull Rod industry. This include advancements in School Bags with Pull Rod technology, School Bags with Pull Rod new entrants, School Bags with Pull Rod new investment, and other innovations that are shaping the future of School Bags with Pull Rod.

Downstream Procumbent Preference: The report can shed light on customer procumbent behaviour and adoption trends in the School Bags with Pull Rod market. It includes factors influencing customer 'purchasing decisions, preferences for School Bags with Pull Rod product.

Government Policies and Incentives: The research report analyse the impact of government policies and incentives on the School Bags with Pull Rod market. This may include an assessment of regulatory frameworks, subsidies, tax incentives, and other measures aimed at promoting School Bags with Pull Rod market. The report also evaluates the effectiveness of these policies in driving market growth.

Environmental Impact and Sustainability: The research report assess the environmental impact and sustainability aspects of the School Bags with Pull Rod market.

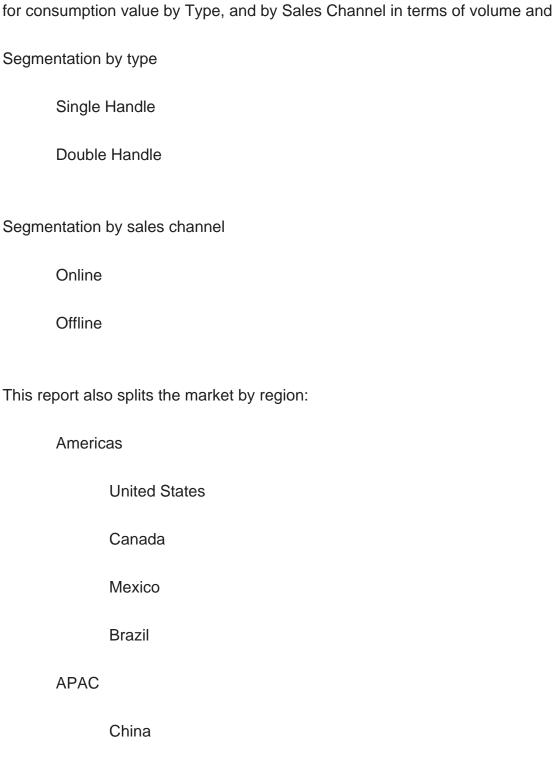
Market Forecasts and Future Outlook: Based on the analysis conducted, the research report provide market forecasts and outlook for the School Bags with Pull Rod industry. This includes projections of market size, growth rates, regional trends, and predictions on technological advancements and policy developments.

Recommendations and Opportunities: The report conclude with recommendations for industry stakeholders, policymakers, and investors. It highlights potential opportunities for market players to capitalize on emerging trends, overcome challenges, and contribute to the growth and development of the School Bags with Pull Rod market.



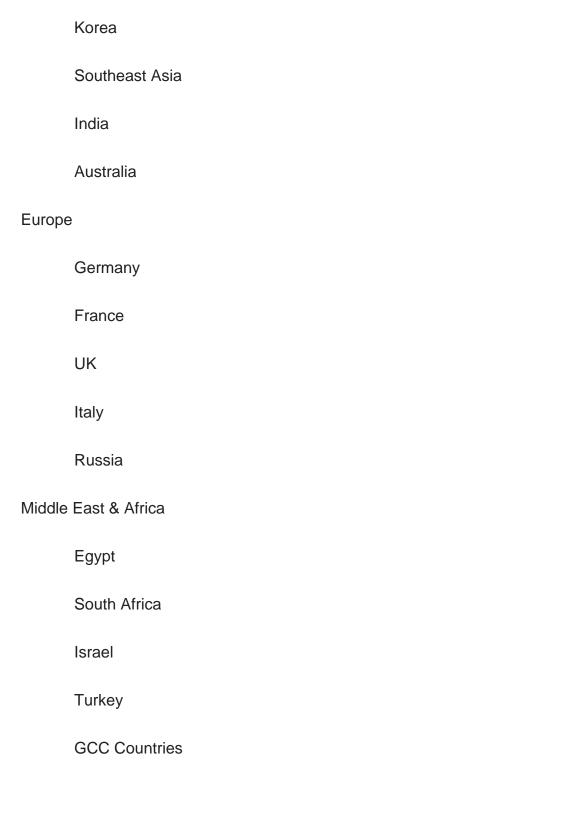
Market Segmentation:

School Bags with Pull Rod market is split by Type and by Sales Channel. For the period 2018-2029, the growth among segments provides accurate calculations and forecasts for consumption value by Type, and by Sales Channel in terms of volume and value.



Japan






The below companies that are profiled have been selected based on inputs gathered from primary experts and analyzing the company's coverage, product portfolio, its market penetration.

Samsonite





Key Questions Addressed in this Report

What is the 10-year outlook for the global School Bags with Pull Rod market?



What factors are driving School Bags with Pull Rod market growth, globally and by region?

Which technologies are poised for the fastest growth by market and region?

How do School Bags with Pull Rod market opportunities vary by end market size?

How does School Bags with Pull Rod break out type, sales channel?



Contents

1 SCOPE OF THE REPORT

- 1.1 Market Introduction
- 1.2 Years Considered
- 1.3 Research Objectives
- 1.4 Market Research Methodology
- 1.5 Research Process and Data Source
- 1.6 Economic Indicators
- 1.7 Currency Considered
- 1.8 Market Estimation Caveats

2 EXECUTIVE SUMMARY

- 2.1 World Market Overview
 - 2.1.1 Global School Bags with Pull Rod Annual Sales 2018-2029
- 2.1.2 World Current & Future Analysis for School Bags with Pull Rod by Geographic Region, 2018, 2022 & 2029
- 2.1.3 World Current & Future Analysis for School Bags with Pull Rod by Country/Region, 2018, 2022 & 2029
- 2.2 School Bags with Pull Rod Segment by Type
 - 2.2.1 Single Handle
 - 2.2.2 Double Handle
- 2.3 School Bags with Pull Rod Sales by Type
 - 2.3.1 Global School Bags with Pull Rod Sales Market Share by Type (2018-2023)
- 2.3.2 Global School Bags with Pull Rod Revenue and Market Share by Type (2018-2023)
- 2.3.3 Global School Bags with Pull Rod Sale Price by Type (2018-2023)
- 2.4 School Bags with Pull Rod Segment by Sales Channel
 - 2.4.1 Online
 - 2.4.2 Offline
- 2.5 School Bags with Pull Rod Sales by Sales Channel
- 2.5.1 Global School Bags with Pull Rod Sale Market Share by Sales Channel (2018-2023)
- 2.5.2 Global School Bags with Pull Rod Revenue and Market Share by Sales Channel (2018-2023)
- 2.5.3 Global School Bags with Pull Rod Sale Price by Sales Channel (2018-2023)



3 GLOBAL SCHOOL BAGS WITH PULL ROD BY COMPANY

- 3.1 Global School Bags with Pull Rod Breakdown Data by Company
 - 3.1.1 Global School Bags with Pull Rod Annual Sales by Company (2018-2023)
 - 3.1.2 Global School Bags with Pull Rod Sales Market Share by Company (2018-2023)
- 3.2 Global School Bags with Pull Rod Annual Revenue by Company (2018-2023)
 - 3.2.1 Global School Bags with Pull Rod Revenue by Company (2018-2023)
- 3.2.2 Global School Bags with Pull Rod Revenue Market Share by Company (2018-2023)
- 3.3 Global School Bags with Pull Rod Sale Price by Company
- 3.4 Key Manufacturers School Bags with Pull Rod Producing Area Distribution, Sales Area, Product Type
 - 3.4.1 Key Manufacturers School Bags with Pull Rod Product Location Distribution
 - 3.4.2 Players School Bags with Pull Rod Products Offered
- 3.5 Market Concentration Rate Analysis
 - 3.5.1 Competition Landscape Analysis
 - 3.5.2 Concentration Ratio (CR3, CR5 and CR10) & (2018-2023)
- 3.6 New Products and Potential Entrants
- 3.7 Mergers & Acquisitions, Expansion

4 WORLD HISTORIC REVIEW FOR SCHOOL BAGS WITH PULL ROD BY GEOGRAPHIC REGION

- 4.1 World Historic School Bags with Pull Rod Market Size by Geographic Region (2018-2023)
- 4.1.1 Global School Bags with Pull Rod Annual Sales by Geographic Region (2018-2023)
- 4.1.2 Global School Bags with Pull Rod Annual Revenue by Geographic Region (2018-2023)
- 4.2 World Historic School Bags with Pull Rod Market Size by Country/Region (2018-2023)
 - 4.2.1 Global School Bags with Pull Rod Annual Sales by Country/Region (2018-2023)
- 4.2.2 Global School Bags with Pull Rod Annual Revenue by Country/Region (2018-2023)
- 4.3 Americas School Bags with Pull Rod Sales Growth
- 4.4 APAC School Bags with Pull Rod Sales Growth
- 4.5 Europe School Bags with Pull Rod Sales Growth
- 4.6 Middle East & Africa School Bags with Pull Rod Sales Growth



5 AMERICAS

- 5.1 Americas School Bags with Pull Rod Sales by Country
 - 5.1.1 Americas School Bags with Pull Rod Sales by Country (2018-2023)
 - 5.1.2 Americas School Bags with Pull Rod Revenue by Country (2018-2023)
- 5.2 Americas School Bags with Pull Rod Sales by Type
- 5.3 Americas School Bags with Pull Rod Sales by Sales Channel
- 5.4 United States
- 5.5 Canada
- 5.6 Mexico
- 5.7 Brazil

6 APAC

- 6.1 APAC School Bags with Pull Rod Sales by Region
 - 6.1.1 APAC School Bags with Pull Rod Sales by Region (2018-2023)
 - 6.1.2 APAC School Bags with Pull Rod Revenue by Region (2018-2023)
- 6.2 APAC School Bags with Pull Rod Sales by Type
- 6.3 APAC School Bags with Pull Rod Sales by Sales Channel
- 6.4 China
- 6.5 Japan
- 6.6 South Korea
- 6.7 Southeast Asia
- 6.8 India
- 6.9 Australia
- 6.10 China Taiwan

7 EUROPE

- 7.1 Europe School Bags with Pull Rod by Country
- 7.1.1 Europe School Bags with Pull Rod Sales by Country (2018-2023)
- 7.1.2 Europe School Bags with Pull Rod Revenue by Country (2018-2023)
- 7.2 Europe School Bags with Pull Rod Sales by Type
- 7.3 Europe School Bags with Pull Rod Sales by Sales Channel
- 7.4 Germany
- 7.5 France
- 7.6 UK
- 7.7 Italy
- 7.8 Russia



8 MIDDLE EAST & AFRICA

- 8.1 Middle East & Africa School Bags with Pull Rod by Country
 - 8.1.1 Middle East & Africa School Bags with Pull Rod Sales by Country (2018-2023)
- 8.1.2 Middle East & Africa School Bags with Pull Rod Revenue by Country (2018-2023)
- 8.2 Middle East & Africa School Bags with Pull Rod Sales by Type
- 8.3 Middle East & Africa School Bags with Pull Rod Sales by Sales Channel
- 8.4 Egypt
- 8.5 South Africa
- 8.6 Israel
- 8.7 Turkey
- 8.8 GCC Countries

9 MARKET DRIVERS, CHALLENGES AND TRENDS

- 9.1 Market Drivers & Growth Opportunities
- 9.2 Market Challenges & Risks
- 9.3 Industry Trends

10 MANUFACTURING COST STRUCTURE ANALYSIS

- 10.1 Raw Material and Suppliers
- 10.2 Manufacturing Cost Structure Analysis of School Bags with Pull Rod
- 10.3 Manufacturing Process Analysis of School Bags with Pull Rod
- 10.4 Industry Chain Structure of School Bags with Pull Rod

11 MARKETING, DISTRIBUTORS AND CUSTOMER

- 11.1 Sales Channel
 - 11.1.1 Direct Channels
 - 11.1.2 Indirect Channels
- 11.2 School Bags with Pull Rod Distributors
- 11.3 School Bags with Pull Rod Customer

12 WORLD FORECAST REVIEW FOR SCHOOL BAGS WITH PULL ROD BY GEOGRAPHIC REGION



- 12.1 Global School Bags with Pull Rod Market Size Forecast by Region
 - 12.1.1 Global School Bags with Pull Rod Forecast by Region (2024-2029)
- 12.1.2 Global School Bags with Pull Rod Annual Revenue Forecast by Region (2024-2029)
- 12.2 Americas Forecast by Country
- 12.3 APAC Forecast by Region
- 12.4 Europe Forecast by Country
- 12.5 Middle East & Africa Forecast by Country
- 12.6 Global School Bags with Pull Rod Forecast by Type
- 12.7 Global School Bags with Pull Rod Forecast by Sales Channel

13 KEY PLAYERS ANALYSIS

- 13.1 Samsonite
 - 13.1.1 Samsonite Company Information
- 13.1.2 Samsonite School Bags with Pull Rod Product Portfolios and Specifications
- 13.1.3 Samsonite School Bags with Pull Rod Sales, Revenue, Price and Gross Margin (2018-2023)
 - 13.1.4 Samsonite Main Business Overview
 - 13.1.5 Samsonite Latest Developments
- 13.2 Delsey
 - 13.2.1 Delsey Company Information
 - 13.2.2 Delsey School Bags with Pull Rod Product Portfolios and Specifications
- 13.2.3 Delsey School Bags with Pull Rod Sales, Revenue, Price and Gross Margin (2018-2023)
 - 13.2.4 Delsey Main Business Overview
 - 13.2.5 Delsey Latest Developments
- 13.3 VF Corporation
 - 13.3.1 VF Corporation Company Information
 - 13.3.2 VF Corporation School Bags with Pull Rod Product Portfolios and Specifications
- 13.3.3 VF Corporation School Bags with Pull Rod Sales, Revenue, Price and Gross Margin (2018-2023)
 - 13.3.4 VF Corporation Main Business Overview
 - 13.3.5 VF Corporation Latest Developments
- 13.4 Victorinox
 - 13.4.1 Victorinox Company Information
 - 13.4.2 Victorinox School Bags with Pull Rod Product Portfolios and Specifications
- 13.4.3 Victorinox School Bags with Pull Rod Sales, Revenue, Price and Gross Margin (2018-2023)



- 13.4.4 Victorinox Main Business Overview
- 13.4.5 Victorinox Latest Developments
- 13.5 Disney
 - 13.5.1 Disney Company Information
 - 13.5.2 Disney School Bags with Pull Rod Product Portfolios and Specifications
- 13.5.3 Disney School Bags with Pull Rod Sales, Revenue, Price and Gross Margin (2018-2023)
 - 13.5.4 Disney Main Business Overview
 - 13.5.5 Disney Latest Developments
- 13.6 Tilami
- 13.6.1 Tilami Company Information
- 13.6.2 Tilami School Bags with Pull Rod Product Portfolios and Specifications
- 13.6.3 Tilami School Bags with Pull Rod Sales, Revenue, Price and Gross Margin (2018-2023)
 - 13.6.4 Tilami Main Business Overview
 - 13.6.5 Tilami Latest Developments
- 13.7 J World
 - 13.7.1 J World Company Information
 - 13.7.2 J World School Bags with Pull Rod Product Portfolios and Specifications
- 13.7.3 J World School Bags with Pull Rod Sales, Revenue, Price and Gross Margin (2018-2023)
 - 13.7.4 J World Main Business Overview
 - 13.7.5 J World Latest Developments
- 13.8 Traveler's Choice
 - 13.8.1 Traveler's Choice Company Information
- 13.8.2 Traveler's Choice School Bags with Pull Rod Product Portfolios and Specifications
- 13.8.3 Traveler's Choice School Bags with Pull Rod Sales, Revenue, Price and Gross Margin (2018-2023)
 - 13.8.4 Traveler's Choice Main Business Overview
 - 13.8.5 Traveler's Choice Latest Developments
- 13.9 Uniker
 - 13.9.1 Uniker Company Information
 - 13.9.2 Uniker School Bags with Pull Rod Product Portfolios and Specifications
- 13.9.3 Uniker School Bags with Pull Rod Sales, Revenue, Price and Gross Margin (2018-2023)
 - 13.9.4 Uniker Main Business Overview
 - 13.9.5 Uniker Latest Developments
- 13.10 Briggs and Riley



- 13.10.1 Briggs and Riley Company Information
- 13.10.2 Briggs and Riley School Bags with Pull Rod Product Portfolios and Specifications
- 13.10.3 Briggs and Riley School Bags with Pull Rod Sales, Revenue, Price and Gross Margin (2018-2023)
 - 13.10.4 Briggs and Riley Main Business Overview
 - 13.10.5 Briggs and Riley Latest Developments
- 13.11 Matein
 - 13.11.1 Matein Company Information
 - 13.11.2 Matein School Bags with Pull Rod Product Portfolios and Specifications
- 13.11.3 Matein School Bags with Pull Rod Sales, Revenue, Price and Gross Margin (2018-2023)
 - 13.11.4 Matein Main Business Overview
 - 13.11.5 Matein Latest Developments
- 13.12 Antler
 - 13.12.1 Antler Company Information
 - 13.12.2 Antler School Bags with Pull Rod Product Portfolios and Specifications
- 13.12.3 Antler School Bags with Pull Rod Sales, Revenue, Price and Gross Margin (2018-2023)
 - 13.12.4 Antler Main Business Overview
 - 13.12.5 Antler Latest Developments
- 13.13 Hideo Wakamatsu
- 13.13.1 Hideo Wakamatsu Company Information
- 13.13.2 Hideo Wakamatsu School Bags with Pull Rod Product Portfolios and Specifications
- 13.13.3 Hideo Wakamatsu School Bags with Pull Rod Sales, Revenue, Price and Gross Margin (2018-2023)
 - 13.13.4 Hideo Wakamatsu Main Business Overview
 - 13.13.5 Hideo Wakamatsu Latest Developments
- 13.14 Olympia International
 - 13.14.1 Olympia International Company Information
- 13.14.2 Olympia International School Bags with Pull Rod Product Portfolios and Specifications
- 13.14.3 Olympia International School Bags with Pull Rod Sales, Revenue, Price and Gross Margin (2018-2023)
 - 13.14.4 Olympia International Main Business Overview
 - 13.14.5 Olympia International Latest Developments
- 13.15 Travelpro
 - 13.15.1 Travelpro Company Information



- 13.15.2 Travelpro School Bags with Pull Rod Product Portfolios and Specifications
- 13.15.3 Travelpro School Bags with Pull Rod Sales, Revenue, Price and Gross Margin (2018-2023)
 - 13.15.4 Travelpro Main Business Overview
 - 13.15.5 Travelpro Latest Developments
- 13.16 Kipling
 - 13.16.1 Kipling Company Information
 - 13.16.2 Kipling School Bags with Pull Rod Product Portfolios and Specifications
- 13.16.3 Kipling School Bags with Pull Rod Sales, Revenue, Price and Gross Margin (2018-2023)
 - 13.16.4 Kipling Main Business Overview
 - 13.16.5 Kipling Latest Developments
- 13.17 MOHCO
 - 13.17.1 MOHCO Company Information
 - 13.17.2 MOHCO School Bags with Pull Rod Product Portfolios and Specifications
- 13.17.3 MOHCO School Bags with Pull Rod Sales, Revenue, Price and Gross Margin (2018-2023)
 - 13.17.4 MOHCO Main Business Overview
 - 13.17.5 MOHCO Latest Developments
- 13.18 High Sierra
 - 13.18.1 High Sierra Company Information
 - 13.18.2 High Sierra School Bags with Pull Rod Product Portfolios and Specifications
- 13.18.3 High Sierra School Bags with Pull Rod Sales, Revenue, Price and Gross Margin (2018-2023)
 - 13.18.4 High Sierra Main Business Overview
 - 13.18.5 High Sierra Latest Developments

14 RESEARCH FINDINGS AND CONCLUSION



List Of Tables

LIST OF TABLES

- Table 1. School Bags with Pull Rod Annual Sales CAGR by Geographic Region (2018, 2022 & 2029) & (\$ millions)
- Table 2. School Bags with Pull Rod Annual Sales CAGR by Country/Region (2018, 2022 & 2029) & (\$ millions)
- Table 3. Major Players of Single Handle
- Table 4. Major Players of Double Handle
- Table 5. Global School Bags with Pull Rod Sales by Type (2018-2023) & (K Units)
- Table 6. Global School Bags with Pull Rod Sales Market Share by Type (2018-2023)
- Table 7. Global School Bags with Pull Rod Revenue by Type (2018-2023) & (\$ million)
- Table 8. Global School Bags with Pull Rod Revenue Market Share by Type (2018-2023)
- Table 9. Global School Bags with Pull Rod Sale Price by Type (2018-2023) & (US\$/Unit)
- Table 10. Global School Bags with Pull Rod Sales by Sales Channel (2018-2023) & (K Units)
- Table 11. Global School Bags with Pull Rod Sales Market Share by Sales Channel (2018-2023)
- Table 12. Global School Bags with Pull Rod Revenue by Sales Channel (2018-2023)
- Table 13. Global School Bags with Pull Rod Revenue Market Share by Sales Channel (2018-2023)
- Table 14. Global School Bags with Pull Rod Sale Price by Sales Channel (2018-2023) & (US\$/Unit)
- Table 15. Global School Bags with Pull Rod Sales by Company (2018-2023) & (K Units)
- Table 16. Global School Bags with Pull Rod Sales Market Share by Company (2018-2023)
- Table 17. Global School Bags with Pull Rod Revenue by Company (2018-2023) (\$ Millions)
- Table 18. Global School Bags with Pull Rod Revenue Market Share by Company (2018-2023)
- Table 19. Global School Bags with Pull Rod Sale Price by Company (2018-2023) & (US\$/Unit)
- Table 20. Key Manufacturers School Bags with Pull Rod Producing Area Distribution and Sales Area
- Table 21. Players School Bags with Pull Rod Products Offered
- Table 22. School Bags with Pull Rod Concentration Ratio (CR3, CR5 and CR10) & (2018-2023)



- Table 23. New Products and Potential Entrants
- Table 24. Mergers & Acquisitions, Expansion
- Table 25. Global School Bags with Pull Rod Sales by Geographic Region (2018-2023) & (K Units)
- Table 26. Global School Bags with Pull Rod Sales Market Share Geographic Region (2018-2023)
- Table 27. Global School Bags with Pull Rod Revenue by Geographic Region (2018-2023) & (\$ millions)
- Table 28. Global School Bags with Pull Rod Revenue Market Share by Geographic Region (2018-2023)
- Table 29. Global School Bags with Pull Rod Sales by Country/Region (2018-2023) & (K Units)
- Table 30. Global School Bags with Pull Rod Sales Market Share by Country/Region (2018-2023)
- Table 31. Global School Bags with Pull Rod Revenue by Country/Region (2018-2023) & (\$ millions)
- Table 32. Global School Bags with Pull Rod Revenue Market Share by Country/Region (2018-2023)
- Table 33. Americas School Bags with Pull Rod Sales by Country (2018-2023) & (K Units)
- Table 34. Americas School Bags with Pull Rod Sales Market Share by Country (2018-2023)
- Table 35. Americas School Bags with Pull Rod Revenue by Country (2018-2023) & (\$ Millions)
- Table 36. Americas School Bags with Pull Rod Revenue Market Share by Country (2018-2023)
- Table 37. Americas School Bags with Pull Rod Sales by Type (2018-2023) & (K Units)
- Table 38. Americas School Bags with Pull Rod Sales by Sales Channel (2018-2023) & (K Units)
- Table 39. APAC School Bags with Pull Rod Sales by Region (2018-2023) & (K Units)
- Table 40. APAC School Bags with Pull Rod Sales Market Share by Region (2018-2023)
- Table 41. APAC School Bags with Pull Rod Revenue by Region (2018-2023) & (\$ Millions)
- Table 42. APAC School Bags with Pull Rod Revenue Market Share by Region (2018-2023)
- Table 43. APAC School Bags with Pull Rod Sales by Type (2018-2023) & (K Units)
- Table 44. APAC School Bags with Pull Rod Sales by Sales Channel (2018-2023) & (K Units)
- Table 45. Europe School Bags with Pull Rod Sales by Country (2018-2023) & (K Units)



- Table 46. Europe School Bags with Pull Rod Sales Market Share by Country (2018-2023)
- Table 47. Europe School Bags with Pull Rod Revenue by Country (2018-2023) & (\$ Millions)
- Table 48. Europe School Bags with Pull Rod Revenue Market Share by Country (2018-2023)
- Table 49. Europe School Bags with Pull Rod Sales by Type (2018-2023) & (K Units)
- Table 50. Europe School Bags with Pull Rod Sales by Sales Channel (2018-2023) & (K Units)
- Table 51. Middle East & Africa School Bags with Pull Rod Sales by Country (2018-2023) & (K Units)
- Table 52. Middle East & Africa School Bags with Pull Rod Sales Market Share by Country (2018-2023)
- Table 53. Middle East & Africa School Bags with Pull Rod Revenue by Country (2018-2023) & (\$ Millions)
- Table 54. Middle East & Africa School Bags with Pull Rod Revenue Market Share by Country (2018-2023)
- Table 55. Middle East & Africa School Bags with Pull Rod Sales by Type (2018-2023) & (K Units)
- Table 56. Middle East & Africa School Bags with Pull Rod Sales by Sales Channel (2018-2023) & (K Units)
- Table 57. Key Market Drivers & Growth Opportunities of School Bags with Pull Rod
- Table 58. Key Market Challenges & Risks of School Bags with Pull Rod
- Table 59. Key Industry Trends of School Bags with Pull Rod
- Table 60. School Bags with Pull Rod Raw Material
- Table 61. Key Suppliers of Raw Materials
- Table 62. School Bags with Pull Rod Distributors List
- Table 63. School Bags with Pull Rod Customer List
- Table 64. Global School Bags with Pull Rod Sales Forecast by Region (2024-2029) & (K Units)
- Table 65. Global School Bags with Pull Rod Revenue Forecast by Region (2024-2029) & (\$ millions)
- Table 66. Americas School Bags with Pull Rod Sales Forecast by Country (2024-2029) & (K Units)
- Table 67. Americas School Bags with Pull Rod Revenue Forecast by Country (2024-2029) & (\$ millions)
- Table 68. APAC School Bags with Pull Rod Sales Forecast by Region (2024-2029) & (K Units)
- Table 69. APAC School Bags with Pull Rod Revenue Forecast by Region (2024-2029)



& (\$ millions)

Table 70. Europe School Bags with Pull Rod Sales Forecast by Country (2024-2029) & (K Units)

Table 71. Europe School Bags with Pull Rod Revenue Forecast by Country (2024-2029) & (\$ millions)

Table 72. Middle East & Africa School Bags with Pull Rod Sales Forecast by Country (2024-2029) & (K Units)

Table 73. Middle East & Africa School Bags with Pull Rod Revenue Forecast by Country (2024-2029) & (\$ millions)

Table 74. Global School Bags with Pull Rod Sales Forecast by Type (2024-2029) & (K Units)

Table 75. Global School Bags with Pull Rod Revenue Forecast by Type (2024-2029) & (\$ Millions)

Table 76. Global School Bags with Pull Rod Sales Forecast by Sales Channel (2024-2029) & (K Units)

Table 77. Global School Bags with Pull Rod Revenue Forecast by Sales Channel (2024-2029) & (\$ Millions)

Table 78. Samsonite Basic Information, School Bags with Pull Rod Manufacturing Base, Sales Area and Its Competitors

Table 79. Samsonite School Bags with Pull Rod Product Portfolios and Specifications

Table 80. Samsonite School Bags with Pull Rod Sales (K Units), Revenue (\$ Million),

Price (US\$/Unit) and Gross Margin (2018-2023)

Table 81. Samsonite Main Business

Table 82. Samsonite Latest Developments

Table 83. Delsey Basic Information, School Bags with Pull Rod Manufacturing Base,

Sales Area and Its Competitors

Table 84. Delsey School Bags with Pull Rod Product Portfolios and Specifications

Table 85. Delsey School Bags with Pull Rod Sales (K Units), Revenue (\$ Million), Price (US\$/Unit) and Gross Margin (2018-2023)

Table 86. Delsey Main Business

Table 87. Delsey Latest Developments

Table 88. VF Corporation Basic Information, School Bags with Pull Rod Manufacturing Base, Sales Area and Its Competitors

Table 89. VF Corporation School Bags with Pull Rod Product Portfolios and Specifications

Table 90. VF Corporation School Bags with Pull Rod Sales (K Units), Revenue (\$ Million), Price (US\$/Unit) and Gross Margin (2018-2023)

Table 91. VF Corporation Main Business

Table 92. VF Corporation Latest Developments



Table 93. Victorinox Basic Information, School Bags with Pull Rod Manufacturing Base, Sales Area and Its Competitors

Table 94. Victorinox School Bags with Pull Rod Product Portfolios and Specifications

Table 95. Victorinox School Bags with Pull Rod Sales (K Units), Revenue (\$ Million),

Price (US\$/Unit) and Gross Margin (2018-2023)

Table 96. Victorinox Main Business

Table 97. Victorinox Latest Developments

Table 98. Disney Basic Information, School Bags with Pull Rod Manufacturing Base,

Sales Area and Its Competitors

Table 99. Disney School Bags with Pull Rod Product Portfolios and Specifications

Table 100. Disney School Bags with Pull Rod Sales (K Units), Revenue (\$ Million),

Price (US\$/Unit) and Gross Margin (2018-2023)

Table 101. Disney Main Business

Table 102. Disney Latest Developments

Table 103. Tilami Basic Information, School Bags with Pull Rod Manufacturing Base,

Sales Area and Its Competitors

Table 104. Tilami School Bags with Pull Rod Product Portfolios and Specifications

Table 105. Tilami School Bags with Pull Rod Sales (K Units), Revenue (\$ Million), Price

(US\$/Unit) and Gross Margin (2018-2023)

Table 106. Tilami Main Business

Table 107. Tilami Latest Developments

Table 108. J World Basic Information, School Bags with Pull Rod Manufacturing Base,

Sales Area and Its Competitors

Table 109. J World School Bags with Pull Rod Product Portfolios and Specifications

Table 110. J World School Bags with Pull Rod Sales (K Units), Revenue (\$ Million),

Price (US\$/Unit) and Gross Margin (2018-2023)

Table 111. J World Main Business

Table 112. J World Latest Developments

Table 113. Traveler's Choice Basic Information, School Bags with Pull Rod

Manufacturing Base, Sales Area and Its Competitors

Table 114. Traveler's Choice School Bags with Pull Rod Product Portfolios and Specifications

Table 115. Traveler's Choice School Bags with Pull Rod Sales (K Units), Revenue (\$

Million), Price (US\$/Unit) and Gross Margin (2018-2023)

Table 116. Traveler's Choice Main Business

Table 117. Traveler's Choice Latest Developments

Table 118. Uniker Basic Information, School Bags with Pull Rod Manufacturing Base,

Sales Area and Its Competitors

Table 119. Uniker School Bags with Pull Rod Product Portfolios and Specifications



Table 120. Uniker School Bags with Pull Rod Sales (K Units), Revenue (\$ Million), Price (US\$/Unit) and Gross Margin (2018-2023)

Table 121. Uniker Main Business

Table 122. Uniker Latest Developments

Table 123. Briggs and Riley Basic Information, School Bags with Pull Rod

Manufacturing Base, Sales Area and Its Competitors

Table 124. Briggs and Riley School Bags with Pull Rod Product Portfolios and Specifications

Table 125. Briggs and Riley School Bags with Pull Rod Sales (K Units), Revenue (\$ Million), Price (US\$/Unit) and Gross Margin (2018-2023)

Table 126. Briggs and Riley Main Business

Table 127. Briggs and Riley Latest Developments

Table 128. Matein Basic Information, School Bags with Pull Rod Manufacturing Base,

Sales Area and Its Competitors

Table 129. Matein School Bags with Pull Rod Product Portfolios and Specifications

Table 130. Matein School Bags with Pull Rod Sales (K Units), Revenue (\$ Million), Price (US\$/Unit) and Gross Margin (2018-2023)

Table 131. Matein Main Business

Table 132. Matein Latest Developments

Table 133. Antler Basic Information, School Bags with Pull Rod Manufacturing Base,

Sales Area and Its Competitors

Table 134. Antler School Bags with Pull Rod Product Portfolios and Specifications

Table 135. Antler School Bags with Pull Rod Sales (K Units), Revenue (\$ Million), Price (US\$/Unit) and Gross Margin (2018-2023)

Table 136. Antler Main Business

Table 137. Antler Latest Developments

Table 138. Hideo Wakamatsu Basic Information, School Bags with Pull Rod

Manufacturing Base, Sales Area and Its Competitors

Table 139. Hideo Wakamatsu School Bags with Pull Rod Product Portfolios and Specifications

Table 140. Hideo Wakamatsu School Bags with Pull Rod Sales (K Units), Revenue (\$ Million), Price (US\$/Unit) and Gross Margin (2018-2023)

Table 141. Hideo Wakamatsu Main Business

Table 142. Hideo Wakamatsu Latest Developments

Table 143. Olympia International Basic Information, School Bags with Pull Rod

Manufacturing Base, Sales Area and Its Competitors

Table 144. Olympia International School Bags with Pull Rod Product Portfolios and Specifications

Table 145. Olympia International School Bags with Pull Rod Sales (K Units), Revenue



(\$ Million), Price (US\$/Unit) and Gross Margin (2018-2023)

Table 146. Olympia International Main Business

Table 147. Olympia International Latest Developments

Table 148. Travelpro Basic Information, School Bags with Pull Rod Manufacturing Base,

Sales Area and Its Competitors

Table 149. Travelpro School Bags with Pull Rod Product Portfolios and Specifications

Table 150. Travelpro School Bags with Pull Rod Sales (K Units), Revenue (\$ Million),

Price (US\$/Unit) and Gross Margin (2018-2023)

Table 151. Travelpro Main Business

Table 152. Travelpro Latest Developments

Table 153. Kipling Basic Information, School Bags with Pull Rod Manufacturing Base,

Sales Area and Its Competitors

Table 154. Kipling School Bags with Pull Rod Product Portfolios and Specifications

Table 155. Kipling School Bags with Pull Rod Sales (K Units), Revenue (\$ Million), Price

(US\$/Unit) and Gross Margin (2018-2023)

Table 156. Kipling Main Business

Table 157. Kipling Latest Developments

Table 158. MOHCO Basic Information, School Bags with Pull Rod Manufacturing Base,

Sales Area and Its Competitors

Table 159. MOHCO School Bags with Pull Rod Product Portfolios and Specifications

Table 160. MOHCO School Bags with Pull Rod Sales (K Units), Revenue (\$ Million),

Price (US\$/Unit) and Gross Margin (2018-2023)

Table 161. MOHCO Main Business

Table 162. MOHCO Latest Developments

Table 163. High Sierra Basic Information, School Bags with Pull Rod Manufacturing

Base, Sales Area and Its Competitors

Table 164. High Sierra School Bags with Pull Rod Product Portfolios and Specifications

Table 165. High Sierra School Bags with Pull Rod Sales (K Units), Revenue (\$ Million),

Price (US\$/Unit) and Gross Margin (2018-2023)

Table 166. High Sierra Main Business

Table 167. High Sierra Latest Developments



List Of Figures

LIST OF FIGURES

- Figure 1. Picture of School Bags with Pull Rod
- Figure 2. School Bags with Pull Rod Report Years Considered
- Figure 3. Research Objectives
- Figure 4. Research Methodology
- Figure 5. Research Process and Data Source
- Figure 6. Global School Bags with Pull Rod Sales Growth Rate 2018-2029 (K Units)
- Figure 7. Global School Bags with Pull Rod Revenue Growth Rate 2018-2029 (\$ Millions)
- Figure 8. School Bags with Pull Rod Sales by Region (2018, 2022 & 2029) & (\$ Millions)
- Figure 9. Product Picture of Single Handle
- Figure 10. Product Picture of Double Handle
- Figure 11. Global School Bags with Pull Rod Sales Market Share by Type in 2022
- Figure 12. Global School Bags with Pull Rod Revenue Market Share by Type (2018-2023)
- Figure 13. School Bags with Pull Rod Consumed in Online
- Figure 14. Global School Bags with Pull Rod Market: Online (2018-2023) & (K Units)
- Figure 15. School Bags with Pull Rod Consumed in Offline
- Figure 16. Global School Bags with Pull Rod Market: Offline (2018-2023) & (K Units)
- Figure 17. Global School Bags with Pull Rod Sales Market Share by Sales Channel (2022)
- Figure 18. Global School Bags with Pull Rod Revenue Market Share by Sales Channel in 2022
- Figure 19. School Bags with Pull Rod Sales Market by Company in 2022 (K Units)
- Figure 20. Global School Bags with Pull Rod Sales Market Share by Company in 2022
- Figure 21. School Bags with Pull Rod Revenue Market by Company in 2022 (\$ Million)
- Figure 22. Global School Bags with Pull Rod Revenue Market Share by Company in 2022
- Figure 23. Global School Bags with Pull Rod Sales Market Share by Geographic Region (2018-2023)
- Figure 24. Global School Bags with Pull Rod Revenue Market Share by Geographic Region in 2022
- Figure 25. Americas School Bags with Pull Rod Sales 2018-2023 (K Units)
- Figure 26. Americas School Bags with Pull Rod Revenue 2018-2023 (\$ Millions)
- Figure 27. APAC School Bags with Pull Rod Sales 2018-2023 (K Units)
- Figure 28. APAC School Bags with Pull Rod Revenue 2018-2023 (\$ Millions)



- Figure 29. Europe School Bags with Pull Rod Sales 2018-2023 (K Units)
- Figure 30. Europe School Bags with Pull Rod Revenue 2018-2023 (\$ Millions)
- Figure 31. Middle East & Africa School Bags with Pull Rod Sales 2018-2023 (K Units)
- Figure 32. Middle East & Africa School Bags with Pull Rod Revenue 2018-2023 (\$ Millions)
- Figure 33. Americas School Bags with Pull Rod Sales Market Share by Country in 2022
- Figure 34. Americas School Bags with Pull Rod Revenue Market Share by Country in 2022
- Figure 35. Americas School Bags with Pull Rod Sales Market Share by Type (2018-2023)
- Figure 36. Americas School Bags with Pull Rod Sales Market Share by Sales Channel (2018-2023)
- Figure 37. United States School Bags with Pull Rod Revenue Growth 2018-2023 (\$ Millions)
- Figure 38. Canada School Bags with Pull Rod Revenue Growth 2018-2023 (\$ Millions)
- Figure 39. Mexico School Bags with Pull Rod Revenue Growth 2018-2023 (\$ Millions)
- Figure 40. Brazil School Bags with Pull Rod Revenue Growth 2018-2023 (\$ Millions)
- Figure 41. APAC School Bags with Pull Rod Sales Market Share by Region in 2022
- Figure 42. APAC School Bags with Pull Rod Revenue Market Share by Regions in 2022
- Figure 43. APAC School Bags with Pull Rod Sales Market Share by Type (2018-2023)
- Figure 44. APAC School Bags with Pull Rod Sales Market Share by Sales Channel (2018-2023)
- Figure 45. China School Bags with Pull Rod Revenue Growth 2018-2023 (\$ Millions)
- Figure 46. Japan School Bags with Pull Rod Revenue Growth 2018-2023 (\$ Millions)
- Figure 47. South Korea School Bags with Pull Rod Revenue Growth 2018-2023 (\$ Millions)
- Figure 48. Southeast Asia School Bags with Pull Rod Revenue Growth 2018-2023 (\$ Millions)
- Figure 49. India School Bags with Pull Rod Revenue Growth 2018-2023 (\$ Millions)
- Figure 50. Australia School Bags with Pull Rod Revenue Growth 2018-2023 (\$ Millions)
- Figure 51. China Taiwan School Bags with Pull Rod Revenue Growth 2018-2023 (\$ Millions)
- Figure 52. Europe School Bags with Pull Rod Sales Market Share by Country in 2022
- Figure 53. Europe School Bags with Pull Rod Revenue Market Share by Country in 2022
- Figure 54. Europe School Bags with Pull Rod Sales Market Share by Type (2018-2023)
- Figure 55. Europe School Bags with Pull Rod Sales Market Share by Sales Channel (2018-2023)
- Figure 56. Germany School Bags with Pull Rod Revenue Growth 2018-2023 (\$ Millions)



- Figure 57. France School Bags with Pull Rod Revenue Growth 2018-2023 (\$ Millions)
- Figure 58. UK School Bags with Pull Rod Revenue Growth 2018-2023 (\$ Millions)
- Figure 59. Italy School Bags with Pull Rod Revenue Growth 2018-2023 (\$ Millions)
- Figure 60. Russia School Bags with Pull Rod Revenue Growth 2018-2023 (\$ Millions)
- Figure 61. Middle East & Africa School Bags with Pull Rod Sales Market Share by Country in 2022
- Figure 62. Middle East & Africa School Bags with Pull Rod Revenue Market Share by Country in 2022
- Figure 63. Middle East & Africa School Bags with Pull Rod Sales Market Share by Type (2018-2023)
- Figure 64. Middle East & Africa School Bags with Pull Rod Sales Market Share by Sales Channel (2018-2023)
- Figure 65. Egypt School Bags with Pull Rod Revenue Growth 2018-2023 (\$ Millions)
- Figure 66. South Africa School Bags with Pull Rod Revenue Growth 2018-2023 (\$ Millions)
- Figure 67. Israel School Bags with Pull Rod Revenue Growth 2018-2023 (\$ Millions)
- Figure 68. Turkey School Bags with Pull Rod Revenue Growth 2018-2023 (\$ Millions)
- Figure 69. GCC Country School Bags with Pull Rod Revenue Growth 2018-2023 (\$ Millions)
- Figure 70. Manufacturing Cost Structure Analysis of School Bags with Pull Rod in 2022
- Figure 71. Manufacturing Process Analysis of School Bags with Pull Rod
- Figure 72. Industry Chain Structure of School Bags with Pull Rod
- Figure 73. Channels of Distribution
- Figure 74. Global School Bags with Pull Rod Sales Market Forecast by Region (2024-2029)
- Figure 75. Global School Bags with Pull Rod Revenue Market Share Forecast by Region (2024-2029)
- Figure 76. Global School Bags with Pull Rod Sales Market Share Forecast by Type (2024-2029)
- Figure 77. Global School Bags with Pull Rod Revenue Market Share Forecast by Type (2024-2029)
- Figure 78. Global School Bags with Pull Rod Sales Market Share Forecast by Sales Channel (2024-2029)
- Figure 79. Global School Bags with Pull Rod Revenue Market Share Forecast by Sales Channel (2024-2029)



I would like to order

Product name: Global School Bags with Pull Rod Market Growth 2023-2029

Product link: https://marketpublishers.com/r/G4DB6DB73CD9EN.html

Price: US\$ 3,660.00 (Single User License / Electronic Delivery)

If you want to order Corporate License or Hard Copy, please, contact our Customer

Service:

info@marketpublishers.com

Payment

To pay by Credit Card (Visa, MasterCard, American Express, PayPal), please, click button on product page https://marketpublishers.com/r/G4DB6DB73CD9EN.html

To pay by Wire Transfer, please, fill in your contact details in the form below:

First name:	
Last name:	
Email:	
Company:	
Address:	
City:	
Zip code:	
Country:	
Tel:	
Fax:	
Your message:	
	**All fields are required
	Custumer signature

Please, note that by ordering from marketpublishers.com you are agreeing to our Terms & Conditions at https://marketpublishers.com/docs/terms.html

To place an order via fax simply print this form, fill in the information below and fax the completed form to +44 20 7900 3970