

Global Rubber Blasting Mat Market Growth 2023-2029

https://marketpublishers.com/r/GADAB291B10FEN.html

Date: August 2023

Pages: 108

Price: US\$ 3,660.00 (Single User License)

ID: GADAB291B10FEN

Abstracts

The report requires updating with new data and is sent in 48 hours after order is placed.

According to our (LP Info Research) latest study, the global Rubber Blasting Mat market size was valued at US\$ million in 2022. With growing demand in downstream market and recovery from influence of COVID-19 and the Russia-Ukraine War, the Rubber Blasting Mat is forecast to a readjusted size of US\$ million by 2029 with a CAGR of % during review period.

The research report highlights the growth potential of the global Rubber Blasting Mat market. With recovery from influence of COVID-19 and the Russia-Ukraine War, Rubber Blasting Mat are expected to show stable growth in the future market. However, product differentiation, reducing costs, and supply chain optimization remain crucial for the widespread adoption of Rubber Blasting Mat. Market players need to invest in research and development, forge strategic partnerships, and align their offerings with evolving consumer preferences to capitalize on the immense opportunities presented by the Rubber Blasting Mat market.

Key Features:

The report on Rubber Blasting Mat market reflects various aspects and provide valuable insights into the industry.

Market Size and Growth: The research report provide an overview of the current size and growth of the Rubber Blasting Mat market. It may include historical data, market segmentation by Type (e.g., Small Size, Large Size), and regional breakdowns.

Market Drivers and Challenges: The report can identify and analyse the factors driving the growth of the Rubber Blasting Mat market, such as government regulations,



environmental concerns, technological advancements, and changing consumer preferences. It can also highlight the challenges faced by the industry, including infrastructure limitations, range anxiety, and high upfront costs.

Competitive Landscape: The research report provides analysis of the competitive landscape within the Rubber Blasting Mat market. It includes profiles of key players, their market share, strategies, and product offerings. The report can also highlight emerging players and their potential impact on the market.

Technological Developments: The research report can delve into the latest technological developments in the Rubber Blasting Mat industry. This include advancements in Rubber Blasting Mat technology, Rubber Blasting Mat new entrants, Rubber Blasting Mat new investment, and other innovations that are shaping the future of Rubber Blasting Mat.

Downstream Procumbent Preference: The report can shed light on customer procumbent behaviour and adoption trends in the Rubber Blasting Mat market. It includes factors influencing customer 'purchasing decisions, preferences for Rubber Blasting Mat product.

Government Policies and Incentives: The research report analyse the impact of government policies and incentives on the Rubber Blasting Mat market. This may include an assessment of regulatory frameworks, subsidies, tax incentives, and other measures aimed at promoting Rubber Blasting Mat market. The report also evaluates the effectiveness of these policies in driving market growth.

Environmental Impact and Sustainability: The research report assess the environmental impact and sustainability aspects of the Rubber Blasting Mat market.

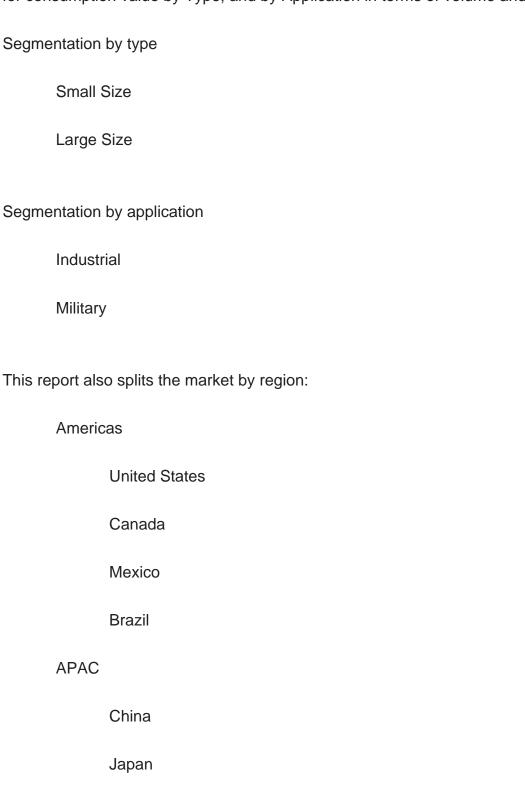
Market Forecasts and Future Outlook: Based on the analysis conducted, the research report provide market forecasts and outlook for the Rubber Blasting Mat industry. This includes projections of market size, growth rates, regional trends, and predictions on technological advancements and policy developments.

Recommendations and Opportunities: The report conclude with recommendations for industry stakeholders, policymakers, and investors. It highlights potential opportunities for market players to capitalize on emerging trends, overcome challenges, and contribute to the growth and development of the Rubber Blasting Mat market.



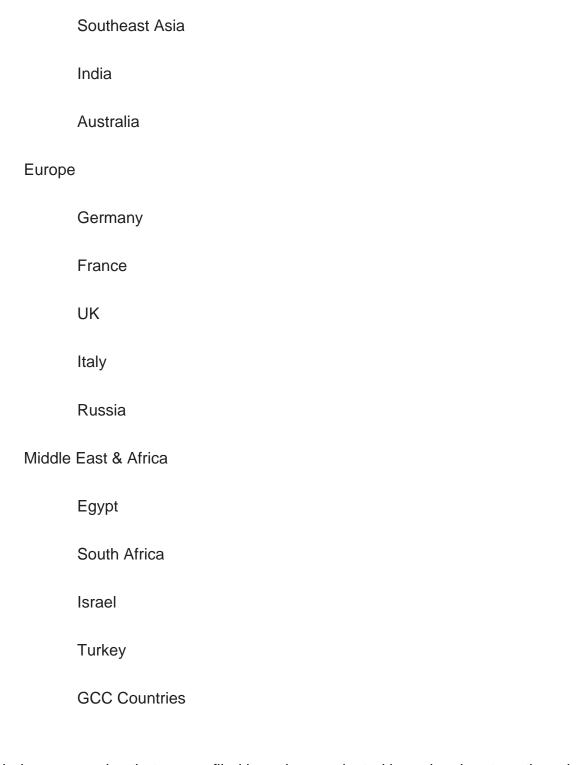
Market Segmentation:

Rubber Blasting Mat market is split by Type and by Application. For the period 2018-2029, the growth among segments provides accurate calculations and forecasts for consumption value by Type, and by Application in terms of volume and value.



Korea



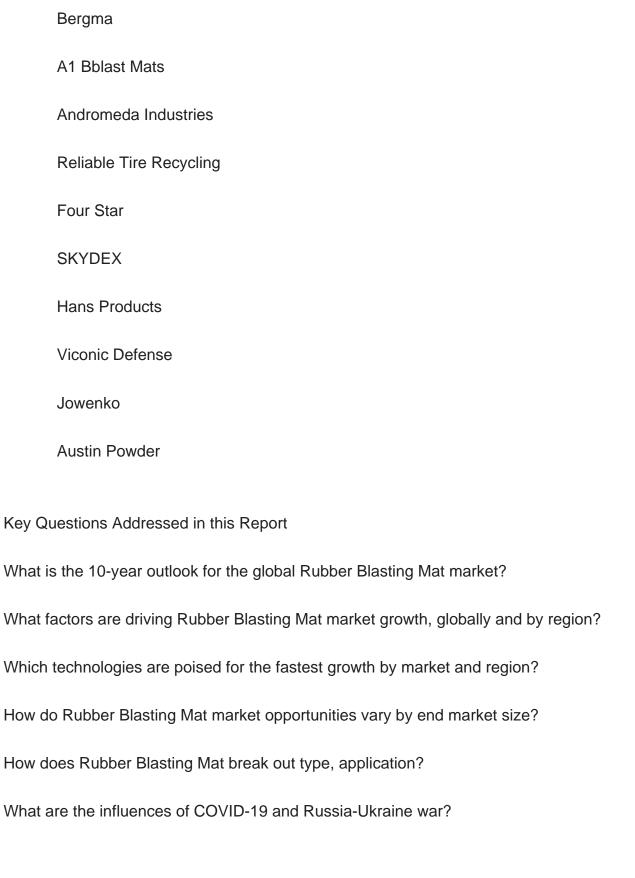


The below companies that are profiled have been selected based on inputs gathered from primary experts and analyzing the company's coverage, product portfolio, its market penetration.

Ideal Blasting Supply

TM International







Contents

1 SCOPE OF THE REPORT

- 1.1 Market Introduction
- 1.2 Years Considered
- 1.3 Research Objectives
- 1.4 Market Research Methodology
- 1.5 Research Process and Data Source
- 1.6 Economic Indicators
- 1.7 Currency Considered
- 1.8 Market Estimation Caveats

2 EXECUTIVE SUMMARY

- 2.1 World Market Overview
- 2.1.1 Global Rubber Blasting Mat Annual Sales 2018-2029
- 2.1.2 World Current & Future Analysis for Rubber Blasting Mat by Geographic Region, 2018, 2022 & 2029
- 2.1.3 World Current & Future Analysis for Rubber Blasting Mat by Country/Region, 2018, 2022 & 2029
- 2.2 Rubber Blasting Mat Segment by Type
 - 2.2.1 Small Size
 - 2.2.2 Large Size
- 2.3 Rubber Blasting Mat Sales by Type
 - 2.3.1 Global Rubber Blasting Mat Sales Market Share by Type (2018-2023)
 - 2.3.2 Global Rubber Blasting Mat Revenue and Market Share by Type (2018-2023)
 - 2.3.3 Global Rubber Blasting Mat Sale Price by Type (2018-2023)
- 2.4 Rubber Blasting Mat Segment by Application
 - 2.4.1 Industrial
 - 2.4.2 Military
- 2.5 Rubber Blasting Mat Sales by Application
 - 2.5.1 Global Rubber Blasting Mat Sale Market Share by Application (2018-2023)
- 2.5.2 Global Rubber Blasting Mat Revenue and Market Share by Application (2018-2023)
 - 2.5.3 Global Rubber Blasting Mat Sale Price by Application (2018-2023)

3 GLOBAL RUBBER BLASTING MAT BY COMPANY



- 3.1 Global Rubber Blasting Mat Breakdown Data by Company
 - 3.1.1 Global Rubber Blasting Mat Annual Sales by Company (2018-2023)
 - 3.1.2 Global Rubber Blasting Mat Sales Market Share by Company (2018-2023)
- 3.2 Global Rubber Blasting Mat Annual Revenue by Company (2018-2023)
- 3.2.1 Global Rubber Blasting Mat Revenue by Company (2018-2023)
- 3.2.2 Global Rubber Blasting Mat Revenue Market Share by Company (2018-2023)
- 3.3 Global Rubber Blasting Mat Sale Price by Company
- 3.4 Key Manufacturers Rubber Blasting Mat Producing Area Distribution, Sales Area, Product Type
 - 3.4.1 Key Manufacturers Rubber Blasting Mat Product Location Distribution
 - 3.4.2 Players Rubber Blasting Mat Products Offered
- 3.5 Market Concentration Rate Analysis
 - 3.5.1 Competition Landscape Analysis
- 3.5.2 Concentration Ratio (CR3, CR5 and CR10) & (2018-2023)
- 3.6 New Products and Potential Entrants
- 3.7 Mergers & Acquisitions, Expansion

4 WORLD HISTORIC REVIEW FOR RUBBER BLASTING MAT BY GEOGRAPHIC REGION

- 4.1 World Historic Rubber Blasting Mat Market Size by Geographic Region (2018-2023)
- 4.1.1 Global Rubber Blasting Mat Annual Sales by Geographic Region (2018-2023)
- 4.1.2 Global Rubber Blasting Mat Annual Revenue by Geographic Region (2018-2023)
- 4.2 World Historic Rubber Blasting Mat Market Size by Country/Region (2018-2023)
 - 4.2.1 Global Rubber Blasting Mat Annual Sales by Country/Region (2018-2023)
 - 4.2.2 Global Rubber Blasting Mat Annual Revenue by Country/Region (2018-2023)
- 4.3 Americas Rubber Blasting Mat Sales Growth
- 4.4 APAC Rubber Blasting Mat Sales Growth
- 4.5 Europe Rubber Blasting Mat Sales Growth
- 4.6 Middle East & Africa Rubber Blasting Mat Sales Growth

5 AMERICAS

- 5.1 Americas Rubber Blasting Mat Sales by Country
 - 5.1.1 Americas Rubber Blasting Mat Sales by Country (2018-2023)
 - 5.1.2 Americas Rubber Blasting Mat Revenue by Country (2018-2023)
- 5.2 Americas Rubber Blasting Mat Sales by Type
- 5.3 Americas Rubber Blasting Mat Sales by Application
- 5.4 United States



- 5.5 Canada
- 5.6 Mexico
- 5.7 Brazil

6 APAC

- 6.1 APAC Rubber Blasting Mat Sales by Region
 - 6.1.1 APAC Rubber Blasting Mat Sales by Region (2018-2023)
 - 6.1.2 APAC Rubber Blasting Mat Revenue by Region (2018-2023)
- 6.2 APAC Rubber Blasting Mat Sales by Type
- 6.3 APAC Rubber Blasting Mat Sales by Application
- 6.4 China
- 6.5 Japan
- 6.6 South Korea
- 6.7 Southeast Asia
- 6.8 India
- 6.9 Australia
- 6.10 China Taiwan

7 EUROPE

- 7.1 Europe Rubber Blasting Mat by Country
- 7.1.1 Europe Rubber Blasting Mat Sales by Country (2018-2023)
- 7.1.2 Europe Rubber Blasting Mat Revenue by Country (2018-2023)
- 7.2 Europe Rubber Blasting Mat Sales by Type
- 7.3 Europe Rubber Blasting Mat Sales by Application
- 7.4 Germany
- 7.5 France
- 7.6 UK
- 7.7 Italy
- 7.8 Russia

8 MIDDLE EAST & AFRICA

- 8.1 Middle East & Africa Rubber Blasting Mat by Country
 - 8.1.1 Middle East & Africa Rubber Blasting Mat Sales by Country (2018-2023)
 - 8.1.2 Middle East & Africa Rubber Blasting Mat Revenue by Country (2018-2023)
- 8.2 Middle East & Africa Rubber Blasting Mat Sales by Type
- 8.3 Middle East & Africa Rubber Blasting Mat Sales by Application



- 8.4 Egypt
- 8.5 South Africa
- 8.6 Israel
- 8.7 Turkey
- 8.8 GCC Countries

9 MARKET DRIVERS, CHALLENGES AND TRENDS

- 9.1 Market Drivers & Growth Opportunities
- 9.2 Market Challenges & Risks
- 9.3 Industry Trends

10 MANUFACTURING COST STRUCTURE ANALYSIS

- 10.1 Raw Material and Suppliers
- 10.2 Manufacturing Cost Structure Analysis of Rubber Blasting Mat
- 10.3 Manufacturing Process Analysis of Rubber Blasting Mat
- 10.4 Industry Chain Structure of Rubber Blasting Mat

11 MARKETING, DISTRIBUTORS AND CUSTOMER

- 11.1 Sales Channel
 - 11.1.1 Direct Channels
- 11.1.2 Indirect Channels
- 11.2 Rubber Blasting Mat Distributors
- 11.3 Rubber Blasting Mat Customer

12 WORLD FORECAST REVIEW FOR RUBBER BLASTING MAT BY GEOGRAPHIC REGION

- 12.1 Global Rubber Blasting Mat Market Size Forecast by Region
- 12.1.1 Global Rubber Blasting Mat Forecast by Region (2024-2029)
- 12.1.2 Global Rubber Blasting Mat Annual Revenue Forecast by Region (2024-2029)
- 12.2 Americas Forecast by Country
- 12.3 APAC Forecast by Region
- 12.4 Europe Forecast by Country
- 12.5 Middle East & Africa Forecast by Country
- 12.6 Global Rubber Blasting Mat Forecast by Type
- 12.7 Global Rubber Blasting Mat Forecast by Application



13 KEY PLAYERS ANALYSIS

- 13.1 Ideal Blasting Supply
 - 13.1.1 Ideal Blasting Supply Company Information
 - 13.1.2 Ideal Blasting Supply Rubber Blasting Mat Product Portfolios and Specifications
- 13.1.3 Ideal Blasting Supply Rubber Blasting Mat Sales, Revenue, Price and Gross Margin (2018-2023)
 - 13.1.4 Ideal Blasting Supply Main Business Overview
 - 13.1.5 Ideal Blasting Supply Latest Developments
- 13.2 TM International
 - 13.2.1 TM International Company Information
 - 13.2.2 TM International Rubber Blasting Mat Product Portfolios and Specifications
- 13.2.3 TM International Rubber Blasting Mat Sales, Revenue, Price and Gross Margin (2018-2023)
 - 13.2.4 TM International Main Business Overview
 - 13.2.5 TM International Latest Developments
- 13.3 Bergma
 - 13.3.1 Bergma Company Information
 - 13.3.2 Bergma Rubber Blasting Mat Product Portfolios and Specifications
- 13.3.3 Bergma Rubber Blasting Mat Sales, Revenue, Price and Gross Margin (2018-2023)
 - 13.3.4 Bergma Main Business Overview
 - 13.3.5 Bergma Latest Developments
- 13.4 A1 Bblast Mats
 - 13.4.1 A1 Bblast Mats Company Information
 - 13.4.2 A1 Bblast Mats Rubber Blasting Mat Product Portfolios and Specifications
- 13.4.3 A1 Bblast Mats Rubber Blasting Mat Sales, Revenue, Price and Gross Margin (2018-2023)
 - 13.4.4 A1 Bblast Mats Main Business Overview
 - 13.4.5 A1 Bblast Mats Latest Developments
- 13.5 Andromeda Industries
 - 13.5.1 Andromeda Industries Company Information
- 13.5.2 Andromeda Industries Rubber Blasting Mat Product Portfolios and Specifications
- 13.5.3 Andromeda Industries Rubber Blasting Mat Sales, Revenue, Price and Gross Margin (2018-2023)
 - 13.5.4 Andromeda Industries Main Business Overview
 - 13.5.5 Andromeda Industries Latest Developments



- 13.6 Reliable Tire Recycling
 - 13.6.1 Reliable Tire Recycling Company Information
- 13.6.2 Reliable Tire Recycling Rubber Blasting Mat Product Portfolios and Specifications
- 13.6.3 Reliable Tire Recycling Rubber Blasting Mat Sales, Revenue, Price and Gross Margin (2018-2023)
 - 13.6.4 Reliable Tire Recycling Main Business Overview
 - 13.6.5 Reliable Tire Recycling Latest Developments
- 13.7 Four Star
 - 13.7.1 Four Star Company Information
 - 13.7.2 Four Star Rubber Blasting Mat Product Portfolios and Specifications
- 13.7.3 Four Star Rubber Blasting Mat Sales, Revenue, Price and Gross Margin (2018-2023)
 - 13.7.4 Four Star Main Business Overview
 - 13.7.5 Four Star Latest Developments
- 13.8 SKYDEX
 - 13.8.1 SKYDEX Company Information
 - 13.8.2 SKYDEX Rubber Blasting Mat Product Portfolios and Specifications
- 13.8.3 SKYDEX Rubber Blasting Mat Sales, Revenue, Price and Gross Margin (2018-2023)
 - 13.8.4 SKYDEX Main Business Overview
 - 13.8.5 SKYDEX Latest Developments
- 13.9 Hans Products
 - 13.9.1 Hans Products Company Information
 - 13.9.2 Hans Products Rubber Blasting Mat Product Portfolios and Specifications
- 13.9.3 Hans Products Rubber Blasting Mat Sales, Revenue, Price and Gross Margin (2018-2023)
 - 13.9.4 Hans Products Main Business Overview
 - 13.9.5 Hans Products Latest Developments
- 13.10 Viconic Defense
 - 13.10.1 Viconic Defense Company Information
 - 13.10.2 Viconic Defense Rubber Blasting Mat Product Portfolios and Specifications
- 13.10.3 Viconic Defense Rubber Blasting Mat Sales, Revenue, Price and Gross Margin (2018-2023)
 - 13.10.4 Viconic Defense Main Business Overview
 - 13.10.5 Viconic Defense Latest Developments
- 13.11 Jowenko
- 13.11.1 Jowenko Company Information
- 13.11.2 Jowenko Rubber Blasting Mat Product Portfolios and Specifications



- 13.11.3 Jowenko Rubber Blasting Mat Sales, Revenue, Price and Gross Margin (2018-2023)
 - 13.11.4 Jowenko Main Business Overview
 - 13.11.5 Jowenko Latest Developments
- 13.12 Austin Powder
 - 13.12.1 Austin Powder Company Information
 - 13.12.2 Austin Powder Rubber Blasting Mat Product Portfolios and Specifications
- 13.12.3 Austin Powder Rubber Blasting Mat Sales, Revenue, Price and Gross Margin (2018-2023)
 - 13.12.4 Austin Powder Main Business Overview
 - 13.12.5 Austin Powder Latest Developments

14 RESEARCH FINDINGS AND CONCLUSION



List Of Tables

LIST OF TABLES

- Table 1. Rubber Blasting Mat Annual Sales CAGR by Geographic Region (2018, 2022
- & 2029) & (\$ millions)
- Table 2. Rubber Blasting Mat Annual Sales CAGR by Country/Region (2018, 2022 &
- 2029) & (\$ millions)
- Table 3. Major Players of Small Size
- Table 4. Major Players of Large Size
- Table 5. Global Rubber Blasting Mat Sales by Type (2018-2023) & (K Units)
- Table 6. Global Rubber Blasting Mat Sales Market Share by Type (2018-2023)
- Table 7. Global Rubber Blasting Mat Revenue by Type (2018-2023) & (\$ million)
- Table 8. Global Rubber Blasting Mat Revenue Market Share by Type (2018-2023)
- Table 9. Global Rubber Blasting Mat Sale Price by Type (2018-2023) & (US\$/Unit)
- Table 10. Global Rubber Blasting Mat Sales by Application (2018-2023) & (K Units)
- Table 11. Global Rubber Blasting Mat Sales Market Share by Application (2018-2023)
- Table 12. Global Rubber Blasting Mat Revenue by Application (2018-2023)
- Table 13. Global Rubber Blasting Mat Revenue Market Share by Application (2018-2023)
- Table 14. Global Rubber Blasting Mat Sale Price by Application (2018-2023) & (US\$/Unit)
- Table 15. Global Rubber Blasting Mat Sales by Company (2018-2023) & (K Units)
- Table 16. Global Rubber Blasting Mat Sales Market Share by Company (2018-2023)
- Table 17. Global Rubber Blasting Mat Revenue by Company (2018-2023) (\$ Millions)
- Table 18. Global Rubber Blasting Mat Revenue Market Share by Company (2018-2023)
- Table 19. Global Rubber Blasting Mat Sale Price by Company (2018-2023) & (US\$/Unit)
- Table 20. Key Manufacturers Rubber Blasting Mat Producing Area Distribution and Sales Area
- Table 21. Players Rubber Blasting Mat Products Offered
- Table 22. Rubber Blasting Mat Concentration Ratio (CR3, CR5 and CR10) & (2018-2023)
- Table 23. New Products and Potential Entrants
- Table 24. Mergers & Acquisitions, Expansion
- Table 25. Global Rubber Blasting Mat Sales by Geographic Region (2018-2023) & (K Units)
- Table 26. Global Rubber Blasting Mat Sales Market Share Geographic Region (2018-2023)



- Table 27. Global Rubber Blasting Mat Revenue by Geographic Region (2018-2023) & (\$ millions)
- Table 28. Global Rubber Blasting Mat Revenue Market Share by Geographic Region (2018-2023)
- Table 29. Global Rubber Blasting Mat Sales by Country/Region (2018-2023) & (K Units)
- Table 30. Global Rubber Blasting Mat Sales Market Share by Country/Region (2018-2023)
- Table 31. Global Rubber Blasting Mat Revenue by Country/Region (2018-2023) & (\$ millions)
- Table 32. Global Rubber Blasting Mat Revenue Market Share by Country/Region (2018-2023)
- Table 33. Americas Rubber Blasting Mat Sales by Country (2018-2023) & (K Units)
- Table 34. Americas Rubber Blasting Mat Sales Market Share by Country (2018-2023)
- Table 35. Americas Rubber Blasting Mat Revenue by Country (2018-2023) & (\$ Millions)
- Table 36. Americas Rubber Blasting Mat Revenue Market Share by Country (2018-2023)
- Table 37. Americas Rubber Blasting Mat Sales by Type (2018-2023) & (K Units)
- Table 38. Americas Rubber Blasting Mat Sales by Application (2018-2023) & (K Units)
- Table 39. APAC Rubber Blasting Mat Sales by Region (2018-2023) & (K Units)
- Table 40. APAC Rubber Blasting Mat Sales Market Share by Region (2018-2023)
- Table 41. APAC Rubber Blasting Mat Revenue by Region (2018-2023) & (\$ Millions)
- Table 42. APAC Rubber Blasting Mat Revenue Market Share by Region (2018-2023)
- Table 43. APAC Rubber Blasting Mat Sales by Type (2018-2023) & (K Units)
- Table 44. APAC Rubber Blasting Mat Sales by Application (2018-2023) & (K Units)
- Table 45. Europe Rubber Blasting Mat Sales by Country (2018-2023) & (K Units)
- Table 46. Europe Rubber Blasting Mat Sales Market Share by Country (2018-2023)
- Table 47. Europe Rubber Blasting Mat Revenue by Country (2018-2023) & (\$ Millions)
- Table 48. Europe Rubber Blasting Mat Revenue Market Share by Country (2018-2023)
- Table 49. Europe Rubber Blasting Mat Sales by Type (2018-2023) & (K Units)
- Table 50. Europe Rubber Blasting Mat Sales by Application (2018-2023) & (K Units)
- Table 51. Middle East & Africa Rubber Blasting Mat Sales by Country (2018-2023) & (K Units)
- Table 52. Middle East & Africa Rubber Blasting Mat Sales Market Share by Country (2018-2023)
- Table 53. Middle East & Africa Rubber Blasting Mat Revenue by Country (2018-2023) & (\$ Millions)
- Table 54. Middle East & Africa Rubber Blasting Mat Revenue Market Share by Country (2018-2023)



- Table 55. Middle East & Africa Rubber Blasting Mat Sales by Type (2018-2023) & (K Units)
- Table 56. Middle East & Africa Rubber Blasting Mat Sales by Application (2018-2023) & (K Units)
- Table 57. Key Market Drivers & Growth Opportunities of Rubber Blasting Mat
- Table 58. Key Market Challenges & Risks of Rubber Blasting Mat
- Table 59. Key Industry Trends of Rubber Blasting Mat
- Table 60. Rubber Blasting Mat Raw Material
- Table 61. Key Suppliers of Raw Materials
- Table 62. Rubber Blasting Mat Distributors List
- Table 63. Rubber Blasting Mat Customer List
- Table 64. Global Rubber Blasting Mat Sales Forecast by Region (2024-2029) & (K Units)
- Table 65. Global Rubber Blasting Mat Revenue Forecast by Region (2024-2029) & (\$ millions)
- Table 66. Americas Rubber Blasting Mat Sales Forecast by Country (2024-2029) & (K Units)
- Table 67. Americas Rubber Blasting Mat Revenue Forecast by Country (2024-2029) & (\$ millions)
- Table 68. APAC Rubber Blasting Mat Sales Forecast by Region (2024-2029) & (K Units)
- Table 69. APAC Rubber Blasting Mat Revenue Forecast by Region (2024-2029) & (\$ millions)
- Table 70. Europe Rubber Blasting Mat Sales Forecast by Country (2024-2029) & (K Units)
- Table 71. Europe Rubber Blasting Mat Revenue Forecast by Country (2024-2029) & (\$ millions)
- Table 72. Middle East & Africa Rubber Blasting Mat Sales Forecast by Country (2024-2029) & (K Units)
- Table 73. Middle East & Africa Rubber Blasting Mat Revenue Forecast by Country (2024-2029) & (\$ millions)
- Table 74. Global Rubber Blasting Mat Sales Forecast by Type (2024-2029) & (K Units)
- Table 75. Global Rubber Blasting Mat Revenue Forecast by Type (2024-2029) & (\$ Millions)
- Table 76. Global Rubber Blasting Mat Sales Forecast by Application (2024-2029) & (K Units)
- Table 77. Global Rubber Blasting Mat Revenue Forecast by Application (2024-2029) & (\$ Millions)
- Table 78. Ideal Blasting Supply Basic Information, Rubber Blasting Mat Manufacturing



Base, Sales Area and Its Competitors

Table 79. Ideal Blasting Supply Rubber Blasting Mat Product Portfolios and Specifications

Table 80. Ideal Blasting Supply Rubber Blasting Mat Sales (K Units), Revenue (\$ Million), Price (US\$/Unit) and Gross Margin (2018-2023)

Table 81. Ideal Blasting Supply Main Business

Table 82. Ideal Blasting Supply Latest Developments

Table 83. TM International Basic Information, Rubber Blasting Mat Manufacturing Base, Sales Area and Its Competitors

Table 84. TM International Rubber Blasting Mat Product Portfolios and Specifications

Table 85. TM International Rubber Blasting Mat Sales (K Units), Revenue (\$ Million),

Price (US\$/Unit) and Gross Margin (2018-2023)

Table 86. TM International Main Business

Table 87. TM International Latest Developments

Table 88. Bergma Basic Information, Rubber Blasting Mat Manufacturing Base, Sales Area and Its Competitors

Table 89. Bergma Rubber Blasting Mat Product Portfolios and Specifications

Table 90. Bergma Rubber Blasting Mat Sales (K Units), Revenue (\$ Million), Price (US\$/Unit) and Gross Margin (2018-2023)

Table 91. Bergma Main Business

Table 92. Bergma Latest Developments

Table 93. A1 Bblast Mats Basic Information, Rubber Blasting Mat Manufacturing Base, Sales Area and Its Competitors

Table 94. A1 Bblast Mats Rubber Blasting Mat Product Portfolios and Specifications

Table 95. A1 Bblast Mats Rubber Blasting Mat Sales (K Units), Revenue (\$ Million),

Price (US\$/Unit) and Gross Margin (2018-2023)

Table 96. A1 Bblast Mats Main Business

Table 97. A1 Bblast Mats Latest Developments

Table 98. Andromeda Industries Basic Information, Rubber Blasting Mat Manufacturing Base, Sales Area and Its Competitors

Table 99. Andromeda Industries Rubber Blasting Mat Product Portfolios and Specifications

Table 100. Andromeda Industries Rubber Blasting Mat Sales (K Units), Revenue (\$ Million), Price (US\$/Unit) and Gross Margin (2018-2023)

Table 101. Andromeda Industries Main Business

Table 102. Andromeda Industries Latest Developments

Table 103. Reliable Tire Recycling Basic Information, Rubber Blasting Mat

Manufacturing Base, Sales Area and Its Competitors

Table 104. Reliable Tire Recycling Rubber Blasting Mat Product Portfolios and



Specifications

Table 105. Reliable Tire Recycling Rubber Blasting Mat Sales (K Units), Revenue (\$

Million), Price (US\$/Unit) and Gross Margin (2018-2023)

Table 106. Reliable Tire Recycling Main Business

Table 107. Reliable Tire Recycling Latest Developments

Table 108. Four Star Basic Information, Rubber Blasting Mat Manufacturing Base,

Sales Area and Its Competitors

Table 109. Four Star Rubber Blasting Mat Product Portfolios and Specifications

Table 110. Four Star Rubber Blasting Mat Sales (K Units), Revenue (\$ Million), Price

(US\$/Unit) and Gross Margin (2018-2023)

Table 111. Four Star Main Business

Table 112. Four Star Latest Developments

Table 113. SKYDEX Basic Information, Rubber Blasting Mat Manufacturing Base, Sales

Area and Its Competitors

Table 114. SKYDEX Rubber Blasting Mat Product Portfolios and Specifications

Table 115. SKYDEX Rubber Blasting Mat Sales (K Units), Revenue (\$ Million), Price

(US\$/Unit) and Gross Margin (2018-2023)

Table 116. SKYDEX Main Business

Table 117. SKYDEX Latest Developments

Table 118. Hans Products Basic Information, Rubber Blasting Mat Manufacturing Base,

Sales Area and Its Competitors

Table 119. Hans Products Rubber Blasting Mat Product Portfolios and Specifications

Table 120. Hans Products Rubber Blasting Mat Sales (K Units), Revenue (\$ Million),

Price (US\$/Unit) and Gross Margin (2018-2023)

Table 121. Hans Products Main Business

Table 122. Hans Products Latest Developments

Table 123. Viconic Defense Basic Information, Rubber Blasting Mat Manufacturing

Base, Sales Area and Its Competitors

Table 124. Viconic Defense Rubber Blasting Mat Product Portfolios and Specifications

Table 125. Viconic Defense Rubber Blasting Mat Sales (K Units), Revenue (\$ Million),

Price (US\$/Unit) and Gross Margin (2018-2023)

Table 126. Viconic Defense Main Business

Table 127. Viconic Defense Latest Developments

Table 128. Jowenko Basic Information, Rubber Blasting Mat Manufacturing Base, Sales

Area and Its Competitors

Table 129. Jowenko Rubber Blasting Mat Product Portfolios and Specifications

Table 130. Jowenko Rubber Blasting Mat Sales (K Units), Revenue (\$ Million), Price

(US\$/Unit) and Gross Margin (2018-2023)

Table 131. Jowenko Main Business



Table 132. Jowenko Latest Developments

Table 133. Austin Powder Basic Information, Rubber Blasting Mat Manufacturing Base,

Sales Area and Its Competitors

Table 134. Austin Powder Rubber Blasting Mat Product Portfolios and Specifications

Table 135. Austin Powder Rubber Blasting Mat Sales (K Units), Revenue (\$ Million),

Price (US\$/Unit) and Gross Margin (2018-2023)

Table 136. Austin Powder Main Business

Table 137. Austin Powder Latest Developments



List Of Figures

LIST OF FIGURES

- Figure 1. Picture of Rubber Blasting Mat
- Figure 2. Rubber Blasting Mat Report Years Considered
- Figure 3. Research Objectives
- Figure 4. Research Methodology
- Figure 5. Research Process and Data Source
- Figure 6. Global Rubber Blasting Mat Sales Growth Rate 2018-2029 (K Units)
- Figure 7. Global Rubber Blasting Mat Revenue Growth Rate 2018-2029 (\$ Millions)
- Figure 8. Rubber Blasting Mat Sales by Region (2018, 2022 & 2029) & (\$ Millions)
- Figure 9. Product Picture of Small Size
- Figure 10. Product Picture of Large Size
- Figure 11. Global Rubber Blasting Mat Sales Market Share by Type in 2022
- Figure 12. Global Rubber Blasting Mat Revenue Market Share by Type (2018-2023)
- Figure 13. Rubber Blasting Mat Consumed in Industrial
- Figure 14. Global Rubber Blasting Mat Market: Industrial (2018-2023) & (K Units)
- Figure 15. Rubber Blasting Mat Consumed in Military
- Figure 16. Global Rubber Blasting Mat Market: Military (2018-2023) & (K Units)
- Figure 17. Global Rubber Blasting Mat Sales Market Share by Application (2022)
- Figure 18. Global Rubber Blasting Mat Revenue Market Share by Application in 2022
- Figure 19. Rubber Blasting Mat Sales Market by Company in 2022 (K Units)
- Figure 20. Global Rubber Blasting Mat Sales Market Share by Company in 2022
- Figure 21. Rubber Blasting Mat Revenue Market by Company in 2022 (\$ Million)
- Figure 22. Global Rubber Blasting Mat Revenue Market Share by Company in 2022.
- Figure 23. Global Rubber Blasting Mat Sales Market Share by Geographic Region (2018-2023)
- Figure 24. Global Rubber Blasting Mat Revenue Market Share by Geographic Region in 2022
- Figure 25. Americas Rubber Blasting Mat Sales 2018-2023 (K Units)
- Figure 26. Americas Rubber Blasting Mat Revenue 2018-2023 (\$ Millions)
- Figure 27. APAC Rubber Blasting Mat Sales 2018-2023 (K Units)
- Figure 28. APAC Rubber Blasting Mat Revenue 2018-2023 (\$ Millions)
- Figure 29. Europe Rubber Blasting Mat Sales 2018-2023 (K Units)
- Figure 30. Europe Rubber Blasting Mat Revenue 2018-2023 (\$ Millions)
- Figure 31. Middle East & Africa Rubber Blasting Mat Sales 2018-2023 (K Units)
- Figure 32. Middle East & Africa Rubber Blasting Mat Revenue 2018-2023 (\$ Millions)
- Figure 33. Americas Rubber Blasting Mat Sales Market Share by Country in 2022



- Figure 34. Americas Rubber Blasting Mat Revenue Market Share by Country in 2022
- Figure 35. Americas Rubber Blasting Mat Sales Market Share by Type (2018-2023)
- Figure 36. Americas Rubber Blasting Mat Sales Market Share by Application (2018-2023)
- Figure 37. United States Rubber Blasting Mat Revenue Growth 2018-2023 (\$ Millions)
- Figure 38. Canada Rubber Blasting Mat Revenue Growth 2018-2023 (\$ Millions)
- Figure 39. Mexico Rubber Blasting Mat Revenue Growth 2018-2023 (\$ Millions)
- Figure 40. Brazil Rubber Blasting Mat Revenue Growth 2018-2023 (\$ Millions)
- Figure 41. APAC Rubber Blasting Mat Sales Market Share by Region in 2022
- Figure 42. APAC Rubber Blasting Mat Revenue Market Share by Regions in 2022
- Figure 43. APAC Rubber Blasting Mat Sales Market Share by Type (2018-2023)
- Figure 44. APAC Rubber Blasting Mat Sales Market Share by Application (2018-2023)
- Figure 45. China Rubber Blasting Mat Revenue Growth 2018-2023 (\$ Millions)
- Figure 46. Japan Rubber Blasting Mat Revenue Growth 2018-2023 (\$ Millions)
- Figure 47. South Korea Rubber Blasting Mat Revenue Growth 2018-2023 (\$ Millions)
- Figure 48. Southeast Asia Rubber Blasting Mat Revenue Growth 2018-2023 (\$ Millions)
- Figure 49. India Rubber Blasting Mat Revenue Growth 2018-2023 (\$ Millions)
- Figure 50. Australia Rubber Blasting Mat Revenue Growth 2018-2023 (\$ Millions)
- Figure 51. China Taiwan Rubber Blasting Mat Revenue Growth 2018-2023 (\$ Millions)
- Figure 52. Europe Rubber Blasting Mat Sales Market Share by Country in 2022
- Figure 53. Europe Rubber Blasting Mat Revenue Market Share by Country in 2022.
- Figure 54. Europe Rubber Blasting Mat Sales Market Share by Type (2018-2023)
- Figure 55. Europe Rubber Blasting Mat Sales Market Share by Application (2018-2023)
- Figure 56. Germany Rubber Blasting Mat Revenue Growth 2018-2023 (\$ Millions)
- Figure 57. France Rubber Blasting Mat Revenue Growth 2018-2023 (\$ Millions)
- Figure 58. UK Rubber Blasting Mat Revenue Growth 2018-2023 (\$ Millions)
- Figure 59. Italy Rubber Blasting Mat Revenue Growth 2018-2023 (\$ Millions)
- Figure 60. Russia Rubber Blasting Mat Revenue Growth 2018-2023 (\$ Millions)
- Figure 61. Middle East & Africa Rubber Blasting Mat Sales Market Share by Country in 2022
- Figure 62. Middle East & Africa Rubber Blasting Mat Revenue Market Share by Country in 2022
- Figure 63. Middle East & Africa Rubber Blasting Mat Sales Market Share by Type (2018-2023)
- Figure 64. Middle East & Africa Rubber Blasting Mat Sales Market Share by Application (2018-2023)
- Figure 65. Egypt Rubber Blasting Mat Revenue Growth 2018-2023 (\$ Millions)
- Figure 66. South Africa Rubber Blasting Mat Revenue Growth 2018-2023 (\$ Millions)
- Figure 67. Israel Rubber Blasting Mat Revenue Growth 2018-2023 (\$ Millions)



- Figure 68. Turkey Rubber Blasting Mat Revenue Growth 2018-2023 (\$ Millions)
- Figure 69. GCC Country Rubber Blasting Mat Revenue Growth 2018-2023 (\$ Millions)
- Figure 70. Manufacturing Cost Structure Analysis of Rubber Blasting Mat in 2022
- Figure 71. Manufacturing Process Analysis of Rubber Blasting Mat
- Figure 72. Industry Chain Structure of Rubber Blasting Mat
- Figure 73. Channels of Distribution
- Figure 74. Global Rubber Blasting Mat Sales Market Forecast by Region (2024-2029)
- Figure 75. Global Rubber Blasting Mat Revenue Market Share Forecast by Region (2024-2029)
- Figure 76. Global Rubber Blasting Mat Sales Market Share Forecast by Type (2024-2029)
- Figure 77. Global Rubber Blasting Mat Revenue Market Share Forecast by Type (2024-2029)
- Figure 78. Global Rubber Blasting Mat Sales Market Share Forecast by Application (2024-2029)
- Figure 79. Global Rubber Blasting Mat Revenue Market Share Forecast by Application (2024-2029)



I would like to order

Product name: Global Rubber Blasting Mat Market Growth 2023-2029
Product link: https://marketpublishers.com/r/GADAB291B10FEN.html

Price: US\$ 3,660.00 (Single User License / Electronic Delivery)

If you want to order Corporate License or Hard Copy, please, contact our Customer

Service:

info@marketpublishers.com

Payment

First name: Last name:

To pay by Credit Card (Visa, MasterCard, American Express, PayPal), please, click button on product page https://marketpublishers.com/r/GADAB291B10FEN.html

To pay by Wire Transfer, please, fill in your contact details in the form below:

| Emaii: | |
|---------------|---------------------------|
| Company: | |
| Address: | |
| City: | |
| Zip code: | |
| Country: | |
| Tel: | |
| Fax: | |
| Your message: | |
| | |
| | |
| | |
| | **All fields are required |
| | Custumer signature |
| | |
| | |

Please, note that by ordering from marketpublishers.com you are agreeing to our Terms & Conditions at https://marketpublishers.com/docs/terms.html

To place an order via fax simply print this form, fill in the information below and fax the completed form to +44 20 7900 3970