

Global RTMP Encoder Market Growth 2023-2029

https://marketpublishers.com/r/G5F9B4A70308EN.html

Date: December 2023

Pages: 99

Price: US\$ 3,660.00 (Single User License)

ID: G5F9B4A70308EN

Abstracts

The report requires updating with new data and is sent in 48 hours after order is placed.

According to our LPI (LP Information) latest study, the global RTMP Encoder market size was valued at US\$ million in 2022. With growing demand in downstream market, the RTMP Encoder is forecast to a readjusted size of US\$ million by 2029 with a CAGR of % during review period.

The research report highlights the growth potential of the global RTMP Encoder market. RTMP Encoder are expected to show stable growth in the future market. However, product differentiation, reducing costs, and supply chain optimization remain crucial for the widespread adoption of RTMP Encoder. Market players need to invest in research and development, forge strategic partnerships, and align their offerings with evolving consumer preferences to capitalize on the immense opportunities presented by the RTMP Encoder market.

Real-Time Messaging Protocol (RTMP) encoder is hardware or software used to encode and transmit live or on-demand audio or video content for streaming over the internet. It converts audio and video signals into RTMP for delivery to online streaming platforms

Key Features:

The report on RTMP Encoder market reflects various aspects and provide valuable insights into the industry.

Market Size and Growth: The research report provide an overview of the current size and growth of the RTMP Encoder market. It may include historical data, market segmentation by Type (e.g., H.265, H.264), and regional breakdowns.



Market Drivers and Challenges: The report can identify and analyse the factors driving the growth of the RTMP Encoder market, such as government regulations, environmental concerns, technological advancements, and changing consumer preferences. It can also highlight the challenges faced by the industry, including infrastructure limitations, range anxiety, and high upfront costs.

Competitive Landscape: The research report provides analysis of the competitive landscape within the RTMP Encoder market. It includes profiles of key players, their market share, strategies, and product offerings. The report can also highlight emerging players and their potential impact on the market.

Technological Developments: The research report can delve into the latest technological developments in the RTMP Encoder industry. This include advancements in RTMP Encoder technology, RTMP Encoder new entrants, RTMP Encoder new investment, and other innovations that are shaping the future of RTMP Encoder.

Downstream Procumbent Preference: The report can shed light on customer procumbent behaviour and adoption trends in the RTMP Encoder market. It includes factors influencing customer 'purchasing decisions, preferences for RTMP Encoder product.

Government Policies and Incentives: The research report analyse the impact of government policies and incentives on the RTMP Encoder market. This may include an assessment of regulatory frameworks, subsidies, tax incentives, and other measures aimed at promoting RTMP Encoder market. The report also evaluates the effectiveness of these policies in driving market growth.

Environmental Impact and Sustainability: The research report assess the environmental impact and sustainability aspects of the RTMP Encoder market.

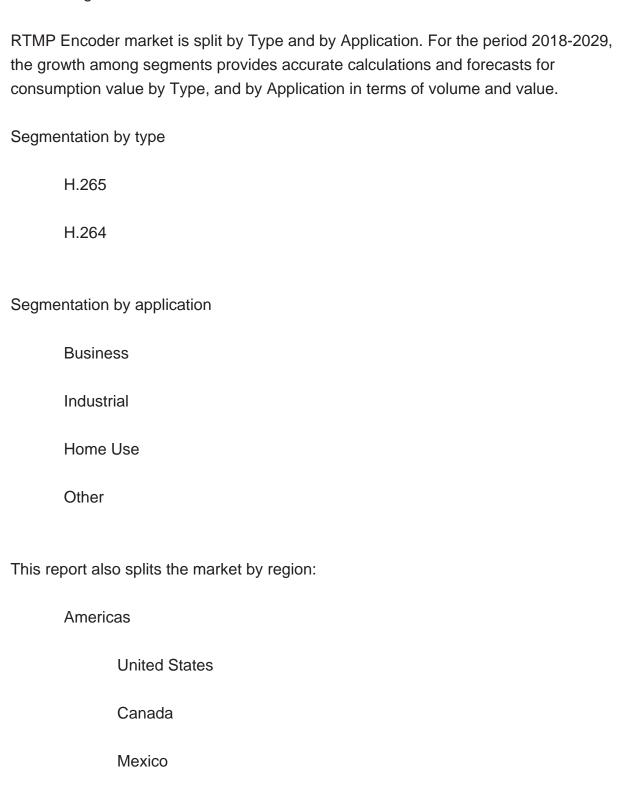
Market Forecasts and Future Outlook: Based on the analysis conducted, the research report provide market forecasts and outlook for the RTMP Encoder industry. This includes projections of market size, growth rates, regional trends, and predictions on technological advancements and policy developments.

Recommendations and Opportunities: The report conclude with recommendations for industry stakeholders, policymakers, and investors. It highlights potential opportunities for market players to capitalize on emerging trends, overcome challenges, and



contribute to the growth and development of the RTMP Encoder market.

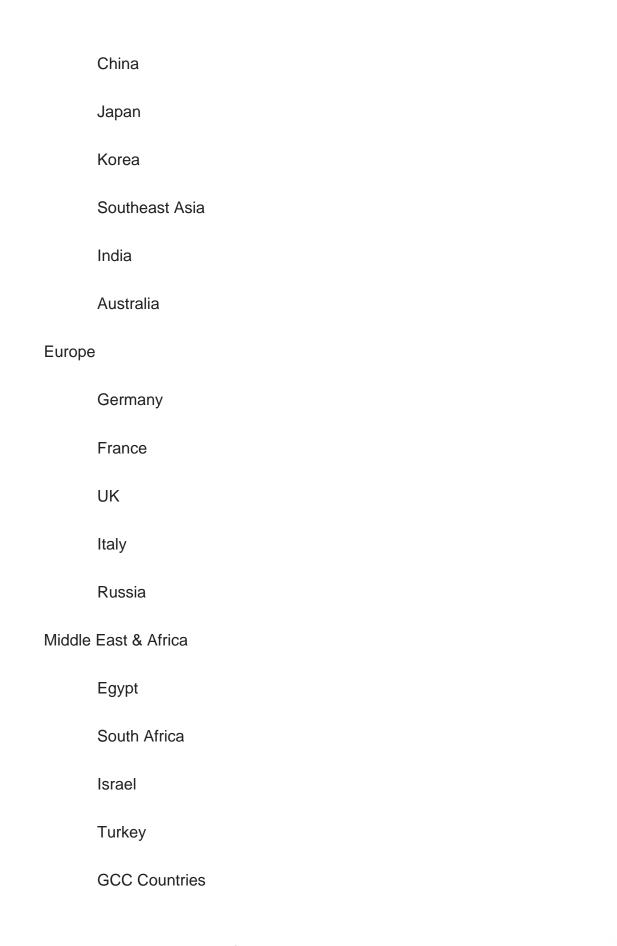
Market Segmentation:



APAC

Brazil






The below companies that are profiled have been selected based on inputs gathered



from primary experts and analyzing the company's coverage, product portfolio, its market penetration.



Which technologies are poised for the fastest growth by market and region?

How does RTMP Encoder break out type, application?



Contents

1 SCOPE OF THE REPORT

- 1.1 Market Introduction
- 1.2 Years Considered
- 1.3 Research Objectives
- 1.4 Market Research Methodology
- 1.5 Research Process and Data Source
- 1.6 Economic Indicators
- 1.7 Currency Considered
- 1.8 Market Estimation Caveats

2 EXECUTIVE SUMMARY

- 2.1 World Market Overview
 - 2.1.1 Global RTMP Encoder Annual Sales 2018-2029
- 2.1.2 World Current & Future Analysis for RTMP Encoder by Geographic Region, 2018, 2022 & 2029
- 2.1.3 World Current & Future Analysis for RTMP Encoder by Country/Region, 2018, 2022 & 2029
- 2.2 RTMP Encoder Segment by Type
 - 2.2.1 H.265
 - 2.2.2 H.264
- 2.3 RTMP Encoder Sales by Type
- 2.3.1 Global RTMP Encoder Sales Market Share by Type (2018-2023)
- 2.3.2 Global RTMP Encoder Revenue and Market Share by Type (2018-2023)
- 2.3.3 Global RTMP Encoder Sale Price by Type (2018-2023)
- 2.4 RTMP Encoder Segment by Application
 - 2.4.1 Business
 - 2.4.2 Industrial
 - 2.4.3 Home Use
 - 2.4.4 Other
- 2.5 RTMP Encoder Sales by Application
 - 2.5.1 Global RTMP Encoder Sale Market Share by Application (2018-2023)
 - 2.5.2 Global RTMP Encoder Revenue and Market Share by Application (2018-2023)
 - 2.5.3 Global RTMP Encoder Sale Price by Application (2018-2023)

3 GLOBAL RTMP ENCODER BY COMPANY



- 3.1 Global RTMP Encoder Breakdown Data by Company
 - 3.1.1 Global RTMP Encoder Annual Sales by Company (2018-2023)
 - 3.1.2 Global RTMP Encoder Sales Market Share by Company (2018-2023)
- 3.2 Global RTMP Encoder Annual Revenue by Company (2018-2023)
 - 3.2.1 Global RTMP Encoder Revenue by Company (2018-2023)
 - 3.2.2 Global RTMP Encoder Revenue Market Share by Company (2018-2023)
- 3.3 Global RTMP Encoder Sale Price by Company
- 3.4 Key Manufacturers RTMP Encoder Producing Area Distribution, Sales Area, Product Type
 - 3.4.1 Key Manufacturers RTMP Encoder Product Location Distribution
 - 3.4.2 Players RTMP Encoder Products Offered
- 3.5 Market Concentration Rate Analysis
 - 3.5.1 Competition Landscape Analysis
 - 3.5.2 Concentration Ratio (CR3, CR5 and CR10) & (2018-2023)
- 3.6 New Products and Potential Entrants
- 3.7 Mergers & Acquisitions, Expansion

4 WORLD HISTORIC REVIEW FOR RTMP ENCODER BY GEOGRAPHIC REGION

- 4.1 World Historic RTMP Encoder Market Size by Geographic Region (2018-2023)
 - 4.1.1 Global RTMP Encoder Annual Sales by Geographic Region (2018-2023)
- 4.1.2 Global RTMP Encoder Annual Revenue by Geographic Region (2018-2023)
- 4.2 World Historic RTMP Encoder Market Size by Country/Region (2018-2023)
 - 4.2.1 Global RTMP Encoder Annual Sales by Country/Region (2018-2023)
- 4.2.2 Global RTMP Encoder Annual Revenue by Country/Region (2018-2023)
- 4.3 Americas RTMP Encoder Sales Growth
- 4.4 APAC RTMP Encoder Sales Growth
- 4.5 Europe RTMP Encoder Sales Growth
- 4.6 Middle East & Africa RTMP Encoder Sales Growth

5 AMERICAS

- 5.1 Americas RTMP Encoder Sales by Country
 - 5.1.1 Americas RTMP Encoder Sales by Country (2018-2023)
 - 5.1.2 Americas RTMP Encoder Revenue by Country (2018-2023)
- 5.2 Americas RTMP Encoder Sales by Type
- 5.3 Americas RTMP Encoder Sales by Application
- 5.4 United States



- 5.5 Canada
- 5.6 Mexico
- 5.7 Brazil

6 APAC

- 6.1 APAC RTMP Encoder Sales by Region
 - 6.1.1 APAC RTMP Encoder Sales by Region (2018-2023)
 - 6.1.2 APAC RTMP Encoder Revenue by Region (2018-2023)
- 6.2 APAC RTMP Encoder Sales by Type
- 6.3 APAC RTMP Encoder Sales by Application
- 6.4 China
- 6.5 Japan
- 6.6 South Korea
- 6.7 Southeast Asia
- 6.8 India
- 6.9 Australia
- 6.10 China Taiwan

7 EUROPE

- 7.1 Europe RTMP Encoder by Country
 - 7.1.1 Europe RTMP Encoder Sales by Country (2018-2023)
- 7.1.2 Europe RTMP Encoder Revenue by Country (2018-2023)
- 7.2 Europe RTMP Encoder Sales by Type
- 7.3 Europe RTMP Encoder Sales by Application
- 7.4 Germany
- 7.5 France
- 7.6 UK
- 7.7 Italy
- 7.8 Russia

8 MIDDLE EAST & AFRICA

- 8.1 Middle East & Africa RTMP Encoder by Country
 - 8.1.1 Middle East & Africa RTMP Encoder Sales by Country (2018-2023)
 - 8.1.2 Middle East & Africa RTMP Encoder Revenue by Country (2018-2023)
- 8.2 Middle East & Africa RTMP Encoder Sales by Type
- 8.3 Middle East & Africa RTMP Encoder Sales by Application



- 8.4 Egypt
- 8.5 South Africa
- 8.6 Israel
- 8.7 Turkey
- 8.8 GCC Countries

9 MARKET DRIVERS, CHALLENGES AND TRENDS

- 9.1 Market Drivers & Growth Opportunities
- 9.2 Market Challenges & Risks
- 9.3 Industry Trends

10 MANUFACTURING COST STRUCTURE ANALYSIS

- 10.1 Raw Material and Suppliers
- 10.2 Manufacturing Cost Structure Analysis of RTMP Encoder
- 10.3 Manufacturing Process Analysis of RTMP Encoder
- 10.4 Industry Chain Structure of RTMP Encoder

11 MARKETING, DISTRIBUTORS AND CUSTOMER

- 11.1 Sales Channel
 - 11.1.1 Direct Channels
- 11.1.2 Indirect Channels
- 11.2 RTMP Encoder Distributors
- 11.3 RTMP Encoder Customer

12 WORLD FORECAST REVIEW FOR RTMP ENCODER BY GEOGRAPHIC REGION

- 12.1 Global RTMP Encoder Market Size Forecast by Region
 - 12.1.1 Global RTMP Encoder Forecast by Region (2024-2029)
- 12.1.2 Global RTMP Encoder Annual Revenue Forecast by Region (2024-2029)
- 12.2 Americas Forecast by Country
- 12.3 APAC Forecast by Region
- 12.4 Europe Forecast by Country
- 12.5 Middle East & Africa Forecast by Country
- 12.6 Global RTMP Encoder Forecast by Type
- 12.7 Global RTMP Encoder Forecast by Application



13 KEY PLAYERS ANALYSIS

- 13.1 Antrica
 - 13.1.1 Antrica Company Information
 - 13.1.2 Antrica RTMP Encoder Product Portfolios and Specifications
- 13.1.3 Antrica RTMP Encoder Sales, Revenue, Price and Gross Margin (2018-2023)
- 13.1.4 Antrica Main Business Overview
- 13.1.5 Antrica Latest Developments
- 13.2 Network Technologies Inc
 - 13.2.1 Network Technologies Inc Company Information
 - 13.2.2 Network Technologies Inc RTMP Encoder Product Portfolios and Specifications
- 13.2.3 Network Technologies Inc RTMP Encoder Sales, Revenue, Price and Gross Margin (2018-2023)
 - 13.2.4 Network Technologies Inc Main Business Overview
 - 13.2.5 Network Technologies Inc Latest Developments
- 13.3 American Dynamics
 - 13.3.1 American Dynamics Company Information
 - 13.3.2 American Dynamics RTMP Encoder Product Portfolios and Specifications
- 13.3.3 American Dynamics RTMP Encoder Sales, Revenue, Price and Gross Margin (2018-2023)
 - 13.3.4 American Dynamics Main Business Overview
 - 13.3.5 American Dynamics Latest Developments
- 13.4 Black Box
 - 13.4.1 Black Box Company Information
 - 13.4.2 Black Box RTMP Encoder Product Portfolios and Specifications
- 13.4.3 Black Box RTMP Encoder Sales, Revenue, Price and Gross Margin (2018-2023)
 - 13.4.4 Black Box Main Business Overview
 - 13.4.5 Black Box Latest Developments
- 13.5 PCI Express
 - 13.5.1 PCI Express Company Information
 - 13.5.2 PCI Express RTMP Encoder Product Portfolios and Specifications
- 13.5.3 PCI Express RTMP Encoder Sales, Revenue, Price and Gross Margin (2018-2023)
 - 13.5.4 PCI Express Main Business Overview
 - 13.5.5 PCI Express Latest Developments
- 13.6 AliExpress
 - 13.6.1 AliExpress Company Information
 - 13.6.2 AliExpress RTMP Encoder Product Portfolios and Specifications



13.6.3 AliExpress RTMP Encoder Sales, Revenue, Price and Gross Margin (2018-2023)

13.6.4 AliExpress Main Business Overview

13.6.5 AliExpress Latest Developments

14 RESEARCH FINDINGS AND CONCLUSION



List Of Tables

LIST OF TABLES

- Table 1. RTMP Encoder Annual Sales CAGR by Geographic Region (2018, 2022 &
- 2029) & (\$ millions)
- Table 2. RTMP Encoder Annual Sales CAGR by Country/Region (2018, 2022 & 2029) & (\$ millions)
- Table 3. Major Players of H.265
- Table 4. Major Players of H.264
- Table 5. Global RTMP Encoder Sales by Type (2018-2023) & (K Units)
- Table 6. Global RTMP Encoder Sales Market Share by Type (2018-2023)
- Table 7. Global RTMP Encoder Revenue by Type (2018-2023) & (\$ million)
- Table 8. Global RTMP Encoder Revenue Market Share by Type (2018-2023)
- Table 9. Global RTMP Encoder Sale Price by Type (2018-2023) & (US\$/Unit)
- Table 10. Global RTMP Encoder Sales by Application (2018-2023) & (K Units)
- Table 11. Global RTMP Encoder Sales Market Share by Application (2018-2023)
- Table 12. Global RTMP Encoder Revenue by Application (2018-2023)
- Table 13. Global RTMP Encoder Revenue Market Share by Application (2018-2023)
- Table 14. Global RTMP Encoder Sale Price by Application (2018-2023) & (US\$/Unit)
- Table 15. Global RTMP Encoder Sales by Company (2018-2023) & (K Units)
- Table 16. Global RTMP Encoder Sales Market Share by Company (2018-2023)
- Table 17. Global RTMP Encoder Revenue by Company (2018-2023) (\$ Millions)
- Table 18. Global RTMP Encoder Revenue Market Share by Company (2018-2023)
- Table 19. Global RTMP Encoder Sale Price by Company (2018-2023) & (US\$/Unit)
- Table 20. Key Manufacturers RTMP Encoder Producing Area Distribution and Sales Area
- Table 21. Players RTMP Encoder Products Offered
- Table 22. RTMP Encoder Concentration Ratio (CR3, CR5 and CR10) & (2018-2023)
- Table 23. New Products and Potential Entrants
- Table 24. Mergers & Acquisitions, Expansion
- Table 25. Global RTMP Encoder Sales by Geographic Region (2018-2023) & (K Units)
- Table 26. Global RTMP Encoder Sales Market Share Geographic Region (2018-2023)
- Table 27. Global RTMP Encoder Revenue by Geographic Region (2018-2023) & (\$ millions)
- Table 28. Global RTMP Encoder Revenue Market Share by Geographic Region (2018-2023)
- Table 29. Global RTMP Encoder Sales by Country/Region (2018-2023) & (K Units)
- Table 30. Global RTMP Encoder Sales Market Share by Country/Region (2018-2023)



- Table 31. Global RTMP Encoder Revenue by Country/Region (2018-2023) & (\$ millions)
- Table 32. Global RTMP Encoder Revenue Market Share by Country/Region (2018-2023)
- Table 33. Americas RTMP Encoder Sales by Country (2018-2023) & (K Units)
- Table 34. Americas RTMP Encoder Sales Market Share by Country (2018-2023)
- Table 35. Americas RTMP Encoder Revenue by Country (2018-2023) & (\$ Millions)
- Table 36. Americas RTMP Encoder Revenue Market Share by Country (2018-2023)
- Table 37. Americas RTMP Encoder Sales by Type (2018-2023) & (K Units)
- Table 38. Americas RTMP Encoder Sales by Application (2018-2023) & (K Units)
- Table 39. APAC RTMP Encoder Sales by Region (2018-2023) & (K Units)
- Table 40. APAC RTMP Encoder Sales Market Share by Region (2018-2023)
- Table 41. APAC RTMP Encoder Revenue by Region (2018-2023) & (\$ Millions)
- Table 42. APAC RTMP Encoder Revenue Market Share by Region (2018-2023)
- Table 43. APAC RTMP Encoder Sales by Type (2018-2023) & (K Units)
- Table 44. APAC RTMP Encoder Sales by Application (2018-2023) & (K Units)
- Table 45. Europe RTMP Encoder Sales by Country (2018-2023) & (K Units)
- Table 46. Europe RTMP Encoder Sales Market Share by Country (2018-2023)
- Table 47. Europe RTMP Encoder Revenue by Country (2018-2023) & (\$ Millions)
- Table 48. Europe RTMP Encoder Revenue Market Share by Country (2018-2023)
- Table 49. Europe RTMP Encoder Sales by Type (2018-2023) & (K Units)
- Table 50. Europe RTMP Encoder Sales by Application (2018-2023) & (K Units)
- Table 51. Middle East & Africa RTMP Encoder Sales by Country (2018-2023) & (K Units)
- Table 52. Middle East & Africa RTMP Encoder Sales Market Share by Country (2018-2023)
- Table 53. Middle East & Africa RTMP Encoder Revenue by Country (2018-2023) & (\$ Millions)
- Table 54. Middle East & Africa RTMP Encoder Revenue Market Share by Country (2018-2023)
- Table 55. Middle East & Africa RTMP Encoder Sales by Type (2018-2023) & (K Units)
- Table 56. Middle East & Africa RTMP Encoder Sales by Application (2018-2023) & (K Units)
- Table 57. Key Market Drivers & Growth Opportunities of RTMP Encoder
- Table 58. Key Market Challenges & Risks of RTMP Encoder
- Table 59. Key Industry Trends of RTMP Encoder
- Table 60. RTMP Encoder Raw Material
- Table 61. Key Suppliers of Raw Materials
- Table 62. RTMP Encoder Distributors List



- Table 63. RTMP Encoder Customer List
- Table 64. Global RTMP Encoder Sales Forecast by Region (2024-2029) & (K Units)
- Table 65. Global RTMP Encoder Revenue Forecast by Region (2024-2029) & (\$ millions)
- Table 66. Americas RTMP Encoder Sales Forecast by Country (2024-2029) & (K Units)
- Table 67. Americas RTMP Encoder Revenue Forecast by Country (2024-2029) & (\$ millions)
- Table 68. APAC RTMP Encoder Sales Forecast by Region (2024-2029) & (K Units)
- Table 69. APAC RTMP Encoder Revenue Forecast by Region (2024-2029) & (\$ millions)
- Table 70. Europe RTMP Encoder Sales Forecast by Country (2024-2029) & (K Units)
- Table 71. Europe RTMP Encoder Revenue Forecast by Country (2024-2029) & (\$ millions)
- Table 72. Middle East & Africa RTMP Encoder Sales Forecast by Country (2024-2029) & (K Units)
- Table 73. Middle East & Africa RTMP Encoder Revenue Forecast by Country (2024-2029) & (\$ millions)
- Table 74. Global RTMP Encoder Sales Forecast by Type (2024-2029) & (K Units)
- Table 75. Global RTMP Encoder Revenue Forecast by Type (2024-2029) & (\$ Millions)
- Table 76. Global RTMP Encoder Sales Forecast by Application (2024-2029) & (K Units)
- Table 77. Global RTMP Encoder Revenue Forecast by Application (2024-2029) & (\$ Millions)
- Table 78. Antrica Basic Information, RTMP Encoder Manufacturing Base, Sales Area and Its Competitors
- Table 79. Antrica RTMP Encoder Product Portfolios and Specifications
- Table 80. Antrica RTMP Encoder Sales (K Units), Revenue (\$ Million), Price (US\$/Unit) and Gross Margin (2018-2023)
- Table 81. Antrica Main Business
- Table 82. Antrica Latest Developments
- Table 83. Network Technologies Inc Basic Information, RTMP Encoder Manufacturing Base, Sales Area and Its Competitors
- Table 84. Network Technologies Inc RTMP Encoder Product Portfolios and Specifications
- Table 85. Network Technologies Inc RTMP Encoder Sales (K Units), Revenue (\$ Million), Price (US\$/Unit) and Gross Margin (2018-2023)
- Table 86. Network Technologies Inc Main Business
- Table 87. Network Technologies Inc Latest Developments
- Table 88. American Dynamics Basic Information, RTMP Encoder Manufacturing Base, Sales Area and Its Competitors



Table 89. American Dynamics RTMP Encoder Product Portfolios and Specifications

Table 90. American Dynamics RTMP Encoder Sales (K Units), Revenue (\$ Million),

Price (US\$/Unit) and Gross Margin (2018-2023)

Table 91. American Dynamics Main Business

Table 92. American Dynamics Latest Developments

Table 93. Black Box Basic Information, RTMP Encoder Manufacturing Base, Sales Area and Its Competitors

Table 94. Black Box RTMP Encoder Product Portfolios and Specifications

Table 95. Black Box RTMP Encoder Sales (K Units), Revenue (\$ Million), Price

(US\$/Unit) and Gross Margin (2018-2023)

Table 96. Black Box Main Business

Table 97. Black Box Latest Developments

Table 98. PCI Express Basic Information, RTMP Encoder Manufacturing Base, Sales Area and Its Competitors

Table 99. PCI Express RTMP Encoder Product Portfolios and Specifications

Table 100. PCI Express RTMP Encoder Sales (K Units), Revenue (\$ Million), Price (US\$/Unit) and Gross Margin (2018-2023)

Table 101. PCI Express Main Business

Table 102. PCI Express Latest Developments

Table 103. AliExpress Basic Information, RTMP Encoder Manufacturing Base, Sales Area and Its Competitors

Table 104. AliExpress RTMP Encoder Product Portfolios and Specifications

Table 105. AliExpress RTMP Encoder Sales (K Units), Revenue (\$ Million), Price

(US\$/Unit) and Gross Margin (2018-2023)

Table 106. AliExpress Main Business

Table 107. AliExpress Latest Developments



List Of Figures

LIST OF FIGURES

- Figure 1. Picture of RTMP Encoder
- Figure 2. RTMP Encoder Report Years Considered
- Figure 3. Research Objectives
- Figure 4. Research Methodology
- Figure 5. Research Process and Data Source
- Figure 6. Global RTMP Encoder Sales Growth Rate 2018-2029 (K Units)
- Figure 7. Global RTMP Encoder Revenue Growth Rate 2018-2029 (\$ Millions)
- Figure 8. RTMP Encoder Sales by Region (2018, 2022 & 2029) & (\$ Millions)
- Figure 9. Product Picture of H.265
- Figure 10. Product Picture of H.264
- Figure 11. Global RTMP Encoder Sales Market Share by Type in 2022
- Figure 12. Global RTMP Encoder Revenue Market Share by Type (2018-2023)
- Figure 13. RTMP Encoder Consumed in Business
- Figure 14. Global RTMP Encoder Market: Business (2018-2023) & (K Units)
- Figure 15. RTMP Encoder Consumed in Industrial
- Figure 16. Global RTMP Encoder Market: Industrial (2018-2023) & (K Units)
- Figure 17. RTMP Encoder Consumed in Home Use
- Figure 18. Global RTMP Encoder Market: Home Use (2018-2023) & (K Units)
- Figure 19. RTMP Encoder Consumed in Other
- Figure 20. Global RTMP Encoder Market: Other (2018-2023) & (K Units)
- Figure 21. Global RTMP Encoder Sales Market Share by Application (2022)
- Figure 22. Global RTMP Encoder Revenue Market Share by Application in 2022
- Figure 23. RTMP Encoder Sales Market by Company in 2022 (K Units)
- Figure 24. Global RTMP Encoder Sales Market Share by Company in 2022
- Figure 25. RTMP Encoder Revenue Market by Company in 2022 (\$ Million)
- Figure 26. Global RTMP Encoder Revenue Market Share by Company in 2022
- Figure 27. Global RTMP Encoder Sales Market Share by Geographic Region (2018-2023)
- Figure 28. Global RTMP Encoder Revenue Market Share by Geographic Region in 2022
- Figure 29. Americas RTMP Encoder Sales 2018-2023 (K Units)
- Figure 30. Americas RTMP Encoder Revenue 2018-2023 (\$ Millions)
- Figure 31. APAC RTMP Encoder Sales 2018-2023 (K Units)
- Figure 32. APAC RTMP Encoder Revenue 2018-2023 (\$ Millions)
- Figure 33. Europe RTMP Encoder Sales 2018-2023 (K Units)



- Figure 34. Europe RTMP Encoder Revenue 2018-2023 (\$ Millions)
- Figure 35. Middle East & Africa RTMP Encoder Sales 2018-2023 (K Units)
- Figure 36. Middle East & Africa RTMP Encoder Revenue 2018-2023 (\$ Millions)
- Figure 37. Americas RTMP Encoder Sales Market Share by Country in 2022
- Figure 38. Americas RTMP Encoder Revenue Market Share by Country in 2022
- Figure 39. Americas RTMP Encoder Sales Market Share by Type (2018-2023)
- Figure 40. Americas RTMP Encoder Sales Market Share by Application (2018-2023)
- Figure 41. United States RTMP Encoder Revenue Growth 2018-2023 (\$ Millions)
- Figure 42. Canada RTMP Encoder Revenue Growth 2018-2023 (\$ Millions)
- Figure 43. Mexico RTMP Encoder Revenue Growth 2018-2023 (\$ Millions)
- Figure 44. Brazil RTMP Encoder Revenue Growth 2018-2023 (\$ Millions)
- Figure 45. APAC RTMP Encoder Sales Market Share by Region in 2022
- Figure 46. APAC RTMP Encoder Revenue Market Share by Regions in 2022
- Figure 47. APAC RTMP Encoder Sales Market Share by Type (2018-2023)
- Figure 48. APAC RTMP Encoder Sales Market Share by Application (2018-2023)
- Figure 49. China RTMP Encoder Revenue Growth 2018-2023 (\$ Millions)
- Figure 50. Japan RTMP Encoder Revenue Growth 2018-2023 (\$ Millions)
- Figure 51. South Korea RTMP Encoder Revenue Growth 2018-2023 (\$ Millions)
- Figure 52. Southeast Asia RTMP Encoder Revenue Growth 2018-2023 (\$ Millions)
- Figure 53. India RTMP Encoder Revenue Growth 2018-2023 (\$ Millions)
- Figure 54. Australia RTMP Encoder Revenue Growth 2018-2023 (\$ Millions)
- Figure 55. China Taiwan RTMP Encoder Revenue Growth 2018-2023 (\$ Millions)
- Figure 56. Europe RTMP Encoder Sales Market Share by Country in 2022
- Figure 57. Europe RTMP Encoder Revenue Market Share by Country in 2022
- Figure 58. Europe RTMP Encoder Sales Market Share by Type (2018-2023)
- Figure 59. Europe RTMP Encoder Sales Market Share by Application (2018-2023)
- Figure 60. Germany RTMP Encoder Revenue Growth 2018-2023 (\$ Millions)
- Figure 61. France RTMP Encoder Revenue Growth 2018-2023 (\$ Millions)
- Figure 62. UK RTMP Encoder Revenue Growth 2018-2023 (\$ Millions)
- Figure 63. Italy RTMP Encoder Revenue Growth 2018-2023 (\$ Millions)
- Figure 64. Russia RTMP Encoder Revenue Growth 2018-2023 (\$ Millions)
- Figure 65. Middle East & Africa RTMP Encoder Sales Market Share by Country in 2022
- Figure 66. Middle East & Africa RTMP Encoder Revenue Market Share by Country in 2022
- Figure 67. Middle East & Africa RTMP Encoder Sales Market Share by Type (2018-2023)
- Figure 68. Middle East & Africa RTMP Encoder Sales Market Share by Application (2018-2023)
- Figure 69. Egypt RTMP Encoder Revenue Growth 2018-2023 (\$ Millions)



- Figure 70. South Africa RTMP Encoder Revenue Growth 2018-2023 (\$ Millions)
- Figure 71. Israel RTMP Encoder Revenue Growth 2018-2023 (\$ Millions)
- Figure 72. Turkey RTMP Encoder Revenue Growth 2018-2023 (\$ Millions)
- Figure 73. GCC Country RTMP Encoder Revenue Growth 2018-2023 (\$ Millions)
- Figure 74. Manufacturing Cost Structure Analysis of RTMP Encoder in 2022
- Figure 75. Manufacturing Process Analysis of RTMP Encoder
- Figure 76. Industry Chain Structure of RTMP Encoder
- Figure 77. Channels of Distribution
- Figure 78. Global RTMP Encoder Sales Market Forecast by Region (2024-2029)
- Figure 79. Global RTMP Encoder Revenue Market Share Forecast by Region (2024-2029)
- Figure 80. Global RTMP Encoder Sales Market Share Forecast by Type (2024-2029)
- Figure 81. Global RTMP Encoder Revenue Market Share Forecast by Type (2024-2029)
- Figure 82. Global RTMP Encoder Sales Market Share Forecast by Application (2024-2029)
- Figure 83. Global RTMP Encoder Revenue Market Share Forecast by Application (2024-2029)



I would like to order

Product name: Global RTMP Encoder Market Growth 2023-2029

Product link: https://marketpublishers.com/r/G5F9B4A70308EN.html

Price: US\$ 3,660.00 (Single User License / Electronic Delivery)

If you want to order Corporate License or Hard Copy, please, contact our Customer

Service:

info@marketpublishers.com

Payment

To pay by Credit Card (Visa, MasterCard, American Express, PayPal), please, click button on product page https://marketpublishers.com/r/G5F9B4A70308EN.html

To pay by Wire Transfer, please, fill in your contact details in the form below:

First name:	
Last name:	
Email:	
Company:	
Address:	
City:	
Zip code:	
Country:	
Tel:	
Fax:	
Your message:	
	**All fields are required
	Custumer signature

Please, note that by ordering from marketpublishers.com you are agreeing to our Terms & Conditions at https://marketpublishers.com/docs/terms.html

To place an order via fax simply print this form, fill in the information below and fax the completed form to +44 20 7900 3970