

Global RTD Sensor (Platinum Resistance Temperature Sensor) Market Growth 2024-2030

https://marketpublishers.com/r/G0A508E595CAEN.html

Date: January 2024

Pages: 111

Price: US\$ 3,660.00 (Single User License)

ID: G0A508E595CAEN

Abstracts

The report requires updating with new data and is sent in 48 hours after order is placed.

According to our LPI (LP Information) latest study, the global RTD Sensor (Platinum Resistance Temperature Sensor) market size was valued at US\$ 407.6 million in 2023. With growing demand in downstream market, the RTD Sensor (Platinum Resistance Temperature Sensor) is forecast to a readjusted size of US\$ 616.1 million by 2030 with a CAGR of 6.1% during review period.

The research report highlights the growth potential of the global RTD Sensor (Platinum Resistance Temperature Sensor) market. RTD Sensor (Platinum Resistance Temperature Sensor) are expected to show stable growth in the future market. However, product differentiation, reducing costs, and supply chain optimization remain crucial for the widespread adoption of RTD Sensor (Platinum Resistance Temperature Sensor). Market players need to invest in research and development, forge strategic partnerships, and align their offerings with evolving consumer preferences to capitalize on the immense opportunities presented by the RTD Sensor (Platinum Resistance Temperature Sensor) market.

RTD Sensors (Platinum Resistance Temperature Sensors) are sensing elements that are made of pure platinum wire coil (wire wound) encapsulated in ceramic or glass, or a thin film platinum deposited on a ceramic substrate. Platinum RTDs have a positive temperature coefficient. The electrical resistance increases as temperature rises in a known and repeatable manner. Their linearity and unmatched long term stability firmly establish platinum RTD elements as an ideal sensor for most industrial applications. Thin film elements offer performance equal to standard wire wounds, but with improved cost, size and convenience.



Top 3 largest players of RTD sensor (platinum resistance temperature sensor), Honeywell, IST AG and TE Connectivity, hold a share about 25% in global market. Asia-Pacific is the largest market, occupied for around 35 percent, followed by 30% for North America market. In terms of type, wire-wound RTD sensor is the largest segment, with a share over 60%, and in terms of application, RTD sensor for industrial occupied around 35% market share.

Key Features:

The report on RTD Sensor (Platinum Resistance Temperature Sensor) market reflects various aspects and provide valuable insights into the industry.

Market Size and Growth: The research report provide an overview of the current size and growth of the RTD Sensor (Platinum Resistance Temperature Sensor) market. It may include historical data, market segmentation by Type (e.g., Wire-Wound RTD Sensor, Thin Film RTD Sensor), and regional breakdowns.

Market Drivers and Challenges: The report can identify and analyse the factors driving the growth of the RTD Sensor (Platinum Resistance Temperature Sensor) market, such as government regulations, environmental concerns, technological advancements, and changing consumer preferences. It can also highlight the challenges faced by the industry, including infrastructure limitations, range anxiety, and high upfront costs.

Competitive Landscape: The research report provides analysis of the competitive landscape within the RTD Sensor (Platinum Resistance Temperature Sensor) market. It includes profiles of key players, their market share, strategies, and product offerings. The report can also highlight emerging players and their potential impact on the market.

Technological Developments: The research report can delve into the latest technological developments in the RTD Sensor (Platinum Resistance Temperature Sensor) industry. This include advancements in RTD Sensor (Platinum Resistance Temperature Sensor) technology, RTD Sensor (Platinum Resistance Temperature Sensor) new entrants, RTD Sensor (Platinum Resistance Temperature Sensor) new investment, and other innovations that are shaping the future of RTD Sensor (Platinum Resistance Temperature Sensor).

Downstream Procumbent Preference: The report can shed light on customer procumbent behaviour and adoption trends in the RTD Sensor (Platinum Resistance



Temperature Sensor) market. It includes factors influencing customer 'purchasing decisions, preferences for RTD Sensor (Platinum Resistance Temperature Sensor) product.

Government Policies and Incentives: The research report analyse the impact of government policies and incentives on the RTD Sensor (Platinum Resistance Temperature Sensor) market. This may include an assessment of regulatory frameworks, subsidies, tax incentives, and other measures aimed at promoting RTD Sensor (Platinum Resistance Temperature Sensor) market. The report also evaluates the effectiveness of these policies in driving market growth.

Environmental Impact and Sustainability: The research report assess the environmental impact and sustainability aspects of the RTD Sensor (Platinum Resistance Temperature Sensor) market.

Market Forecasts and Future Outlook: Based on the analysis conducted, the research report provide market forecasts and outlook for the RTD Sensor (Platinum Resistance Temperature Sensor) industry. This includes projections of market size, growth rates, regional trends, and predictions on technological advancements and policy developments.

Recommendations and Opportunities: The report conclude with recommendations for industry stakeholders, policymakers, and investors. It highlights potential opportunities for market players to capitalize on emerging trends, overcome challenges, and contribute to the growth and development of the RTD Sensor (Platinum Resistance Temperature Sensor) market.

Market Segmentation:

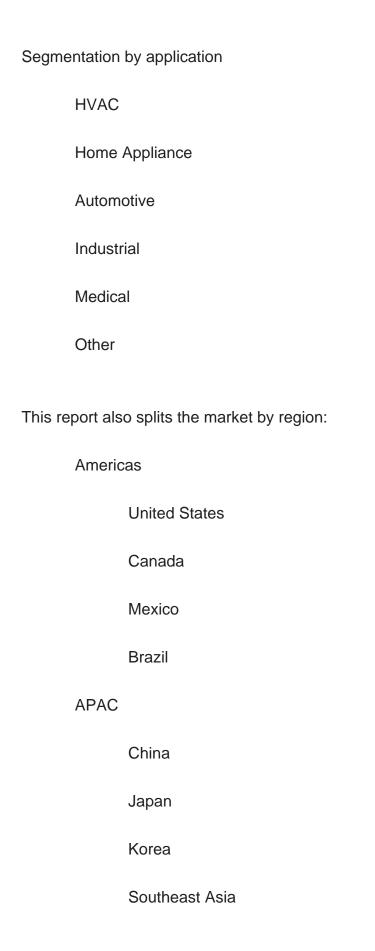
RTD Sensor (Platinum Resistance Temperature Sensor) market is split by Type and by Application. For the period 2019-2030, the growth among segments provides accurate calculations and forecasts for consumption value by Type, and by Application in terms of volume and value.

Segmentation by type

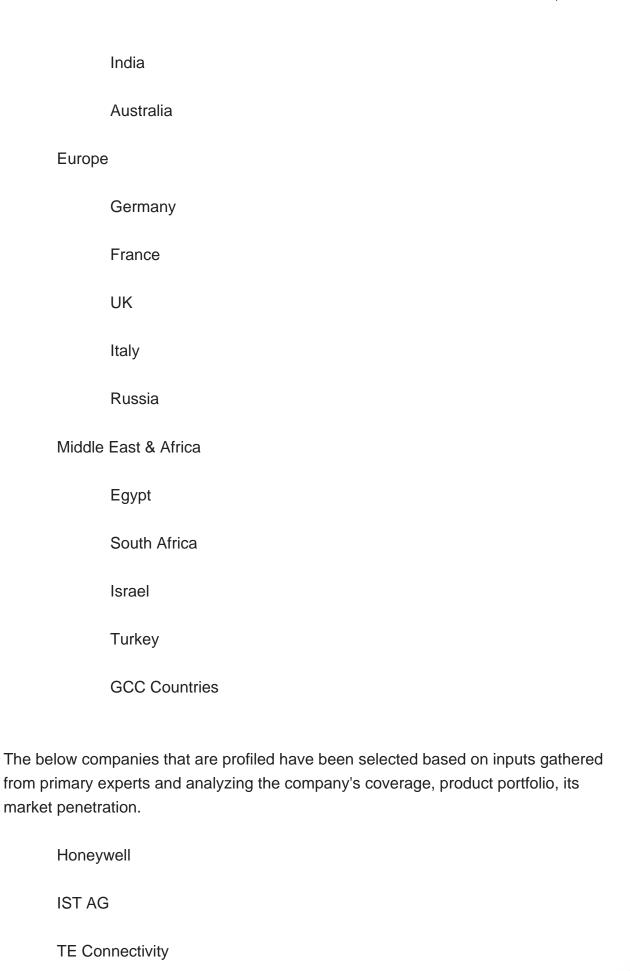
Wire-Wound RTD Sensor

Thin Film RTD Sensor

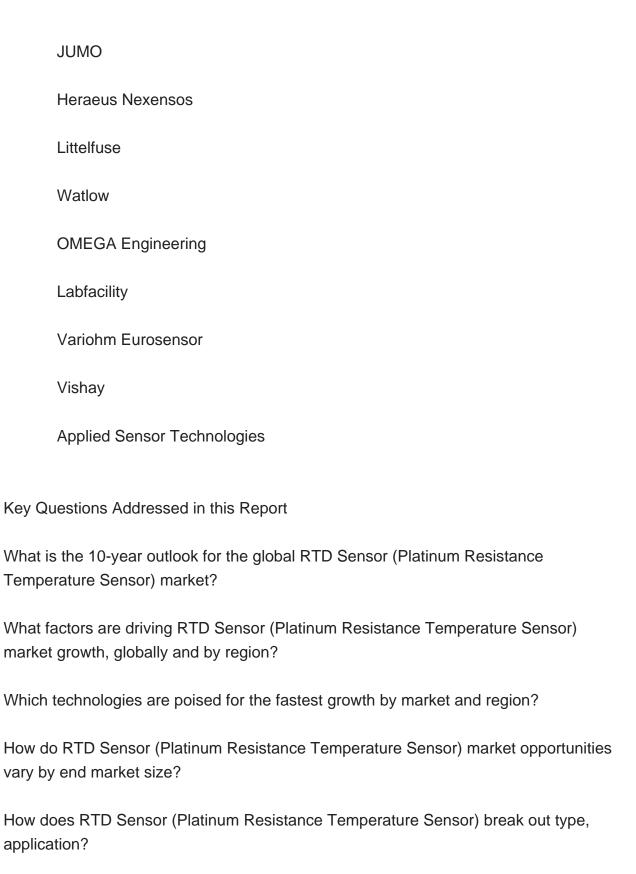














Contents

1 SCOPE OF THE REPORT

- 1.1 Market Introduction
- 1.2 Years Considered
- 1.3 Research Objectives
- 1.4 Market Research Methodology
- 1.5 Research Process and Data Source
- 1.6 Economic Indicators
- 1.7 Currency Considered
- 1.8 Market Estimation Caveats

2 EXECUTIVE SUMMARY

- 2.1 World Market Overview
- 2.1.1 Global RTD Sensor (Platinum Resistance Temperature Sensor) Annual Sales 2019-2030
- 2.1.2 World Current & Future Analysis for RTD Sensor (Platinum Resistance Temperature Sensor) by Geographic Region, 2019, 2023 & 2030
- 2.1.3 World Current & Future Analysis for RTD Sensor (Platinum Resistance Temperature Sensor) by Country/Region, 2019, 2023 & 2030
- 2.2 RTD Sensor (Platinum Resistance Temperature Sensor) Segment by Type
 - 2.2.1 Wire-Wound RTD Sensor
 - 2.2.2 Thin Film RTD Sensor
- 2.3 RTD Sensor (Platinum Resistance Temperature Sensor) Sales by Type
- 2.3.1 Global RTD Sensor (Platinum Resistance Temperature Sensor) Sales Market Share by Type (2019-2024)
- 2.3.2 Global RTD Sensor (Platinum Resistance Temperature Sensor) Revenue and Market Share by Type (2019-2024)
- 2.3.3 Global RTD Sensor (Platinum Resistance Temperature Sensor) Sale Price by Type (2019-2024)
- 2.4 RTD Sensor (Platinum Resistance Temperature Sensor) Segment by Application
 - 2.4.1 HVAC
 - 2.4.2 Home Appliance
 - 2.4.3 Automotive
 - 2.4.4 Industrial
 - 2.4.5 Medical
 - 2.4.6 Other



- 2.5 RTD Sensor (Platinum Resistance Temperature Sensor) Sales by Application
- 2.5.1 Global RTD Sensor (Platinum Resistance Temperature Sensor) Sale Market Share by Application (2019-2024)
- 2.5.2 Global RTD Sensor (Platinum Resistance Temperature Sensor) Revenue and Market Share by Application (2019-2024)
- 2.5.3 Global RTD Sensor (Platinum Resistance Temperature Sensor) Sale Price by Application (2019-2024)

3 GLOBAL RTD SENSOR (PLATINUM RESISTANCE TEMPERATURE SENSOR) BY COMPANY

- 3.1 Global RTD Sensor (Platinum Resistance Temperature Sensor) Breakdown Data by Company
- 3.1.1 Global RTD Sensor (Platinum Resistance Temperature Sensor) Annual Sales by Company (2019-2024)
- 3.1.2 Global RTD Sensor (Platinum Resistance Temperature Sensor) Sales Market Share by Company (2019-2024)
- 3.2 Global RTD Sensor (Platinum Resistance Temperature Sensor) Annual Revenue by Company (2019-2024)
- 3.2.1 Global RTD Sensor (Platinum Resistance Temperature Sensor) Revenue by Company (2019-2024)
- 3.2.2 Global RTD Sensor (Platinum Resistance Temperature Sensor) Revenue Market Share by Company (2019-2024)
- 3.3 Global RTD Sensor (Platinum Resistance Temperature Sensor) Sale Price by Company
- 3.4 Key Manufacturers RTD Sensor (Platinum Resistance Temperature Sensor) Producing Area Distribution, Sales Area, Product Type
- 3.4.1 Key Manufacturers RTD Sensor (Platinum Resistance Temperature Sensor) Product Location Distribution
- 3.4.2 Players RTD Sensor (Platinum Resistance Temperature Sensor) Products Offered
- 3.5 Market Concentration Rate Analysis
 - 3.5.1 Competition Landscape Analysis
 - 3.5.2 Concentration Ratio (CR3, CR5 and CR10) & (2019-2024)
- 3.6 New Products and Potential Entrants
- 3.7 Mergers & Acquisitions, Expansion

4 WORLD HISTORIC REVIEW FOR RTD SENSOR (PLATINUM RESISTANCE TEMPERATURE SENSOR) BY GEOGRAPHIC REGION



- 4.1 World Historic RTD Sensor (Platinum Resistance Temperature Sensor) Market Size by Geographic Region (2019-2024)
- 4.1.1 Global RTD Sensor (Platinum Resistance Temperature Sensor) Annual Sales by Geographic Region (2019-2024)
- 4.1.2 Global RTD Sensor (Platinum Resistance Temperature Sensor) Annual Revenue by Geographic Region (2019-2024)
- 4.2 World Historic RTD Sensor (Platinum Resistance Temperature Sensor) Market Size by Country/Region (2019-2024)
- 4.2.1 Global RTD Sensor (Platinum Resistance Temperature Sensor) Annual Sales by Country/Region (2019-2024)
- 4.2.2 Global RTD Sensor (Platinum Resistance Temperature Sensor) Annual Revenue by Country/Region (2019-2024)
- 4.3 Americas RTD Sensor (Platinum Resistance Temperature Sensor) Sales Growth
- 4.4 APAC RTD Sensor (Platinum Resistance Temperature Sensor) Sales Growth
- 4.5 Europe RTD Sensor (Platinum Resistance Temperature Sensor) Sales Growth
- 4.6 Middle East & Africa RTD Sensor (Platinum Resistance Temperature Sensor) Sales Growth

5 AMERICAS

- 5.1 Americas RTD Sensor (Platinum Resistance Temperature Sensor) Sales by Country
- 5.1.1 Americas RTD Sensor (Platinum Resistance Temperature Sensor) Sales by Country (2019-2024)
- 5.1.2 Americas RTD Sensor (Platinum Resistance Temperature Sensor) Revenue by Country (2019-2024)
- 5.2 Americas RTD Sensor (Platinum Resistance Temperature Sensor) Sales by Type
- 5.3 Americas RTD Sensor (Platinum Resistance Temperature Sensor) Sales by Application
- 5.4 United States
- 5.5 Canada
- 5.6 Mexico
- 5.7 Brazil

6 APAC

6.1 APAC RTD Sensor (Platinum Resistance Temperature Sensor) Sales by Region6.1.1 APAC RTD Sensor (Platinum Resistance Temperature Sensor) Sales by Region



(2019-2024)

- 6.1.2 APAC RTD Sensor (Platinum Resistance Temperature Sensor) Revenue by Region (2019-2024)
- 6.2 APAC RTD Sensor (Platinum Resistance Temperature Sensor) Sales by Type
- 6.3 APAC RTD Sensor (Platinum Resistance Temperature Sensor) Sales by Application
- 6.4 China
- 6.5 Japan
- 6.6 South Korea
- 6.7 Southeast Asia
- 6.8 India
- 6.9 Australia
- 6.10 China Taiwan

7 EUROPE

- 7.1 Europe RTD Sensor (Platinum Resistance Temperature Sensor) by Country
- 7.1.1 Europe RTD Sensor (Platinum Resistance Temperature Sensor) Sales by Country (2019-2024)
- 7.1.2 Europe RTD Sensor (Platinum Resistance Temperature Sensor) Revenue by Country (2019-2024)
- 7.2 Europe RTD Sensor (Platinum Resistance Temperature Sensor) Sales by Type
- 7.3 Europe RTD Sensor (Platinum Resistance Temperature Sensor) Sales by Application
- 7.4 Germany
- 7.5 France
- 7.6 UK
- 7.7 Italy
- 7.8 Russia

8 MIDDLE EAST & AFRICA

- 8.1 Middle East & Africa RTD Sensor (Platinum Resistance Temperature Sensor) by Country
- 8.1.1 Middle East & Africa RTD Sensor (Platinum Resistance Temperature Sensor) Sales by Country (2019-2024)
- 8.1.2 Middle East & Africa RTD Sensor (Platinum Resistance Temperature Sensor) Revenue by Country (2019-2024)
- 8.2 Middle East & Africa RTD Sensor (Platinum Resistance Temperature Sensor) Sales by Type



- 8.3 Middle East & Africa RTD Sensor (Platinum Resistance Temperature Sensor) Sales by Application
- 8.4 Egypt
- 8.5 South Africa
- 8.6 Israel
- 8.7 Turkey
- 8.8 GCC Countries

9 MARKET DRIVERS, CHALLENGES AND TRENDS

- 9.1 Market Drivers & Growth Opportunities
- 9.2 Market Challenges & Risks
- 9.3 Industry Trends

10 MANUFACTURING COST STRUCTURE ANALYSIS

- 10.1 Raw Material and Suppliers
- 10.2 Manufacturing Cost Structure Analysis of RTD Sensor (Platinum Resistance Temperature Sensor)
- 10.3 Manufacturing Process Analysis of RTD Sensor (Platinum Resistance Temperature Sensor)
- 10.4 Industry Chain Structure of RTD Sensor (Platinum Resistance Temperature Sensor)

11 MARKETING, DISTRIBUTORS AND CUSTOMER

- 11.1 Sales Channel
 - 11.1.1 Direct Channels
 - 11.1.2 Indirect Channels
- 11.2 RTD Sensor (Platinum Resistance Temperature Sensor) Distributors
- 11.3 RTD Sensor (Platinum Resistance Temperature Sensor) Customer

12 WORLD FORECAST REVIEW FOR RTD SENSOR (PLATINUM RESISTANCE TEMPERATURE SENSOR) BY GEOGRAPHIC REGION

- 12.1 Global RTD Sensor (Platinum Resistance Temperature Sensor) Market Size Forecast by Region
- 12.1.1 Global RTD Sensor (Platinum Resistance Temperature Sensor) Forecast by Region (2025-2030)



- 12.1.2 Global RTD Sensor (Platinum Resistance Temperature Sensor) Annual Revenue Forecast by Region (2025-2030)
- 12.2 Americas Forecast by Country
- 12.3 APAC Forecast by Region
- 12.4 Europe Forecast by Country
- 12.5 Middle East & Africa Forecast by Country
- 12.6 Global RTD Sensor (Platinum Resistance Temperature Sensor) Forecast by Type
- 12.7 Global RTD Sensor (Platinum Resistance Temperature Sensor) Forecast by Application

13 KEY PLAYERS ANALYSIS

- 13.1 Honeywell
 - 13.1.1 Honeywell Company Information
- 13.1.2 Honeywell RTD Sensor (Platinum Resistance Temperature Sensor) Product Portfolios and Specifications
- 13.1.3 Honeywell RTD Sensor (Platinum Resistance Temperature Sensor) Sales, Revenue, Price and Gross Margin (2019-2024)
 - 13.1.4 Honeywell Main Business Overview
 - 13.1.5 Honeywell Latest Developments
- 13.2 IST AG
 - 13.2.1 IST AG Company Information
- 13.2.2 IST AG RTD Sensor (Platinum Resistance Temperature Sensor) Product Portfolios and Specifications
- 13.2.3 IST AG RTD Sensor (Platinum Resistance Temperature Sensor) Sales, Revenue, Price and Gross Margin (2019-2024)
 - 13.2.4 IST AG Main Business Overview
 - 13.2.5 IST AG Latest Developments
- 13.3 TE Connectivity
 - 13.3.1 TE Connectivity Company Information
 - 13.3.2 TE Connectivity RTD Sensor (Platinum Resistance Temperature Sensor)
- **Product Portfolios and Specifications**
- 13.3.3 TE Connectivity RTD Sensor (Platinum Resistance Temperature Sensor) Sales,
- Revenue, Price and Gross Margin (2019-2024)
 - 13.3.4 TE Connectivity Main Business Overview
 - 13.3.5 TE Connectivity Latest Developments
- 13.4 JUMO
 - 13.4.1 JUMO Company Information
- 13.4.2 JUMO RTD Sensor (Platinum Resistance Temperature Sensor) Product



Portfolios and Specifications

13.4.3 JUMO RTD Sensor (Platinum Resistance Temperature Sensor) Sales,

Revenue, Price and Gross Margin (2019-2024)

13.4.4 JUMO Main Business Overview

13.4.5 JUMO Latest Developments

13.5 Heraeus Nexensos

13.5.1 Heraeus Nexensos Company Information

13.5.2 Heraeus Nexensos RTD Sensor (Platinum Resistance Temperature Sensor)

Product Portfolios and Specifications

13.5.3 Heraeus Nexensos RTD Sensor (Platinum Resistance Temperature Sensor)

Sales, Revenue, Price and Gross Margin (2019-2024)

13.5.4 Heraeus Nexensos Main Business Overview

13.5.5 Heraeus Nexensos Latest Developments

13.6 Littelfuse

13.6.1 Littelfuse Company Information

13.6.2 Littelfuse RTD Sensor (Platinum Resistance Temperature Sensor) Product

Portfolios and Specifications

13.6.3 Littelfuse RTD Sensor (Platinum Resistance Temperature Sensor) Sales,

Revenue, Price and Gross Margin (2019-2024)

13.6.4 Littelfuse Main Business Overview

13.6.5 Littelfuse Latest Developments

13.7 Watlow

13.7.1 Watlow Company Information

13.7.2 Watlow RTD Sensor (Platinum Resistance Temperature Sensor) Product

Portfolios and Specifications

13.7.3 Watlow RTD Sensor (Platinum Resistance Temperature Sensor) Sales,

Revenue, Price and Gross Margin (2019-2024)

13.7.4 Watlow Main Business Overview

13.7.5 Watlow Latest Developments

13.8 OMEGA Engineering

13.8.1 OMEGA Engineering Company Information

13.8.2 OMEGA Engineering RTD Sensor (Platinum Resistance Temperature Sensor)

Product Portfolios and Specifications

13.8.3 OMEGA Engineering RTD Sensor (Platinum Resistance Temperature Sensor)

Sales, Revenue, Price and Gross Margin (2019-2024)

13.8.4 OMEGA Engineering Main Business Overview

13.8.5 OMEGA Engineering Latest Developments

13.9 Labfacility

13.9.1 Labfacility Company Information



- 13.9.2 Labfacility RTD Sensor (Platinum Resistance Temperature Sensor) Product Portfolios and Specifications
- 13.9.3 Labfacility RTD Sensor (Platinum Resistance Temperature Sensor) Sales,

Revenue, Price and Gross Margin (2019-2024)

- 13.9.4 Labfacility Main Business Overview
- 13.9.5 Labfacility Latest Developments
- 13.10 Variohm Eurosensor
- 13.10.1 Variohm Eurosensor Company Information
- 13.10.2 Variohm Eurosensor RTD Sensor (Platinum Resistance Temperature Sensor)

Product Portfolios and Specifications

- 13.10.3 Variohm Eurosensor RTD Sensor (Platinum Resistance Temperature Sensor)
- Sales, Revenue, Price and Gross Margin (2019-2024)
 - 13.10.4 Variohm Eurosensor Main Business Overview
 - 13.10.5 Variohm Eurosensor Latest Developments
- 13.11 Vishay
 - 13.11.1 Vishay Company Information
- 13.11.2 Vishay RTD Sensor (Platinum Resistance Temperature Sensor) Product
- Portfolios and Specifications
 - 13.11.3 Vishay RTD Sensor (Platinum Resistance Temperature Sensor) Sales,

Revenue, Price and Gross Margin (2019-2024)

- 13.11.4 Vishay Main Business Overview
- 13.11.5 Vishay Latest Developments
- 13.12 Applied Sensor Technologies
 - 13.12.1 Applied Sensor Technologies Company Information
- 13.12.2 Applied Sensor Technologies RTD Sensor (Platinum Resistance Temperature Sensor) Product Portfolios and Specifications
- 13.12.3 Applied Sensor Technologies RTD Sensor (Platinum Resistance Temperature Sensor) Sales, Revenue, Price and Gross Margin (2019-2024)
 - 13.12.4 Applied Sensor Technologies Main Business Overview
 - 13.12.5 Applied Sensor Technologies Latest Developments

14 RESEARCH FINDINGS AND CONCLUSION



List Of Tables

LIST OF TABLES

Table 1. RTD Sensor (Platinum Resistance Temperature Sensor) Annual Sales CAGR by Geographic Region (2019, 2023 & 2030) & (\$ millions)

Table 2. RTD Sensor (Platinum Resistance Temperature Sensor) Annual Sales CAGR by Country/Region (2019, 2023 & 2030) & (\$ millions)

Table 3. Major Players of Wire-Wound RTD Sensor

Table 4. Major Players of Thin Film RTD Sensor

Table 5. Global RTD Sensor (Platinum Resistance Temperature Sensor) Sales by Type (2019-2024) & (K Units)

Table 6. Global RTD Sensor (Platinum Resistance Temperature Sensor) Sales Market Share by Type (2019-2024)

Table 7. Global RTD Sensor (Platinum Resistance Temperature Sensor) Revenue by Type (2019-2024) & (\$ million)

Table 8. Global RTD Sensor (Platinum Resistance Temperature Sensor) Revenue Market Share by Type (2019-2024)

Table 9. Global RTD Sensor (Platinum Resistance Temperature Sensor) Sale Price by Type (2019-2024) & (US\$/Unit)

Table 10. Global RTD Sensor (Platinum Resistance Temperature Sensor) Sales by Application (2019-2024) & (K Units)

Table 11. Global RTD Sensor (Platinum Resistance Temperature Sensor) Sales Market Share by Application (2019-2024)

Table 12. Global RTD Sensor (Platinum Resistance Temperature Sensor) Revenue by Application (2019-2024)

Table 13. Global RTD Sensor (Platinum Resistance Temperature Sensor) Revenue Market Share by Application (2019-2024)

Table 14. Global RTD Sensor (Platinum Resistance Temperature Sensor) Sale Price by Application (2019-2024) & (US\$/Unit)

Table 15. Global RTD Sensor (Platinum Resistance Temperature Sensor) Sales by Company (2019-2024) & (K Units)

Table 16. Global RTD Sensor (Platinum Resistance Temperature Sensor) Sales Market Share by Company (2019-2024)

Table 17. Global RTD Sensor (Platinum Resistance Temperature Sensor) Revenue by Company (2019-2024) (\$ Millions)

Table 18. Global RTD Sensor (Platinum Resistance Temperature Sensor) Revenue Market Share by Company (2019-2024)

Table 19. Global RTD Sensor (Platinum Resistance Temperature Sensor) Sale Price by



Company (2019-2024) & (US\$/Unit)

Table 20. Key Manufacturers RTD Sensor (Platinum Resistance Temperature Sensor) Producing Area Distribution and Sales Area

Table 21. Players RTD Sensor (Platinum Resistance Temperature Sensor) Products Offered

Table 22. RTD Sensor (Platinum Resistance Temperature Sensor) Concentration Ratio (CR3, CR5 and CR10) & (2019-2024)

Table 23. New Products and Potential Entrants

Table 24. Mergers & Acquisitions, Expansion

Table 25. Global RTD Sensor (Platinum Resistance Temperature Sensor) Sales by Geographic Region (2019-2024) & (K Units)

Table 26. Global RTD Sensor (Platinum Resistance Temperature Sensor) Sales Market Share Geographic Region (2019-2024)

Table 27. Global RTD Sensor (Platinum Resistance Temperature Sensor) Revenue by Geographic Region (2019-2024) & (\$ millions)

Table 28. Global RTD Sensor (Platinum Resistance Temperature Sensor) Revenue Market Share by Geographic Region (2019-2024)

Table 29. Global RTD Sensor (Platinum Resistance Temperature Sensor) Sales by Country/Region (2019-2024) & (K Units)

Table 30. Global RTD Sensor (Platinum Resistance Temperature Sensor) Sales Market Share by Country/Region (2019-2024)

Table 31. Global RTD Sensor (Platinum Resistance Temperature Sensor) Revenue by Country/Region (2019-2024) & (\$ millions)

Table 32. Global RTD Sensor (Platinum Resistance Temperature Sensor) Revenue Market Share by Country/Region (2019-2024)

Table 33. Americas RTD Sensor (Platinum Resistance Temperature Sensor) Sales by Country (2019-2024) & (K Units)

Table 34. Americas RTD Sensor (Platinum Resistance Temperature Sensor) Sales Market Share by Country (2019-2024)

Table 35. Americas RTD Sensor (Platinum Resistance Temperature Sensor) Revenue by Country (2019-2024) & (\$ Millions)

Table 36. Americas RTD Sensor (Platinum Resistance Temperature Sensor) Revenue Market Share by Country (2019-2024)

Table 37. Americas RTD Sensor (Platinum Resistance Temperature Sensor) Sales by Type (2019-2024) & (K Units)

Table 38. Americas RTD Sensor (Platinum Resistance Temperature Sensor) Sales by Application (2019-2024) & (K Units)

Table 39. APAC RTD Sensor (Platinum Resistance Temperature Sensor) Sales by Region (2019-2024) & (K Units)



- Table 40. APAC RTD Sensor (Platinum Resistance Temperature Sensor) Sales Market Share by Region (2019-2024)
- Table 41. APAC RTD Sensor (Platinum Resistance Temperature Sensor) Revenue by Region (2019-2024) & (\$ Millions)
- Table 42. APAC RTD Sensor (Platinum Resistance Temperature Sensor) Revenue Market Share by Region (2019-2024)
- Table 43. APAC RTD Sensor (Platinum Resistance Temperature Sensor) Sales by Type (2019-2024) & (K Units)
- Table 44. APAC RTD Sensor (Platinum Resistance Temperature Sensor) Sales by Application (2019-2024) & (K Units)
- Table 45. Europe RTD Sensor (Platinum Resistance Temperature Sensor) Sales by Country (2019-2024) & (K Units)
- Table 46. Europe RTD Sensor (Platinum Resistance Temperature Sensor) Sales Market Share by Country (2019-2024)
- Table 47. Europe RTD Sensor (Platinum Resistance Temperature Sensor) Revenue by Country (2019-2024) & (\$ Millions)
- Table 48. Europe RTD Sensor (Platinum Resistance Temperature Sensor) Revenue Market Share by Country (2019-2024)
- Table 49. Europe RTD Sensor (Platinum Resistance Temperature Sensor) Sales by Type (2019-2024) & (K Units)
- Table 50. Europe RTD Sensor (Platinum Resistance Temperature Sensor) Sales by Application (2019-2024) & (K Units)
- Table 51. Middle East & Africa RTD Sensor (Platinum Resistance Temperature Sensor) Sales by Country (2019-2024) & (K Units)
- Table 52. Middle East & Africa RTD Sensor (Platinum Resistance Temperature Sensor) Sales Market Share by Country (2019-2024)
- Table 53. Middle East & Africa RTD Sensor (Platinum Resistance Temperature Sensor) Revenue by Country (2019-2024) & (\$ Millions)
- Table 54. Middle East & Africa RTD Sensor (Platinum Resistance Temperature Sensor) Revenue Market Share by Country (2019-2024)
- Table 55. Middle East & Africa RTD Sensor (Platinum Resistance Temperature Sensor) Sales by Type (2019-2024) & (K Units)
- Table 56. Middle East & Africa RTD Sensor (Platinum Resistance Temperature Sensor) Sales by Application (2019-2024) & (K Units)
- Table 57. Key Market Drivers & Growth Opportunities of RTD Sensor (Platinum Resistance Temperature Sensor)
- Table 58. Key Market Challenges & Risks of RTD Sensor (Platinum Resistance Temperature Sensor)
- Table 59. Key Industry Trends of RTD Sensor (Platinum Resistance Temperature



Sensor)

- Table 60. RTD Sensor (Platinum Resistance Temperature Sensor) Raw Material
- Table 61. Key Suppliers of Raw Materials
- Table 62. RTD Sensor (Platinum Resistance Temperature Sensor) Distributors List
- Table 63. RTD Sensor (Platinum Resistance Temperature Sensor) Customer List
- Table 64. Global RTD Sensor (Platinum Resistance Temperature Sensor) Sales
- Forecast by Region (2025-2030) & (K Units)
- Table 65. Global RTD Sensor (Platinum Resistance Temperature Sensor) Revenue Forecast by Region (2025-2030) & (\$ millions)
- Table 66. Americas RTD Sensor (Platinum Resistance Temperature Sensor) Sales Forecast by Country (2025-2030) & (K Units)
- Table 67. Americas RTD Sensor (Platinum Resistance Temperature Sensor) Revenue Forecast by Country (2025-2030) & (\$ millions)
- Table 68. APAC RTD Sensor (Platinum Resistance Temperature Sensor) Sales
- Forecast by Region (2025-2030) & (K Units)
- Table 69. APAC RTD Sensor (Platinum Resistance Temperature Sensor) Revenue
- Forecast by Region (2025-2030) & (\$ millions)
- Table 70. Europe RTD Sensor (Platinum Resistance Temperature Sensor) Sales
- Forecast by Country (2025-2030) & (K Units)
- Table 71. Europe RTD Sensor (Platinum Resistance Temperature Sensor) Revenue
- Forecast by Country (2025-2030) & (\$ millions)
- Table 72. Middle East & Africa RTD Sensor (Platinum Resistance Temperature Sensor)
- Sales Forecast by Country (2025-2030) & (K Units)
- Table 73. Middle East & Africa RTD Sensor (Platinum Resistance Temperature Sensor)
- Revenue Forecast by Country (2025-2030) & (\$ millions)
- Table 74. Global RTD Sensor (Platinum Resistance Temperature Sensor) Sales
- Forecast by Type (2025-2030) & (K Units)
- Table 75. Global RTD Sensor (Platinum Resistance Temperature Sensor) Revenue
- Forecast by Type (2025-2030) & (\$ Millions)
- Table 76. Global RTD Sensor (Platinum Resistance Temperature Sensor) Sales
- Forecast by Application (2025-2030) & (K Units)
- Table 77. Global RTD Sensor (Platinum Resistance Temperature Sensor) Revenue
- Forecast by Application (2025-2030) & (\$ Millions)
- Table 78. Honeywell Basic Information, RTD Sensor (Platinum Resistance Temperature
- Sensor) Manufacturing Base, Sales Area and Its Competitors
- Table 79. Honeywell RTD Sensor (Platinum Resistance Temperature Sensor) Product
- Portfolios and Specifications
- Table 80. Honeywell RTD Sensor (Platinum Resistance Temperature Sensor) Sales (K
- Units), Revenue (\$ Million), Price (US\$/Unit) and Gross Margin (2019-2024)



Table 81. Honeywell Main Business

Table 82. Honeywell Latest Developments

Table 83. IST AG Basic Information, RTD Sensor (Platinum Resistance Temperature

Sensor) Manufacturing Base, Sales Area and Its Competitors

Table 84. IST AG RTD Sensor (Platinum Resistance Temperature Sensor) Product

Portfolios and Specifications

Table 85. IST AG RTD Sensor (Platinum Resistance Temperature Sensor) Sales (K

Units), Revenue (\$ Million), Price (US\$/Unit) and Gross Margin (2019-2024)

Table 86. IST AG Main Business

Table 87. IST AG Latest Developments

Table 88. TE Connectivity Basic Information, RTD Sensor (Platinum Resistance

Temperature Sensor) Manufacturing Base, Sales Area and Its Competitors

Table 89. TE Connectivity RTD Sensor (Platinum Resistance Temperature Sensor)

Product Portfolios and Specifications

Table 90. TE Connectivity RTD Sensor (Platinum Resistance Temperature Sensor)

Sales (K Units), Revenue (\$ Million), Price (US\$/Unit) and Gross Margin (2019-2024)

Table 91. TE Connectivity Main Business

Table 92. TE Connectivity Latest Developments

Table 93. JUMO Basic Information, RTD Sensor (Platinum Resistance Temperature

Sensor) Manufacturing Base, Sales Area and Its Competitors

Table 94. JUMO RTD Sensor (Platinum Resistance Temperature Sensor) Product

Portfolios and Specifications

Table 95. JUMO RTD Sensor (Platinum Resistance Temperature Sensor) Sales (K

Units), Revenue (\$ Million), Price (US\$/Unit) and Gross Margin (2019-2024)

Table 96. JUMO Main Business

Table 97. JUMO Latest Developments

Table 98. Heraeus Nexensos Basic Information, RTD Sensor (Platinum Resistance

Temperature Sensor) Manufacturing Base, Sales Area and Its Competitors

Table 99. Heraeus Nexensos RTD Sensor (Platinum Resistance Temperature Sensor)

Product Portfolios and Specifications

Table 100. Heraeus Nexensos RTD Sensor (Platinum Resistance Temperature Sensor)

Sales (K Units), Revenue (\$ Million), Price (US\$/Unit) and Gross Margin (2019-2024)

Table 101. Heraeus Nexensos Main Business

Table 102. Heraeus Nexensos Latest Developments

Table 103. Littelfuse Basic Information, RTD Sensor (Platinum Resistance Temperature

Sensor) Manufacturing Base, Sales Area and Its Competitors

Table 104. Littelfuse RTD Sensor (Platinum Resistance Temperature Sensor) Product

Portfolios and Specifications

Table 105. Littelfuse RTD Sensor (Platinum Resistance Temperature Sensor) Sales (K



Units), Revenue (\$ Million), Price (US\$/Unit) and Gross Margin (2019-2024)

Table 106. Littelfuse Main Business

Table 107. Littelfuse Latest Developments

Table 108. Watlow Basic Information, RTD Sensor (Platinum Resistance Temperature Sensor) Manufacturing Base, Sales Area and Its Competitors

Table 109. Watlow RTD Sensor (Platinum Resistance Temperature Sensor) Product Portfolios and Specifications

Table 110. Watlow RTD Sensor (Platinum Resistance Temperature Sensor) Sales (K Units), Revenue (\$ Million), Price (US\$/Unit) and Gross Margin (2019-2024)

Table 111. Watlow Main Business

Table 112. Watlow Latest Developments

Table 113. OMEGA Engineering Basic Information, RTD Sensor (Platinum Resistance Temperature Sensor) Manufacturing Base, Sales Area and Its Competitors

Table 114. OMEGA Engineering RTD Sensor (Platinum Resistance Temperature Sensor) Product Portfolios and Specifications

Table 115. OMEGA Engineering RTD Sensor (Platinum Resistance Temperature Sensor) Sales (K Units), Revenue (\$ Million), Price (US\$/Unit) and Gross Margin (2019-2024)

Table 116. OMEGA Engineering Main Business

Table 117. OMEGA Engineering Latest Developments

Table 118. Labfacility Basic Information, RTD Sensor (Platinum Resistance

Temperature Sensor) Manufacturing Base, Sales Area and Its Competitors

Table 119. Labfacility RTD Sensor (Platinum Resistance Temperature Sensor) Product Portfolios and Specifications

Table 120. Labfacility RTD Sensor (Platinum Resistance Temperature Sensor) Sales (K Units), Revenue (\$ Million), Price (US\$/Unit) and Gross Margin (2019-2024)

Table 121. Labfacility Main Business

Table 122. Labfacility Latest Developments

Table 123. Variohm Eurosensor Basic Information, RTD Sensor (Platinum Resistance Temperature Sensor) Manufacturing Base, Sales Area and Its Competitors

Table 124. Variohm Eurosensor RTD Sensor (Platinum Resistance Temperature Sensor) Product Portfolios and Specifications

Table 125. Variohm Eurosensor RTD Sensor (Platinum Resistance Temperature Sensor) Sales (K Units), Revenue (\$ Million), Price (US\$/Unit) and Gross Margin (2019-2024)

Table 126. Variohm Eurosensor Main Business

Table 127. Variohm Eurosensor Latest Developments

Table 128. Vishay Basic Information, RTD Sensor (Platinum Resistance Temperature Sensor) Manufacturing Base, Sales Area and Its Competitors



Table 129. Vishay RTD Sensor (Platinum Resistance Temperature Sensor) Product Portfolios and Specifications

Table 130. Vishay RTD Sensor (Platinum Resistance Temperature Sensor) Sales (K Units), Revenue (\$ Million), Price (US\$/Unit) and Gross Margin (2019-2024)

Table 131. Vishay Main Business

Table 132. Vishay Latest Developments

Table 133. Applied Sensor Technologies Basic Information, RTD Sensor (Platinum Resistance Temperature Sensor) Manufacturing Base, Sales Area and Its Competitors

Table 134. Applied Sensor Technologies RTD Sensor (Platinum Resistance

Temperature Sensor) Product Portfolios and Specifications

Table 135. Applied Sensor Technologies RTD Sensor (Platinum Resistance Temperature Sensor) Sales (K Units), Revenue (\$ Million), Price (US\$/Unit) and Gross Margin (2019-2024)

Table 136. Applied Sensor Technologies Main Business

Table 137. Applied Sensor Technologies Latest Developments



List Of Figures

LIST OF FIGURES

Figure 1. Picture of RTD Sensor (Platinum Resistance Temperature Sensor)

Figure 2. RTD Sensor (Platinum Resistance Temperature Sensor) Report Years Considered

Figure 3. Research Objectives

Figure 4. Research Methodology

Figure 5. Research Process and Data Source

Figure 6. Global RTD Sensor (Platinum Resistance Temperature Sensor) Sales Growth Rate 2019-2030 (K Units)

Figure 7. Global RTD Sensor (Platinum Resistance Temperature Sensor) Revenue Growth Rate 2019-2030 (\$ Millions)

Figure 8. RTD Sensor (Platinum Resistance Temperature Sensor) Sales by Region (2019, 2023 & 2030) & (\$ Millions)

Figure 9. Product Picture of Wire-Wound RTD Sensor

Figure 10. Product Picture of Thin Film RTD Sensor

Figure 11. Global RTD Sensor (Platinum Resistance Temperature Sensor) Sales Market Share by Type in 2023

Figure 12. Global RTD Sensor (Platinum Resistance Temperature Sensor) Revenue Market Share by Type (2019-2024)

Figure 13. RTD Sensor (Platinum Resistance Temperature Sensor) Consumed in HVAC

Figure 14. Global RTD Sensor (Platinum Resistance Temperature Sensor) Market:

HVAC (2019-2024) & (K Units)

Figure 15. RTD Sensor (Platinum Resistance Temperature Sensor) Consumed in Home Appliance

Figure 16. Global RTD Sensor (Platinum Resistance Temperature Sensor) Market:

Home Appliance (2019-2024) & (K Units)

Figure 17. RTD Sensor (Platinum Resistance Temperature Sensor) Consumed in Automotive

Figure 18. Global RTD Sensor (Platinum Resistance Temperature Sensor) Market: Automotive (2019-2024) & (K Units)

Figure 19. RTD Sensor (Platinum Resistance Temperature Sensor) Consumed in Industrial

Figure 20. Global RTD Sensor (Platinum Resistance Temperature Sensor) Market: Industrial (2019-2024) & (K Units)

Figure 21. RTD Sensor (Platinum Resistance Temperature Sensor) Consumed in



Medical

Figure 22. Global RTD Sensor (Platinum Resistance Temperature Sensor) Market: Medical (2019-2024) & (K Units)

Figure 23. RTD Sensor (Platinum Resistance Temperature Sensor) Consumed in Other Figure 24. Global RTD Sensor (Platinum Resistance Temperature Sensor) Market: Other (2019-2024) & (K Units)

Figure 25. Global RTD Sensor (Platinum Resistance Temperature Sensor) Sales Market Share by Application (2023)

Figure 26. Global RTD Sensor (Platinum Resistance Temperature Sensor) Revenue Market Share by Application in 2023

Figure 27. RTD Sensor (Platinum Resistance Temperature Sensor) Sales Market by Company in 2023 (K Units)

Figure 28. Global RTD Sensor (Platinum Resistance Temperature Sensor) Sales Market Share by Company in 2023

Figure 29. RTD Sensor (Platinum Resistance Temperature Sensor) Revenue Market by Company in 2023 (\$ Million)

Figure 30. Global RTD Sensor (Platinum Resistance Temperature Sensor) Revenue Market Share by Company in 2023

Figure 31. Global RTD Sensor (Platinum Resistance Temperature Sensor) Sales Market Share by Geographic Region (2019-2024)

Figure 32. Global RTD Sensor (Platinum Resistance Temperature Sensor) Revenue Market Share by Geographic Region in 2023

Figure 33. Americas RTD Sensor (Platinum Resistance Temperature Sensor) Sales 2019-2024 (K Units)

Figure 34. Americas RTD Sensor (Platinum Resistance Temperature Sensor) Revenue 2019-2024 (\$ Millions)

Figure 35. APAC RTD Sensor (Platinum Resistance Temperature Sensor) Sales 2019-2024 (K Units)

Figure 36. APAC RTD Sensor (Platinum Resistance Temperature Sensor) Revenue 2019-2024 (\$ Millions)

Figure 37. Europe RTD Sensor (Platinum Resistance Temperature Sensor) Sales 2019-2024 (K Units)

Figure 38. Europe RTD Sensor (Platinum Resistance Temperature Sensor) Revenue 2019-2024 (\$ Millions)

Figure 39. Middle East & Africa RTD Sensor (Platinum Resistance Temperature Sensor) Sales 2019-2024 (K Units)

Figure 40. Middle East & Africa RTD Sensor (Platinum Resistance Temperature Sensor) Revenue 2019-2024 (\$ Millions)

Figure 41. Americas RTD Sensor (Platinum Resistance Temperature Sensor) Sales



Market Share by Country in 2023

Figure 42. Americas RTD Sensor (Platinum Resistance Temperature Sensor) Revenue Market Share by Country in 2023

Figure 43. Americas RTD Sensor (Platinum Resistance Temperature Sensor) Sales Market Share by Type (2019-2024)

Figure 44. Americas RTD Sensor (Platinum Resistance Temperature Sensor) Sales Market Share by Application (2019-2024)

Figure 45. United States RTD Sensor (Platinum Resistance Temperature Sensor) Revenue Growth 2019-2024 (\$ Millions)

Figure 46. Canada RTD Sensor (Platinum Resistance Temperature Sensor) Revenue Growth 2019-2024 (\$ Millions)

Figure 47. Mexico RTD Sensor (Platinum Resistance Temperature Sensor) Revenue Growth 2019-2024 (\$ Millions)

Figure 48. Brazil RTD Sensor (Platinum Resistance Temperature Sensor) Revenue Growth 2019-2024 (\$ Millions)

Figure 49. APAC RTD Sensor (Platinum Resistance Temperature Sensor) Sales Market Share by Region in 2023

Figure 50. APAC RTD Sensor (Platinum Resistance Temperature Sensor) Revenue Market Share by Regions in 2023

Figure 51. APAC RTD Sensor (Platinum Resistance Temperature Sensor) Sales Market Share by Type (2019-2024)

Figure 52. APAC RTD Sensor (Platinum Resistance Temperature Sensor) Sales Market Share by Application (2019-2024)

Figure 53. China RTD Sensor (Platinum Resistance Temperature Sensor) Revenue Growth 2019-2024 (\$ Millions)

Figure 54. Japan RTD Sensor (Platinum Resistance Temperature Sensor) Revenue Growth 2019-2024 (\$ Millions)

Figure 55. South Korea RTD Sensor (Platinum Resistance Temperature Sensor) Revenue Growth 2019-2024 (\$ Millions)

Figure 56. Southeast Asia RTD Sensor (Platinum Resistance Temperature Sensor) Revenue Growth 2019-2024 (\$ Millions)

Figure 57. India RTD Sensor (Platinum Resistance Temperature Sensor) Revenue Growth 2019-2024 (\$ Millions)

Figure 58. Australia RTD Sensor (Platinum Resistance Temperature Sensor) Revenue Growth 2019-2024 (\$ Millions)

Figure 59. China Taiwan RTD Sensor (Platinum Resistance Temperature Sensor) Revenue Growth 2019-2024 (\$ Millions)

Figure 60. Europe RTD Sensor (Platinum Resistance Temperature Sensor) Sales Market Share by Country in 2023



Figure 61. Europe RTD Sensor (Platinum Resistance Temperature Sensor) Revenue Market Share by Country in 2023

Figure 62. Europe RTD Sensor (Platinum Resistance Temperature Sensor) Sales Market Share by Type (2019-2024)

Figure 63. Europe RTD Sensor (Platinum Resistance Temperature Sensor) Sales Market Share by Application (2019-2024)

Figure 64. Germany RTD Sensor (Platinum Resistance Temperature Sensor) Revenue Growth 2019-2024 (\$ Millions)

Figure 65. France RTD Sensor (Platinum Resistance Temperature Sensor) Revenue Growth 2019-2024 (\$ Millions)

Figure 66. UK RTD Sensor (Platinum Resistance Temperature Sensor) Revenue Growth 2019-2024 (\$ Millions)

Figure 67. Italy RTD Sensor (Platinum Resistance Temperature Sensor) Revenue Growth 2019-2024 (\$ Millions)

Figure 68. Russia RTD Sensor (Platinum Resistance Temperature Sensor) Revenue Growth 2019-2024 (\$ Millions)

Figure 69. Middle East & Africa RTD Sensor (Platinum Resistance Temperature Sensor) Sales Market Share by Country in 2023

Figure 70. Middle East & Africa RTD Sensor (Platinum Resistance Temperature Sensor) Revenue Market Share by Country in 2023

Figure 71. Middle East & Africa RTD Sensor (Platinum Resistance Temperature Sensor) Sales Market Share by Type (2019-2024)

Figure 72. Middle East & Africa RTD Sensor (Platinum Resistance Temperature Sensor) Sales Market Share by Application (2019-2024)

Figure 73. Egypt RTD Sensor (Platinum Resistance Temperature Sensor) Revenue Growth 2019-2024 (\$ Millions)

Figure 74. South Africa RTD Sensor (Platinum Resistance Temperature Sensor) Revenue Growth 2019-2024 (\$ Millions)

Figure 75. Israel RTD Sensor (Platinum Resistance Temperature Sensor) Revenue Growth 2019-2024 (\$ Millions)

Figure 76. Turkey RTD Sensor (Platinum Resistance Temperature Sensor) Revenue Growth 2019-2024 (\$ Millions)

Figure 77. GCC Country RTD Sensor (Platinum Resistance Temperature Sensor) Revenue Growth 2019-2024 (\$ Millions)

Figure 78. Manufacturing Cost Structure Analysis of RTD Sensor (Platinum Resistance Temperature Sensor) in 2023

Figure 79. Manufacturing Process Analysis of RTD Sensor (Platinum Resistance Temperature Sensor)

Figure 80. Industry Chain Structure of RTD Sensor (Platinum Resistance Temperature



Sensor)

Figure 81. Channels of Distribution

Figure 82. Global RTD Sensor (Platinum Resistance Temperature Sensor) Sales Market Forecast by Region (2025-2030)

Figure 83. Global RTD Sensor (Platinum Resistance Temperature Sensor) Revenue Market Share Forecast by Region (2025-2030)

Figure 84. Global RTD Sensor (Platinum Resistance Temperature Sensor) Sales Market Share Forecast by Type (2025-2030)

Figure 85. Global RTD Sensor (Platinum Resistance Temperature Sensor) Revenue Market Share Forecast by Type (2025-2030)

Figure 86. Global RTD Sensor (Platinum Resistance Temperature Sensor) Sales Market Share Forecast by Application (2025-2030)

Figure 87. Global RTD Sensor (Platinum Resistance Temperature Sensor) Revenue Market Share Forecast by Application (2025-2030)



I would like to order

Product name: Global RTD Sensor (Platinum Resistance Temperature Sensor) Market Growth

2024-2030

Product link: https://marketpublishers.com/r/G0A508E595CAEN.html

Price: US\$ 3,660.00 (Single User License / Electronic Delivery)

If you want to order Corporate License or Hard Copy, please, contact our Customer

Service:

info@marketpublishers.com

Payment

First name:

To pay by Credit Card (Visa, MasterCard, American Express, PayPal), please, click button on product page https://marketpublishers.com/r/G0A508E595CAEN.html

To pay by Wire Transfer, please, fill in your contact details in the form below:

Last name:	
Email:	
Company:	
Address:	
City:	
Zip code:	
Country:	
Tel:	
Fax:	
Your message:	
	**All fields are required
	Custumer signature

Please, note that by ordering from marketpublishers.com you are agreeing to our Terms & Conditions at https://marketpublishers.com/docs/terms.html

To place an order via fax simply print this form, fill in the information below and fax the completed form to +44 20 7900 3970



