

Global Rosmarinus Officinalis Leaf Extract Market Growth 2023-2029

https://marketpublishers.com/r/GD91B5D0F754EN.html

Date: February 2023

Pages: 116

Price: US\$ 3,660.00 (Single User License)

ID: GD91B5D0F754EN

Abstracts

The report requires updating with new data and is sent in 48 hours after order is placed.

The extract coming from rosemary. It contains lots of chemicals, including flavonoids, phenolic acids, and diterpenes. Its main active is rosmarinic acid, a potent antioxidant, and anti-inflammatory. It has also anti-bacterial, astringent and toning properties. The leaves contain a small amount of essential oil (1-2%) with fragrant components.

LPI (LP Information)' newest research report, the "Rosmarinus Officinalis Leaf Extract Industry Forecast" looks at past sales and reviews total world Rosmarinus Officinalis Leaf Extract sales in 2022, providing a comprehensive analysis by region and market sector of projected Rosmarinus Officinalis Leaf Extract sales for 2023 through 2029. With Rosmarinus Officinalis Leaf Extract sales broken down by region, market sector and sub-sector, this report provides a detailed analysis in US\$ millions of the world Rosmarinus Officinalis Leaf Extract industry.

This Insight Report provides a comprehensive analysis of the global Rosmarinus Officinalis Leaf Extract landscape and highlights key trends related to product segmentation, company formation, revenue, and market share, latest development, and M&A activity. This report also analyzes the strategies of leading global companies with a focus on Rosmarinus Officinalis Leaf Extract portfolios and capabilities, market entry strategies, market positions, and geographic footprints, to better understand these firms' unique position in an accelerating global Rosmarinus Officinalis Leaf Extract market.

This Insight Report evaluates the key market trends, drivers, and affecting factors shaping the global outlook for Rosmarinus Officinalis Leaf Extract and breaks down the forecast by type, by application, geography, and market size to highlight emerging



pockets of opportunity. With a transparent methodology based on hundreds of bottom-up qualitative and quantitative market inputs, this study forecast offers a highly nuanced view of the current state and future trajectory in the global Rosmarinus Officinalis Leaf Extract.

The global Rosmarinus Officinalis Leaf Extract market size is projected to grow from US\$ million in 2022 to US\$ million in 2029; it is expected to grow at a CAGR of % from 2023 to 2029.

United States market for Rosmarinus Officinalis Leaf Extract is estimated to increase from US\$ million in 2022 to US\$ million by 2029, at a CAGR of % from 2023 through 2029.

China market for Rosmarinus Officinalis Leaf Extract is estimated to increase from US\$ million in 2022 to US\$ million by 2029, at a CAGR of % from 2023 through 2029.

Europe market for Rosmarinus Officinalis Leaf Extract is estimated to increase from US\$ million in 2022 to US\$ million by 2029, at a CAGR of % from 2023 through 2029.

Global key Rosmarinus Officinalis Leaf Extract players cover Premier Specialties, Dermalab, Sensient Cosmetic Technologies, All Organic Treasures, Bontoux, Sabinsa, FLAVEX Naturextrakte, Naturex and Danisco(DuPont), etc. In terms of revenue, the global two largest companies occupied for a share nearly % in 2022.

This report presents a comprehensive overview, market shares, and growth opportunities of Rosmarinus Officinalis Leaf Extract market by product type, application, key manufacturers and key regions and countries.

Market Segmentation:

Segmentation by type

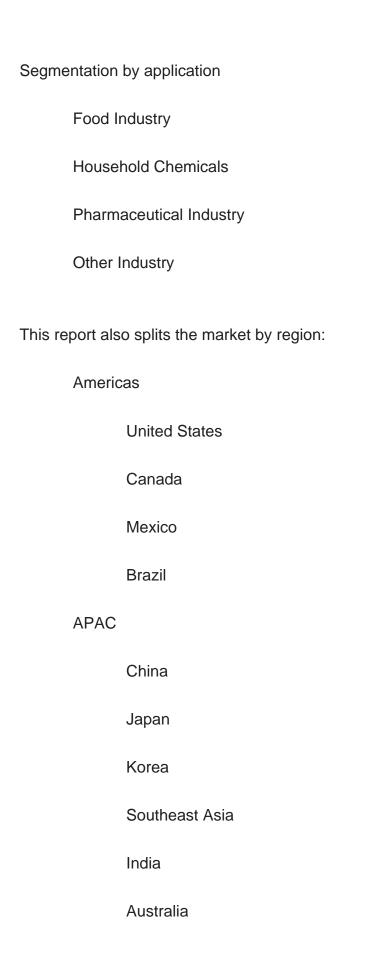
Carnosic Acid

Rosemarinic Acid

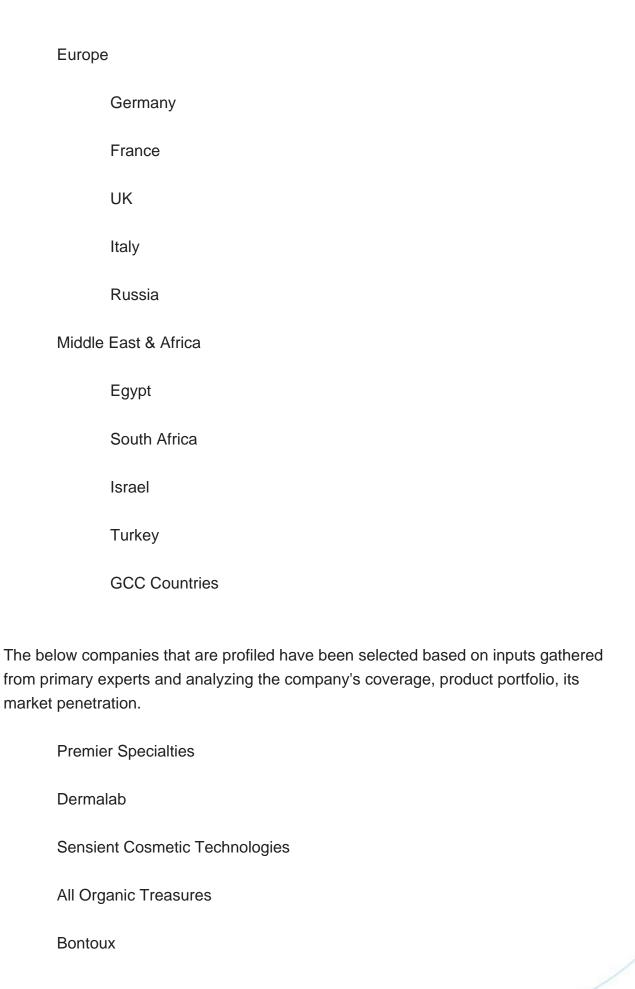
Essential Oil

Others

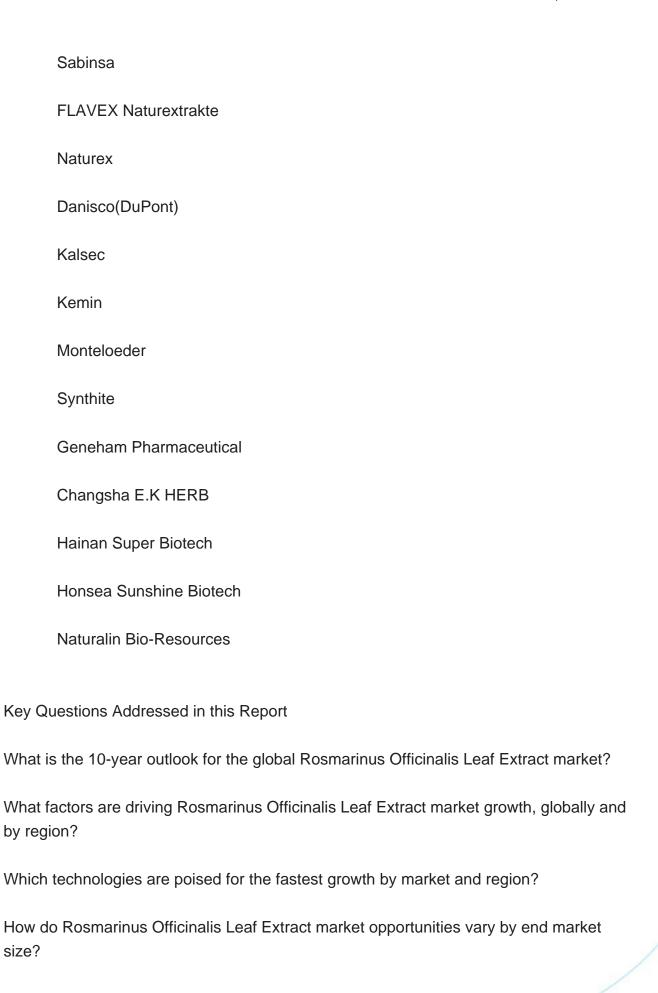














How does Rosmarinus Officinalis Leaf Extract break out type, application?

What are the influences of COVID-19 and Russia-Ukraine war?



Contents

1 SCOPE OF THE REPORT

- 1.1 Market Introduction
- 1.2 Years Considered
- 1.3 Research Objectives
- 1.4 Market Research Methodology
- 1.5 Research Process and Data Source
- 1.6 Economic Indicators
- 1.7 Currency Considered
- 1.8 Market Estimation Caveats

2 EXECUTIVE SUMMARY

- 2.1 World Market Overview
- 2.1.1 Global Rosmarinus Officinalis Leaf Extract Annual Sales 2018-2029
- 2.1.2 World Current & Future Analysis for Rosmarinus Officinalis Leaf Extract by Geographic Region, 2018, 2022 & 2029
- 2.1.3 World Current & Future Analysis for Rosmarinus Officinalis Leaf Extract by Country/Region, 2018, 2022 & 2029
- 2.2 Rosmarinus Officinalis Leaf Extract Segment by Type
 - 2.2.1 Carnosic Acid
 - 2.2.2 Rosemarinic Acid
 - 2.2.3 Essential Oil
 - 2.2.4 Others
- 2.3 Rosmarinus Officinalis Leaf Extract Sales by Type
- 2.3.1 Global Rosmarinus Officinalis Leaf Extract Sales Market Share by Type (2018-2023)
- 2.3.2 Global Rosmarinus Officinalis Leaf Extract Revenue and Market Share by Type (2018-2023)
 - 2.3.3 Global Rosmarinus Officinalis Leaf Extract Sale Price by Type (2018-2023)
- 2.4 Rosmarinus Officinalis Leaf Extract Segment by Application
 - 2.4.1 Food Industry
 - 2.4.2 Household Chemicals
 - 2.4.3 Pharmaceutical Industry
 - 2.4.4 Other Industry
- 2.5 Rosmarinus Officinalis Leaf Extract Sales by Application
- 2.5.1 Global Rosmarinus Officinalis Leaf Extract Sale Market Share by Application



(2018-2023)

- 2.5.2 Global Rosmarinus Officinalis Leaf Extract Revenue and Market Share by Application (2018-2023)
- 2.5.3 Global Rosmarinus Officinalis Leaf Extract Sale Price by Application (2018-2023)

3 GLOBAL ROSMARINUS OFFICINALIS LEAF EXTRACT BY COMPANY

- 3.1 Global Rosmarinus Officinalis Leaf Extract Breakdown Data by Company
- 3.1.1 Global Rosmarinus Officinalis Leaf Extract Annual Sales by Company (2018-2023)
- 3.1.2 Global Rosmarinus Officinalis Leaf Extract Sales Market Share by Company (2018-2023)
- 3.2 Global Rosmarinus Officinalis Leaf Extract Annual Revenue by Company (2018-2023)
 - 3.2.1 Global Rosmarinus Officinalis Leaf Extract Revenue by Company (2018-2023)
- 3.2.2 Global Rosmarinus Officinalis Leaf Extract Revenue Market Share by Company (2018-2023)
- 3.3 Global Rosmarinus Officinalis Leaf Extract Sale Price by Company
- 3.4 Key Manufacturers Rosmarinus Officinalis Leaf Extract Producing Area Distribution, Sales Area, Product Type
- 3.4.1 Key Manufacturers Rosmarinus Officinalis Leaf Extract Product Location Distribution
- 3.4.2 Players Rosmarinus Officinalis Leaf Extract Products Offered
- 3.5 Market Concentration Rate Analysis
 - 3.5.1 Competition Landscape Analysis
 - 3.5.2 Concentration Ratio (CR3, CR5 and CR10) & (2018-2023)
- 3.6 New Products and Potential Entrants
- 3.7 Mergers & Acquisitions, Expansion

4 WORLD HISTORIC REVIEW FOR ROSMARINUS OFFICINALIS LEAF EXTRACT BY GEOGRAPHIC REGION

- 4.1 World Historic Rosmarinus Officinalis Leaf Extract Market Size by Geographic Region (2018-2023)
- 4.1.1 Global Rosmarinus Officinalis Leaf Extract Annual Sales by Geographic Region (2018-2023)
- 4.1.2 Global Rosmarinus Officinalis Leaf Extract Annual Revenue by Geographic Region (2018-2023)
- 4.2 World Historic Rosmarinus Officinalis Leaf Extract Market Size by Country/Region



(2018-2023)

- 4.2.1 Global Rosmarinus Officinalis Leaf Extract Annual Sales by Country/Region (2018-2023)
- 4.2.2 Global Rosmarinus Officinalis Leaf Extract Annual Revenue by Country/Region (2018-2023)
- 4.3 Americas Rosmarinus Officinalis Leaf Extract Sales Growth
- 4.4 APAC Rosmarinus Officinalis Leaf Extract Sales Growth
- 4.5 Europe Rosmarinus Officinalis Leaf Extract Sales Growth
- 4.6 Middle East & Africa Rosmarinus Officinalis Leaf Extract Sales Growth

5 AMERICAS

- 5.1 Americas Rosmarinus Officinalis Leaf Extract Sales by Country
- 5.1.1 Americas Rosmarinus Officinalis Leaf Extract Sales by Country (2018-2023)
- 5.1.2 Americas Rosmarinus Officinalis Leaf Extract Revenue by Country (2018-2023)
- 5.2 Americas Rosmarinus Officinalis Leaf Extract Sales by Type
- 5.3 Americas Rosmarinus Officinalis Leaf Extract Sales by Application
- 5.4 United States
- 5.5 Canada
- 5.6 Mexico
- 5.7 Brazil

6 APAC

- 6.1 APAC Rosmarinus Officinalis Leaf Extract Sales by Region
 - 6.1.1 APAC Rosmarinus Officinalis Leaf Extract Sales by Region (2018-2023)
 - 6.1.2 APAC Rosmarinus Officinalis Leaf Extract Revenue by Region (2018-2023)
- 6.2 APAC Rosmarinus Officinalis Leaf Extract Sales by Type
- 6.3 APAC Rosmarinus Officinalis Leaf Extract Sales by Application
- 6.4 China
- 6.5 Japan
- 6.6 South Korea
- 6.7 Southeast Asia
- 6.8 India
- 6.9 Australia
- 6.10 China Taiwan

7 EUROPE



- 7.1 Europe Rosmarinus Officinalis Leaf Extract by Country
 - 7.1.1 Europe Rosmarinus Officinalis Leaf Extract Sales by Country (2018-2023)
 - 7.1.2 Europe Rosmarinus Officinalis Leaf Extract Revenue by Country (2018-2023)
- 7.2 Europe Rosmarinus Officinalis Leaf Extract Sales by Type
- 7.3 Europe Rosmarinus Officinalis Leaf Extract Sales by Application
- 7.4 Germany
- 7.5 France
- 7.6 UK
- 7.7 Italy
- 7.8 Russia

8 MIDDLE EAST & AFRICA

- 8.1 Middle East & Africa Rosmarinus Officinalis Leaf Extract by Country
- 8.1.1 Middle East & Africa Rosmarinus Officinalis Leaf Extract Sales by Country (2018-2023)
- 8.1.2 Middle East & Africa Rosmarinus Officinalis Leaf Extract Revenue by Country (2018-2023)
- 8.2 Middle East & Africa Rosmarinus Officinalis Leaf Extract Sales by Type
- 8.3 Middle East & Africa Rosmarinus Officinalis Leaf Extract Sales by Application
- 8.4 Egypt
- 8.5 South Africa
- 8.6 Israel
- 8.7 Turkey
- 8.8 GCC Countries

9 MARKET DRIVERS, CHALLENGES AND TRENDS

- 9.1 Market Drivers & Growth Opportunities
- 9.2 Market Challenges & Risks
- 9.3 Industry Trends

10 MANUFACTURING COST STRUCTURE ANALYSIS

- 10.1 Raw Material and Suppliers
- 10.2 Manufacturing Cost Structure Analysis of Rosmarinus Officinalis Leaf Extract
- 10.3 Manufacturing Process Analysis of Rosmarinus Officinalis Leaf Extract
- 10.4 Industry Chain Structure of Rosmarinus Officinalis Leaf Extract



11 MARKETING, DISTRIBUTORS AND CUSTOMER

- 11.1 Sales Channel
 - 11.1.1 Direct Channels
 - 11.1.2 Indirect Channels
- 11.2 Rosmarinus Officinalis Leaf Extract Distributors
- 11.3 Rosmarinus Officinalis Leaf Extract Customer

12 WORLD FORECAST REVIEW FOR ROSMARINUS OFFICINALIS LEAF EXTRACT BY GEOGRAPHIC REGION

- 12.1 Global Rosmarinus Officinalis Leaf Extract Market Size Forecast by Region
 - 12.1.1 Global Rosmarinus Officinalis Leaf Extract Forecast by Region (2024-2029)
- 12.1.2 Global Rosmarinus Officinalis Leaf Extract Annual Revenue Forecast by Region (2024-2029)
- 12.2 Americas Forecast by Country
- 12.3 APAC Forecast by Region
- 12.4 Europe Forecast by Country
- 12.5 Middle East & Africa Forecast by Country
- 12.6 Global Rosmarinus Officinalis Leaf Extract Forecast by Type
- 12.7 Global Rosmarinus Officinalis Leaf Extract Forecast by Application

13 KEY PLAYERS ANALYSIS

- 13.1 Premier Specialties
 - 13.1.1 Premier Specialties Company Information
- 13.1.2 Premier Specialties Rosmarinus Officinalis Leaf Extract Product Portfolios and Specifications
- 13.1.3 Premier Specialties Rosmarinus Officinalis Leaf Extract Sales, Revenue, Price and Gross Margin (2018-2023)
 - 13.1.4 Premier Specialties Main Business Overview
 - 13.1.5 Premier Specialties Latest Developments
- 13.2 Dermalab
 - 13.2.1 Dermalab Company Information
- 13.2.2 Dermalab Rosmarinus Officinalis Leaf Extract Product Portfolios and Specifications
- 13.2.3 Dermalab Rosmarinus Officinalis Leaf Extract Sales, Revenue, Price and Gross Margin (2018-2023)
 - 13.2.4 Dermalab Main Business Overview



- 13.2.5 Dermalab Latest Developments
- 13.3 Sensient Cosmetic Technologies
 - 13.3.1 Sensient Cosmetic Technologies Company Information
- 13.3.2 Sensient Cosmetic Technologies Rosmarinus Officinalis Leaf Extract Product Portfolios and Specifications
- 13.3.3 Sensient Cosmetic Technologies Rosmarinus Officinalis Leaf Extract Sales, Revenue, Price and Gross Margin (2018-2023)
 - 13.3.4 Sensient Cosmetic Technologies Main Business Overview
 - 13.3.5 Sensient Cosmetic Technologies Latest Developments
- 13.4 All Organic Treasures
 - 13.4.1 All Organic Treasures Company Information
- 13.4.2 All Organic Treasures Rosmarinus Officinalis Leaf Extract Product Portfolios and Specifications
- 13.4.3 All Organic Treasures Rosmarinus Officinalis Leaf Extract Sales, Revenue, Price and Gross Margin (2018-2023)
 - 13.4.4 All Organic Treasures Main Business Overview
 - 13.4.5 All Organic Treasures Latest Developments
- 13.5 Bontoux
 - 13.5.1 Bontoux Company Information
- 13.5.2 Bontoux Rosmarinus Officinalis Leaf Extract Product Portfolios and Specifications
- 13.5.3 Bontoux Rosmarinus Officinalis Leaf Extract Sales, Revenue, Price and Gross Margin (2018-2023)
 - 13.5.4 Bontoux Main Business Overview
 - 13.5.5 Bontoux Latest Developments
- 13.6 Sabinsa
 - 13.6.1 Sabinsa Company Information
- 13.6.2 Sabinsa Rosmarinus Officinalis Leaf Extract Product Portfolios and Specifications
- 13.6.3 Sabinsa Rosmarinus Officinalis Leaf Extract Sales, Revenue, Price and Gross Margin (2018-2023)
 - 13.6.4 Sabinsa Main Business Overview
 - 13.6.5 Sabinsa Latest Developments
- 13.7 FLAVEX Naturextrakte
 - 13.7.1 FLAVEX Naturextrakte Company Information
- 13.7.2 FLAVEX Naturextrakte Rosmarinus Officinalis Leaf Extract Product Portfolios and Specifications
- 13.7.3 FLAVEX Naturextrakte Rosmarinus Officinalis Leaf Extract Sales, Revenue, Price and Gross Margin (2018-2023)



- 13.7.4 FLAVEX Naturextrakte Main Business Overview
- 13.7.5 FLAVEX Naturextrakte Latest Developments
- 13.8 Naturex
 - 13.8.1 Naturex Company Information
- 13.8.2 Naturex Rosmarinus Officinalis Leaf Extract Product Portfolios and Specifications
- 13.8.3 Naturex Rosmarinus Officinalis Leaf Extract Sales, Revenue, Price and Gross Margin (2018-2023)
 - 13.8.4 Naturex Main Business Overview
 - 13.8.5 Naturex Latest Developments
- 13.9 Danisco(DuPont)
 - 13.9.1 Danisco(DuPont) Company Information
- 13.9.2 Danisco(DuPont) Rosmarinus Officinalis Leaf Extract Product Portfolios and Specifications
- 13.9.3 Danisco(DuPont) Rosmarinus Officinalis Leaf Extract Sales, Revenue, Price and Gross Margin (2018-2023)
 - 13.9.4 Danisco(DuPont) Main Business Overview
 - 13.9.5 Danisco(DuPont) Latest Developments
- 13.10 Kalsec
 - 13.10.1 Kalsec Company Information
- 13.10.2 Kalsec Rosmarinus Officinalis Leaf Extract Product Portfolios and Specifications
- 13.10.3 Kalsec Rosmarinus Officinalis Leaf Extract Sales, Revenue, Price and Gross Margin (2018-2023)
 - 13.10.4 Kalsec Main Business Overview
 - 13.10.5 Kalsec Latest Developments
- 13.11 Kemin
 - 13.11.1 Kemin Company Information
- 13.11.2 Kemin Rosmarinus Officinalis Leaf Extract Product Portfolios and Specifications
- 13.11.3 Kemin Rosmarinus Officinalis Leaf Extract Sales, Revenue, Price and Gross Margin (2018-2023)
 - 13.11.4 Kemin Main Business Overview
 - 13.11.5 Kemin Latest Developments
- 13.12 Monteloeder
 - 13.12.1 Monteloeder Company Information
- 13.12.2 Monteloeder Rosmarinus Officinalis Leaf Extract Product Portfolios and Specifications
 - 13.12.3 Monteloeder Rosmarinus Officinalis Leaf Extract Sales, Revenue, Price and



Gross Margin (2018-2023)

- 13.12.4 Monteloeder Main Business Overview
- 13.12.5 Monteloeder Latest Developments
- 13.13 Synthite
- 13.13.1 Synthite Company Information
- 13.13.2 Synthite Rosmarinus Officinalis Leaf Extract Product Portfolios and

Specifications

- 13.13.3 Synthite Rosmarinus Officinalis Leaf Extract Sales, Revenue, Price and Gross Margin (2018-2023)
 - 13.13.4 Synthite Main Business Overview
 - 13.13.5 Synthite Latest Developments
- 13.14 Geneham Pharmaceutical
- 13.14.1 Geneham Pharmaceutical Company Information
- 13.14.2 Geneham Pharmaceutical Rosmarinus Officinalis Leaf Extract Product

Portfolios and Specifications

13.14.3 Geneham Pharmaceutical Rosmarinus Officinalis Leaf Extract Sales,

Revenue, Price and Gross Margin (2018-2023)

- 13.14.4 Geneham Pharmaceutical Main Business Overview
- 13.14.5 Geneham Pharmaceutical Latest Developments
- 13.15 Changsha E.K HERB
 - 13.15.1 Changsha E.K HERB Company Information
- 13.15.2 Changsha E.K HERB Rosmarinus Officinalis Leaf Extract Product Portfolios and Specifications
- 13.15.3 Changsha E.K HERB Rosmarinus Officinalis Leaf Extract Sales, Revenue, Price and Gross Margin (2018-2023)
 - 13.15.4 Changsha E.K HERB Main Business Overview
 - 13.15.5 Changsha E.K HERB Latest Developments
- 13.16 Hainan Super Biotech
 - 13.16.1 Hainan Super Biotech Company Information
- 13.16.2 Hainan Super Biotech Rosmarinus Officinalis Leaf Extract Product Portfolios and Specifications
- 13.16.3 Hainan Super Biotech Rosmarinus Officinalis Leaf Extract Sales, Revenue, Price and Gross Margin (2018-2023)
 - 13.16.4 Hainan Super Biotech Main Business Overview
 - 13.16.5 Hainan Super Biotech Latest Developments
- 13.17 Honsea Sunshine Biotech
 - 13.17.1 Honsea Sunshine Biotech Company Information
- 13.17.2 Honsea Sunshine Biotech Rosmarinus Officinalis Leaf Extract Product



- 13.17.3 Honsea Sunshine Biotech Rosmarinus Officinalis Leaf Extract Sales,
- Revenue, Price and Gross Margin (2018-2023)
 - 13.17.4 Honsea Sunshine Biotech Main Business Overview
 - 13.17.5 Honsea Sunshine Biotech Latest Developments
- 13.18 Naturalin Bio-Resources
 - 13.18.1 Naturalin Bio-Resources Company Information
- 13.18.2 Naturalin Bio-Resources Rosmarinus Officinalis Leaf Extract Product
- Portfolios and Specifications
- 13.18.3 Naturalin Bio-Resources Rosmarinus Officinalis Leaf Extract Sales, Revenue,
- Price and Gross Margin (2018-2023)
 - 13.18.4 Naturalin Bio-Resources Main Business Overview
 - 13.18.5 Naturalin Bio-Resources Latest Developments

14 RESEARCH FINDINGS AND CONCLUSION



List Of Tables

LIST OF TABLES

- Table 1. Rosmarinus Officinalis Leaf Extract Annual Sales CAGR by Geographic Region (2018, 2022 & 2029) & (\$ millions)
- Table 2. Rosmarinus Officinalis Leaf Extract Annual Sales CAGR by Country/Region (2018, 2022 & 2029) & (\$ millions)
- Table 3. Major Players of Carnosic Acid
- Table 4. Major Players of Rosemarinic Acid
- Table 5. Major Players of Essential Oil
- Table 6. Major Players of Others
- Table 7. Global Rosmarinus Officinalis Leaf Extract Sales by Type (2018-2023) & (Kiloton)
- Table 8. Global Rosmarinus Officinalis Leaf Extract Sales Market Share by Type (2018-2023)
- Table 9. Global Rosmarinus Officinalis Leaf Extract Revenue by Type (2018-2023) & (\$ million)
- Table 10. Global Rosmarinus Officinalis Leaf Extract Revenue Market Share by Type (2018-2023)
- Table 11. Global Rosmarinus Officinalis Leaf Extract Sale Price by Type (2018-2023) & (US\$/Ton)
- Table 12. Global Rosmarinus Officinalis Leaf Extract Sales by Application (2018-2023) & (Kiloton)
- Table 13. Global Rosmarinus Officinalis Leaf Extract Sales Market Share by Application (2018-2023)
- Table 14. Global Rosmarinus Officinalis Leaf Extract Revenue by Application (2018-2023)
- Table 15. Global Rosmarinus Officinalis Leaf Extract Revenue Market Share by Application (2018-2023)
- Table 16. Global Rosmarinus Officinalis Leaf Extract Sale Price by Application (2018-2023) & (US\$/Ton)
- Table 17. Global Rosmarinus Officinalis Leaf Extract Sales by Company (2018-2023) & (Kiloton)
- Table 18. Global Rosmarinus Officinalis Leaf Extract Sales Market Share by Company (2018-2023)
- Table 19. Global Rosmarinus Officinalis Leaf Extract Revenue by Company (2018-2023) (\$ Millions)
- Table 20. Global Rosmarinus Officinalis Leaf Extract Revenue Market Share by



Company (2018-2023)

Table 21. Global Rosmarinus Officinalis Leaf Extract Sale Price by Company (2018-2023) & (US\$/Ton)

Table 22. Key Manufacturers Rosmarinus Officinalis Leaf Extract Producing Area Distribution and Sales Area

Table 23. Players Rosmarinus Officinalis Leaf Extract Products Offered

Table 24. Rosmarinus Officinalis Leaf Extract Concentration Ratio (CR3, CR5 and CR10) & (2018-2023)

Table 25. New Products and Potential Entrants

Table 26. Mergers & Acquisitions, Expansion

Table 27. Global Rosmarinus Officinalis Leaf Extract Sales by Geographic Region (2018-2023) & (Kiloton)

Table 28. Global Rosmarinus Officinalis Leaf Extract Sales Market Share Geographic Region (2018-2023)

Table 29. Global Rosmarinus Officinalis Leaf Extract Revenue by Geographic Region (2018-2023) & (\$ millions)

Table 30. Global Rosmarinus Officinalis Leaf Extract Revenue Market Share by Geographic Region (2018-2023)

Table 31. Global Rosmarinus Officinalis Leaf Extract Sales by Country/Region (2018-2023) & (Kiloton)

Table 32. Global Rosmarinus Officinalis Leaf Extract Sales Market Share by Country/Region (2018-2023)

Table 33. Global Rosmarinus Officinalis Leaf Extract Revenue by Country/Region (2018-2023) & (\$ millions)

Table 34. Global Rosmarinus Officinalis Leaf Extract Revenue Market Share by Country/Region (2018-2023)

Table 35. Americas Rosmarinus Officinalis Leaf Extract Sales by Country (2018-2023) & (Kiloton)

Table 36. Americas Rosmarinus Officinalis Leaf Extract Sales Market Share by Country (2018-2023)

Table 37. Americas Rosmarinus Officinalis Leaf Extract Revenue by Country (2018-2023) & (\$ Millions)

Table 38. Americas Rosmarinus Officinalis Leaf Extract Revenue Market Share by Country (2018-2023)

Table 39. Americas Rosmarinus Officinalis Leaf Extract Sales by Type (2018-2023) & (Kiloton)

Table 40. Americas Rosmarinus Officinalis Leaf Extract Sales by Application (2018-2023) & (Kiloton)

Table 41. APAC Rosmarinus Officinalis Leaf Extract Sales by Region (2018-2023) &



(Kiloton)

Table 42. APAC Rosmarinus Officinalis Leaf Extract Sales Market Share by Region (2018-2023)

Table 43. APAC Rosmarinus Officinalis Leaf Extract Revenue by Region (2018-2023) & (\$ Millions)

Table 44. APAC Rosmarinus Officinalis Leaf Extract Revenue Market Share by Region (2018-2023)

Table 45. APAC Rosmarinus Officinalis Leaf Extract Sales by Type (2018-2023) & (Kiloton)

Table 46. APAC Rosmarinus Officinalis Leaf Extract Sales by Application (2018-2023) & (Kiloton)

Table 47. Europe Rosmarinus Officinalis Leaf Extract Sales by Country (2018-2023) & (Kiloton)

Table 48. Europe Rosmarinus Officinalis Leaf Extract Sales Market Share by Country (2018-2023)

Table 49. Europe Rosmarinus Officinalis Leaf Extract Revenue by Country (2018-2023) & (\$ Millions)

Table 50. Europe Rosmarinus Officinalis Leaf Extract Revenue Market Share by Country (2018-2023)

Table 51. Europe Rosmarinus Officinalis Leaf Extract Sales by Type (2018-2023) & (Kiloton)

Table 52. Europe Rosmarinus Officinalis Leaf Extract Sales by Application (2018-2023) & (Kiloton)

Table 53. Middle East & Africa Rosmarinus Officinalis Leaf Extract Sales by Country (2018-2023) & (Kiloton)

Table 54. Middle East & Africa Rosmarinus Officinalis Leaf Extract Sales Market Share by Country (2018-2023)

Table 55. Middle East & Africa Rosmarinus Officinalis Leaf Extract Revenue by Country (2018-2023) & (\$ Millions)

Table 56. Middle East & Africa Rosmarinus Officinalis Leaf Extract Revenue Market Share by Country (2018-2023)

Table 57. Middle East & Africa Rosmarinus Officinalis Leaf Extract Sales by Type (2018-2023) & (Kiloton)

Table 58. Middle East & Africa Rosmarinus Officinalis Leaf Extract Sales by Application (2018-2023) & (Kiloton)

Table 59. Key Market Drivers & Growth Opportunities of Rosmarinus Officinalis Leaf Extract

Table 60. Key Market Challenges & Risks of Rosmarinus Officinalis Leaf Extract

Table 61. Key Industry Trends of Rosmarinus Officinalis Leaf Extract



- Table 62. Rosmarinus Officinalis Leaf Extract Raw Material
- Table 63. Key Suppliers of Raw Materials
- Table 64. Rosmarinus Officinalis Leaf Extract Distributors List
- Table 65. Rosmarinus Officinalis Leaf Extract Customer List
- Table 66. Global Rosmarinus Officinalis Leaf Extract Sales Forecast by Region (2024-2029) & (Kiloton)
- Table 67. Global Rosmarinus Officinalis Leaf Extract Revenue Forecast by Region (2024-2029) & (\$ millions)
- Table 68. Americas Rosmarinus Officinalis Leaf Extract Sales Forecast by Country (2024-2029) & (Kiloton)
- Table 69. Americas Rosmarinus Officinalis Leaf Extract Revenue Forecast by Country (2024-2029) & (\$ millions)
- Table 70. APAC Rosmarinus Officinalis Leaf Extract Sales Forecast by Region (2024-2029) & (Kiloton)
- Table 71. APAC Rosmarinus Officinalis Leaf Extract Revenue Forecast by Region (2024-2029) & (\$ millions)
- Table 72. Europe Rosmarinus Officinalis Leaf Extract Sales Forecast by Country (2024-2029) & (Kiloton)
- Table 73. Europe Rosmarinus Officinalis Leaf Extract Revenue Forecast by Country (2024-2029) & (\$ millions)
- Table 74. Middle East & Africa Rosmarinus Officinalis Leaf Extract Sales Forecast by Country (2024-2029) & (Kiloton)
- Table 75. Middle East & Africa Rosmarinus Officinalis Leaf Extract Revenue Forecast by Country (2024-2029) & (\$ millions)
- Table 76. Global Rosmarinus Officinalis Leaf Extract Sales Forecast by Type (2024-2029) & (Kiloton)
- Table 77. Global Rosmarinus Officinalis Leaf Extract Revenue Forecast by Type (2024-2029) & (\$ Millions)
- Table 78. Global Rosmarinus Officinalis Leaf Extract Sales Forecast by Application (2024-2029) & (Kiloton)
- Table 79. Global Rosmarinus Officinalis Leaf Extract Revenue Forecast by Application (2024-2029) & (\$ Millions)
- Table 80. Premier Specialties Basic Information, Rosmarinus Officinalis Leaf Extract Manufacturing Base, Sales Area and Its Competitors
- Table 81. Premier Specialties Rosmarinus Officinalis Leaf Extract Product Portfolios and Specifications
- Table 82. Premier Specialties Rosmarinus Officinalis Leaf Extract Sales (Kiloton),
- Revenue (\$ Million), Price (US\$/Ton) and Gross Margin (2018-2023)
- Table 83. Premier Specialties Main Business



Table 84. Premier Specialties Latest Developments

Table 85. Dermalab Basic Information, Rosmarinus Officinalis Leaf Extract

Manufacturing Base, Sales Area and Its Competitors

Table 86. Dermalab Rosmarinus Officinalis Leaf Extract Product Portfolios and Specifications

Table 87. Dermalab Rosmarinus Officinalis Leaf Extract Sales (Kiloton), Revenue (\$ Million), Price (US\$/Ton) and Gross Margin (2018-2023)

Table 88. Dermalab Main Business

Table 89. Dermalab Latest Developments

Table 90. Sensient Cosmetic Technologies Basic Information, Rosmarinus Officinalis Leaf Extract Manufacturing Base, Sales Area and Its Competitors

Table 91. Sensient Cosmetic Technologies Rosmarinus Officinalis Leaf Extract Product Portfolios and Specifications

Table 92. Sensient Cosmetic Technologies Rosmarinus Officinalis Leaf Extract Sales

(Kiloton), Revenue (\$ Million), Price (US\$/Ton) and Gross Margin (2018-2023)

Table 93. Sensient Cosmetic Technologies Main Business

Table 94. Sensient Cosmetic Technologies Latest Developments

Table 95. All Organic Treasures Basic Information, Rosmarinus Officinalis Leaf Extract Manufacturing Base, Sales Area and Its Competitors

Table 96. All Organic Treasures Rosmarinus Officinalis Leaf Extract Product Portfolios and Specifications

Table 97. All Organic Treasures Rosmarinus Officinalis Leaf Extract Sales (Kiloton),

Revenue (\$ Million), Price (US\$/Ton) and Gross Margin (2018-2023)

Table 98. All Organic Treasures Main Business

Table 99. All Organic Treasures Latest Developments

Table 100. Bontoux Basic Information, Rosmarinus Officinalis Leaf Extract

Manufacturing Base, Sales Area and Its Competitors

Table 101. Bontoux Rosmarinus Officinalis Leaf Extract Product Portfolios and Specifications

Table 102. Bontoux Rosmarinus Officinalis Leaf Extract Sales (Kiloton), Revenue (\$ Million), Price (US\$/Ton) and Gross Margin (2018-2023)

Table 103. Bontoux Main Business

Table 104. Bontoux Latest Developments

Table 105. Sabinsa Basic Information, Rosmarinus Officinalis Leaf Extract

Manufacturing Base, Sales Area and Its Competitors

Table 106. Sabinsa Rosmarinus Officinalis Leaf Extract Product Portfolios and Specifications

Table 107. Sabinsa Rosmarinus Officinalis Leaf Extract Sales (Kiloton), Revenue (\$ Million), Price (US\$/Ton) and Gross Margin (2018-2023)



Table 108. Sabinsa Main Business

Table 109. Sabinsa Latest Developments

Table 110. FLAVEX Naturextrakte Basic Information, Rosmarinus Officinalis Leaf

Extract Manufacturing Base, Sales Area and Its Competitors

Table 111. FLAVEX Naturextrakte Rosmarinus Officinalis Leaf Extract Product

Portfolios and Specifications

Table 112. FLAVEX Naturextrakte Rosmarinus Officinalis Leaf Extract Sales (Kiloton),

Revenue (\$ Million), Price (US\$/Ton) and Gross Margin (2018-2023)

Table 113. FLAVEX Naturextrakte Main Business

Table 114. FLAVEX Naturextrakte Latest Developments

Table 115. Naturex Basic Information, Rosmarinus Officinalis Leaf Extract

Manufacturing Base, Sales Area and Its Competitors

Table 116. Naturex Rosmarinus Officinalis Leaf Extract Product Portfolios and Specifications

Table 117. Naturex Rosmarinus Officinalis Leaf Extract Sales (Kiloton), Revenue (\$

Million), Price (US\$/Ton) and Gross Margin (2018-2023)

Table 118. Naturex Main Business

Table 119. Naturex Latest Developments

Table 120. Danisco(DuPont) Basic Information, Rosmarinus Officinalis Leaf Extract

Manufacturing Base, Sales Area and Its Competitors

Table 121. Danisco(DuPont) Rosmarinus Officinalis Leaf Extract Product Portfolios and Specifications

Table 122. Danisco(DuPont) Rosmarinus Officinalis Leaf Extract Sales (Kiloton),

Revenue (\$ Million), Price (US\$/Ton) and Gross Margin (2018-2023)

Table 123. Danisco(DuPont) Main Business

Table 124. Danisco(DuPont) Latest Developments

Table 125. Kalsec Basic Information, Rosmarinus Officinalis Leaf Extract Manufacturing

Base, Sales Area and Its Competitors

Table 126. Kalsec Rosmarinus Officinalis Leaf Extract Product Portfolios and

Specifications

Table 127. Kalsec Rosmarinus Officinalis Leaf Extract Sales (Kiloton), Revenue (\$

Million), Price (US\$/Ton) and Gross Margin (2018-2023)

Table 128. Kalsec Main Business

Table 129. Kalsec Latest Developments

Table 130. Kemin Basic Information, Rosmarinus Officinalis Leaf Extract Manufacturing

Base, Sales Area and Its Competitors

Table 131. Kemin Rosmarinus Officinalis Leaf Extract Product Portfolios and

Specifications

Table 132. Kemin Rosmarinus Officinalis Leaf Extract Sales (Kiloton), Revenue (\$



Million), Price (US\$/Ton) and Gross Margin (2018-2023)

Table 133. Kemin Main Business

Table 134. Kemin Latest Developments

Table 135. Monteloeder Basic Information, Rosmarinus Officinalis Leaf Extract

Manufacturing Base, Sales Area and Its Competitors

Table 136. Monteloeder Rosmarinus Officinalis Leaf Extract Product Portfolios and Specifications

Table 137. Monteloeder Rosmarinus Officinalis Leaf Extract Sales (Kiloton), Revenue (\$ Million), Price (US\$/Ton) and Gross Margin (2018-2023)

Table 138. Monteloeder Main Business

Table 139. Monteloeder Latest Developments

Table 140. Synthite Basic Information, Rosmarinus Officinalis Leaf Extract

Manufacturing Base, Sales Area and Its Competitors

Table 141. Synthite Rosmarinus Officinalis Leaf Extract Product Portfolios and Specifications

Table 142. Synthite Rosmarinus Officinalis Leaf Extract Sales (Kiloton), Revenue (\$ Million), Price (US\$/Ton) and Gross Margin (2018-2023)

Table 143. Synthite Main Business

Table 144. Synthite Latest Developments

Table 145. Geneham Pharmaceutical Basic Information, Rosmarinus Officinalis Leaf

Extract Manufacturing Base, Sales Area and Its Competitors

Table 146, Canabam Pharmacoutical Basmarinus Officinalia

Table 146. Geneham Pharmaceutical Rosmarinus Officinalis Leaf Extract Product Portfolios and Specifications

Table 147. Geneham Pharmaceutical Rosmarinus Officinalis Leaf Extract Sales (Kiloton), Revenue (\$ Million), Price (US\$/Ton) and Gross Margin (2018-2023)

Table 148. Geneham Pharmaceutical Main Business

Table 149. Geneham Pharmaceutical Latest Developments

Table 150. Changsha E.K HERB Basic Information, Rosmarinus Officinalis Leaf Extract Manufacturing Base, Sales Area and Its Competitors

Table 151. Changsha E.K HERB Rosmarinus Officinalis Leaf Extract Product Portfolios and Specifications

Table 152. Changsha E.K HERB Rosmarinus Officinalis Leaf Extract Sales (Kiloton),

Revenue (\$ Million), Price (US\$/Ton) and Gross Margin (2018-2023)

Table 153. Changsha E.K HERB Main Business

Table 154. Changsha E.K HERB Latest Developments

Table 155. Hainan Super Biotech Basic Information, Rosmarinus Officinalis Leaf Extract Manufacturing Base, Sales Area and Its Competitors

Table 156. Hainan Super Biotech Rosmarinus Officinalis Leaf Extract Product Portfolios and Specifications



Table 157. Hainan Super Biotech Rosmarinus Officinalis Leaf Extract Sales (Kiloton),

Revenue (\$ Million), Price (US\$/Ton) and Gross Margin (2018-2023)

Table 158. Hainan Super Biotech Main Business

Table 159. Hainan Super Biotech Latest Developments

Table 160. Honsea Sunshine Biotech Basic Information, Rosmarinus Officinalis Leaf

Extract Manufacturing Base, Sales Area and Its Competitors

Table 161. Honsea Sunshine Biotech Rosmarinus Officinalis Leaf Extract Product

Portfolios and Specifications

Table 162. Honsea Sunshine Biotech Rosmarinus Officinalis Leaf Extract Sales

(Kiloton), Revenue (\$ Million), Price (US\$/Ton) and Gross Margin (2018-2023)

Table 163. Honsea Sunshine Biotech Main Business

Table 164. Honsea Sunshine Biotech Latest Developments

Table 165. Naturalin Bio-Resources Basic Information, Rosmarinus Officinalis Leaf

Extract Manufacturing Base, Sales Area and Its Competitors

Table 166. Naturalin Bio-Resources Rosmarinus Officinalis Leaf Extract Product

Portfolios and Specifications

Table 167. Naturalin Bio-Resources Rosmarinus Officinalis Leaf Extract Sales (Kiloton),

Revenue (\$ Million), Price (US\$/Ton) and Gross Margin (2018-2023)

Table 168. Naturalin Bio-Resources Main Business

Table 169. Naturalin Bio-Resources Latest Developments



List Of Figures

LIST OF FIGURES

- Figure 1. Picture of Rosmarinus Officinalis Leaf Extract
- Figure 2. Rosmarinus Officinalis Leaf Extract Report Years Considered
- Figure 3. Research Objectives
- Figure 4. Research Methodology
- Figure 5. Research Process and Data Source
- Figure 6. Global Rosmarinus Officinalis Leaf Extract Sales Growth Rate 2018-2029 (Kiloton)
- Figure 7. Global Rosmarinus Officinalis Leaf Extract Revenue Growth Rate 2018-2029 (\$ Millions)
- Figure 8. Rosmarinus Officinalis Leaf Extract Sales by Region (2018, 2022 & 2029) & (\$ Millions)
- Figure 9. Product Picture of Carnosic Acid
- Figure 10. Product Picture of Rosemarinic Acid
- Figure 11. Product Picture of Essential Oil
- Figure 12. Product Picture of Others
- Figure 13. Global Rosmarinus Officinalis Leaf Extract Sales Market Share by Type in 2022
- Figure 14. Global Rosmarinus Officinalis Leaf Extract Revenue Market Share by Type (2018-2023)
- Figure 15. Rosmarinus Officinalis Leaf Extract Consumed in Food Industry
- Figure 16. Global Rosmarinus Officinalis Leaf Extract Market: Food Industry (2018-2023) & (Kiloton)
- Figure 17. Rosmarinus Officinalis Leaf Extract Consumed in Household Chemicals
- Figure 18. Global Rosmarinus Officinalis Leaf Extract Market: Household Chemicals (2018-2023) & (Kiloton)
- Figure 19. Rosmarinus Officinalis Leaf Extract Consumed in Pharmaceutical Industry
- Figure 20. Global Rosmarinus Officinalis Leaf Extract Market: Pharmaceutical Industry (2018-2023) & (Kiloton)
- Figure 21. Rosmarinus Officinalis Leaf Extract Consumed in Other Industry
- Figure 22. Global Rosmarinus Officinalis Leaf Extract Market: Other Industry (2018-2023) & (Kiloton)
- Figure 23. Global Rosmarinus Officinalis Leaf Extract Sales Market Share by Application (2022)
- Figure 24. Global Rosmarinus Officinalis Leaf Extract Revenue Market Share by Application in 2022



- Figure 25. Rosmarinus Officinalis Leaf Extract Sales Market by Company in 2022 (Kiloton)
- Figure 26. Global Rosmarinus Officinalis Leaf Extract Sales Market Share by Company in 2022
- Figure 27. Rosmarinus Officinalis Leaf Extract Revenue Market by Company in 2022 (\$ Million)
- Figure 28. Global Rosmarinus Officinalis Leaf Extract Revenue Market Share by Company in 2022
- Figure 29. Global Rosmarinus Officinalis Leaf Extract Sales Market Share by Geographic Region (2018-2023)
- Figure 30. Global Rosmarinus Officinalis Leaf Extract Revenue Market Share by Geographic Region in 2022
- Figure 31. Americas Rosmarinus Officinalis Leaf Extract Sales 2018-2023 (Kiloton)
- Figure 32. Americas Rosmarinus Officinalis Leaf Extract Revenue 2018-2023 (\$ Millions)
- Figure 33. APAC Rosmarinus Officinalis Leaf Extract Sales 2018-2023 (Kiloton)
- Figure 34. APAC Rosmarinus Officinalis Leaf Extract Revenue 2018-2023 (\$ Millions)
- Figure 35. Europe Rosmarinus Officinalis Leaf Extract Sales 2018-2023 (Kiloton)
- Figure 36. Europe Rosmarinus Officinalis Leaf Extract Revenue 2018-2023 (\$ Millions)
- Figure 37. Middle East & Africa Rosmarinus Officinalis Leaf Extract Sales 2018-2023 (Kiloton)
- Figure 38. Middle East & Africa Rosmarinus Officinalis Leaf Extract Revenue 2018-2023 (\$ Millions)
- Figure 39. Americas Rosmarinus Officinalis Leaf Extract Sales Market Share by Country in 2022
- Figure 40. Americas Rosmarinus Officinalis Leaf Extract Revenue Market Share by Country in 2022
- Figure 41. Americas Rosmarinus Officinalis Leaf Extract Sales Market Share by Type (2018-2023)
- Figure 42. Americas Rosmarinus Officinalis Leaf Extract Sales Market Share by Application (2018-2023)
- Figure 43. United States Rosmarinus Officinalis Leaf Extract Revenue Growth 2018-2023 (\$ Millions)
- Figure 44. Canada Rosmarinus Officinalis Leaf Extract Revenue Growth 2018-2023 (\$ Millions)
- Figure 45. Mexico Rosmarinus Officinalis Leaf Extract Revenue Growth 2018-2023 (\$ Millions)
- Figure 46. Brazil Rosmarinus Officinalis Leaf Extract Revenue Growth 2018-2023 (\$ Millions)



- Figure 47. APAC Rosmarinus Officinalis Leaf Extract Sales Market Share by Region in 2022
- Figure 48. APAC Rosmarinus Officinalis Leaf Extract Revenue Market Share by Regions in 2022
- Figure 49. APAC Rosmarinus Officinalis Leaf Extract Sales Market Share by Type (2018-2023)
- Figure 50. APAC Rosmarinus Officinalis Leaf Extract Sales Market Share by Application (2018-2023)
- Figure 51. China Rosmarinus Officinalis Leaf Extract Revenue Growth 2018-2023 (\$ Millions)
- Figure 52. Japan Rosmarinus Officinalis Leaf Extract Revenue Growth 2018-2023 (\$ Millions)
- Figure 53. South Korea Rosmarinus Officinalis Leaf Extract Revenue Growth 2018-2023 (\$ Millions)
- Figure 54. Southeast Asia Rosmarinus Officinalis Leaf Extract Revenue Growth 2018-2023 (\$ Millions)
- Figure 55. India Rosmarinus Officinalis Leaf Extract Revenue Growth 2018-2023 (\$ Millions)
- Figure 56. Australia Rosmarinus Officinalis Leaf Extract Revenue Growth 2018-2023 (\$ Millions)
- Figure 57. China Taiwan Rosmarinus Officinalis Leaf Extract Revenue Growth 2018-2023 (\$ Millions)
- Figure 58. Europe Rosmarinus Officinalis Leaf Extract Sales Market Share by Country in 2022
- Figure 59. Europe Rosmarinus Officinalis Leaf Extract Revenue Market Share by Country in 2022
- Figure 60. Europe Rosmarinus Officinalis Leaf Extract Sales Market Share by Type (2018-2023)
- Figure 61. Europe Rosmarinus Officinalis Leaf Extract Sales Market Share by Application (2018-2023)
- Figure 62. Germany Rosmarinus Officinalis Leaf Extract Revenue Growth 2018-2023 (\$ Millions)
- Figure 63. France Rosmarinus Officinalis Leaf Extract Revenue Growth 2018-2023 (\$ Millions)
- Figure 64. UK Rosmarinus Officinalis Leaf Extract Revenue Growth 2018-2023 (\$ Millions)
- Figure 65. Italy Rosmarinus Officinalis Leaf Extract Revenue Growth 2018-2023 (\$ Millions)
- Figure 66. Russia Rosmarinus Officinalis Leaf Extract Revenue Growth 2018-2023 (\$



Millions)

Figure 67. Middle East & Africa Rosmarinus Officinalis Leaf Extract Sales Market Share by Country in 2022

Figure 68. Middle East & Africa Rosmarinus Officinalis Leaf Extract Revenue Market Share by Country in 2022

Figure 69. Middle East & Africa Rosmarinus Officinalis Leaf Extract Sales Market Share by Type (2018-2023)

Figure 70. Middle East & Africa Rosmarinus Officinalis Leaf Extract Sales Market Share by Application (2018-2023)

Figure 71. Egypt Rosmarinus Officinalis Leaf Extract Revenue Growth 2018-2023 (\$ Millions)

Figure 72. South Africa Rosmarinus Officinalis Leaf Extract Revenue Growth 2018-2023 (\$ Millions)

Figure 73. Israel Rosmarinus Officinalis Leaf Extract Revenue Growth 2018-2023 (\$ Millions)

Figure 74. Turkey Rosmarinus Officinalis Leaf Extract Revenue Growth 2018-2023 (\$ Millions)

Figure 75. GCC Country Rosmarinus Officinalis Leaf Extract Revenue Growth 2018-2023 (\$ Millions)

Figure 76. Manufacturing Cost Structure Analysis of Rosmarinus Officinalis Leaf Extract in 2022

Figure 77. Manufacturing Process Analysis of Rosmarinus Officinalis Leaf Extract

Figure 78. Industry Chain Structure of Rosmarinus Officinalis Leaf Extract

Figure 79. Channels of Distribution

Figure 80. Global Rosmarinus Officinalis Leaf Extract Sales Market Forecast by Region (2024-2029)

Figure 81. Global Rosmarinus Officinalis Leaf Extract Revenue Market Share Forecast by Region (2024-2029)

Figure 82. Global Rosmarinus Officinalis Leaf Extract Sales Market Share Forecast by Type (2024-2029)

Figure 83. Global Rosmarinus Officinalis Leaf Extract Revenue Market Share Forecast by Type (2024-2029)

Figure 84. Global Rosmarinus Officinalis Leaf Extract Sales Market Share Forecast by Application (2024-2029)

Figure 85. Global Rosmarinus Officinalis Leaf Extract Revenue Market Share Forecast by Application (2024-2029)



I would like to order

Product name: Global Rosmarinus Officinalis Leaf Extract Market Growth 2023-2029

Product link: https://marketpublishers.com/r/GD91B5D0F754EN.html

Price: US\$ 3,660.00 (Single User License / Electronic Delivery)

If you want to order Corporate License or Hard Copy, please, contact our Customer

Service:

info@marketpublishers.com

Payment

To pay by Credit Card (Visa, MasterCard, American Express, PayPal), please, click button on product page https://marketpublishers.com/r/GD91B5D0F754EN.html

To pay by Wire Transfer, please, fill in your contact details in the form below:

First name:	
Last name:	
Email:	
Company:	
Address:	
City:	
Zip code:	
Country:	
Tel:	
Fax:	
Your message:	
	**All fields are required
	Custumer signature

Please, note that by ordering from marketpublishers.com you are agreeing to our Terms & Conditions at https://marketpublishers.com/docs/terms.html

To place an order via fax simply print this form, fill in the information below and fax the completed form to +44 20 7900 3970