

Global Roller Plunger Limit Switch Market Growth 2023-2029

https://marketpublishers.com/r/G495FE720548EN.html

Date: May 2023

Pages: 104

Price: US\$ 3,660.00 (Single User License)

ID: G495FE720548EN

Abstracts

The report requires updating with new data and is sent in 48 hours after order is placed.

The global Roller Plunger Limit Switch market size is projected to grow from US\$ million in 2022 to US\$ million in 2029; it is expected to grow at a CAGR of % from 2023 to 2029.

United States market for Roller Plunger Limit Switch is estimated to increase from US\$ million in 2022 to US\$ million by 2029, at a CAGR of % from 2023 through 2029.

China market for Roller Plunger Limit Switch is estimated to increase from US\$ million in 2022 to US\$ million by 2029, at a CAGR of % from 2023 through 2029.

Europe market for Roller Plunger Limit Switch is estimated to increase from US\$ million in 2022 to US\$ million by 2029, at a CAGR of % from 2023 through 2029.

Global key Roller Plunger Limit Switch players cover Altech Corporation, Banner Engineering Corporation, Carlo Gavazzi Inc., Crouzet, Honeywell, LogiSwitch, Moujen, NTE Electronics, Inc and Omron, etc. In terms of revenue, the global two largest companies occupied for a share nearly % in 2022.

The Roller Plunger Limit Switch is an electrical switch that controls the opening and closing of a circuit by mechanical means. It consists of a switch head with rollers and a mountable bracket. When the object to be controlled touches the roller on the switch head, the roller will be pushed, so that the circuit inside the switch head is closed or disconnected, so as to play the role of detection or control. Roller limit switches are commonly used where detection of an object's position and range of motion is required.



They can be used in automation equipment, mechanical equipment, industrial control systems, logistics systems, building safety doors and other fields. One advantage of roller limit switches compared to other types of limit switches is that the rollers can better adapt to the surface shape and material of the detected object, thus improving the accuracy and reliability of detection. In addition, the simple structure of the roller limit switch and the convenience of use make it widely used in many industrial and mechanical applications.

LPI (LP Information)' newest research report, the "Roller Plunger Limit Switch Industry Forecast" looks at past sales and reviews total world Roller Plunger Limit Switch sales in 2022, providing a comprehensive analysis by region and market sector of projected Roller Plunger Limit Switch sales for 2023 through 2029. With Roller Plunger Limit Switch sales broken down by region, market sector and sub-sector, this report provides a detailed analysis in US\$ millions of the world Roller Plunger Limit Switch industry.

This Insight Report provides a comprehensive analysis of the global Roller Plunger Limit Switch landscape and highlights key trends related to product segmentation, company formation, revenue, and market share, latest development, and M&A activity. This report also analyzes the strategies of leading global companies with a focus on Roller Plunger Limit Switch portfolios and capabilities, market entry strategies, market positions, and geographic footprints, to better understand these firms' unique position in an accelerating global Roller Plunger Limit Switch market.

This Insight Report evaluates the key market trends, drivers, and affecting factors shaping the global outlook for Roller Plunger Limit Switch and breaks down the forecast by type, by application, geography, and market size to highlight emerging pockets of opportunity. With a transparent methodology based on hundreds of bottom-up qualitative and quantitative market inputs, this study forecast offers a highly nuanced view of the current state and future trajectory in the global Roller Plunger Limit Switch.

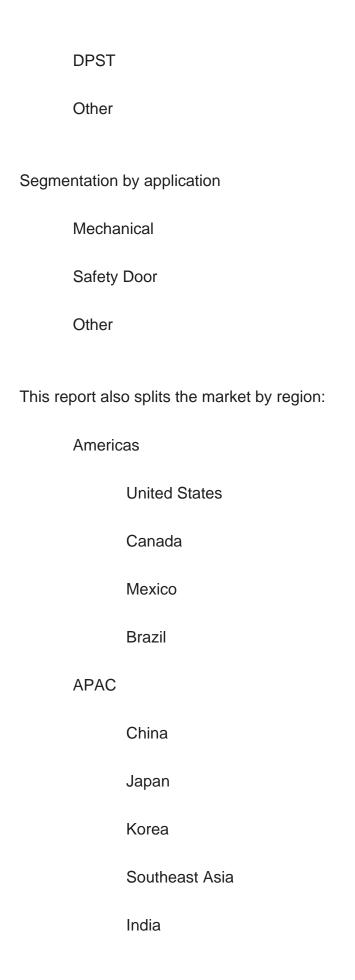
This report presents a comprehensive overview, market shares, and growth opportunities of Roller Plunger Limit Switch market by product type, application, key manufacturers and key regions and countries.

Market Segmentation:

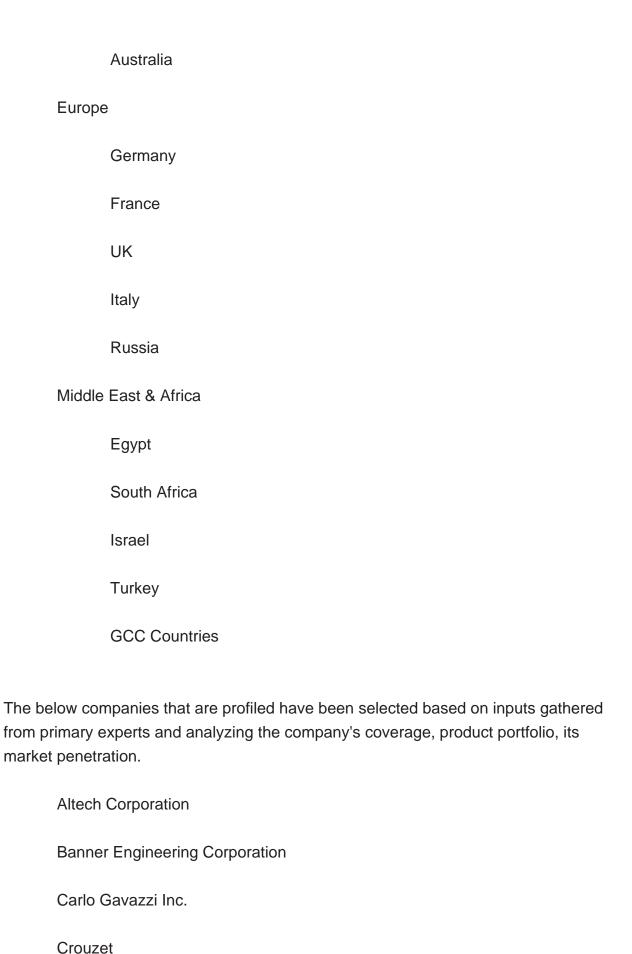
Segmentation by type

SPDT

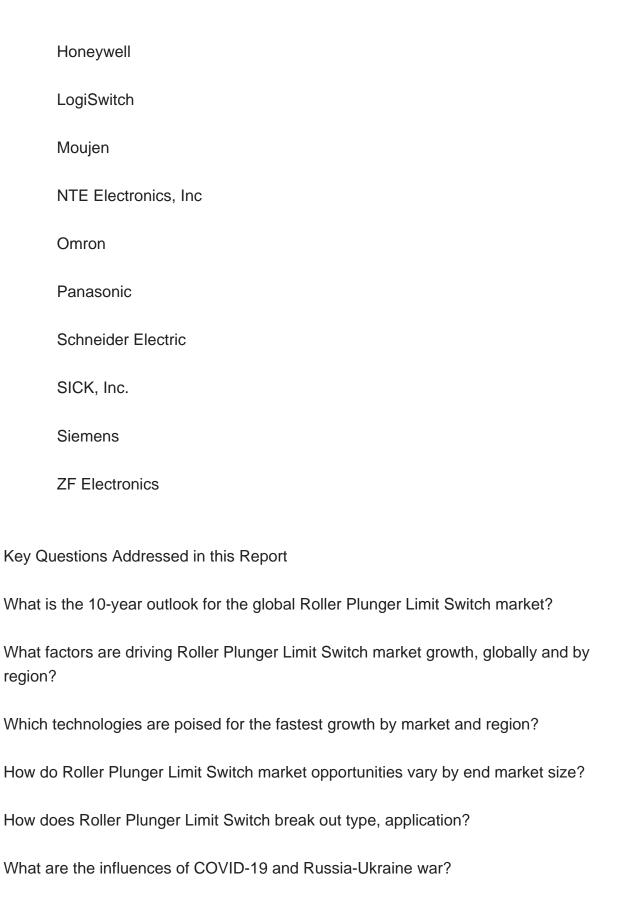














Contents

1 SCOPE OF THE REPORT

- 1.1 Market Introduction
- 1.2 Years Considered
- 1.3 Research Objectives
- 1.4 Market Research Methodology
- 1.5 Research Process and Data Source
- 1.6 Economic Indicators
- 1.7 Currency Considered
- 1.8 Market Estimation Caveats

2 EXECUTIVE SUMMARY

- 2.1 World Market Overview
 - 2.1.1 Global Roller Plunger Limit Switch Annual Sales 2018-2029
- 2.1.2 World Current & Future Analysis for Roller Plunger Limit Switch by Geographic Region, 2018, 2022 & 2029
- 2.1.3 World Current & Future Analysis for Roller Plunger Limit Switch by Country/Region, 2018, 2022 & 2029
- 2.2 Roller Plunger Limit Switch Segment by Type
 - 2.2.1 SPDT
 - 2.2.2 DPST
 - 2.2.3 Other
- 2.3 Roller Plunger Limit Switch Sales by Type
 - 2.3.1 Global Roller Plunger Limit Switch Sales Market Share by Type (2018-2023)
- 2.3.2 Global Roller Plunger Limit Switch Revenue and Market Share by Type (2018-2023)
- 2.3.3 Global Roller Plunger Limit Switch Sale Price by Type (2018-2023)
- 2.4 Roller Plunger Limit Switch Segment by Application
 - 2.4.1 Mechanical
 - 2.4.2 Safety Door
 - 2.4.3 Other
- 2.5 Roller Plunger Limit Switch Sales by Application
 - 2.5.1 Global Roller Plunger Limit Switch Sale Market Share by Application (2018-2023)
- 2.5.2 Global Roller Plunger Limit Switch Revenue and Market Share by Application (2018-2023)
 - 2.5.3 Global Roller Plunger Limit Switch Sale Price by Application (2018-2023)



3 GLOBAL ROLLER PLUNGER LIMIT SWITCH BY COMPANY

- 3.1 Global Roller Plunger Limit Switch Breakdown Data by Company
 - 3.1.1 Global Roller Plunger Limit Switch Annual Sales by Company (2018-2023)
- 3.1.2 Global Roller Plunger Limit Switch Sales Market Share by Company (2018-2023)
- 3.2 Global Roller Plunger Limit Switch Annual Revenue by Company (2018-2023)
 - 3.2.1 Global Roller Plunger Limit Switch Revenue by Company (2018-2023)
- 3.2.2 Global Roller Plunger Limit Switch Revenue Market Share by Company (2018-2023)
- 3.3 Global Roller Plunger Limit Switch Sale Price by Company
- 3.4 Key Manufacturers Roller Plunger Limit Switch Producing Area Distribution, Sales Area, Product Type
 - 3.4.1 Key Manufacturers Roller Plunger Limit Switch Product Location Distribution
 - 3.4.2 Players Roller Plunger Limit Switch Products Offered
- 3.5 Market Concentration Rate Analysis
 - 3.5.1 Competition Landscape Analysis
 - 3.5.2 Concentration Ratio (CR3, CR5 and CR10) & (2018-2023)
- 3.6 New Products and Potential Entrants
- 3.7 Mergers & Acquisitions, Expansion

4 WORLD HISTORIC REVIEW FOR ROLLER PLUNGER LIMIT SWITCH BY GEOGRAPHIC REGION

- 4.1 World Historic Roller Plunger Limit Switch Market Size by Geographic Region (2018-2023)
- 4.1.1 Global Roller Plunger Limit Switch Annual Sales by Geographic Region (2018-2023)
- 4.1.2 Global Roller Plunger Limit Switch Annual Revenue by Geographic Region (2018-2023)
- 4.2 World Historic Roller Plunger Limit Switch Market Size by Country/Region (2018-2023)
 - 4.2.1 Global Roller Plunger Limit Switch Annual Sales by Country/Region (2018-2023)
- 4.2.2 Global Roller Plunger Limit Switch Annual Revenue by Country/Region (2018-2023)
- 4.3 Americas Roller Plunger Limit Switch Sales Growth
- 4.4 APAC Roller Plunger Limit Switch Sales Growth
- 4.5 Europe Roller Plunger Limit Switch Sales Growth
- 4.6 Middle East & Africa Roller Plunger Limit Switch Sales Growth



5 AMERICAS

- 5.1 Americas Roller Plunger Limit Switch Sales by Country
 - 5.1.1 Americas Roller Plunger Limit Switch Sales by Country (2018-2023)
 - 5.1.2 Americas Roller Plunger Limit Switch Revenue by Country (2018-2023)
- 5.2 Americas Roller Plunger Limit Switch Sales by Type
- 5.3 Americas Roller Plunger Limit Switch Sales by Application
- 5.4 United States
- 5.5 Canada
- 5.6 Mexico
- 5.7 Brazil

6 APAC

- 6.1 APAC Roller Plunger Limit Switch Sales by Region
 - 6.1.1 APAC Roller Plunger Limit Switch Sales by Region (2018-2023)
 - 6.1.2 APAC Roller Plunger Limit Switch Revenue by Region (2018-2023)
- 6.2 APAC Roller Plunger Limit Switch Sales by Type
- 6.3 APAC Roller Plunger Limit Switch Sales by Application
- 6.4 China
- 6.5 Japan
- 6.6 South Korea
- 6.7 Southeast Asia
- 6.8 India
- 6.9 Australia
- 6.10 China Taiwan

7 EUROPE

- 7.1 Europe Roller Plunger Limit Switch by Country
 - 7.1.1 Europe Roller Plunger Limit Switch Sales by Country (2018-2023)
 - 7.1.2 Europe Roller Plunger Limit Switch Revenue by Country (2018-2023)
- 7.2 Europe Roller Plunger Limit Switch Sales by Type
- 7.3 Europe Roller Plunger Limit Switch Sales by Application
- 7.4 Germany
- 7.5 France
- 7.6 UK
- 7.7 Italy



7.8 Russia

8 MIDDLE EAST & AFRICA

- 8.1 Middle East & Africa Roller Plunger Limit Switch by Country
 - 8.1.1 Middle East & Africa Roller Plunger Limit Switch Sales by Country (2018-2023)
- 8.1.2 Middle East & Africa Roller Plunger Limit Switch Revenue by Country (2018-2023)
- 8.2 Middle East & Africa Roller Plunger Limit Switch Sales by Type
- 8.3 Middle East & Africa Roller Plunger Limit Switch Sales by Application
- 8.4 Egypt
- 8.5 South Africa
- 8.6 Israel
- 8.7 Turkey
- 8.8 GCC Countries

9 MARKET DRIVERS, CHALLENGES AND TRENDS

- 9.1 Market Drivers & Growth Opportunities
- 9.2 Market Challenges & Risks
- 9.3 Industry Trends

10 MANUFACTURING COST STRUCTURE ANALYSIS

- 10.1 Raw Material and Suppliers
- 10.2 Manufacturing Cost Structure Analysis of Roller Plunger Limit Switch
- 10.3 Manufacturing Process Analysis of Roller Plunger Limit Switch
- 10.4 Industry Chain Structure of Roller Plunger Limit Switch

11 MARKETING, DISTRIBUTORS AND CUSTOMER

- 11.1 Sales Channel
 - 11.1.1 Direct Channels
 - 11.1.2 Indirect Channels
- 11.2 Roller Plunger Limit Switch Distributors
- 11.3 Roller Plunger Limit Switch Customer

12 WORLD FORECAST REVIEW FOR ROLLER PLUNGER LIMIT SWITCH BY GEOGRAPHIC REGION



- 12.1 Global Roller Plunger Limit Switch Market Size Forecast by Region
 - 12.1.1 Global Roller Plunger Limit Switch Forecast by Region (2024-2029)
- 12.1.2 Global Roller Plunger Limit Switch Annual Revenue Forecast by Region (2024-2029)
- 12.2 Americas Forecast by Country
- 12.3 APAC Forecast by Region
- 12.4 Europe Forecast by Country
- 12.5 Middle East & Africa Forecast by Country
- 12.6 Global Roller Plunger Limit Switch Forecast by Type
- 12.7 Global Roller Plunger Limit Switch Forecast by Application

13 KEY PLAYERS ANALYSIS

- 13.1 Altech Corporation
 - 13.1.1 Altech Corporation Company Information
- 13.1.2 Altech Corporation Roller Plunger Limit Switch Product Portfolios and Specifications
- 13.1.3 Altech Corporation Roller Plunger Limit Switch Sales, Revenue, Price and Gross Margin (2018-2023)
 - 13.1.4 Altech Corporation Main Business Overview
 - 13.1.5 Altech Corporation Latest Developments
- 13.2 Banner Engineering Corporation
 - 13.2.1 Banner Engineering Corporation Company Information
- 13.2.2 Banner Engineering Corporation Roller Plunger Limit Switch Product Portfolios and Specifications
- 13.2.3 Banner Engineering Corporation Roller Plunger Limit Switch Sales, Revenue, Price and Gross Margin (2018-2023)
 - 13.2.4 Banner Engineering Corporation Main Business Overview
 - 13.2.5 Banner Engineering Corporation Latest Developments
- 13.3 Carlo Gavazzi Inc.
 - 13.3.1 Carlo Gavazzi Inc. Company Information
- 13.3.2 Carlo Gavazzi Inc. Roller Plunger Limit Switch Product Portfolios and Specifications
- 13.3.3 Carlo Gavazzi Inc. Roller Plunger Limit Switch Sales, Revenue, Price and Gross Margin (2018-2023)
 - 13.3.4 Carlo Gavazzi Inc. Main Business Overview
 - 13.3.5 Carlo Gavazzi Inc. Latest Developments
- 13.4 Crouzet



- 13.4.1 Crouzet Company Information
- 13.4.2 Crouzet Roller Plunger Limit Switch Product Portfolios and Specifications
- 13.4.3 Crouzet Roller Plunger Limit Switch Sales, Revenue, Price and Gross Margin (2018-2023)
 - 13.4.4 Crouzet Main Business Overview
 - 13.4.5 Crouzet Latest Developments
- 13.5 Honeywell
 - 13.5.1 Honeywell Company Information
 - 13.5.2 Honeywell Roller Plunger Limit Switch Product Portfolios and Specifications
- 13.5.3 Honeywell Roller Plunger Limit Switch Sales, Revenue, Price and Gross Margin (2018-2023)
 - 13.5.4 Honeywell Main Business Overview
 - 13.5.5 Honeywell Latest Developments
- 13.6 LogiSwitch
 - 13.6.1 LogiSwitch Company Information
 - 13.6.2 LogiSwitch Roller Plunger Limit Switch Product Portfolios and Specifications
- 13.6.3 LogiSwitch Roller Plunger Limit Switch Sales, Revenue, Price and Gross Margin (2018-2023)
 - 13.6.4 LogiSwitch Main Business Overview
 - 13.6.5 LogiSwitch Latest Developments
- 13.7 Moujen
- 13.7.1 Moujen Company Information
- 13.7.2 Moujen Roller Plunger Limit Switch Product Portfolios and Specifications
- 13.7.3 Moujen Roller Plunger Limit Switch Sales, Revenue, Price and Gross Margin (2018-2023)
 - 13.7.4 Moujen Main Business Overview
 - 13.7.5 Moujen Latest Developments
- 13.8 NTE Electronics, Inc
 - 13.8.1 NTE Electronics, Inc Company Information
- 13.8.2 NTE Electronics, Inc Roller Plunger Limit Switch Product Portfolios and Specifications
- 13.8.3 NTE Electronics, Inc Roller Plunger Limit Switch Sales, Revenue, Price and Gross Margin (2018-2023)
 - 13.8.4 NTE Electronics, Inc Main Business Overview
 - 13.8.5 NTE Electronics, Inc Latest Developments
- 13.9 Omron
 - 13.9.1 Omron Company Information
- 13.9.2 Omron Roller Plunger Limit Switch Product Portfolios and Specifications
- 13.9.3 Omron Roller Plunger Limit Switch Sales, Revenue, Price and Gross Margin



(2018-2023)

- 13.9.4 Omron Main Business Overview
- 13.9.5 Omron Latest Developments
- 13.10 Panasonic
 - 13.10.1 Panasonic Company Information
 - 13.10.2 Panasonic Roller Plunger Limit Switch Product Portfolios and Specifications
- 13.10.3 Panasonic Roller Plunger Limit Switch Sales, Revenue, Price and Gross

Margin (2018-2023)

- 13.10.4 Panasonic Main Business Overview
- 13.10.5 Panasonic Latest Developments
- 13.11 Schneider Electric
 - 13.11.1 Schneider Electric Company Information
- 13.11.2 Schneider Electric Roller Plunger Limit Switch Product Portfolios and Specifications
- 13.11.3 Schneider Electric Roller Plunger Limit Switch Sales, Revenue, Price and Gross Margin (2018-2023)
 - 13.11.4 Schneider Electric Main Business Overview
 - 13.11.5 Schneider Electric Latest Developments
- 13.12 SICK, Inc.
- 13.12.1 SICK, Inc. Company Information
- 13.12.2 SICK, Inc. Roller Plunger Limit Switch Product Portfolios and Specifications
- 13.12.3 SICK, Inc. Roller Plunger Limit Switch Sales, Revenue, Price and Gross

Margin (2018-2023)

- 13.12.4 SICK, Inc. Main Business Overview
- 13.12.5 SICK, Inc. Latest Developments
- 13.13 Siemens
 - 13.13.1 Siemens Company Information
 - 13.13.2 Siemens Roller Plunger Limit Switch Product Portfolios and Specifications
- 13.13.3 Siemens Roller Plunger Limit Switch Sales, Revenue, Price and Gross Margin (2018-2023)
 - 13.13.4 Siemens Main Business Overview
 - 13.13.5 Siemens Latest Developments
- 13.14 ZF Electronics
 - 13.14.1 ZF Electronics Company Information
 - 13.14.2 ZF Electronics Roller Plunger Limit Switch Product Portfolios and

Specifications

- 13.14.3 ZF Electronics Roller Plunger Limit Switch Sales, Revenue, Price and Gross Margin (2018-2023)
 - 13.14.4 ZF Electronics Main Business Overview



13.14.5 ZF Electronics Latest Developments

14 RESEARCH FINDINGS AND CONCLUSION



List Of Tables

LIST OF TABLES

- Table 1. Roller Plunger Limit Switch Annual Sales CAGR by Geographic Region (2018, 2022 & 2029) & (\$ millions)
- Table 2. Roller Plunger Limit Switch Annual Sales CAGR by Country/Region (2018, 2022 & 2029) & (\$ millions)
- Table 3. Major Players of SPDT
- Table 4. Major Players of DPST
- Table 5. Major Players of Other
- Table 6. Global Roller Plunger Limit Switch Sales by Type (2018-2023) & (K Units)
- Table 7. Global Roller Plunger Limit Switch Sales Market Share by Type (2018-2023)
- Table 8. Global Roller Plunger Limit Switch Revenue by Type (2018-2023) & (\$ million)
- Table 9. Global Roller Plunger Limit Switch Revenue Market Share by Type (2018-2023)
- Table 10. Global Roller Plunger Limit Switch Sale Price by Type (2018-2023) & (US\$/Unit)
- Table 11. Global Roller Plunger Limit Switch Sales by Application (2018-2023) & (K Units)
- Table 12. Global Roller Plunger Limit Switch Sales Market Share by Application (2018-2023)
- Table 13. Global Roller Plunger Limit Switch Revenue by Application (2018-2023)
- Table 14. Global Roller Plunger Limit Switch Revenue Market Share by Application (2018-2023)
- Table 15. Global Roller Plunger Limit Switch Sale Price by Application (2018-2023) & (US\$/Unit)
- Table 16. Global Roller Plunger Limit Switch Sales by Company (2018-2023) & (K Units)
- Table 17. Global Roller Plunger Limit Switch Sales Market Share by Company (2018-2023)
- Table 18. Global Roller Plunger Limit Switch Revenue by Company (2018-2023) (\$ Millions)
- Table 19. Global Roller Plunger Limit Switch Revenue Market Share by Company (2018-2023)
- Table 20. Global Roller Plunger Limit Switch Sale Price by Company (2018-2023) & (US\$/Unit)
- Table 21. Key Manufacturers Roller Plunger Limit Switch Producing Area Distribution and Sales Area



- Table 22. Players Roller Plunger Limit Switch Products Offered
- Table 23. Roller Plunger Limit Switch Concentration Ratio (CR3, CR5 and CR10) & (2018-2023)
- Table 24. New Products and Potential Entrants
- Table 25. Mergers & Acquisitions, Expansion
- Table 26. Global Roller Plunger Limit Switch Sales by Geographic Region (2018-2023) & (K Units)
- Table 27. Global Roller Plunger Limit Switch Sales Market Share Geographic Region (2018-2023)
- Table 28. Global Roller Plunger Limit Switch Revenue by Geographic Region (2018-2023) & (\$ millions)
- Table 29. Global Roller Plunger Limit Switch Revenue Market Share by Geographic Region (2018-2023)
- Table 30. Global Roller Plunger Limit Switch Sales by Country/Region (2018-2023) & (K Units)
- Table 31. Global Roller Plunger Limit Switch Sales Market Share by Country/Region (2018-2023)
- Table 32. Global Roller Plunger Limit Switch Revenue by Country/Region (2018-2023) & (\$ millions)
- Table 33. Global Roller Plunger Limit Switch Revenue Market Share by Country/Region (2018-2023)
- Table 34. Americas Roller Plunger Limit Switch Sales by Country (2018-2023) & (K Units)
- Table 35. Americas Roller Plunger Limit Switch Sales Market Share by Country (2018-2023)
- Table 36. Americas Roller Plunger Limit Switch Revenue by Country (2018-2023) & (\$ Millions)
- Table 37. Americas Roller Plunger Limit Switch Revenue Market Share by Country (2018-2023)
- Table 38. Americas Roller Plunger Limit Switch Sales by Type (2018-2023) & (K Units)
- Table 39. Americas Roller Plunger Limit Switch Sales by Application (2018-2023) & (K Units)
- Table 40. APAC Roller Plunger Limit Switch Sales by Region (2018-2023) & (K Units)
- Table 41. APAC Roller Plunger Limit Switch Sales Market Share by Region (2018-2023)
- Table 42. APAC Roller Plunger Limit Switch Revenue by Region (2018-2023) & (\$ Millions)
- Table 43. APAC Roller Plunger Limit Switch Revenue Market Share by Region (2018-2023)
- Table 44. APAC Roller Plunger Limit Switch Sales by Type (2018-2023) & (K Units)



- Table 45. APAC Roller Plunger Limit Switch Sales by Application (2018-2023) & (K Units)
- Table 46. Europe Roller Plunger Limit Switch Sales by Country (2018-2023) & (K Units)
- Table 47. Europe Roller Plunger Limit Switch Sales Market Share by Country (2018-2023)
- Table 48. Europe Roller Plunger Limit Switch Revenue by Country (2018-2023) & (\$ Millions)
- Table 49. Europe Roller Plunger Limit Switch Revenue Market Share by Country (2018-2023)
- Table 50. Europe Roller Plunger Limit Switch Sales by Type (2018-2023) & (K Units)
- Table 51. Europe Roller Plunger Limit Switch Sales by Application (2018-2023) & (K Units)
- Table 52. Middle East & Africa Roller Plunger Limit Switch Sales by Country (2018-2023) & (K Units)
- Table 53. Middle East & Africa Roller Plunger Limit Switch Sales Market Share by Country (2018-2023)
- Table 54. Middle East & Africa Roller Plunger Limit Switch Revenue by Country (2018-2023) & (\$ Millions)
- Table 55. Middle East & Africa Roller Plunger Limit Switch Revenue Market Share by Country (2018-2023)
- Table 56. Middle East & Africa Roller Plunger Limit Switch Sales by Type (2018-2023) & (K Units)
- Table 57. Middle East & Africa Roller Plunger Limit Switch Sales by Application (2018-2023) & (K Units)
- Table 58. Key Market Drivers & Growth Opportunities of Roller Plunger Limit Switch
- Table 59. Key Market Challenges & Risks of Roller Plunger Limit Switch
- Table 60. Key Industry Trends of Roller Plunger Limit Switch
- Table 61. Roller Plunger Limit Switch Raw Material
- Table 62. Key Suppliers of Raw Materials
- Table 63. Roller Plunger Limit Switch Distributors List
- Table 64. Roller Plunger Limit Switch Customer List
- Table 65. Global Roller Plunger Limit Switch Sales Forecast by Region (2024-2029) & (K Units)
- Table 66. Global Roller Plunger Limit Switch Revenue Forecast by Region (2024-2029) & (\$ millions)
- Table 67. Americas Roller Plunger Limit Switch Sales Forecast by Country (2024-2029) & (K Units)
- Table 68. Americas Roller Plunger Limit Switch Revenue Forecast by Country (2024-2029) & (\$ millions)



Table 69. APAC Roller Plunger Limit Switch Sales Forecast by Region (2024-2029) & (K Units)

Table 70. APAC Roller Plunger Limit Switch Revenue Forecast by Region (2024-2029) & (\$ millions)

Table 71. Europe Roller Plunger Limit Switch Sales Forecast by Country (2024-2029) & (K Units)

Table 72. Europe Roller Plunger Limit Switch Revenue Forecast by Country (2024-2029) & (\$ millions)

Table 73. Middle East & Africa Roller Plunger Limit Switch Sales Forecast by Country (2024-2029) & (K Units)

Table 74. Middle East & Africa Roller Plunger Limit Switch Revenue Forecast by Country (2024-2029) & (\$ millions)

Table 75. Global Roller Plunger Limit Switch Sales Forecast by Type (2024-2029) & (K Units)

Table 76. Global Roller Plunger Limit Switch Revenue Forecast by Type (2024-2029) & (\$ Millions)

Table 77. Global Roller Plunger Limit Switch Sales Forecast by Application (2024-2029) & (K Units)

Table 78. Global Roller Plunger Limit Switch Revenue Forecast by Application (2024-2029) & (\$ Millions)

Table 79. Altech Corporation Basic Information, Roller Plunger Limit Switch Manufacturing Base, Sales Area and Its Competitors

Table 80. Altech Corporation Roller Plunger Limit Switch Product Portfolios and Specifications

Table 81. Altech Corporation Roller Plunger Limit Switch Sales (K Units), Revenue (\$ Million), Price (US\$/Unit) and Gross Margin (2018-2023)

Table 82. Altech Corporation Main Business

Table 83. Altech Corporation Latest Developments

Table 84. Banner Engineering Corporation Basic Information, Roller Plunger Limit Switch Manufacturing Base, Sales Area and Its Competitors

Table 85. Banner Engineering Corporation Roller Plunger Limit Switch Product Portfolios and Specifications

Table 86. Banner Engineering Corporation Roller Plunger Limit Switch Sales (K Units),

Revenue (\$ Million), Price (US\$/Unit) and Gross Margin (2018-2023)

Table 87. Banner Engineering Corporation Main Business

Table 88. Banner Engineering Corporation Latest Developments

Table 89. Carlo Gavazzi Inc. Basic Information, Roller Plunger Limit Switch

Manufacturing Base, Sales Area and Its Competitors

Table 90. Carlo Gavazzi Inc. Roller Plunger Limit Switch Product Portfolios and



Specifications

Table 91. Carlo Gavazzi Inc. Roller Plunger Limit Switch Sales (K Units), Revenue (\$ Million), Price (US\$/Unit) and Gross Margin (2018-2023)

Table 92. Carlo Gavazzi Inc. Main Business

Table 93. Carlo Gavazzi Inc. Latest Developments

Table 94. Crouzet Basic Information, Roller Plunger Limit Switch Manufacturing Base,

Sales Area and Its Competitors

Table 95. Crouzet Roller Plunger Limit Switch Product Portfolios and Specifications

Table 96. Crouzet Roller Plunger Limit Switch Sales (K Units), Revenue (\$ Million),

Price (US\$/Unit) and Gross Margin (2018-2023)

Table 97. Crouzet Main Business

Table 98. Crouzet Latest Developments

Table 99. Honeywell Basic Information, Roller Plunger Limit Switch Manufacturing

Base, Sales Area and Its Competitors

Table 100. Honeywell Roller Plunger Limit Switch Product Portfolios and Specifications

Table 101. Honeywell Roller Plunger Limit Switch Sales (K Units), Revenue (\$ Million),

Price (US\$/Unit) and Gross Margin (2018-2023)

Table 102. Honeywell Main Business

Table 103. Honeywell Latest Developments

Table 104. LogiSwitch Basic Information, Roller Plunger Limit Switch Manufacturing

Base, Sales Area and Its Competitors

Table 105. LogiSwitch Roller Plunger Limit Switch Product Portfolios and Specifications

Table 106. LogiSwitch Roller Plunger Limit Switch Sales (K Units), Revenue (\$ Million),

Price (US\$/Unit) and Gross Margin (2018-2023)

Table 107. LogiSwitch Main Business

Table 108. LogiSwitch Latest Developments

Table 109. Moujen Basic Information, Roller Plunger Limit Switch Manufacturing Base,

Sales Area and Its Competitors

Table 110. Moujen Roller Plunger Limit Switch Product Portfolios and Specifications

Table 111. Moujen Roller Plunger Limit Switch Sales (K Units), Revenue (\$ Million),

Price (US\$/Unit) and Gross Margin (2018-2023)

Table 112. Moujen Main Business

Table 113. Moujen Latest Developments

Table 114. NTE Electronics, Inc Basic Information, Roller Plunger Limit Switch

Manufacturing Base, Sales Area and Its Competitors

Table 115. NTE Electronics, Inc Roller Plunger Limit Switch Product Portfolios and Specifications

Table 116. NTE Electronics, Inc Roller Plunger Limit Switch Sales (K Units), Revenue (\$ Million), Price (US\$/Unit) and Gross Margin (2018-2023)



Table 117. NTE Electronics, Inc Main Business

Table 118. NTE Electronics, Inc Latest Developments

Table 119. Omron Basic Information, Roller Plunger Limit Switch Manufacturing Base,

Sales Area and Its Competitors

Table 120. Omron Roller Plunger Limit Switch Product Portfolios and Specifications

Table 121. Omron Roller Plunger Limit Switch Sales (K Units), Revenue (\$ Million),

Price (US\$/Unit) and Gross Margin (2018-2023)

Table 122. Omron Main Business

Table 123. Omron Latest Developments

Table 124. Panasonic Basic Information, Roller Plunger Limit Switch Manufacturing

Base, Sales Area and Its Competitors

Table 125. Panasonic Roller Plunger Limit Switch Product Portfolios and Specifications

Table 126. Panasonic Roller Plunger Limit Switch Sales (K Units), Revenue (\$ Million),

Price (US\$/Unit) and Gross Margin (2018-2023)

Table 127. Panasonic Main Business

Table 128. Panasonic Latest Developments

Table 129. Schneider Electric Basic Information, Roller Plunger Limit Switch

Manufacturing Base, Sales Area and Its Competitors

Table 130. Schneider Electric Roller Plunger Limit Switch Product Portfolios and Specifications

Table 131. Schneider Electric Roller Plunger Limit Switch Sales (K Units), Revenue (\$

Million), Price (US\$/Unit) and Gross Margin (2018-2023)

Table 132. Schneider Electric Main Business

Table 133. Schneider Electric Latest Developments

Table 134. SICK, Inc. Basic Information, Roller Plunger Limit Switch Manufacturing

Base, Sales Area and Its Competitors

Table 135. SICK, Inc. Roller Plunger Limit Switch Product Portfolios and Specifications

Table 136. SICK, Inc. Roller Plunger Limit Switch Sales (K Units), Revenue (\$ Million),

Price (US\$/Unit) and Gross Margin (2018-2023)

Table 137. SICK, Inc. Main Business

Table 138. SICK, Inc. Latest Developments

Table 139. Siemens Basic Information, Roller Plunger Limit Switch Manufacturing Base,

Sales Area and Its Competitors

Table 140. Siemens Roller Plunger Limit Switch Product Portfolios and Specifications

Table 141. Siemens Roller Plunger Limit Switch Sales (K Units), Revenue (\$ Million),

Price (US\$/Unit) and Gross Margin (2018-2023)

Table 142. Siemens Main Business

Table 143. Siemens Latest Developments

Table 144. ZF Electronics Basic Information, Roller Plunger Limit Switch Manufacturing



Base, Sales Area and Its Competitors

Table 145. ZF Electronics Roller Plunger Limit Switch Product Portfolios and Specifications

Table 146. ZF Electronics Roller Plunger Limit Switch Sales (K Units), Revenue (\$ Million), Price (US\$/Unit) and Gross Margin (2018-2023)

Table 147. ZF Electronics Main Business

Table 148. ZF Electronics Latest Developments



List Of Figures

LIST OF FIGURES

- Figure 1. Picture of Roller Plunger Limit Switch
- Figure 2. Roller Plunger Limit Switch Report Years Considered
- Figure 3. Research Objectives
- Figure 4. Research Methodology
- Figure 5. Research Process and Data Source
- Figure 6. Global Roller Plunger Limit Switch Sales Growth Rate 2018-2029 (K Units)
- Figure 7. Global Roller Plunger Limit Switch Revenue Growth Rate 2018-2029 (\$ Millions)
- Figure 8. Roller Plunger Limit Switch Sales by Region (2018, 2022 & 2029) & (\$ Millions)
- Figure 9. Product Picture of SPDT
- Figure 10. Product Picture of DPST
- Figure 11. Product Picture of Other
- Figure 12. Global Roller Plunger Limit Switch Sales Market Share by Type in 2022
- Figure 13. Global Roller Plunger Limit Switch Revenue Market Share by Type (2018-2023)
- Figure 14. Roller Plunger Limit Switch Consumed in Mechanical
- Figure 15. Global Roller Plunger Limit Switch Market: Mechanical (2018-2023) & (K Units)
- Figure 16. Roller Plunger Limit Switch Consumed in Safety Door
- Figure 17. Global Roller Plunger Limit Switch Market: Safety Door (2018-2023) & (K Units)
- Figure 18. Roller Plunger Limit Switch Consumed in Other
- Figure 19. Global Roller Plunger Limit Switch Market: Other (2018-2023) & (K Units)
- Figure 20. Global Roller Plunger Limit Switch Sales Market Share by Application (2022)
- Figure 21. Global Roller Plunger Limit Switch Revenue Market Share by Application in 2022
- Figure 22. Roller Plunger Limit Switch Sales Market by Company in 2022 (K Units)
- Figure 23. Global Roller Plunger Limit Switch Sales Market Share by Company in 2022
- Figure 24. Roller Plunger Limit Switch Revenue Market by Company in 2022 (\$ Million)
- Figure 25. Global Roller Plunger Limit Switch Revenue Market Share by Company in 2022
- Figure 26. Global Roller Plunger Limit Switch Sales Market Share by Geographic Region (2018-2023)
- Figure 27. Global Roller Plunger Limit Switch Revenue Market Share by Geographic



- Region in 2022
- Figure 28. Americas Roller Plunger Limit Switch Sales 2018-2023 (K Units)
- Figure 29. Americas Roller Plunger Limit Switch Revenue 2018-2023 (\$ Millions)
- Figure 30. APAC Roller Plunger Limit Switch Sales 2018-2023 (K Units)
- Figure 31. APAC Roller Plunger Limit Switch Revenue 2018-2023 (\$ Millions)
- Figure 32. Europe Roller Plunger Limit Switch Sales 2018-2023 (K Units)
- Figure 33. Europe Roller Plunger Limit Switch Revenue 2018-2023 (\$ Millions)
- Figure 34. Middle East & Africa Roller Plunger Limit Switch Sales 2018-2023 (K Units)
- Figure 35. Middle East & Africa Roller Plunger Limit Switch Revenue 2018-2023 (\$ Millions)
- Figure 36. Americas Roller Plunger Limit Switch Sales Market Share by Country in 2022
- Figure 37. Americas Roller Plunger Limit Switch Revenue Market Share by Country in 2022
- Figure 38. Americas Roller Plunger Limit Switch Sales Market Share by Type (2018-2023)
- Figure 39. Americas Roller Plunger Limit Switch Sales Market Share by Application (2018-2023)
- Figure 40. United States Roller Plunger Limit Switch Revenue Growth 2018-2023 (\$ Millions)
- Figure 41. Canada Roller Plunger Limit Switch Revenue Growth 2018-2023 (\$ Millions)
- Figure 42. Mexico Roller Plunger Limit Switch Revenue Growth 2018-2023 (\$ Millions)
- Figure 43. Brazil Roller Plunger Limit Switch Revenue Growth 2018-2023 (\$ Millions)
- Figure 44. APAC Roller Plunger Limit Switch Sales Market Share by Region in 2022
- Figure 45. APAC Roller Plunger Limit Switch Revenue Market Share by Regions in 2022
- Figure 46. APAC Roller Plunger Limit Switch Sales Market Share by Type (2018-2023)
- Figure 47. APAC Roller Plunger Limit Switch Sales Market Share by Application (2018-2023)
- Figure 48. China Roller Plunger Limit Switch Revenue Growth 2018-2023 (\$ Millions)
- Figure 49. Japan Roller Plunger Limit Switch Revenue Growth 2018-2023 (\$ Millions)
- Figure 50. South Korea Roller Plunger Limit Switch Revenue Growth 2018-2023 (\$ Millions)
- Figure 51. Southeast Asia Roller Plunger Limit Switch Revenue Growth 2018-2023 (\$ Millions)
- Figure 52. India Roller Plunger Limit Switch Revenue Growth 2018-2023 (\$ Millions)
- Figure 53. Australia Roller Plunger Limit Switch Revenue Growth 2018-2023 (\$ Millions)
- Figure 54. China Taiwan Roller Plunger Limit Switch Revenue Growth 2018-2023 (\$ Millions)
- Figure 55. Europe Roller Plunger Limit Switch Sales Market Share by Country in 2022



- Figure 56. Europe Roller Plunger Limit Switch Revenue Market Share by Country in 2022
- Figure 57. Europe Roller Plunger Limit Switch Sales Market Share by Type (2018-2023)
- Figure 58. Europe Roller Plunger Limit Switch Sales Market Share by Application (2018-2023)
- Figure 59. Germany Roller Plunger Limit Switch Revenue Growth 2018-2023 (\$ Millions)
- Figure 60. France Roller Plunger Limit Switch Revenue Growth 2018-2023 (\$ Millions)
- Figure 61. UK Roller Plunger Limit Switch Revenue Growth 2018-2023 (\$ Millions)
- Figure 62. Italy Roller Plunger Limit Switch Revenue Growth 2018-2023 (\$ Millions)
- Figure 63. Russia Roller Plunger Limit Switch Revenue Growth 2018-2023 (\$ Millions)
- Figure 64. Middle East & Africa Roller Plunger Limit Switch Sales Market Share by Country in 2022
- Figure 65. Middle East & Africa Roller Plunger Limit Switch Revenue Market Share by Country in 2022
- Figure 66. Middle East & Africa Roller Plunger Limit Switch Sales Market Share by Type (2018-2023)
- Figure 67. Middle East & Africa Roller Plunger Limit Switch Sales Market Share by Application (2018-2023)
- Figure 68. Egypt Roller Plunger Limit Switch Revenue Growth 2018-2023 (\$ Millions)
- Figure 69. South Africa Roller Plunger Limit Switch Revenue Growth 2018-2023 (\$ Millions)
- Figure 70. Israel Roller Plunger Limit Switch Revenue Growth 2018-2023 (\$ Millions)
- Figure 71. Turkey Roller Plunger Limit Switch Revenue Growth 2018-2023 (\$ Millions)
- Figure 72. GCC Country Roller Plunger Limit Switch Revenue Growth 2018-2023 (\$ Millions)
- Figure 73. Manufacturing Cost Structure Analysis of Roller Plunger Limit Switch in 2022
- Figure 74. Manufacturing Process Analysis of Roller Plunger Limit Switch
- Figure 75. Industry Chain Structure of Roller Plunger Limit Switch
- Figure 76. Channels of Distribution
- Figure 77. Global Roller Plunger Limit Switch Sales Market Forecast by Region (2024-2029)
- Figure 78. Global Roller Plunger Limit Switch Revenue Market Share Forecast by Region (2024-2029)
- Figure 79. Global Roller Plunger Limit Switch Sales Market Share Forecast by Type (2024-2029)
- Figure 80. Global Roller Plunger Limit Switch Revenue Market Share Forecast by Type (2024-2029)
- Figure 81. Global Roller Plunger Limit Switch Sales Market Share Forecast by



Application (2024-2029)

Figure 82. Global Roller Plunger Limit Switch Revenue Market Share Forecast by Application (2024-2029)



I would like to order

Product name: Global Roller Plunger Limit Switch Market Growth 2023-2029

Product link: https://marketpublishers.com/r/G495FE720548EN.html

Price: US\$ 3,660.00 (Single User License / Electronic Delivery)

If you want to order Corporate License or Hard Copy, please, contact our Customer

Service:

info@marketpublishers.com

Payment

To pay by Credit Card (Visa, MasterCard, American Express, PayPal), please, click button on product page https://marketpublishers.com/r/G495FE720548EN.html

To pay by Wire Transfer, please, fill in your contact details in the form below:

i iiot riairio.	
Last name:	
Email:	
Company:	
Address:	
City:	
Zip code:	
Country:	
Tel:	
Fax:	
Your message:	
	**All fields are required
	Custumer signature

Please, note that by ordering from marketpublishers.com you are agreeing to our Terms & Conditions at https://marketpublishers.com/docs/terms.html

To place an order via fax simply print this form, fill in the information below and fax the completed form to +44 20 7900 3970