

Global Robot Car Market Growth 2024-2030

https://marketpublishers.com/r/GF7FF0EACEAEN.html

Date: March 2024

Pages: 151

Price: US\$ 3,660.00 (Single User License)

ID: GF7FF0EACEAEN

Abstracts

The report requires updating with new data and is sent in 48 hours after order is placed.

According to our LPI (LP Information) latest study, the global Robot Car market size was valued at US\$ million in 2023. With growing demand in downstream market, the Robot Car is forecast to a readjusted size of US\$ million by 2030 with a CAGR of % during review period.

The research report highlights the growth potential of the global Robot Car market. Robot Car are expected to show stable growth in the future market. However, product differentiation, reducing costs, and supply chain optimization remain crucial for the widespread adoption of Robot Car. Market players need to invest in research and development, forge strategic partnerships, and align their offerings with evolving consumer preferences to capitalize on the immense opportunities presented by the Robot Car market.

A robot car is a vehicle that is capable of sensing its environment and moving with little or no human input.

Key Features:

The report on Robot Car market reflects various aspects and provide valuable insights into the industry.

Market Size and Growth: The research report provide an overview of the current size and growth of the Robot Car market. It may include historical data, market segmentation by Type (e.g., Level 3, Level 4-Level 5), and regional breakdowns.

Market Drivers and Challenges: The report can identify and analyse the factors driving



the growth of the Robot Car market, such as government regulations, environmental concerns, technological advancements, and changing consumer preferences. It can also highlight the challenges faced by the industry, including infrastructure limitations, range anxiety, and high upfront costs.

Competitive Landscape: The research report provides analysis of the competitive landscape within the Robot Car market. It includes profiles of key players, their market share, strategies, and product offerings. The report can also highlight emerging players and their potential impact on the market.

Technological Developments: The research report can delve into the latest technological developments in the Robot Car industry. This include advancements in Robot Car technology, Robot Car new entrants, Robot Car new investment, and other innovations that are shaping the future of Robot Car.

Downstream Procumbent Preference: The report can shed light on customer procumbent behaviour and adoption trends in the Robot Car market. It includes factors influencing customer ' purchasing decisions, preferences for Robot Car product.

Government Policies and Incentives: The research report analyse the impact of government policies and incentives on the Robot Car market. This may include an assessment of regulatory frameworks, subsidies, tax incentives, and other measures aimed at promoting Robot Car market. The report also evaluates the effectiveness of these policies in driving market growth.

Environmental Impact and Sustainability: The research report assess the environmental impact and sustainability aspects of the Robot Car market.

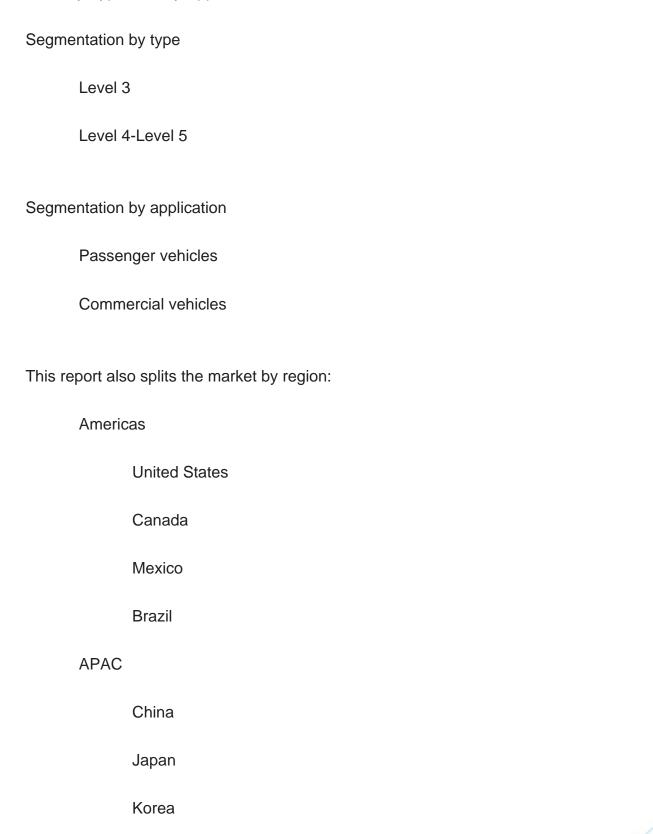
Market Forecasts and Future Outlook: Based on the analysis conducted, the research report provide market forecasts and outlook for the Robot Car industry. This includes projections of market size, growth rates, regional trends, and predictions on technological advancements and policy developments.

Recommendations and Opportunities: The report conclude with recommendations for industry stakeholders, policymakers, and investors. It highlights potential opportunities for market players to capitalize on emerging trends, overcome challenges, and contribute to the growth and development of the Robot Car market.

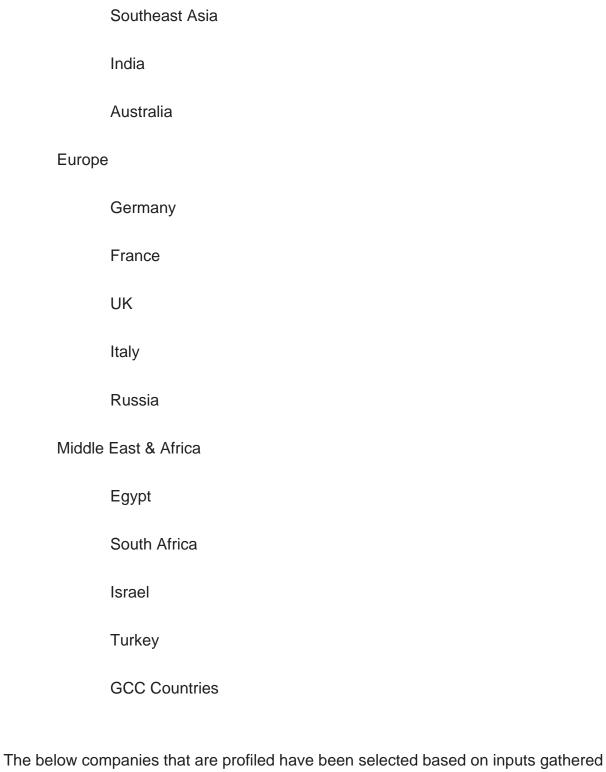
Market Segmentation:



Robot Car market is split by Type and by Application. For the period 2019-2030, the growth among segments provides accurate calculations and forecasts for consumption value by Type, and by Application in terms of volume and value.





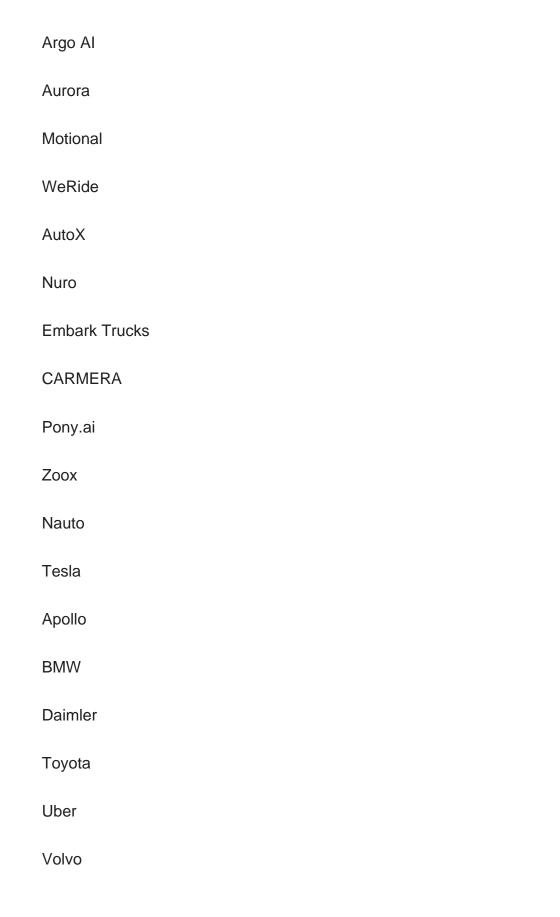


The below companies that are profiled have been selected based on inputs gathered from primary experts and analyzing the company's coverage, product portfolio, its market penetration.

Waymo

Cruise





Key Questions Addressed in this Report



What is the 10-year outlook for the global Robot Car market?

What factors are driving Robot Car market growth, globally and by region?

Which technologies are poised for the fastest growth by market and region?

How do Robot Car market opportunities vary by end market size?

How does Robot Car break out type, application?



Contents

1 SCOPE OF THE REPORT

- 1.1 Market Introduction
- 1.2 Years Considered
- 1.3 Research Objectives
- 1.4 Market Research Methodology
- 1.5 Research Process and Data Source
- 1.6 Economic Indicators
- 1.7 Currency Considered
- 1.8 Market Estimation Caveats

2 EXECUTIVE SUMMARY

- 2.1 World Market Overview
 - 2.1.1 Global Robot Car Annual Sales 2019-2030
- 2.1.2 World Current & Future Analysis for Robot Car by Geographic Region, 2019, 2023 & 2030
- 2.1.3 World Current & Future Analysis for Robot Car by Country/Region, 2019, 2023 & 2030
- 2.2 Robot Car Segment by Type
 - 2.2.1 Level
 - 2.2.2 Level 4-Level
- 2.3 Robot Car Sales by Type
 - 2.3.1 Global Robot Car Sales Market Share by Type (2019-2024)
 - 2.3.2 Global Robot Car Revenue and Market Share by Type (2019-2024)
 - 2.3.3 Global Robot Car Sale Price by Type (2019-2024)
- 2.4 Robot Car Segment by Application
 - 2.4.1 Passenger vehicles
 - 2.4.2 Commercial vehicles
- 2.5 Robot Car Sales by Application
 - 2.5.1 Global Robot Car Sale Market Share by Application (2019-2024)
 - 2.5.2 Global Robot Car Revenue and Market Share by Application (2019-2024)
 - 2.5.3 Global Robot Car Sale Price by Application (2019-2024)

3 GLOBAL ROBOT CAR BY COMPANY

3.1 Global Robot Car Breakdown Data by Company



- 3.1.1 Global Robot Car Annual Sales by Company (2019-2024)
- 3.1.2 Global Robot Car Sales Market Share by Company (2019-2024)
- 3.2 Global Robot Car Annual Revenue by Company (2019-2024)
 - 3.2.1 Global Robot Car Revenue by Company (2019-2024)
 - 3.2.2 Global Robot Car Revenue Market Share by Company (2019-2024)
- 3.3 Global Robot Car Sale Price by Company
- 3.4 Key Manufacturers Robot Car Producing Area Distribution, Sales Area, Product Type
 - 3.4.1 Key Manufacturers Robot Car Product Location Distribution
 - 3.4.2 Players Robot Car Products Offered
- 3.5 Market Concentration Rate Analysis
 - 3.5.1 Competition Landscape Analysis
- 3.5.2 Concentration Ratio (CR3, CR5 and CR10) & (2019-2024)
- 3.6 New Products and Potential Entrants
- 3.7 Mergers & Acquisitions, Expansion

4 WORLD HISTORIC REVIEW FOR ROBOT CAR BY GEOGRAPHIC REGION

- 4.1 World Historic Robot Car Market Size by Geographic Region (2019-2024)
 - 4.1.1 Global Robot Car Annual Sales by Geographic Region (2019-2024)
 - 4.1.2 Global Robot Car Annual Revenue by Geographic Region (2019-2024)
- 4.2 World Historic Robot Car Market Size by Country/Region (2019-2024)
 - 4.2.1 Global Robot Car Annual Sales by Country/Region (2019-2024)
- 4.2.2 Global Robot Car Annual Revenue by Country/Region (2019-2024)
- 4.3 Americas Robot Car Sales Growth
- 4.4 APAC Robot Car Sales Growth
- 4.5 Europe Robot Car Sales Growth
- 4.6 Middle East & Africa Robot Car Sales Growth

5 AMERICAS

- 5.1 Americas Robot Car Sales by Country
 - 5.1.1 Americas Robot Car Sales by Country (2019-2024)
 - 5.1.2 Americas Robot Car Revenue by Country (2019-2024)
- 5.2 Americas Robot Car Sales by Type
- 5.3 Americas Robot Car Sales by Application
- 5.4 United States
- 5.5 Canada
- 5.6 Mexico



5.7 Brazil

6 APAC

- 6.1 APAC Robot Car Sales by Region
 - 6.1.1 APAC Robot Car Sales by Region (2019-2024)
 - 6.1.2 APAC Robot Car Revenue by Region (2019-2024)
- 6.2 APAC Robot Car Sales by Type
- 6.3 APAC Robot Car Sales by Application
- 6.4 China
- 6.5 Japan
- 6.6 South Korea
- 6.7 Southeast Asia
- 6.8 India
- 6.9 Australia
- 6.10 China Taiwan

7 EUROPE

- 7.1 Europe Robot Car by Country
 - 7.1.1 Europe Robot Car Sales by Country (2019-2024)
 - 7.1.2 Europe Robot Car Revenue by Country (2019-2024)
- 7.2 Europe Robot Car Sales by Type
- 7.3 Europe Robot Car Sales by Application
- 7.4 Germany
- 7.5 France
- 7.6 UK
- 7.7 Italy
- 7.8 Russia

8 MIDDLE EAST & AFRICA

- 8.1 Middle East & Africa Robot Car by Country
 - 8.1.1 Middle East & Africa Robot Car Sales by Country (2019-2024)
 - 8.1.2 Middle East & Africa Robot Car Revenue by Country (2019-2024)
- 8.2 Middle East & Africa Robot Car Sales by Type
- 8.3 Middle East & Africa Robot Car Sales by Application
- 8.4 Egypt
- 8.5 South Africa



- 8.6 Israel
- 8.7 Turkey
- 8.8 GCC Countries

9 MARKET DRIVERS, CHALLENGES AND TRENDS

- 9.1 Market Drivers & Growth Opportunities
- 9.2 Market Challenges & Risks
- 9.3 Industry Trends

10 MANUFACTURING COST STRUCTURE ANALYSIS

- 10.1 Raw Material and Suppliers
- 10.2 Manufacturing Cost Structure Analysis of Robot Car
- 10.3 Manufacturing Process Analysis of Robot Car
- 10.4 Industry Chain Structure of Robot Car

11 MARKETING, DISTRIBUTORS AND CUSTOMER

- 11.1 Sales Channel
 - 11.1.1 Direct Channels
 - 11.1.2 Indirect Channels
- 11.2 Robot Car Distributors
- 11.3 Robot Car Customer

12 WORLD FORECAST REVIEW FOR ROBOT CAR BY GEOGRAPHIC REGION

- 12.1 Global Robot Car Market Size Forecast by Region
 - 12.1.1 Global Robot Car Forecast by Region (2025-2030)
- 12.1.2 Global Robot Car Annual Revenue Forecast by Region (2025-2030)
- 12.2 Americas Forecast by Country
- 12.3 APAC Forecast by Region
- 12.4 Europe Forecast by Country
- 12.5 Middle East & Africa Forecast by Country
- 12.6 Global Robot Car Forecast by Type
- 12.7 Global Robot Car Forecast by Application

13 KEY PLAYERS ANALYSIS



13.1 Waymo

- 13.1.1 Waymo Company Information
- 13.1.2 Waymo Robot Car Product Portfolios and Specifications
- 13.1.3 Waymo Robot Car Sales, Revenue, Price and Gross Margin (2019-2024)
- 13.1.4 Waymo Main Business Overview
- 13.1.5 Waymo Latest Developments

13.2 Cruise

- 13.2.1 Cruise Company Information
- 13.2.2 Cruise Robot Car Product Portfolios and Specifications
- 13.2.3 Cruise Robot Car Sales, Revenue, Price and Gross Margin (2019-2024)
- 13.2.4 Cruise Main Business Overview
- 13.2.5 Cruise Latest Developments

13.3 Argo Al

- 13.3.1 Argo Al Company Information
- 13.3.2 Argo Al Robot Car Product Portfolios and Specifications
- 13.3.3 Argo Al Robot Car Sales, Revenue, Price and Gross Margin (2019-2024)
- 13.3.4 Argo Al Main Business Overview
- 13.3.5 Argo Al Latest Developments

13.4 Aurora

- 13.4.1 Aurora Company Information
- 13.4.2 Aurora Robot Car Product Portfolios and Specifications
- 13.4.3 Aurora Robot Car Sales, Revenue, Price and Gross Margin (2019-2024)
- 13.4.4 Aurora Main Business Overview
- 13.4.5 Aurora Latest Developments

13.5 Motional

- 13.5.1 Motional Company Information
- 13.5.2 Motional Robot Car Product Portfolios and Specifications
- 13.5.3 Motional Robot Car Sales, Revenue, Price and Gross Margin (2019-2024)
- 13.5.4 Motional Main Business Overview
- 13.5.5 Motional Latest Developments

13.6 WeRide

- 13.6.1 WeRide Company Information
- 13.6.2 WeRide Robot Car Product Portfolios and Specifications
- 13.6.3 WeRide Robot Car Sales, Revenue, Price and Gross Margin (2019-2024)
- 13.6.4 WeRide Main Business Overview
- 13.6.5 WeRide Latest Developments

13.7 AutoX

- 13.7.1 AutoX Company Information
- 13.7.2 AutoX Robot Car Product Portfolios and Specifications



- 13.7.3 AutoX Robot Car Sales, Revenue, Price and Gross Margin (2019-2024)
- 13.7.4 AutoX Main Business Overview
- 13.7.5 AutoX Latest Developments
- 13.8 Nuro
- 13.8.1 Nuro Company Information
- 13.8.2 Nuro Robot Car Product Portfolios and Specifications
- 13.8.3 Nuro Robot Car Sales, Revenue, Price and Gross Margin (2019-2024)
- 13.8.4 Nuro Main Business Overview
- 13.8.5 Nuro Latest Developments
- 13.9 Embark Trucks
- 13.9.1 Embark Trucks Company Information
- 13.9.2 Embark Trucks Robot Car Product Portfolios and Specifications
- 13.9.3 Embark Trucks Robot Car Sales, Revenue, Price and Gross Margin (2019-2024)
 - 13.9.4 Embark Trucks Main Business Overview
 - 13.9.5 Embark Trucks Latest Developments
- 13.10 CARMERA
 - 13.10.1 CARMERA Company Information
- 13.10.2 CARMERA Robot Car Product Portfolios and Specifications
- 13.10.3 CARMERA Robot Car Sales, Revenue, Price and Gross Margin (2019-2024)
- 13.10.4 CARMERA Main Business Overview
- 13.10.5 CARMERA Latest Developments
- 13.11 Pony.ai
 - 13.11.1 Pony.ai Company Information
 - 13.11.2 Pony.ai Robot Car Product Portfolios and Specifications
 - 13.11.3 Pony.ai Robot Car Sales, Revenue, Price and Gross Margin (2019-2024)
 - 13.11.4 Pony.ai Main Business Overview
 - 13.11.5 Pony.ai Latest Developments
- 13.12 Zoox
 - 13.12.1 Zoox Company Information
 - 13.12.2 Zoox Robot Car Product Portfolios and Specifications
 - 13.12.3 Zoox Robot Car Sales, Revenue, Price and Gross Margin (2019-2024)
 - 13.12.4 Zoox Main Business Overview
 - 13.12.5 Zoox Latest Developments
- 13.13 Nauto
 - 13.13.1 Nauto Company Information
 - 13.13.2 Nauto Robot Car Product Portfolios and Specifications
 - 13.13.3 Nauto Robot Car Sales, Revenue, Price and Gross Margin (2019-2024)
 - 13.13.4 Nauto Main Business Overview



- 13.13.5 Nauto Latest Developments
- 13.14 Tesla
 - 13.14.1 Tesla Company Information
- 13.14.2 Tesla Robot Car Product Portfolios and Specifications
- 13.14.3 Tesla Robot Car Sales, Revenue, Price and Gross Margin (2019-2024)
- 13.14.4 Tesla Main Business Overview
- 13.14.5 Tesla Latest Developments
- 13.15 Apollo
 - 13.15.1 Apollo Company Information
 - 13.15.2 Apollo Robot Car Product Portfolios and Specifications
 - 13.15.3 Apollo Robot Car Sales, Revenue, Price and Gross Margin (2019-2024)
 - 13.15.4 Apollo Main Business Overview
 - 13.15.5 Apollo Latest Developments
- 13.16 BMW
 - 13.16.1 BMW Company Information
 - 13.16.2 BMW Robot Car Product Portfolios and Specifications
 - 13.16.3 BMW Robot Car Sales, Revenue, Price and Gross Margin (2019-2024)
 - 13.16.4 BMW Main Business Overview
 - 13.16.5 BMW Latest Developments
- 13.17 Daimler
 - 13.17.1 Daimler Company Information
 - 13.17.2 Daimler Robot Car Product Portfolios and Specifications
 - 13.17.3 Daimler Robot Car Sales, Revenue, Price and Gross Margin (2019-2024)
 - 13.17.4 Daimler Main Business Overview
 - 13.17.5 Daimler Latest Developments
- 13.18 Toyota
 - 13.18.1 Toyota Company Information
 - 13.18.2 Toyota Robot Car Product Portfolios and Specifications
 - 13.18.3 Toyota Robot Car Sales, Revenue, Price and Gross Margin (2019-2024)
 - 13.18.4 Toyota Main Business Overview
 - 13.18.5 Toyota Latest Developments
- 13.19 Uber
 - 13.19.1 Uber Company Information
 - 13.19.2 Uber Robot Car Product Portfolios and Specifications
 - 13.19.3 Uber Robot Car Sales, Revenue, Price and Gross Margin (2019-2024)
 - 13.19.4 Uber Main Business Overview
 - 13.19.5 Uber Latest Developments
- 13.20 Volvo
- 13.20.1 Volvo Company Information



13.20.2 Volvo Robot Car Product Portfolios and Specifications

13.20.3 Volvo Robot Car Sales, Revenue, Price and Gross Margin (2019-2024)

13.20.4 Volvo Main Business Overview

13.20.5 Volvo Latest Developments

14 RESEARCH FINDINGS AND CONCLUSION



List Of Tables

LIST OF TABLES

- Table 1. Robot Car Annual Sales CAGR by Geographic Region (2019, 2023 & 2030) & (\$ millions)
- Table 2. Robot Car Annual Sales CAGR by Country/Region (2019, 2023 & 2030) & (\$ millions)
- Table 3. Major Players of Level 3
- Table 4. Major Players of Level 4-Level 5
- Table 5. Global Robot Car Sales by Type (2019-2024) & (K Units)
- Table 6. Global Robot Car Sales Market Share by Type (2019-2024)
- Table 7. Global Robot Car Revenue by Type (2019-2024) & (\$ million)
- Table 8. Global Robot Car Revenue Market Share by Type (2019-2024)
- Table 9. Global Robot Car Sale Price by Type (2019-2024) & (USD/Unit)
- Table 10. Global Robot Car Sales by Application (2019-2024) & (K Units)
- Table 11. Global Robot Car Sales Market Share by Application (2019-2024)
- Table 12. Global Robot Car Revenue by Application (2019-2024)
- Table 13. Global Robot Car Revenue Market Share by Application (2019-2024)
- Table 14. Global Robot Car Sale Price by Application (2019-2024) & (USD/Unit)
- Table 15. Global Robot Car Sales by Company (2019-2024) & (K Units)
- Table 16. Global Robot Car Sales Market Share by Company (2019-2024)
- Table 17. Global Robot Car Revenue by Company (2019-2024) (\$ Millions)
- Table 18. Global Robot Car Revenue Market Share by Company (2019-2024)
- Table 19. Global Robot Car Sale Price by Company (2019-2024) & (USD/Unit)
- Table 20. Key Manufacturers Robot Car Producing Area Distribution and Sales Area
- Table 21. Players Robot Car Products Offered
- Table 22. Robot Car Concentration Ratio (CR3, CR5 and CR10) & (2019-2024)
- Table 23. New Products and Potential Entrants
- Table 24. Mergers & Acquisitions, Expansion
- Table 25. Global Robot Car Sales by Geographic Region (2019-2024) & (K Units)
- Table 26. Global Robot Car Sales Market Share Geographic Region (2019-2024)
- Table 27. Global Robot Car Revenue by Geographic Region (2019-2024) & (\$ millions)
- Table 28. Global Robot Car Revenue Market Share by Geographic Region (2019-2024)
- Table 29. Global Robot Car Sales by Country/Region (2019-2024) & (K Units)
- Table 30. Global Robot Car Sales Market Share by Country/Region (2019-2024)
- Table 31. Global Robot Car Revenue by Country/Region (2019-2024) & (\$ millions)
- Table 32. Global Robot Car Revenue Market Share by Country/Region (2019-2024)
- Table 33. Americas Robot Car Sales by Country (2019-2024) & (K Units)



- Table 34. Americas Robot Car Sales Market Share by Country (2019-2024)
- Table 35. Americas Robot Car Revenue by Country (2019-2024) & (\$ Millions)
- Table 36. Americas Robot Car Revenue Market Share by Country (2019-2024)
- Table 37. Americas Robot Car Sales by Type (2019-2024) & (K Units)
- Table 38. Americas Robot Car Sales by Application (2019-2024) & (K Units)
- Table 39. APAC Robot Car Sales by Region (2019-2024) & (K Units)
- Table 40. APAC Robot Car Sales Market Share by Region (2019-2024)
- Table 41. APAC Robot Car Revenue by Region (2019-2024) & (\$ Millions)
- Table 42. APAC Robot Car Revenue Market Share by Region (2019-2024)
- Table 43. APAC Robot Car Sales by Type (2019-2024) & (K Units)
- Table 44. APAC Robot Car Sales by Application (2019-2024) & (K Units)
- Table 45. Europe Robot Car Sales by Country (2019-2024) & (K Units)
- Table 46. Europe Robot Car Sales Market Share by Country (2019-2024)
- Table 47. Europe Robot Car Revenue by Country (2019-2024) & (\$ Millions)
- Table 48. Europe Robot Car Revenue Market Share by Country (2019-2024)
- Table 49. Europe Robot Car Sales by Type (2019-2024) & (K Units)
- Table 50. Europe Robot Car Sales by Application (2019-2024) & (K Units)
- Table 51. Middle East & Africa Robot Car Sales by Country (2019-2024) & (K Units)
- Table 52. Middle East & Africa Robot Car Sales Market Share by Country (2019-2024)
- Table 53. Middle East & Africa Robot Car Revenue by Country (2019-2024) & (\$ Millions)
- Table 54. Middle East & Africa Robot Car Revenue Market Share by Country (2019-2024)
- Table 55. Middle East & Africa Robot Car Sales by Type (2019-2024) & (K Units)
- Table 56. Middle East & Africa Robot Car Sales by Application (2019-2024) & (K Units)
- Table 57. Key Market Drivers & Growth Opportunities of Robot Car
- Table 58. Key Market Challenges & Risks of Robot Car
- Table 59. Key Industry Trends of Robot Car
- Table 60. Robot Car Raw Material
- Table 61. Key Suppliers of Raw Materials
- Table 62. Robot Car Distributors List
- Table 63. Robot Car Customer List
- Table 64. Global Robot Car Sales Forecast by Region (2025-2030) & (K Units)
- Table 65. Global Robot Car Revenue Forecast by Region (2025-2030) & (\$ millions)
- Table 66. Americas Robot Car Sales Forecast by Country (2025-2030) & (K Units)
- Table 67. Americas Robot Car Revenue Forecast by Country (2025-2030) & (\$ millions)
- Table 68. APAC Robot Car Sales Forecast by Region (2025-2030) & (K Units)
- Table 69. APAC Robot Car Revenue Forecast by Region (2025-2030) & (\$ millions)
- Table 70. Europe Robot Car Sales Forecast by Country (2025-2030) & (K Units)



- Table 71. Europe Robot Car Revenue Forecast by Country (2025-2030) & (\$ millions)
- Table 72. Middle East & Africa Robot Car Sales Forecast by Country (2025-2030) & (K Units)
- Table 73. Middle East & Africa Robot Car Revenue Forecast by Country (2025-2030) & (\$ millions)
- Table 74. Global Robot Car Sales Forecast by Type (2025-2030) & (K Units)
- Table 75. Global Robot Car Revenue Forecast by Type (2025-2030) & (\$ Millions)
- Table 76. Global Robot Car Sales Forecast by Application (2025-2030) & (K Units)
- Table 77. Global Robot Car Revenue Forecast by Application (2025-2030) & (\$ Millions)
- Table 78. Waymo Basic Information, Robot Car Manufacturing Base, Sales Area and Its Competitors
- Table 79. Waymo Robot Car Product Portfolios and Specifications
- Table 80. Waymo Robot Car Sales (K Units), Revenue (\$ Million), Price (USD/Unit) and Gross Margin (2019-2024)
- Table 81. Waymo Main Business
- Table 82. Waymo Latest Developments
- Table 83. Cruise Basic Information, Robot Car Manufacturing Base, Sales Area and Its Competitors
- Table 84. Cruise Robot Car Product Portfolios and Specifications
- Table 85. Cruise Robot Car Sales (K Units), Revenue (\$ Million), Price (USD/Unit) and Gross Margin (2019-2024)
- Table 86. Cruise Main Business
- Table 87. Cruise Latest Developments
- Table 88. Argo Al Basic Information, Robot Car Manufacturing Base, Sales Area and Its Competitors
- Table 89. Argo Al Robot Car Product Portfolios and Specifications
- Table 90. Argo Al Robot Car Sales (K Units), Revenue (\$ Million), Price (USD/Unit) and Gross Margin (2019-2024)
- Table 91. Argo Al Main Business
- Table 92. Argo Al Latest Developments
- Table 93. Aurora Basic Information, Robot Car Manufacturing Base, Sales Area and Its Competitors
- Table 94. Aurora Robot Car Product Portfolios and Specifications
- Table 95. Aurora Robot Car Sales (K Units), Revenue (\$ Million), Price (USD/Unit) and Gross Margin (2019-2024)
- Table 96. Aurora Main Business
- Table 97. Aurora Latest Developments
- Table 98. Motional Basic Information, Robot Car Manufacturing Base, Sales Area and Its Competitors



Table 99. Motional Robot Car Product Portfolios and Specifications

Table 100. Motional Robot Car Sales (K Units), Revenue (\$ Million), Price (USD/Unit)

and Gross Margin (2019-2024)

Table 101. Motional Main Business

Table 102. Motional Latest Developments

Table 103. WeRide Basic Information, Robot Car Manufacturing Base, Sales Area and Its Competitors

Table 104. WeRide Robot Car Product Portfolios and Specifications

Table 105. WeRide Robot Car Sales (K Units), Revenue (\$ Million), Price (USD/Unit)

and Gross Margin (2019-2024)

Table 106. WeRide Main Business

Table 107. WeRide Latest Developments

Table 108. AutoX Basic Information, Robot Car Manufacturing Base, Sales Area and Its Competitors

Table 109. AutoX Robot Car Product Portfolios and Specifications

Table 110. AutoX Robot Car Sales (K Units), Revenue (\$ Million), Price (USD/Unit) and Gross Margin (2019-2024)

Table 111. AutoX Main Business

Table 112. AutoX Latest Developments

Table 113. Nuro Basic Information, Robot Car Manufacturing Base, Sales Area and Its Competitors

Table 114. Nuro Robot Car Product Portfolios and Specifications

Table 115. Nuro Robot Car Sales (K Units), Revenue (\$ Million), Price (USD/Unit) and Gross Margin (2019-2024)

Table 116. Nuro Main Business

Table 117. Nuro Latest Developments

Table 118. Embark Trucks Basic Information, Robot Car Manufacturing Base, Sales Area and Its Competitors

Table 119. Embark Trucks Robot Car Product Portfolios and Specifications

Table 120. Embark Trucks Robot Car Sales (K Units), Revenue (\$ Million), Price

(USD/Unit) and Gross Margin (2019-2024)

Table 121. Embark Trucks Main Business

Table 122. Embark Trucks Latest Developments

Table 123. CARMERA Basic Information, Robot Car Manufacturing Base, Sales Area and Its Competitors

Table 124. CARMERA Robot Car Product Portfolios and Specifications

Table 125. CARMERA Robot Car Sales (K Units), Revenue (\$ Million), Price (USD/Unit) and Gross Margin (2019-2024)

Table 126. CARMERA Main Business



Table 127. CARMERA Latest Developments

Table 128. Pony.ai Basic Information, Robot Car Manufacturing Base, Sales Area and Its Competitors

Table 129. Pony.ai Robot Car Product Portfolios and Specifications

Table 130. Pony.ai Robot Car Sales (K Units), Revenue (\$ Million), Price (USD/Unit) and Gross Margin (2019-2024)

Table 131. Pony.ai Main Business

Table 132. Pony.ai Latest Developments

Table 133. Zoox Basic Information, Robot Car Manufacturing Base, Sales Area and Its Competitors

Table 134. Zoox Robot Car Product Portfolios and Specifications

Table 135. Zoox Robot Car Sales (K Units), Revenue (\$ Million), Price (USD/Unit) and Gross Margin (2019-2024)

Table 136. Zoox Main Business

Table 137. Zoox Latest Developments

Table 138. Nauto Basic Information, Robot Car Manufacturing Base, Sales Area and Its Competitors

Table 139. Nauto Robot Car Product Portfolios and Specifications

Table 140. Nauto Robot Car Sales (K Units), Revenue (\$ Million), Price (USD/Unit) and Gross Margin (2019-2024)

Table 141. Nauto Main Business

Table 142. Nauto Latest Developments

Table 143. Tesla Basic Information, Robot Car Manufacturing Base, Sales Area and Its Competitors

Table 144. Tesla Robot Car Product Portfolios and Specifications

Table 145. Tesla Robot Car Sales (K Units), Revenue (\$ Million), Price (USD/Unit) and Gross Margin (2019-2024)

Table 146. Tesla Main Business

Table 147. Tesla Latest Developments

Table 148. Apollo Basic Information, Robot Car Manufacturing Base, Sales Area and Its Competitors

Table 149. Apollo Robot Car Product Portfolios and Specifications

Table 150. Apollo Robot Car Sales (K Units), Revenue (\$ Million), Price (USD/Unit) and Gross Margin (2019-2024)

Table 151. Apollo Main Business

Table 152. Apollo Latest Developments

Table 153. BMW Basic Information, Robot Car Manufacturing Base, Sales Area and Its Competitors

Table 154. BMW Robot Car Product Portfolios and Specifications



Table 155. BMW Robot Car Sales (K Units), Revenue (\$ Million), Price (USD/Unit) and Gross Margin (2019-2024)

Table 156. BMW Main Business

Table 157. BMW Latest Developments

Table 158. Daimler Basic Information, Robot Car Manufacturing Base, Sales Area and Its Competitors

Table 159. Daimler Robot Car Product Portfolios and Specifications

Table 160. Daimler Robot Car Sales (K Units), Revenue (\$ Million), Price (USD/Unit) and Gross Margin (2019-2024)

Table 161. Daimler Main Business

Table 162. Daimler Latest Developments

Table 163. Toyota Basic Information, Robot Car Manufacturing Base, Sales Area and Its Competitors

Table 164. Toyota Robot Car Product Portfolios and Specifications

Table 165. Toyota Robot Car Sales (K Units), Revenue (\$ Million), Price (USD/Unit) and Gross Margin (2019-2024)

Table 166. Toyota Main Business

Table 167. Toyota Latest Developments

Table 168. Uber Basic Information, Robot Car Manufacturing Base, Sales Area and Its Competitors

Table 169. Uber Robot Car Product Portfolios and Specifications

Table 170. Uber Robot Car Sales (K Units), Revenue (\$ Million), Price (USD/Unit) and Gross Margin (2019-2024)

Table 171. Uber Main Business

Table 172. Uber Latest Developments

Table 173. Volvo Basic Information, Robot Car Manufacturing Base, Sales Area and Its Competitors

Table 174. Volvo Robot Car Product Portfolios and Specifications

Table 175. Volvo Robot Car Sales (K Units), Revenue (\$ Million), Price (USD/Unit) and Gross Margin (2019-2024)

Table 176. Volvo Main Business

Table 177. Volvo Latest Developments



List Of Figures

LIST OF FIGURES

- Figure 1. Picture of Robot Car
- Figure 2. Robot Car Report Years Considered
- Figure 3. Research Objectives
- Figure 4. Research Methodology
- Figure 5. Research Process and Data Source
- Figure 6. Global Robot Car Sales Growth Rate 2019-2030 (K Units)
- Figure 7. Global Robot Car Revenue Growth Rate 2019-2030 (\$ Millions)
- Figure 8. Robot Car Sales by Region (2019, 2023 & 2030) & (\$ Millions)
- Figure 9. Product Picture of Level 3
- Figure 10. Product Picture of Level 4-Level 5
- Figure 11. Global Robot Car Sales Market Share by Type in 2023
- Figure 12. Global Robot Car Revenue Market Share by Type (2019-2024)
- Figure 13. Robot Car Consumed in Passenger vehicles
- Figure 14. Global Robot Car Market: Passenger vehicles (2019-2024) & (K Units)
- Figure 15. Robot Car Consumed in Commercial vehicles
- Figure 16. Global Robot Car Market: Commercial vehicles (2019-2024) & (K Units)
- Figure 17. Global Robot Car Sales Market Share by Application (2023)
- Figure 18. Global Robot Car Revenue Market Share by Application in 2023
- Figure 19. Robot Car Sales Market by Company in 2023 (K Units)
- Figure 20. Global Robot Car Sales Market Share by Company in 2023
- Figure 21. Robot Car Revenue Market by Company in 2023 (\$ Million)
- Figure 22. Global Robot Car Revenue Market Share by Company in 2023
- Figure 23. Global Robot Car Sales Market Share by Geographic Region (2019-2024)
- Figure 24. Global Robot Car Revenue Market Share by Geographic Region in 2023
- Figure 25. Americas Robot Car Sales 2019-2024 (K Units)
- Figure 26. Americas Robot Car Revenue 2019-2024 (\$ Millions)
- Figure 27. APAC Robot Car Sales 2019-2024 (K Units)
- Figure 28. APAC Robot Car Revenue 2019-2024 (\$ Millions)
- Figure 29. Europe Robot Car Sales 2019-2024 (K Units)
- Figure 30. Europe Robot Car Revenue 2019-2024 (\$ Millions)
- Figure 31. Middle East & Africa Robot Car Sales 2019-2024 (K Units)
- Figure 32. Middle East & Africa Robot Car Revenue 2019-2024 (\$ Millions)
- Figure 33. Americas Robot Car Sales Market Share by Country in 2023
- Figure 34. Americas Robot Car Revenue Market Share by Country in 2023
- Figure 35. Americas Robot Car Sales Market Share by Type (2019-2024)



- Figure 36. Americas Robot Car Sales Market Share by Application (2019-2024)
- Figure 37. United States Robot Car Revenue Growth 2019-2024 (\$ Millions)
- Figure 38. Canada Robot Car Revenue Growth 2019-2024 (\$ Millions)
- Figure 39. Mexico Robot Car Revenue Growth 2019-2024 (\$ Millions)
- Figure 40. Brazil Robot Car Revenue Growth 2019-2024 (\$ Millions)
- Figure 41. APAC Robot Car Sales Market Share by Region in 2023
- Figure 42. APAC Robot Car Revenue Market Share by Regions in 2023
- Figure 43. APAC Robot Car Sales Market Share by Type (2019-2024)
- Figure 44. APAC Robot Car Sales Market Share by Application (2019-2024)
- Figure 45. China Robot Car Revenue Growth 2019-2024 (\$ Millions)
- Figure 46. Japan Robot Car Revenue Growth 2019-2024 (\$ Millions)
- Figure 47. South Korea Robot Car Revenue Growth 2019-2024 (\$ Millions)
- Figure 48. Southeast Asia Robot Car Revenue Growth 2019-2024 (\$ Millions)
- Figure 49. India Robot Car Revenue Growth 2019-2024 (\$ Millions)
- Figure 50. Australia Robot Car Revenue Growth 2019-2024 (\$ Millions)
- Figure 51. China Taiwan Robot Car Revenue Growth 2019-2024 (\$ Millions)
- Figure 52. Europe Robot Car Sales Market Share by Country in 2023
- Figure 53. Europe Robot Car Revenue Market Share by Country in 2023
- Figure 54. Europe Robot Car Sales Market Share by Type (2019-2024)
- Figure 55. Europe Robot Car Sales Market Share by Application (2019-2024)
- Figure 56. Germany Robot Car Revenue Growth 2019-2024 (\$ Millions)
- Figure 57. France Robot Car Revenue Growth 2019-2024 (\$ Millions)
- Figure 58. UK Robot Car Revenue Growth 2019-2024 (\$ Millions)
- Figure 59. Italy Robot Car Revenue Growth 2019-2024 (\$ Millions)
- Figure 60. Russia Robot Car Revenue Growth 2019-2024 (\$ Millions)
- Figure 61. Middle East & Africa Robot Car Sales Market Share by Country in 2023
- Figure 62. Middle East & Africa Robot Car Revenue Market Share by Country in 2023
- Figure 63. Middle East & Africa Robot Car Sales Market Share by Type (2019-2024)
- Figure 64. Middle East & Africa Robot Car Sales Market Share by Application (2019-2024)
- Figure 65. Egypt Robot Car Revenue Growth 2019-2024 (\$ Millions)
- Figure 66. South Africa Robot Car Revenue Growth 2019-2024 (\$ Millions)
- Figure 67. Israel Robot Car Revenue Growth 2019-2024 (\$ Millions)
- Figure 68. Turkey Robot Car Revenue Growth 2019-2024 (\$ Millions)
- Figure 69. GCC Country Robot Car Revenue Growth 2019-2024 (\$ Millions)
- Figure 70. Manufacturing Cost Structure Analysis of Robot Car in 2023
- Figure 71. Manufacturing Process Analysis of Robot Car
- Figure 72. Industry Chain Structure of Robot Car
- Figure 73. Channels of Distribution



- Figure 74. Global Robot Car Sales Market Forecast by Region (2025-2030)
- Figure 75. Global Robot Car Revenue Market Share Forecast by Region (2025-2030)
- Figure 76. Global Robot Car Sales Market Share Forecast by Type (2025-2030)
- Figure 77. Global Robot Car Revenue Market Share Forecast by Type (2025-2030)
- Figure 78. Global Robot Car Sales Market Share Forecast by Application (2025-2030)
- Figure 79. Global Robot Car Revenue Market Share Forecast by Application (2025-2030)



I would like to order

Product name: Global Robot Car Market Growth 2024-2030

Product link: https://marketpublishers.com/r/GF7FF0EACEAEN.html

Price: US\$ 3,660.00 (Single User License / Electronic Delivery)

If you want to order Corporate License or Hard Copy, please, contact our Customer

Service:

info@marketpublishers.com

Payment

To pay by Credit Card (Visa, MasterCard, American Express, PayPal), please, click button on product page https://marketpublishers.com/r/GF7FF0EACEAEN.html

To pay by Wire Transfer, please, fill in your contact details in the form below:

First name:	
Last name:	
Email:	
Company:	
Address:	
City:	
Zip code:	
Country:	
Tel:	
Fax:	
Your message:	
	**All fields are required
	Custumer signature

Please, note that by ordering from marketpublishers.com you are agreeing to our Terms & Conditions at https://marketpublishers.com/docs/terms.html

To place an order via fax simply print this form, fill in the information below and fax the completed form to +44 20 7900 3970