

Global Rib Compression Plate Market Growth 2023-2029

https://marketpublishers.com/r/G1BA3574BB1CEN.html

Date: November 2023

Pages: 110

Price: US\$ 3,660.00 (Single User License)

ID: G1BA3574BB1CEN

Abstracts

The report requires updating with new data and is sent in 48 hours after order is placed.

According to our LPI (LP Information) latest study, the global Rib Compression Plate market size was valued at US\$ million in 2022. With growing demand in downstream market, the Rib Compression Plate is forecast to a readjusted size of US\$ million by 2029 with a CAGR of % during review period.

The research report highlights the growth potential of the global Rib Compression Plate market. Rib Compression Plate are expected to show stable growth in the future market. However, product differentiation, reducing costs, and supply chain optimization remain crucial for the widespread adoption of Rib Compression Plate. Market players need to invest in research and development, forge strategic partnerships, and align their offerings with evolving consumer preferences to capitalize on the immense opportunities presented by the Rib Compression Plate market.

Key Features:

The report on Rib Compression Plate market reflects various aspects and provide valuable insights into the industry.

Market Size and Growth: The research report provide an overview of the current size and growth of the Rib Compression Plate market. It may include historical data, market segmentation by Size (e.g., 30 mm, 40 mm), and regional breakdowns.

Market Drivers and Challenges: The report can identify and analyse the factors driving the growth of the Rib Compression Plate market, such as government regulations,



environmental concerns, technological advancements, and changing consumer preferences. It can also highlight the challenges faced by the industry, including infrastructure limitations, range anxiety, and high upfront costs.

Competitive Landscape: The research report provides analysis of the competitive landscape within the Rib Compression Plate market. It includes profiles of key players, their market share, strategies, and product offerings. The report can also highlight emerging players and their potential impact on the market.

Technological Developments: The research report can delve into the latest technological developments in the Rib Compression Plate industry. This include advancements in Rib Compression Plate technology, Rib Compression Plate new entrants, Rib Compression Plate new investment, and other innovations that are shaping the future of Rib Compression Plate.

Downstream Procumbent Preference: The report can shed light on customer procumbent behaviour and adoption trends in the Rib Compression Plate market. It includes factors influencing customer 'purchasing decisions, preferences for Rib Compression Plate product.

Government Policies and Incentives: The research report analyse the impact of government policies and incentives on the Rib Compression Plate market. This may include an assessment of regulatory frameworks, subsidies, tax incentives, and other measures aimed at promoting Rib Compression Plate market. The report also evaluates the effectiveness of these policies in driving market growth.

Environmental Impact and Sustainability: The research report assess the environmental impact and sustainability aspects of the Rib Compression Plate market.

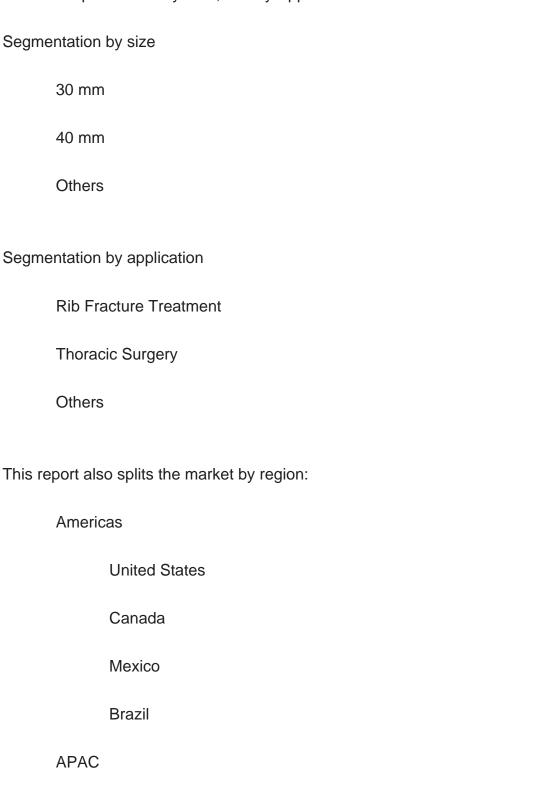
Market Forecasts and Future Outlook: Based on the analysis conducted, the research report provide market forecasts and outlook for the Rib Compression Plate industry. This includes projections of market size, growth rates, regional trends, and predictions on technological advancements and policy developments.

Recommendations and Opportunities: The report conclude with recommendations for industry stakeholders, policymakers, and investors. It highlights potential opportunities for market players to capitalize on emerging trends, overcome challenges, and contribute to the growth and development of the Rib Compression Plate market.



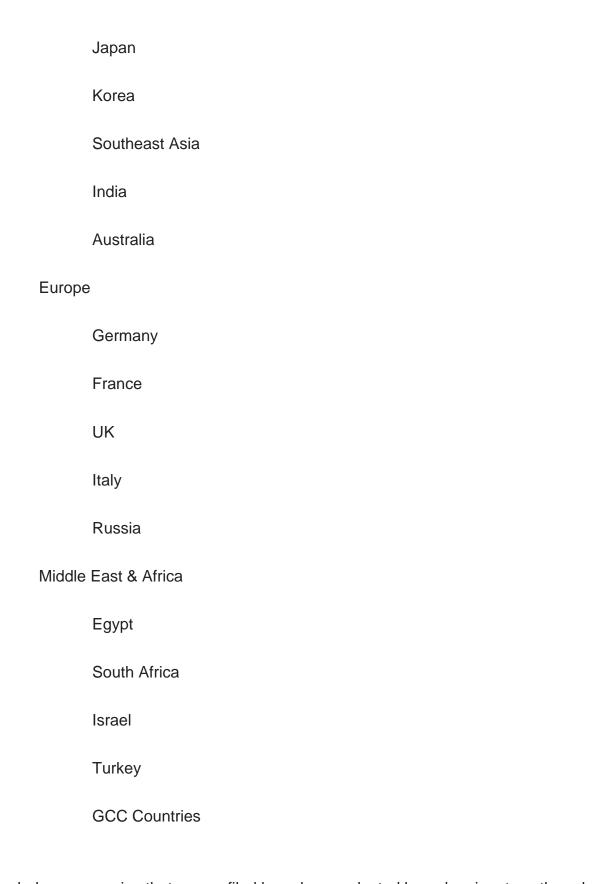
Market Segmentation:

Rib Compression Plate market is split by Size and by Application. For the period 2018-2029, the growth among segments provides accurate calculations and forecasts for consumption value by Size, and by Application in terms of volume and value.



China





The below companies that are profiled have been selected based on inputs gathered from primary experts and analyzing the company's coverage, product portfolio, its market penetration.



DePuy Synthes		
JEIL MEDICAL		
Zimmer Biomet		
Acumed		
NEURO FRANCE Implants		
INION		
Narang Medical		
WASTON MEDICAL		
Suzhou Kangli Orthopaedics Instrument		
World Surgery		
Beijing Zhong'an Taihua		
Changzhou GEASURE		
XiAn KONTOUR Medical		
Suzhou Aide Keji		
Key Questions Addressed in this Report		
What is the 10-year outlook for the global Rib Compression Plate market?		
What factors are driving Rib Compression Plate market growth, globally and by region?		
Which technologies are poised for the fastest growth by market and region?		
How do Rib Compression Plate market opportunities vary by end market size?		



How does Rib Compression Plate break out size, application?



Contents

The report requires updating with new data and is sent in 48 hours after order is placed.

According to our LPI (LP Information) latest study, the global Rib Compression Plate market size was valued at US\$ million in 2022. With growing demand in downstream market, the Rib Compression Plate is forecast to a readjusted size of US\$ million by 2029 with a CAGR of % during review period.

The research report highlights the growth potential of the global Rib Compression Plate market. Rib Compression Plate are expected to show stable growth in the future market. However, product differentiation, reducing costs, and supply chain optimization remain crucial for the widespread adoption of Rib Compression Plate. Market players need to invest in research and development, forge strategic partnerships, and align their offerings with evolving consumer preferences to capitalize on the immense opportunities presented by the Rib Compression Plate market.

Key Features:

The report on Rib Compression Plate market reflects various aspects and provide valuable insights into the industry.

Market Size and Growth: The research report provide an overview of the current size and growth of the Rib Compression Plate market. It may include historical data, market segmentation by Size (e.g., 30 mm, 40 mm), and regional breakdowns.

Market Drivers and Challenges: The report can identify and analyse the factors driving the growth of the Rib Compression Plate market, such as government regulations, environmental concerns, technological advancements, and changing consumer preferences. It can also highlight the challenges faced by the industry, including infrastructure limitations, range anxiety, and high upfront costs.

Competitive Landscape: The research report provides analysis of the competitive landscape within the Rib Compression Plate market. It includes profiles of key players, their market share, strategies, and product offerings. The report can also highlight emerging players and their potential impact on the market.

Technological Developments: The research report can delve into the latest



technological developments in the Rib Compression Plate industry. This include advancements in Rib Compression Plate technology, Rib Compression Plate new entrants, Rib Compression Plate new investment, and other innovations that are shaping the future of Rib Compression Plate.

Downstream Procumbent Preference: The report can shed light on customer procumbent behaviour and adoption trends in the Rib Compression Plate market. It includes factors influencing customer 'purchasing decisions, preferences for Rib Compression Plate product.

Government Policies and Incentives: The research report analyse the impact of government policies and incentives on the Rib Compression Plate market. This may include an assessment of regulatory frameworks, subsidies, tax incentives, and other measures aimed at promoting Rib Compression Plate market. The report also evaluates the effectiveness of these policies in driving market growth.

Environmental Impact and Sustainability: The research report assess the environmental impact and sustainability aspects of the Rib Compression Plate market.

Market Forecasts and Future Outlook: Based on the analysis conducted, the research report provide market forecasts and outlook for the Rib Compression Plate industry. This includes projections of market size, growth rates, regional trends, and predictions on technological advancements and policy developments.

Recommendations and Opportunities: The report conclude with recommendations for industry stakeholders, policymakers, and investors. It highlights potential opportunities for market players to capitalize on emerging trends, overcome challenges, and contribute to the growth and development of the Rib Compression Plate market.

Market Segmentation:

Rib Compression Plate market is split by Size and by Application. For the period 2018-2029, the growth among segments provides accurate calculations and forecasts for consumption value by Size, and by Application in terms of volume and value.

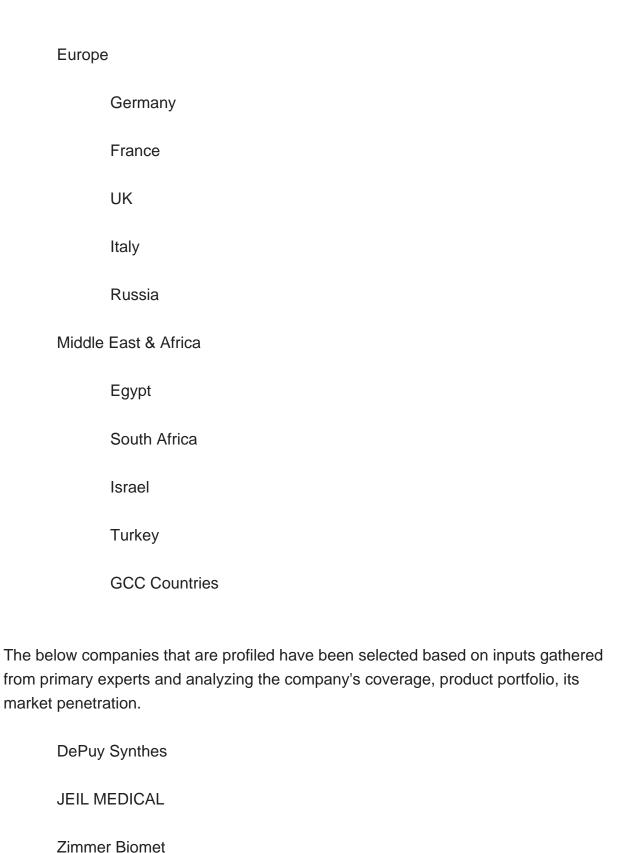
Segmentation by size

30 mm



40 mr	n		
Other	S		
Segmentation by application			
Rib F	Rib Fracture Treatment		
Thoracic Surgery			
Others			
This report also splits the market by region:			
Amer	icas		
	United States		
	Canada		
	Mexico		
	Brazil		
APAC			
	China		
	Japan		
	Korea		
	Southeast Asia		
	India		
	Australia		





NEURO FRANCE Implants

Acumed



INION

Narang Medical

WASTON MEDICAL

Suzhou Kangli Orthopaedics Instrument

World Surgery

Beijing Zhong'an Taihua

Changzhou GEASURE

XiAn KONTOUR Medical

Suzhou Aide Keji

Key Questions Addressed in this Report

What is the 10-year outlook for the global Rib Compression Plate market?

What factors are driving Rib Compression Plate market growth, globally and by region?

Which technologies are poised for the fastest growth by market and region?

How do Rib Compression Plate market opportunities vary by end market size?

How does Rib Compression Plate break out size, application?



List Of Tables

LIST OF TABLES

- Table 1. Rib Compression Plate Annual Sales CAGR by Geographic Region (2018, 2022 & 2029) & (\$ millions)
- Table 2. Rib Compression Plate Annual Sales CAGR by Country/Region (2018, 2022 & 2029) & (\$ millions)
- Table 3. Major Players of 30 mm
- Table 4. Major Players of 40 mm
- Table 5. Major Players of Others
- Table 6. Global Rib Compression Plate Sales by Size (2018-2023) & (K Units)
- Table 7. Global Rib Compression Plate Sales Market Share by Size (2018-2023)
- Table 8. Global Rib Compression Plate Revenue by Size (2018-2023) & (\$ million)
- Table 9. Global Rib Compression Plate Revenue Market Share by Size (2018-2023)
- Table 10. Global Rib Compression Plate Sale Price by Size (2018-2023) & (US\$/Unit)
- Table 11. Global Rib Compression Plate Sales by Application (2018-2023) & (K Units)
- Table 12. Global Rib Compression Plate Sales Market Share by Application (2018-2023)
- Table 13. Global Rib Compression Plate Revenue by Application (2018-2023)
- Table 14. Global Rib Compression Plate Revenue Market Share by Application (2018-2023)
- Table 15. Global Rib Compression Plate Sale Price by Application (2018-2023) & (US\$/Unit)
- Table 16. Global Rib Compression Plate Sales by Company (2018-2023) & (K Units)
- Table 17. Global Rib Compression Plate Sales Market Share by Company (2018-2023)
- Table 18. Global Rib Compression Plate Revenue by Company (2018-2023) (\$ Millions)
- Table 19. Global Rib Compression Plate Revenue Market Share by Company (2018-2023)
- Table 20. Global Rib Compression Plate Sale Price by Company (2018-2023) & (US\$/Unit)
- Table 21. Key Manufacturers Rib Compression Plate Producing Area Distribution and Sales Area
- Table 22. Players Rib Compression Plate Products Offered
- Table 23. Rib Compression Plate Concentration Ratio (CR3, CR5 and CR10) & (2018-2023)
- Table 24. New Products and Potential Entrants
- Table 25. Mergers & Acquisitions, Expansion
- Table 26. Global Rib Compression Plate Sales by Geographic Region (2018-2023) & (K



Units)

- Table 27. Global Rib Compression Plate Sales Market Share Geographic Region (2018-2023)
- Table 28. Global Rib Compression Plate Revenue by Geographic Region (2018-2023) & (\$ millions)
- Table 29. Global Rib Compression Plate Revenue Market Share by Geographic Region (2018-2023)
- Table 30. Global Rib Compression Plate Sales by Country/Region (2018-2023) & (K Units)
- Table 31. Global Rib Compression Plate Sales Market Share by Country/Region (2018-2023)
- Table 32. Global Rib Compression Plate Revenue by Country/Region (2018-2023) & (\$ millions)
- Table 33. Global Rib Compression Plate Revenue Market Share by Country/Region (2018-2023)
- Table 34. Americas Rib Compression Plate Sales by Country (2018-2023) & (K Units)
- Table 35. Americas Rib Compression Plate Sales Market Share by Country (2018-2023)
- Table 36. Americas Rib Compression Plate Revenue by Country (2018-2023) & (\$ Millions)
- Table 37. Americas Rib Compression Plate Revenue Market Share by Country (2018-2023)
- Table 38. Americas Rib Compression Plate Sales by Type (2018-2023) & (K Units)
- Table 39. Americas Rib Compression Plate Sales by Application (2018-2023) & (K Units)
- Table 40. APAC Rib Compression Plate Sales by Region (2018-2023) & (K Units)
- Table 41. APAC Rib Compression Plate Sales Market Share by Region (2018-2023)
- Table 42. APAC Rib Compression Plate Revenue by Region (2018-2023) & (\$ Millions)
- Table 43. APAC Rib Compression Plate Revenue Market Share by Region (2018-2023)
- Table 44. APAC Rib Compression Plate Sales by Size (2018-2023) & (K Units)
- Table 45. APAC Rib Compression Plate Sales by Application (2018-2023) & (K Units)
- Table 46. Europe Rib Compression Plate Sales by Country (2018-2023) & (K Units)
- Table 47. Europe Rib Compression Plate Sales Market Share by Country (2018-2023)
- Table 48. Europe Rib Compression Plate Revenue by Country (2018-2023) & (\$ Millions)
- Table 49. Europe Rib Compression Plate Revenue Market Share by Country (2018-2023)
- Table 50. Europe Rib Compression Plate Sales by Type (2018-2023) & (K Units)
- Table 51. Europe Rib Compression Plate Sales by Application (2018-2023) & (K Units)



- Table 52. Middle East & Africa Rib Compression Plate Sales by Country (2018-2023) & (K Units)
- Table 53. Middle East & Africa Rib Compression Plate Sales Market Share by Country (2018-2023)
- Table 54. Middle East & Africa Rib Compression Plate Revenue by Country (2018-2023) & (\$ Millions)
- Table 55. Middle East & Africa Rib Compression Plate Revenue Market Share by Country (2018-2023)
- Table 56. Middle East & Africa Rib Compression Plate Sales by Size (2018-2023) & (K Units)
- Table 57. Middle East & Africa Rib Compression Plate Sales by Application (2018-2023) & (K Units)
- Table 58. Key Market Drivers & Growth Opportunities of Rib Compression Plate
- Table 59. Key Market Challenges & Risks of Rib Compression Plate
- Table 60. Key Industry Trends of Rib Compression Plate
- Table 61. Rib Compression Plate Raw Material
- Table 62. Key Suppliers of Raw Materials
- Table 63. Rib Compression Plate Distributors List
- Table 64. Rib Compression Plate Customer List
- Table 65. Global Rib Compression Plate Sales Forecast by Region (2024-2029) & (K Units)
- Table 66. Global Rib Compression Plate Revenue Forecast by Region (2024-2029) & (\$ millions)
- Table 67. Americas Rib Compression Plate Sales Forecast by Country (2024-2029) & (K Units)
- Table 68. Americas Rib Compression Plate Revenue Forecast by Country (2024-2029) & (\$ millions)
- Table 69. APAC Rib Compression Plate Sales Forecast by Region (2024-2029) & (K Units)
- Table 70. APAC Rib Compression Plate Revenue Forecast by Region (2024-2029) & (\$ millions)
- Table 71. Europe Rib Compression Plate Sales Forecast by Country (2024-2029) & (K Units)
- Table 72. Europe Rib Compression Plate Revenue Forecast by Country (2024-2029) & (\$ millions)
- Table 73. Middle East & Africa Rib Compression Plate Sales Forecast by Country (2024-2029) & (K Units)
- Table 74. Middle East & Africa Rib Compression Plate Revenue Forecast by Country (2024-2029) & (\$ millions)



Table 75. Global Rib Compression Plate Sales Forecast by Size (2024-2029) & (K Units)

Table 76. Global Rib Compression Plate Revenue Forecast by Size (2024-2029) & (\$ Millions)

Table 77. Global Rib Compression Plate Sales Forecast by Application (2024-2029) & (K Units)

Table 78. Global Rib Compression Plate Revenue Forecast by Application (2024-2029) & (\$ Millions)

Table 79. DePuy Synthes Basic Information, Rib Compression Plate Manufacturing Base, Sales Area and Its Competitors

Table 80. DePuy Synthes Rib Compression Plate Product Portfolios and Specifications

Table 81. DePuy Synthes Rib Compression Plate Sales (K Units), Revenue (\$ Million),

Price (US\$/Unit) and Gross Margin (2018-2023)

Table 82. DePuy Synthes Main Business

Table 83. DePuy Synthes Latest Developments

Table 84. JEIL MEDICAL Basic Information, Rib Compression Plate Manufacturing

Base, Sales Area and Its Competitors

Table 85. JEIL MEDICAL Rib Compression Plate Product Portfolios and Specifications

Table 86. JEIL MEDICAL Rib Compression Plate Sales (K Units), Revenue (\$ Million),

Price (US\$/Unit) and Gross Margin (2018-2023)

Table 87. JEIL MEDICAL Main Business

Table 88. JEIL MEDICAL Latest Developments

Table 89. Zimmer Biomet Basic Information, Rib Compression Plate Manufacturing

Base, Sales Area and Its Competitors

Table 90. Zimmer Biomet Rib Compression Plate Product Portfolios and Specifications

Table 91. Zimmer Biomet Rib Compression Plate Sales (K Units), Revenue (\$ Million),

Price (US\$/Unit) and Gross Margin (2018-2023)

Table 92. Zimmer Biomet Main Business

Table 93. Zimmer Biomet Latest Developments

Table 94. Acumed Basic Information, Rib Compression Plate Manufacturing Base,

Sales Area and Its Competitors

Table 95. Acumed Rib Compression Plate Product Portfolios and Specifications

Table 96. Acumed Rib Compression Plate Sales (K Units), Revenue (\$ Million), Price (US\$/Unit) and Gross Margin (2018-2023)

Table 97. Acumed Main Business

Table 98. Acumed Latest Developments

Table 99. NEURO FRANCE Implants Basic Information, Rib Compression Plate

Manufacturing Base, Sales Area and Its Competitors

Table 100. NEURO FRANCE Implants Rib Compression Plate Product Portfolios and



Specifications

Table 101. NEURO FRANCE Implants Rib Compression Plate Sales (K Units),

Revenue (\$ Million), Price (US\$/Unit) and Gross Margin (2018-2023)

Table 102. NEURO FRANCE Implants Main Business

Table 103. NEURO FRANCE Implants Latest Developments

Table 104. INION Basic Information, Rib Compression Plate Manufacturing Base, Sales Area and Its Competitors

Table 105. INION Rib Compression Plate Product Portfolios and Specifications

Table 106. INION Rib Compression Plate Sales (K Units), Revenue (\$ Million), Price

(US\$/Unit) and Gross Margin (2018-2023)

Table 107. INION Main Business

Table 108. INION Latest Developments

Table 109. Narang Medical Basic Information, Rib Compression Plate Manufacturing

Base, Sales Area and Its Competitors

Table 110. Narang Medical Rib Compression Plate Product Portfolios and

Specifications

Table 111. Narang Medical Rib Compression Plate Sales (K Units), Revenue (\$ Million),

Price (US\$/Unit) and Gross Margin (2018-2023)

Table 112. Narang Medical Main Business

Table 113. Narang Medical Latest Developments

Table 114. WASTON MEDICAL Basic Information, Rib Compression Plate

Manufacturing Base, Sales Area and Its Competitors

Table 115. WASTON MEDICAL Rib Compression Plate Product Portfolios and Specifications

Table 116. WASTON MEDICAL Rib Compression Plate Sales (K Units), Revenue (\$

Million), Price (US\$/Unit) and Gross Margin (2018-2023)

Table 117. WASTON MEDICAL Main Business

Table 118. WASTON MEDICAL Latest Developments

Table 119. Suzhou Kangli Orthopaedics Instrument Basic Information, Rib Compression

Plate Manufacturing Base, Sales Area and Its Competitors

Table 120. Suzhou Kangli Orthopaedics Instrument Rib Compression Plate Product

Portfolios and Specifications

Table 121. Suzhou Kangli Orthopaedics Instrument Rib Compression Plate Sales (K

Units), Revenue (\$ Million), Price (US\$/Unit) and Gross Margin (2018-2023)

Table 122. Suzhou Kangli Orthopaedics Instrument Main Business

Table 123. Suzhou Kangli Orthopaedics Instrument Latest Developments

Table 124. World Surgery Basic Information, Rib Compression Plate Manufacturing

Base, Sales Area and Its Competitors

Table 125. World Surgery Rib Compression Plate Product Portfolios and Specifications



Table 126. World Surgery Rib Compression Plate Sales (K Units), Revenue (\$ Million),

Price (US\$/Unit) and Gross Margin (2018-2023)

Table 127. World Surgery Main Business

Table 128. World Surgery Latest Developments

Table 129. Beijing Zhong'an Taihua Basic Information, Rib Compression Plate

Manufacturing Base, Sales Area and Its Competitors

Table 130. Beijing Zhong'an Taihua Rib Compression Plate Product Portfolios and Specifications

Table 131. Beijing Zhong'an Taihua Rib Compression Plate Sales (K Units), Revenue (\$

Million), Price (US\$/Unit) and Gross Margin (2018-2023)

Table 132. Beijing Zhong'an Taihua Main Business

Table 133. Beijing Zhong'an Taihua Latest Developments

Table 134. Changzhou GEASURE Basic Information, Rib Compression Plate

Manufacturing Base, Sales Area and Its Competitors

Table 135. Changzhou GEASURE Rib Compression Plate Product Portfolios and Specifications

Table 136. Changzhou GEASURE Rib Compression Plate Sales (K Units), Revenue (\$

Million), Price (US\$/Unit) and Gross Margin (2018-2023)

Table 137. Changzhou GEASURE Main Business

Table 138. Changzhou GEASURE Latest Developments

Table 139. XiAn KONTOUR Medical Basic Information, Rib Compression Plate

Manufacturing Base, Sales Area and Its Competitors

Table 140. XiAn KONTOUR Medical Rib Compression Plate Product Portfolios and Specifications

Table 141. XiAn KONTOUR Medical Rib Compression Plate Sales (K Units), Revenue

(\$ Million), Price (US\$/Unit) and Gross Margin (2018-2023)

Table 142. XiAn KONTOUR Medical Main Business

Table 143. XiAn KONTOUR Medical Latest Developments

Table 144. Suzhou Aide Keji Basic Information, Rib Compression Plate Manufacturing

Base, Sales Area and Its Competitors

Table 145. Suzhou Aide Keji Rib Compression Plate Product Portfolios and

Specifications

Table 146. Suzhou Aide Keji Rib Compression Plate Sales (K Units), Revenue (\$

Million), Price (US\$/Unit) and Gross Margin (2018-2023)

Table 147. Suzhou Aide Keji Main Business

Table 148. Suzhou Aide Keji Latest Developments



List Of Figures

LIST OF FIGURES

- Figure 1. Picture of Rib Compression Plate
- Figure 2. Rib Compression Plate Report Years Considered
- Figure 3. Research Objectives
- Figure 4. Research Methodology
- Figure 5. Research Process and Data Source
- Figure 6. Global Rib Compression Plate Sales Growth Rate 2018-2029 (K Units)
- Figure 7. Global Rib Compression Plate Revenue Growth Rate 2018-2029 (\$ Millions)
- Figure 8. Rib Compression Plate Sales by Region (2018, 2022 & 2029) & (\$ Millions)
- Figure 9. Product Picture of 30 mm
- Figure 10. Product Picture of 40 mm
- Figure 11. Product Picture of Others
- Figure 12. Global Rib Compression Plate Sales Market Share by Size in 2022
- Figure 13. Global Rib Compression Plate Revenue Market Share by Size (2018-2023)
- Figure 14. Rib Compression Plate Consumed in Rib Fracture Treatment
- Figure 15. Global Rib Compression Plate Market: Rib Fracture Treatment (2018-2023) & (K Units)
- Figure 16. Rib Compression Plate Consumed in Thoracic Surgery
- Figure 17. Global Rib Compression Plate Market: Thoracic Surgery (2018-2023) & (K Units)
- Figure 18. Rib Compression Plate Consumed in Others
- Figure 19. Global Rib Compression Plate Market: Others (2018-2023) & (K Units)
- Figure 20. Global Rib Compression Plate Sales Market Share by Application (2022)
- Figure 21. Global Rib Compression Plate Revenue Market Share by Application in 2022
- Figure 22. Rib Compression Plate Sales Market by Company in 2022 (K Units)
- Figure 23. Global Rib Compression Plate Sales Market Share by Company in 2022
- Figure 24. Rib Compression Plate Revenue Market by Company in 2022 (\$ Million)
- Figure 25. Global Rib Compression Plate Revenue Market Share by Company in 2022
- Figure 26. Global Rib Compression Plate Sales Market Share by Geographic Region (2018-2023)
- Figure 27. Global Rib Compression Plate Revenue Market Share by Geographic Region in 2022
- Figure 28. Americas Rib Compression Plate Sales 2018-2023 (K Units)
- Figure 29. Americas Rib Compression Plate Revenue 2018-2023 (\$ Millions)
- Figure 30. APAC Rib Compression Plate Sales 2018-2023 (K Units)
- Figure 31. APAC Rib Compression Plate Revenue 2018-2023 (\$ Millions)



- Figure 32. Europe Rib Compression Plate Sales 2018-2023 (K Units)
- Figure 33. Europe Rib Compression Plate Revenue 2018-2023 (\$ Millions)
- Figure 34. Middle East & Africa Rib Compression Plate Sales 2018-2023 (K Units)
- Figure 35. Middle East & Africa Rib Compression Plate Revenue 2018-2023 (\$ Millions)
- Figure 36. Americas Rib Compression Plate Sales Market Share by Country in 2022
- Figure 37. Americas Rib Compression Plate Revenue Market Share by Country in 2022
- Figure 38. Americas Rib Compression Plate Sales Market Share by Size (2018-2023)
- Figure 39. Americas Rib Compression Plate Sales Market Share by Application (2018-2023)
- Figure 40. United States Rib Compression Plate Revenue Growth 2018-2023 (\$ Millions)
- Figure 41. Canada Rib Compression Plate Revenue Growth 2018-2023 (\$ Millions)
- Figure 42. Mexico Rib Compression Plate Revenue Growth 2018-2023 (\$ Millions)
- Figure 43. Brazil Rib Compression Plate Revenue Growth 2018-2023 (\$ Millions)
- Figure 44. APAC Rib Compression Plate Sales Market Share by Region in 2022
- Figure 45. APAC Rib Compression Plate Revenue Market Share by Regions in 2022
- Figure 46. APAC Rib Compression Plate Sales Market Share by Size (2018-2023)
- Figure 47. APAC Rib Compression Plate Sales Market Share by Application (2018-2023)
- Figure 48. China Rib Compression Plate Revenue Growth 2018-2023 (\$ Millions)
- Figure 49. Japan Rib Compression Plate Revenue Growth 2018-2023 (\$ Millions)
- Figure 50. South Korea Rib Compression Plate Revenue Growth 2018-2023 (\$ Millions)
- Figure 51. Southeast Asia Rib Compression Plate Revenue Growth 2018-2023 (\$ Millions)
- Figure 52. India Rib Compression Plate Revenue Growth 2018-2023 (\$ Millions)
- Figure 53. Australia Rib Compression Plate Revenue Growth 2018-2023 (\$ Millions)
- Figure 54. China Taiwan Rib Compression Plate Revenue Growth 2018-2023 (\$ Millions)
- Figure 55. Europe Rib Compression Plate Sales Market Share by Country in 2022
- Figure 56. Europe Rib Compression Plate Revenue Market Share by Country in 2022
- Figure 57. Europe Rib Compression Plate Sales Market Share by Size (2018-2023)
- Figure 58. Europe Rib Compression Plate Sales Market Share by Application (2018-2023)
- Figure 59. Germany Rib Compression Plate Revenue Growth 2018-2023 (\$ Millions)
- Figure 60. France Rib Compression Plate Revenue Growth 2018-2023 (\$ Millions)
- Figure 61. UK Rib Compression Plate Revenue Growth 2018-2023 (\$ Millions)
- Figure 62. Italy Rib Compression Plate Revenue Growth 2018-2023 (\$ Millions)
- Figure 63. Russia Rib Compression Plate Revenue Growth 2018-2023 (\$ Millions)
- Figure 64. Middle East & Africa Rib Compression Plate Sales Market Share by Country



in 2022

Figure 65. Middle East & Africa Rib Compression Plate Revenue Market Share by Country in 2022

Figure 66. Middle East & Africa Rib Compression Plate Sales Market Share by Size (2018-2023)

Figure 67. Middle East & Africa Rib Compression Plate Sales Market Share by Application (2018-2023)

Figure 68. Egypt Rib Compression Plate Revenue Growth 2018-2023 (\$ Millions)

Figure 69. South Africa Rib Compression Plate Revenue Growth 2018-2023 (\$ Millions)

Figure 70. Israel Rib Compression Plate Revenue Growth 2018-2023 (\$ Millions)

Figure 71. Turkey Rib Compression Plate Revenue Growth 2018-2023 (\$ Millions)

Figure 72. GCC Country Rib Compression Plate Revenue Growth 2018-2023 (\$ Millions)

Figure 73. Manufacturing Cost Structure Analysis of Rib Compression Plate in 2022

Figure 74. Manufacturing Process Analysis of Rib Compression Plate

Figure 75. Industry Chain Structure of Rib Compression Plate

Figure 76. Channels of Distribution

Figure 77. Global Rib Compression Plate Sales Market Forecast by Region (2024-2029)

Figure 78. Global Rib Compression Plate Revenue Market Share Forecast by Region (2024-2029)

Figure 79. Global Rib Compression Plate Sales Market Share Forecast by Size (2024-2029)

Figure 80. Global Rib Compression Plate Revenue Market Share Forecast by Size (2024-2029)

Figure 81. Global Rib Compression Plate Sales Market Share Forecast by Application (2024-2029)

Figure 82. Global Rib Compression Plate Revenue Market Share Forecast by Application (2024-2029)



I would like to order

Product name: Global Rib Compression Plate Market Growth 2023-2029
Product link: https://marketpublishers.com/r/G1BA3574BB1CEN.html

Price: US\$ 3,660.00 (Single User License / Electronic Delivery)

If you want to order Corporate License or Hard Copy, please, contact our Customer

Service:

info@marketpublishers.com

Payment

To pay by Credit Card (Visa, MasterCard, American Express, PayPal), please, click button on product page https://marketpublishers.com/r/G1BA3574BB1CEN.html

To pay by Wire Transfer, please, fill in your contact details in the form below:

First name:	
Last name:	
Email:	
Company:	
Address:	
City:	
Zip code:	
Country:	
Tel:	
Fax:	
Your message:	
	**All fields are required
	Custumer signature

Please, note that by ordering from marketpublishers.com you are agreeing to our Terms & Conditions at https://marketpublishers.com/docs/terms.html

To place an order via fax simply print this form, fill in the information below and fax the completed form to +44 20 7900 3970