

Global Retail Ready Packaging (RRP) Market Growth 2020-2025

https://marketpublishers.com/r/G92A0A6172F2EN.html

Date: December 2020

Pages: 165

Price: US\$ 3,660.00 (Single User License)

ID: G92A0A6172F2EN

Abstracts

The report requires updating with new data and is sent in 48 hours after order is placed.

According to this study, over the next five years the Retail Ready Packaging (RRP) market will register a xx%% CAGR in terms of revenue, the global market size will reach \$ xx million by 2025, from \$ xx million in 2019. In particular, this report presents the global market share (sales and revenue) of key companies in Retail Ready Packaging (RRP) business, shared in Chapter 3.

This report presents a comprehensive overview, market shares, and growth opportunities of Retail Ready Packaging (RRP) market by product type, application, key manufacturers and key regions and countries.

This study specially analyses the impact of Covid-19 outbreak on the Retail Ready Packaging (RRP), covering the supply chain analysis, impact assessment to the Retail Ready Packaging (RRP) market size growth rate in several scenarios, and the measures to be undertaken by Retail Ready Packaging (RRP) companies in response to the COVID-19 epidemic.

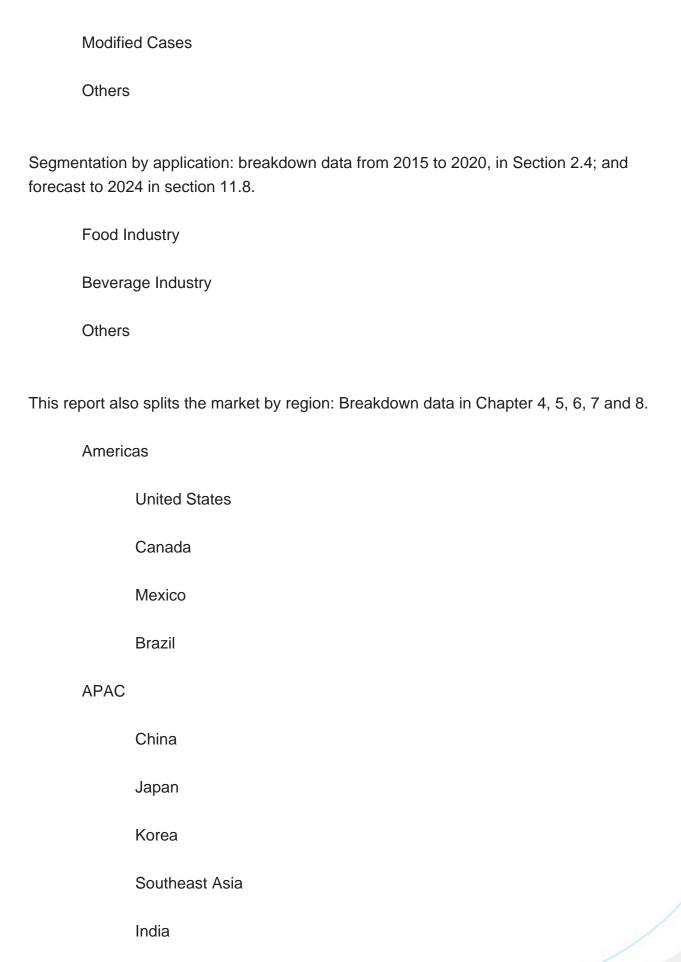
Segmentation by type: breakdown data from 2015 to 2020, in Section 2.3; and forecast to 2025 in section 11.7.

Die-Cut Display Boxes

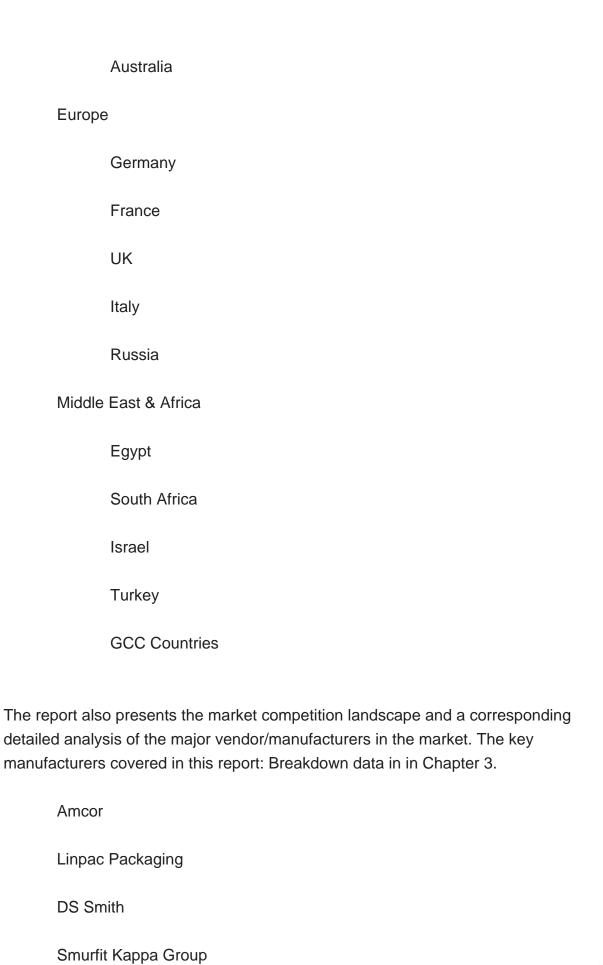
Plastic RRP

Shrink-Wrapped Trays

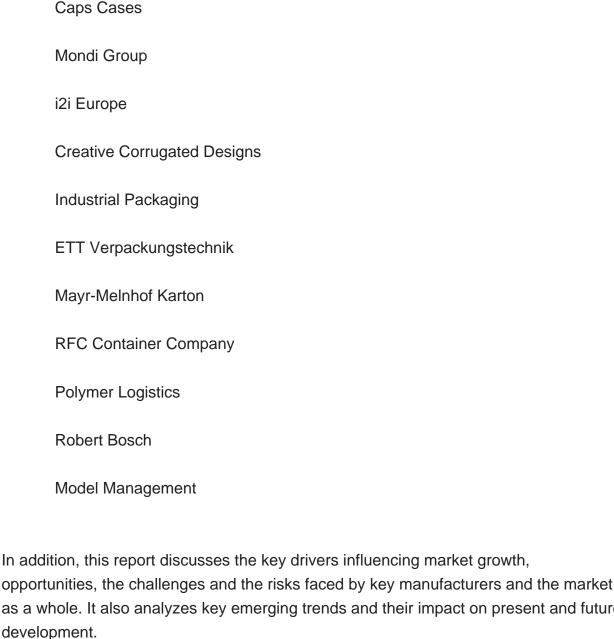












opportunities, the challenges and the risks faced by key manufacturers and the market as a whole. It also analyzes key emerging trends and their impact on present and future development.

Research objectives

To study and analyze the global Retail Ready Packaging (RRP) consumption (value & volume) by key regions/countries, type and application, history data from 2015 to 2019, and forecast to 2025.

To understand the structure of Retail Ready Packaging (RRP) market by identifying its various subsegments.

Focuses on the key global Retail Ready Packaging (RRP) manufacturers, to



define, describe and analyze the sales volume, value, market share, market competition landscape, SWOT analysis and development plans in next few years.

To analyze the Retail Ready Packaging (RRP) with respect to individual growth trends, future prospects, and their contribution to the total market.

To share detailed information about the key factors influencing the growth of the market (growth potential, opportunities, drivers, industry-specific challenges and risks).

To project the consumption of Retail Ready Packaging (RRP) submarkets, with respect to key regions (along with their respective key countries).

To analyze competitive developments such as expansions, agreements, new product launches, and acquisitions in the market.

To strategically profile the key players and comprehensively analyze their growth strategies.



Contents

1 SCOPE OF THE REPORT

- 1.1 Market Introduction
- 1.2 Research Objectives
- 1.3 Years Considered
- 1.4 Market Research Methodology
- 1.5 Data Source
- 1.6 Economic Indicators
- 1.7 Currency Considered

2 EXECUTIVE SUMMARY

- 2.1 World Market Overview
 - 2.1.1 Global Retail Ready Packaging (RRP) Consumption 2015-2025
 - 2.1.2 Retail Ready Packaging (RRP) Consumption CAGR by Region
- 2.2 Retail Ready Packaging (RRP) Segment by Type
 - 2.2.1 Die-Cut Display Boxes
 - 2.2.2 Plastic RRP
 - 2.2.3 Shrink-Wrapped Trays
 - 2.2.4 Modified Cases
 - 2.2.5 Others
- 2.3 Retail Ready Packaging (RRP) Consumption by Type
- 2.3.1 Global Retail Ready Packaging (RRP) Consumption Market Share by Type (2015-2020)
- 2.3.2 Global Retail Ready Packaging (RRP) Revenue and Market Share by Type (2015-2020)
- 2.3.3 Global Retail Ready Packaging (RRP) Sale Price by Type (2015-2020)
- 2.4 Retail Ready Packaging (RRP) Segment by Application
 - 2.4.1 Food Industry
 - 2.4.2 Beverage Industry
 - 2.4.3 Others
- 2.5 Retail Ready Packaging (RRP) Consumption by Application
- 2.5.1 Global Retail Ready Packaging (RRP) Consumption Market Share by Type (2015-2020)
- 2.5.2 Global Retail Ready Packaging (RRP) Value and Market Share by Type (2015-2020)
 - 2.5.3 Global Retail Ready Packaging (RRP) Sale Price by Type (2015-2020)



3 GLOBAL RETAIL READY PACKAGING (RRP) BY COMPANY

- 3.1 Global Retail Ready Packaging (RRP) Sales Market Share by Company
 - 3.1.1 Global Retail Ready Packaging (RRP) Sales by Company (2018-2020)
- 3.1.2 Global Retail Ready Packaging (RRP) Sales Market Share by Company (2018-2020)
- 3.2 Global Retail Ready Packaging (RRP) Revenue Market Share by Company
 - 3.2.1 Global Retail Ready Packaging (RRP) Revenue by Company (2018-2020)
- 3.2.2 Global Retail Ready Packaging (RRP) Revenue Market Share by Company (2018-2020)
- 3.3 Global Retail Ready Packaging (RRP) Sale Price by Company
- 3.4 Global Retail Ready Packaging (RRP) Manufacturing Base Distribution, Sales Area, Type by Company
- 3.4.1 Global Retail Ready Packaging (RRP) Manufacturing Base Distribution and Sales Area by Company
 - 3.4.2 Players Retail Ready Packaging (RRP) Products Offered
- 3.5 Market Concentration Rate Analysis
 - 3.5.1 Competition Landscape Analysis
 - 3.5.2 Concentration Ratio (CR3, CR5 and CR10) (2018-2020)
- 3.6 New Products and Potential Entrants
- 3.7 Mergers & Acquisitions, Expansion

4 RETAIL READY PACKAGING (RRP) BY REGIONS

- 4.1 Retail Ready Packaging (RRP) by Regions
- 4.2 Americas Retail Ready Packaging (RRP) Consumption Growth
- 4.3 APAC Retail Ready Packaging (RRP) Consumption Growth
- 4.4 Europe Retail Ready Packaging (RRP) Consumption Growth
- 4.5 Middle East & Africa Retail Ready Packaging (RRP) Consumption Growth

5 AMERICAS

- 5.1 Americas Retail Ready Packaging (RRP) Consumption by Countries
- 5.1.1 Americas Retail Ready Packaging (RRP) Consumption by Countries (2015-2020)
 - 5.1.2 Americas Retail Ready Packaging (RRP) Value by Countries (2015-2020)
- 5.2 Americas Retail Ready Packaging (RRP) Consumption by Type
- 5.3 Americas Retail Ready Packaging (RRP) Consumption by Application



- 5.4 United States
- 5.5 Canada
- 5.6 Mexico
- 5.7 Brazil
- 5.8 Key Economic Indicators of Few Americas Countries

6 APAC

- 6.1 APAC Retail Ready Packaging (RRP) Consumption by Regions
 - 6.1.1 APAC Retail Ready Packaging (RRP) Consumption by Regions (2015-2020)
 - 6.1.2 APAC Retail Ready Packaging (RRP) Value by Regions (2015-2020)
- 6.2 APAC Retail Ready Packaging (RRP) Consumption by Type
- 6.3 APAC Retail Ready Packaging (RRP) Consumption by Application
- 6.4 China
- 6.5 Japan
- 6.6 Korea
- 6.7 Southeast Asia
- 6.8 India
- 6.9 Australia
- 6.10 Key Economic Indicators of Few APAC Regions

7 EUROPE

- 7.1 Europe Retail Ready Packaging (RRP) by Countries
- 7.1.1 Europe Retail Ready Packaging (RRP) Consumption by Countries (2015-2020)
- 7.1.2 Europe Retail Ready Packaging (RRP) Value by Countries (2015-2020)
- 7.2 Europe Retail Ready Packaging (RRP) Consumption by Type
- 7.3 Europe Retail Ready Packaging (RRP) Consumption by Application
- 7.4 Germany
- 7.5 France
- 7.6 UK
- 7.7 Italy
- 7.8 Russia
- 7.9 Key Economic Indicators of Few Europe Countries

8 MIDDLE EAST & AFRICA

- 8.1 Middle East & Africa Retail Ready Packaging (RRP) by Countries
 - 8.1.1 Middle East & Africa Retail Ready Packaging (RRP) Consumption by Countries



(2015-2020)

- 8.1.2 Middle East & Africa Retail Ready Packaging (RRP) Value by Countries (2015-2020)
- 8.2 Middle East & Africa Retail Ready Packaging (RRP) Consumption by Type
- 8.3 Middle East & Africa Retail Ready Packaging (RRP) Consumption by Application
- 8.4 Egypt
- 8.5 South Africa
- 8.6 Israel
- 8.7 Turkev
- 8.8 GCC Countries

9 MARKET DRIVERS, CHALLENGES AND TRENDS

- 9.1 Market Drivers and Impact
 - 9.1.1 Growing Demand from Key Regions
- 9.1.2 Growing Demand from Key Applications and Potential Industries
- 9.2 Market Challenges and Impact
- 9.3 Market Trends

10 MARKETING, DISTRIBUTORS AND CUSTOMER

- 10.1 Sales Channel
 - 10.1.1 Direct Channels
 - 10.1.2 Indirect Channels
- 10.2 Retail Ready Packaging (RRP) Distributors
- 10.3 Retail Ready Packaging (RRP) Customer

11 GLOBAL RETAIL READY PACKAGING (RRP) MARKET FORECAST

- 11.1 Global Retail Ready Packaging (RRP) Consumption Forecast (2021-2025)
- 11.2 Global Retail Ready Packaging (RRP) Forecast by Regions
 - 11.2.1 Global Retail Ready Packaging (RRP) Forecast by Regions (2021-2025)
 - 11.2.2 Global Retail Ready Packaging (RRP) Value Forecast by Regions (2021-2025)
 - 11.2.3 Americas Consumption Forecast
 - 11.2.4 APAC Consumption Forecast
 - 11.2.5 Europe Consumption Forecast
 - 11.2.6 Middle East & Africa Consumption Forecast
- 11.3 Americas Forecast by Countries
- 11.3.1 United States Market Forecast



- 11.3.2 Canada Market Forecast
- 11.3.3 Mexico Market Forecast
- 11.3.4 Brazil Market Forecast
- 11.4 APAC Forecast by Regions
 - 11.4.1 China Market Forecast
 - 11.4.2 Japan Market Forecast
 - 11.4.3 Korea Market Forecast
 - 11.4.4 Southeast Asia Market Forecast
 - 11.4.5 India Market Forecast
 - 11.4.6 Australia Market Forecast
- 11.5 Europe Forecast by Countries
 - 11.5.1 Germany Market Forecast
 - 11.5.2 France Market Forecast
 - 11.5.3 UK Market Forecast
 - 11.5.4 Italy Market Forecast
- 11.5.5 Russia Market Forecast
- 11.6 Middle East & Africa Forecast by Countries
 - 11.6.1 Egypt Market Forecast
 - 11.6.2 South Africa Market Forecast
 - 11.6.3 Israel Market Forecast
 - 11.6.4 Turkey Market Forecast
 - 11.6.5 GCC Countries Market Forecast
- 11.7 Global Retail Ready Packaging (RRP) Forecast by Type
- 11.8 Global Retail Ready Packaging (RRP) Forecast by Application

12 KEY PLAYERS ANALYSIS

- 12.1 Amcor
 - 12.1.1 Company Information
 - 12.1.2 Retail Ready Packaging (RRP) Product Offered
- 12.1.3 Amcor Retail Ready Packaging (RRP) Sales, Revenue, Price and Gross Margin (2018-2020)
 - 12.1.4 Main Business Overview
 - 12.1.5 Amcor Latest Developments
- 12.2 Linpac Packaging
 - 12.2.1 Company Information
 - 12.2.2 Retail Ready Packaging (RRP) Product Offered
- 12.2.3 Linpac Packaging Retail Ready Packaging (RRP) Sales, Revenue, Price and Gross Margin (2018-2020)



- 12.2.4 Main Business Overview
- 12.2.5 Linpac Packaging Latest Developments
- 12.3 DS Smith
 - 12.3.1 Company Information
 - 12.3.2 Retail Ready Packaging (RRP) Product Offered
- 12.3.3 DS Smith Retail Ready Packaging (RRP) Sales, Revenue, Price and Gross Margin (2018-2020)
 - 12.3.4 Main Business Overview
 - 12.3.5 DS Smith Latest Developments
- 12.4 Smurfit Kappa Group
 - 12.4.1 Company Information
 - 12.4.2 Retail Ready Packaging (RRP) Product Offered
- 12.4.3 Smurfit Kappa Group Retail Ready Packaging (RRP) Sales, Revenue, Price and Gross Margin (2018-2020)
 - 12.4.4 Main Business Overview
 - 12.4.5 Smurfit Kappa Group Latest Developments
- 12.5 Caps Cases
 - 12.5.1 Company Information
 - 12.5.2 Retail Ready Packaging (RRP) Product Offered
- 12.5.3 Caps Cases Retail Ready Packaging (RRP) Sales, Revenue, Price and Gross Margin (2018-2020)
 - 12.5.4 Main Business Overview
 - 12.5.5 Caps Cases Latest Developments
- 12.6 Mondi Group
 - 12.6.1 Company Information
 - 12.6.2 Retail Ready Packaging (RRP) Product Offered
- 12.6.3 Mondi Group Retail Ready Packaging (RRP) Sales, Revenue, Price and Gross Margin (2018-2020)
 - 12.6.4 Main Business Overview
 - 12.6.5 Mondi Group Latest Developments
- 12.7 i2i Europe
 - 12.7.1 Company Information
 - 12.7.2 Retail Ready Packaging (RRP) Product Offered
- 12.7.3 i2i Europe Retail Ready Packaging (RRP) Sales, Revenue, Price and Gross Margin (2018-2020)
 - 12.7.4 Main Business Overview
 - 12.7.5 i2i Europe Latest Developments
- 12.8 Creative Corrugated Designs
 - 12.8.1 Company Information



- 12.8.2 Retail Ready Packaging (RRP) Product Offered
- 12.8.3 Creative Corrugated Designs Retail Ready Packaging (RRP) Sales, Revenue,

Price and Gross Margin (2018-2020)

- 12.8.4 Main Business Overview
- 12.8.5 Creative Corrugated Designs Latest Developments
- 12.9 Industrial Packaging
 - 12.9.1 Company Information
 - 12.9.2 Retail Ready Packaging (RRP) Product Offered
- 12.9.3 Industrial Packaging Retail Ready Packaging (RRP) Sales, Revenue, Price and Gross Margin (2018-2020)
 - 12.9.4 Main Business Overview
 - 12.9.5 Industrial Packaging Latest Developments
- 12.10 ETT Verpackungstechnik
 - 12.10.1 Company Information
 - 12.10.2 Retail Ready Packaging (RRP) Product Offered
 - 12.10.3 ETT Verpackungstechnik Retail Ready Packaging (RRP) Sales, Revenue,

Price and Gross Margin (2018-2020)

- 12.10.4 Main Business Overview
- 12.10.5 ETT Verpackungstechnik Latest Developments
- 12.11 Mayr-Melnhof Karton
 - 12.11.1 Company Information
 - 12.11.2 Retail Ready Packaging (RRP) Product Offered
- 12.11.3 Mayr-Melnhof Karton Retail Ready Packaging (RRP) Sales, Revenue, Price and Gross Margin (2018-2020)
 - 12.11.4 Main Business Overview
 - 12.11.5 Mayr-Melnhof Karton Latest Developments
- 12.12 RFC Container Company
 - 12.12.1 Company Information
 - 12.12.2 Retail Ready Packaging (RRP) Product Offered
 - 12.12.3 RFC Container Company Retail Ready Packaging (RRP) Sales, Revenue,

Price and Gross Margin (2018-2020)

- 12.12.4 Main Business Overview
- 12.12.5 RFC Container Company Latest Developments
- 12.13 Polymer Logistics
 - 12.13.1 Company Information
 - 12.13.2 Retail Ready Packaging (RRP) Product Offered
- 12.13.3 Polymer Logistics Retail Ready Packaging (RRP) Sales, Revenue, Price and Gross Margin (2018-2020)
 - 12.13.4 Main Business Overview



- 12.13.5 Polymer Logistics Latest Developments
- 12.14 Robert Bosch
 - 12.14.1 Company Information
 - 12.14.2 Retail Ready Packaging (RRP) Product Offered
- 12.14.3 Robert Bosch Retail Ready Packaging (RRP) Sales, Revenue, Price and Gross Margin (2018-2020)
 - 12.14.4 Main Business Overview
 - 12.14.5 Robert Bosch Latest Developments
- 12.15 Model Management
 - 12.15.1 Company Information
 - 12.15.2 Retail Ready Packaging (RRP) Product Offered
- 12.15.3 Model Management Retail Ready Packaging (RRP) Sales, Revenue, Price and Gross Margin (2018-2020)
 - 12.15.4 Main Business Overview
 - 12.15.5 Model Management Latest Developments

13 RESEARCH FINDINGS AND CONCLUSION



List Of Tables

LIST OF TABLES

- Table 1. Research Methodology
- Table 2. Data Source
- Table 3. Retail Ready Packaging (RRP) Consumption CAGR by Region 2015-2025 (\$ Millions)
- Table 4. Major Players of Die-Cut Display Boxes
- Table 5. Major Players of Plastic RRP
- Table 6. Major Players of Shrink-Wrapped Trays
- Table 7. Major Players of Modified Cases
- Table 8. Major Players of Others
- Table 9. Global Consumption Sales by Type (2015-2020)
- Table 10. Global Retail Ready Packaging (RRP) Consumption Market Share by Type (2015-2020)
- Table 11. Global Retail Ready Packaging (RRP) Revenue by Type (2015-2020) (\$ million)
- Table 12. Global Retail Ready Packaging (RRP) Value Market Share by Type (2015-2020) (\$ Millions)
- Table 13. Global Retail Ready Packaging (RRP) Sale Price by Type (2015-2020)
- Table 14. Global Consumption Sales by Application (2015-2020)
- Table 15. Global Retail Ready Packaging (RRP) Consumption Market Share by Application (2015-2020)
- Table 16. Global Retail Ready Packaging (RRP) Value by Application (2015-2020)
- Table 17. Global Retail Ready Packaging (RRP) Value Market Share by Application (2015-2020)
- Table 18. Global Retail Ready Packaging (RRP) Sale Price by Application (2015-2020)
- Table 19. Global Retail Ready Packaging (RRP) Sales by Company (2017-2019) (K MT)
- Table 20. Global Retail Ready Packaging (RRP) Sales Market Share by Company (2017-2019)
- Table 21. Global Retail Ready Packaging (RRP) Revenue by Company (2017-2019) (\$ Millions)
- Table 22. Global Retail Ready Packaging (RRP) Revenue Market Share by Company (2017-2019)
- Table 23. Global Retail Ready Packaging (RRP) Sale Price by Company (2017-2019)
- Table 24. Global Retail Ready Packaging (RRP) Manufacturing Base Distribution and Sales Area by Manufacturers



- Table 25. Players Retail Ready Packaging (RRP) Products Offered
- Table 26. Retail Ready Packaging (RRP) Concentration Ratio (CR3, CR5 and CR10) (2017-2019)
- Table 27. Global Retail Ready Packaging (RRP) Consumption by Regions 2015-2020 (K MT)
- Table 28. Global Retail Ready Packaging (RRP) Consumption Market Share by Regions 2015-2020
- Table 29. Global Retail Ready Packaging (RRP) Value by Regions 2015-2020 (\$ Millions)
- Table 30. Global Retail Ready Packaging (RRP) Value Market Share by Regions 2015-2020
- Table 31. Americas Retail Ready Packaging (RRP) Consumption by Countries (2015-2020) (K MT)
- Table 32. Americas Retail Ready Packaging (RRP) Consumption Market Share by Countries (2015-2020)
- Table 33. Americas Retail Ready Packaging (RRP) Value by Countries (2015-2020) (\$ Millions)
- Table 34. Americas Retail Ready Packaging (RRP) Value Market Share by Countries (2015-2020)
- Table 35. Americas Retail Ready Packaging (RRP) Consumption by Type (2015-2020) (K MT)
- Table 36. Americas Retail Ready Packaging (RRP) Consumption Market Share by Type (2015-2020)
- Table 37. Americas Retail Ready Packaging (RRP) Consumption by Application (2015-2020) (K MT)
- Table 38. Americas Retail Ready Packaging (RRP) Consumption Market Share by Application (2015-2020)
- Table 39. APAC Retail Ready Packaging (RRP) Consumption by Regions (2015-2020) (K MT)
- Table 40. APAC Retail Ready Packaging (RRP) Consumption Market Share by Regions (2015-2020)
- Table 41. APAC Retail Ready Packaging (RRP) Value by Regions (2015-2020) (\$ Millions)
- Table 42. APAC Retail Ready Packaging (RRP) Value Market Share by Regions (2015-2020)
- Table 43. APAC Retail Ready Packaging (RRP) Consumption by Type (2015-2020) (K MT)
- Table 44. APAC Retail Ready Packaging (RRP) Consumption Market Share by Type (2015-2020)



- Table 45. APAC Retail Ready Packaging (RRP) Consumption by Application (2015-2020) (K MT)
- Table 46. APAC Retail Ready Packaging (RRP) Consumption Market Share by Application (2015-2020)
- Table 47. Europe Retail Ready Packaging (RRP) Consumption by Countries (2015-2020) (K MT)
- Table 48. Europe Retail Ready Packaging (RRP) Consumption Market Share by Countries (2015-2020)
- Table 49. Europe Retail Ready Packaging (RRP) Value by Countries (2015-2020) (\$ Millions)
- Table 50. Europe Retail Ready Packaging (RRP) Value Market Share by Countries (2015-2020)
- Table 51. Europe Retail Ready Packaging (RRP) Consumption by Type (2015-2020) (K MT)
- Table 52. Europe Retail Ready Packaging (RRP) Consumption Market Share by Type (2015-2020)
- Table 53. Europe Retail Ready Packaging (RRP) Consumption by Application (2015-2020) (K MT)
- Table 54. Europe Retail Ready Packaging (RRP) Consumption Market Share by Application (2015-2020)
- Table 55. Middle East & Africa Retail Ready Packaging (RRP) Consumption by Countries (2015-2020) (K MT)
- Table 56. Middle East & Africa Retail Ready Packaging (RRP) Consumption Market Share by Countries (2015-2020)
- Table 57. Middle East & Africa Retail Ready Packaging (RRP) Value by Countries (2015-2020) (\$ Millions)
- Table 58. Middle East & Africa Retail Ready Packaging (RRP) Value Market Share by Countries (2015-2020)
- Table 59. Middle East & Africa Retail Ready Packaging (RRP) Consumption by Type (2015-2020) (K MT)
- Table 60. Middle East & Africa Retail Ready Packaging (RRP) Consumption Market Share by Type (2015-2020)
- Table 61. Middle East & Africa Retail Ready Packaging (RRP) Consumption by Application (2015-2020) (K MT)
- Table 62. Middle East & Africa Retail Ready Packaging (RRP) Consumption Market Share by Application (2015-2020)
- Table 63. Retail Ready Packaging (RRP) Distributors List
- Table 64. Retail Ready Packaging (RRP) Customer List
- Table 65. Global Retail Ready Packaging (RRP) Consumption Forecast by Countries



(2021-2025) (K MT)

Table 66. Global Retail Ready Packaging (RRP) Consumption Market Forecast by Regions

Table 67. Global Retail Ready Packaging (RRP) Value Forecast by Countries (2021-2025) (\$ Millions)

Table 68. Global Retail Ready Packaging (RRP) Value Market Share Forecast by Regions

Table 69. Global Retail Ready Packaging (RRP) Consumption Forecast by Type (2021-2025) (K MT)

Table 70. Global Retail Ready Packaging (RRP) Consumption Market Share Forecast by Type (2021-2025)

Table 71. Global Retail Ready Packaging (RRP) Value Forecast by Type (2021-2025) (\$ Millions)

Table 72. Global Retail Ready Packaging (RRP) Value Market Share Forecast by Type (2021-2025)

Table 73. Global Retail Ready Packaging (RRP) Consumption Forecast by Application (2021-2025) (K MT)

Table 74. Global Retail Ready Packaging (RRP) Consumption Market Share Forecast by Application (2021-2025)

Table 75. Global Retail Ready Packaging (RRP) Value Forecast by Application (2021-2025) (\$ Millions)

Table 76. Global Retail Ready Packaging (RRP) Value Market Share Forecast by Application (2021-2025)

Table 77. Amcor Product Offered

Table 78. Amcor Retail Ready Packaging (RRP) Sales (K MT), Revenue (\$ Million), Price (USD/MT) and Gross Margin (2018-2020E)

Table 79. Amcor Main Business

Table 80. Amcor Latest Developments

Table 81. Amcor Basic Information, Company Total Revenue (in \$ million), Retail Ready Packaging (RRP) Manufacturing Base, Sales Area and Its Competitors

Table 82. Linpac Packaging Product Offered

Table 83. Linpac Packaging Retail Ready Packaging (RRP) Sales (K MT), Revenue (\$ Million), Price (USD/MT) and Gross Margin (2018-2020E)

Table 84. Linpac Packaging Main Business

Table 85. Linpac Packaging Latest Developments

Table 86. Linpac Packaging Basic Information, Company Total Revenue (in \$ million),

Retail Ready Packaging (RRP) Manufacturing Base, Sales Area and Its Competitors

Table 87. DS Smith Product Offered

Table 88. DS Smith Retail Ready Packaging (RRP) Sales (K MT), Revenue (\$ Million),



Price (USD/MT) and Gross Margin (2018-2020E)

Table 89. DS Smith Main Business

Table 90. DS Smith Latest Developments

Table 91. DS Smith Basic Information, Company Total Revenue (in \$ million), Retail

Ready Packaging (RRP) Manufacturing Base, Sales Area and Its Competitors

Table 92. Smurfit Kappa Group Product Offered

Table 93. Smurfit Kappa Group Retail Ready Packaging (RRP) Sales (K MT), Revenue

(\$ Million), Price (USD/MT) and Gross Margin (2018-2020E)

Table 94. Smurfit Kappa Group Main Business

Table 95. Smurfit Kappa Group Latest Developments

Table 96. Smurfit Kappa Group Basic Information, Company Total Revenue (in \$

million), Retail Ready Packaging (RRP) Manufacturing Base, Sales Area and Its Competitors

Table 97. Caps Cases Product Offered

Table 98. Caps Cases Retail Ready Packaging (RRP) Sales (K MT), Revenue (\$

Million), Price (USD/MT) and Gross Margin (2018-2020E)

Table 99. Caps Cases Main Business

Table 100. Caps Cases Latest Developments

Table 101. Caps Cases Basic Information, Company Total Revenue (in \$ million), Retail

Ready Packaging (RRP) Manufacturing Base, Sales Area and Its Competitors

Table 102. Mondi Group Product Offered

Table 103. Mondi Group Retail Ready Packaging (RRP) Sales (K MT), Revenue (\$

Million), Price (USD/MT) and Gross Margin (2018-2020E)

Table 104. Mondi Group Main Business

Table 105. Mondi Group Latest Developments

Table 106. Mondi Group Basic Information, Company Total Revenue (in \$ million),

Retail Ready Packaging (RRP) Manufacturing Base, Sales Area and Its Competitors

Table 107. i2i Europe Product Offered

Table 108. i2i Europe Basic Information, Company Total Revenue (in \$ million), Retail

Ready Packaging (RRP) Manufacturing Base, Sales Area and Its Competitors

Table 109. i2i Europe Main Business

Table 110. i2i Europe Latest Developments

Table 111. i2i Europe Retail Ready Packaging (RRP) Sales (K MT), Revenue (\$

Million), Price (USD/MT) and Gross Margin (2018-2020E)

Table 112. Creative Corrugated Designs Product Offered

Table 113. Creative Corrugated Designs Retail Ready Packaging (RRP) Sales (K MT),

Revenue (\$ Million), Price (USD/MT) and Gross Margin (2018-2020E)

Table 114. Creative Corrugated Designs Main Business

Table 115. Creative Corrugated Designs Latest Developments



Table 116. Creative Corrugated Designs Basic Information, Company Total Revenue (in \$ million), Retail Ready Packaging (RRP) Manufacturing Base, Sales Area and Its Competitors

Table 117. Industrial Packaging Product Offered

Table 118. Industrial Packaging Retail Ready Packaging (RRP) Sales (K MT), Revenue (\$ Million), Price (USD/MT) and Gross Margin (2018-2020E)

Table 119. Industrial Packaging Main Business

Table 120. Industrial Packaging Latest Developments

Table 121. Industrial Packaging Basic Information, Company Total Revenue (in \$ million), Retail Ready Packaging (RRP) Manufacturing Base, Sales Area and Its Competitors

Table 122. ETT Verpackungstechnik Product Offered

Table 123. ETT Verpackungstechnik Retail Ready Packaging (RRP) Sales (K MT),

Revenue (\$ Million), Price (USD/MT) and Gross Margin (2018-2020E)

Table 124. ETT Verpackungstechnik Main Business

Table 125. ETT Verpackungstechnik Latest Developments

Table 126. ETT Verpackungstechnik Basic Information, Company Total Revenue (in \$ million), Retail Ready Packaging (RRP) Manufacturing Base, Sales Area and Its Competitors

Table 127. Mayr-Melnhof Karton Product Offered

Table 128. Mayr-Melnhof Karton Retail Ready Packaging (RRP) Sales (K MT),

Revenue (\$ Million), Price (USD/MT) and Gross Margin (2018-2020E)

Table 129. Mayr-Melnhof Karton Main Business

Table 130. Mayr-Melnhof Karton Basic Information, Manufacturing Base, Sales Area and Its Competitors

Table 131. Mayr-Melnhof Karton Latest Developments

Table 132. RFC Container Company Product Offered

Table 133. RFC Container Company Retail Ready Packaging (RRP) Sales (K MT),

Revenue (\$ Million), Price (USD/MT) and Gross Margin (2018-2020E)

Table 134. RFC Container Company Main Business

Table 135. RFC Container Company Basic Information, Manufacturing Base, Sales Area and Its Competitors

Table 136. RFC Container Company Latest Developments

Table 137. Polymer Logistics Product Offered

Table 138. Polymer Logistics Retail Ready Packaging (RRP) Sales (K MT), Revenue (\$

Million), Price (USD/MT) and Gross Margin (2018-2020E)

Table 139. Polymer Logistics Main Business

Table 140. Polymer Logistics Latest Developments

Table 141. Polymer Logistics Basic Information, Manufacturing Base, Sales Area and



Its Competitors

Table 142. Robert Bosch Product Offered

Table 143. Robert Bosch Retail Ready Packaging (RRP) Sales (K MT), Revenue (\$

Million), Price (USD/MT) and Gross Margin (2018-2020E)

Table 144. Robert Bosch Main Business

Table 145. Robert Bosch Latest Developments

Table 146. Robert Bosch Basic Information, Manufacturing Base, Sales Area and Its Competitors

Table 147. Model Management Product Offered

Table 148. Model Management Retail Ready Packaging (RRP) Sales (K MT), Revenue

(\$ Million), Price (USD/MT) and Gross Margin (2018-2020E)

Table 149. Model Management Main Business

Table 150. Model Management Latest Developments

Table 151. Model Management Basic Information, Manufacturing Base, Sales Area and Its Competitors



List Of Figures

LIST OF FIGURES

- Figure 1. Picture of Retail Ready Packaging (RRP)
- Figure 2. Retail Ready Packaging (RRP) Report Years Considered
- Figure 3. Market Research Methodology
- Figure 4. Global Retail Ready Packaging (RRP) Consumption Growth Rate 2015-2025 (K MT)
- Figure 5. Global Retail Ready Packaging (RRP) Value Growth Rate 2015-2025 (\$ Millions)
- Figure 6. Product Picture of Die-Cut Display Boxes
- Figure 7. Product Picture of Plastic RRP
- Figure 8. Product Picture of Shrink-Wrapped Trays
- Figure 9. Product Picture of Modified Cases
- Figure 10. Product Picture of Others
- Figure 11. Global Retail Ready Packaging (RRP) Consumption Market Share by Type (2015-2020)
- Figure 12. Global Retail Ready Packaging (RRP) Value Market Share by Type (2015-2020)
- Figure 13. Retail Ready Packaging (RRP) Consumed in Food Industry
- Figure 14. Global Retail Ready Packaging (RRP) Market: Food Industry (2015-2020) (K MT)
- Figure 15. Global Retail Ready Packaging (RRP) Market: Food Industry (2015-2020) (\$ Millions)
- Figure 16. Retail Ready Packaging (RRP) Consumed in Beverage Industry
- Figure 17. Global Retail Ready Packaging (RRP) Market: Beverage Industry (2015-2020) (K MT)
- Figure 18. Global Retail Ready Packaging (RRP) Market: Beverage Industry (2015-2020) (\$ Millions)
- Figure 19. Retail Ready Packaging (RRP) Consumed in Others
- Figure 20. Global Retail Ready Packaging (RRP) Market: Others (2015-2020) (K MT)
- Figure 21. Global Retail Ready Packaging (RRP) Market: Others (2015-2020) (\$ Millions)
- Figure 22. Global Retail Ready Packaging (RRP) Consumption Market Share by Application (2015-2020)
- Figure 23. Global Retail Ready Packaging (RRP) Value Market Share by Application (2015-2020)
- Figure 24. Global Retail Ready Packaging (RRP) Sales Market Share by Company in



2017

- Figure 25. Global Retail Ready Packaging (RRP) Sales Market Share by Company in 2019
- Figure 26. Global Retail Ready Packaging (RRP) Revenue Market Share by Company in 2017
- Figure 27. Global Retail Ready Packaging (RRP) Revenue Market Share by Company in 2019
- Figure 28. Global Retail Ready Packaging (RRP) Sale Price by Company in 2019
- Figure 29. Global Retail Ready Packaging (RRP) Consumption Market Share by Regions 2015-2020
- Figure 30. Global Retail Ready Packaging (RRP) Value Market Share by Regions 2015-2020
- Figure 31. Americas Retail Ready Packaging (RRP) Consumption 2015-2020 (K MT)
- Figure 32. Americas Retail Ready Packaging (RRP) Value 2015-2020 (\$ Millions)
- Figure 33. APAC Retail Ready Packaging (RRP) Consumption 2015-2020 (K MT)
- Figure 34. APAC Retail Ready Packaging (RRP) Value 2015-2020 (\$ Millions)
- Figure 35. Europe Retail Ready Packaging (RRP) Consumption 2015-2020 (K MT)
- Figure 36. Europe Retail Ready Packaging (RRP) Value 2015-2020 (\$ Millions)
- Figure 37. Middle East & Africa Retail Ready Packaging (RRP) Consumption 2015-2020 (K MT)
- Figure 38. Middle East & Africa Retail Ready Packaging (RRP) Value 2015-2020 (\$ Millions)
- Figure 39. Americas Retail Ready Packaging (RRP) Consumption Market Share by Countries in 2019
- Figure 40. Americas Retail Ready Packaging (RRP) Value Market Share by Countries in 2019
- Figure 41. Americas Retail Ready Packaging (RRP) Consumption Market Share by Type in 2019
- Figure 42. Americas Retail Ready Packaging (RRP) Consumption Market Share by Application in 2019
- Figure 43. United States Retail Ready Packaging (RRP) Consumption Growth 2015-2020 (K MT)
- Figure 44. United States Retail Ready Packaging (RRP) Value Growth 2015-2020 (\$ Millions)
- Figure 45. Canada Retail Ready Packaging (RRP) Consumption Growth 2015-2020 (K MT)
- Figure 46. Canada Retail Ready Packaging (RRP) Value Growth 2015-2020 (\$ Millions)
- Figure 47. Mexico Retail Ready Packaging (RRP) Consumption Growth 2015-2020 (K MT)



- Figure 48. Mexico Retail Ready Packaging (RRP) Value Growth 2015-2020 (\$ Millions)
- Figure 49. APAC Retail Ready Packaging (RRP) Consumption Market Share by Countries in 2019
- Figure 50. APAC Retail Ready Packaging (RRP) Value Market Share by Regions in 2019
- Figure 51. APAC Retail Ready Packaging (RRP) Consumption Market Share by Type in 2019
- Figure 52. APAC Retail Ready Packaging (RRP) Consumption Market Share by Application in 2019
- Figure 53. China Retail Ready Packaging (RRP) Consumption Growth 2015-2020 (K MT)
- Figure 54. China Retail Ready Packaging (RRP) Value Growth 2015-2020 (\$ Millions)
- Figure 55. Japan Retail Ready Packaging (RRP) Consumption Growth 2015-2020 (K MT)
- Figure 56. Japan Retail Ready Packaging (RRP) Value Growth 2015-2020 (\$ Millions)
- Figure 57. Korea Retail Ready Packaging (RRP) Consumption Growth 2015-2020 (K MT)
- Figure 58. Korea Retail Ready Packaging (RRP) Value Growth 2015-2020 (\$ Millions)
- Figure 59. Southeast Asia Retail Ready Packaging (RRP) Consumption Growth 2015-2020 (K MT)
- Figure 60. Southeast Asia Retail Ready Packaging (RRP) Value Growth 2015-2020 (\$ Millions)
- Figure 61. India Retail Ready Packaging (RRP) Consumption Growth 2015-2020 (KMT)
- Figure 62. India Retail Ready Packaging (RRP) Value Growth 2015-2020 (\$ Millions)
- Figure 63. Australia Retail Ready Packaging (RRP) Consumption Growth 2015-2020 (K MT)
- Figure 64. Australia Retail Ready Packaging (RRP) Value Growth 2015-2020 (\$ Millions)
- Figure 65. Europe Retail Ready Packaging (RRP) Consumption Market Share by Countries in 2019
- Figure 66. Europe Retail Ready Packaging (RRP) Value Market Share by Countries in 2019
- Figure 67. Europe Retail Ready Packaging (RRP) Consumption Market Share by Type in 2019
- Figure 68. Europe Retail Ready Packaging (RRP) Consumption Market Share by Application in 2019
- Figure 69. Germany Retail Ready Packaging (RRP) Consumption Growth 2015-2020 (K MT)



- Figure 70. Germany Retail Ready Packaging (RRP) Value Growth 2015-2020 (\$ Millions)
- Figure 71. France Retail Ready Packaging (RRP) Consumption Growth 2015-2020 (K MT)
- Figure 72. France Retail Ready Packaging (RRP) Value Growth 2015-2020 (\$ Millions)
- Figure 73. UK Retail Ready Packaging (RRP) Consumption Growth 2015-2020 (K MT)
- Figure 74. UK Retail Ready Packaging (RRP) Value Growth 2015-2020 (\$ Millions)
- Figure 75. Italy Retail Ready Packaging (RRP) Consumption Growth 2015-2020 (K MT)
- Figure 76. Italy Retail Ready Packaging (RRP) Value Growth 2015-2020 (\$ Millions)
- Figure 77. Russia Retail Ready Packaging (RRP) Consumption Growth 2015-2020 (K MT)
- Figure 78. Russia Retail Ready Packaging (RRP) Value Growth 2015-2020 (\$ Millions)
- Figure 79. Middle East & Africa Retail Ready Packaging (RRP) Consumption Market Share by Countries in 2019
- Figure 80. Middle East & Africa Retail Ready Packaging (RRP) Value Market Share by Countries in 2019
- Figure 81. Middle East & Africa Retail Ready Packaging (RRP) Consumption Market Share by Type in 2019
- Figure 82. Middle East & Africa Retail Ready Packaging (RRP) Consumption Market Share by Application in 2019
- Figure 83. Egypt Retail Ready Packaging (RRP) Consumption Growth 2015-2020 (K MT)
- Figure 84. Egypt Retail Ready Packaging (RRP) Value Growth 2015-2020 (\$ Millions)
- Figure 85. South Africa Retail Ready Packaging (RRP) Consumption Growth 2015-2020 (K MT)
- Figure 86. South Africa Retail Ready Packaging (RRP) Value Growth 2015-2020 (\$ Millions)
- Figure 87. Israel Retail Ready Packaging (RRP) Consumption Growth 2015-2020 (K MT)
- Figure 88. Israel Retail Ready Packaging (RRP) Value Growth 2015-2020 (\$ Millions)
- Figure 89. Turkey Retail Ready Packaging (RRP) Consumption Growth 2015-2020 (K MT)
- Figure 90. Turkey Retail Ready Packaging (RRP) Value Growth 2015-2020 (\$ Millions)
- Figure 91. GCC Countries Retail Ready Packaging (RRP) Consumption Growth 2015-2020 (K MT)
- Figure 92. GCC Countries Retail Ready Packaging (RRP) Value Growth 2015-2020 (\$ Millions)
- Figure 93. Global Retail Ready Packaging (RRP) Consumption Growth Rate Forecast (2021-2025) (K MT)



- Figure 94. Global Retail Ready Packaging (RRP) Value Growth Rate Forecast (2021-2025) (\$ Millions)
- Figure 95. Americas Retail Ready Packaging (RRP) Consumption 2021-2025 (K MT)
- Figure 96. Americas Retail Ready Packaging (RRP) Value 2021-2025 (\$ Millions)
- Figure 97. APAC Retail Ready Packaging (RRP) Consumption 2021-2025 (K MT)
- Figure 98. APAC Retail Ready Packaging (RRP) Value 2021-2025 (\$ Millions)
- Figure 99. Europe Retail Ready Packaging (RRP) Consumption 2021-2025 (K MT)
- Figure 100. Europe Retail Ready Packaging (RRP) Value 2021-2025 (\$ Millions)
- Figure 101. Middle East & Africa Retail Ready Packaging (RRP) Consumption 2021-2025 (K MT)
- Figure 102. Middle East & Africa Retail Ready Packaging (RRP) Value 2021-2025 (\$ Millions)
- Figure 103. United States Retail Ready Packaging (RRP) Consumption 2021-2025 (K MT)
- Figure 104. United States Retail Ready Packaging (RRP) Value 2021-2025 (\$ Millions)
- Figure 105. Canada Retail Ready Packaging (RRP) Consumption 2021-2025 (K MT)
- Figure 106. Canada Retail Ready Packaging (RRP) Value 2021-2025 (\$ Millions)
- Figure 107. Mexico Retail Ready Packaging (RRP) Consumption 2021-2025 (K MT)
- Figure 108. Mexico Retail Ready Packaging (RRP) Value 2021-2025 (\$ Millions)
- Figure 109. Brazil Retail Ready Packaging (RRP) Consumption 2021-2025 (K MT)
- Figure 110. Brazil Retail Ready Packaging (RRP) Value 2021-2025 (\$ Millions)
- Figure 111. China Retail Ready Packaging (RRP) Consumption 2021-2025 (K MT)
- Figure 112. China Retail Ready Packaging (RRP) Value 2021-2025 (\$ Millions)
- Figure 113. Japan Retail Ready Packaging (RRP) Consumption 2021-2025 (K MT)
- Figure 114. Japan Retail Ready Packaging (RRP) Value 2021-2025 (\$ Millions)
- Figure 115. Korea Retail Ready Packaging (RRP) Consumption 2021-2025 (K MT)
- Figure 116. Korea Retail Ready Packaging (RRP) Value 2021-2025 (\$ Millions)
- Figure 117. Southeast Asia Retail Ready Packaging (RRP) Consumption 2021-2025 (KMT)
- Figure 118. Southeast Asia Retail Ready Packaging (RRP) Value 2021-2025 (\$ Millions)
- Figure 119. India Retail Ready Packaging (RRP) Consumption 2021-2025 (K MT)
- Figure 120. India Retail Ready Packaging (RRP) Value 2021-2025 (\$ Millions)
- Figure 121. Australia Retail Ready Packaging (RRP) Consumption 2021-2025 (K MT)
- Figure 122. Australia Retail Ready Packaging (RRP) Value 2021-2025 (\$ Millions)
- Figure 123. Germany Retail Ready Packaging (RRP) Consumption 2021-2025 (K MT)
- Figure 124. Germany Retail Ready Packaging (RRP) Value 2021-2025 (\$ Millions)
- Figure 125. France Retail Ready Packaging (RRP) Consumption 2021-2025 (K MT)
- Figure 126. France Retail Ready Packaging (RRP) Value 2021-2025 (\$ Millions)



- Figure 127. UK Retail Ready Packaging (RRP) Consumption 2021-2025 (K MT)
- Figure 128. UK Retail Ready Packaging (RRP) Value 2021-2025 (\$ Millions)
- Figure 129. Italy Retail Ready Packaging (RRP) Consumption 2021-2025 (K MT)
- Figure 130. Italy Retail Ready Packaging (RRP) Value 2021-2025 (\$ Millions)
- Figure 131. Russia Retail Ready Packaging (RRP) Consumption 2021-2025 (K MT)
- Figure 132. Russia Retail Ready Packaging (RRP) Value 2021-2025 (\$ Millions)
- Figure 133. Spain Retail Ready Packaging (RRP) Consumption 2021-2025 (K MT)
- Figure 134. Spain Retail Ready Packaging (RRP) Value 2021-2025 (\$ Millions)
- Figure 135. Egypt Retail Ready Packaging (RRP) Consumption 2021-2025 (K MT)
- Figure 136. Egypt Retail Ready Packaging (RRP) Value 2021-2025 (\$ Millions)
- Figure 137. South Africa Retail Ready Packaging (RRP) Consumption 2021-2025 (K MT)
- Figure 138. South Africa Retail Ready Packaging (RRP) Value 2021-2025 (\$ Millions)
- Figure 139. Israel Retail Ready Packaging (RRP) Consumption 2021-2025 (K MT)
- Figure 140. Israel Retail Ready Packaging (RRP) Value 2021-2025 (\$ Millions)
- Figure 141. Turkey Retail Ready Packaging (RRP) Consumption 2021-2025 (K MT)
- Figure 142. Turkey Retail Ready Packaging (RRP) Value 2021-2025 (\$ Millions)
- Figure 143. GCC Countries Retail Ready Packaging (RRP) Consumption 2021-2025 (K MT)
- Figure 144. GCC Countries Retail Ready Packaging (RRP) Value 2021-2025 (\$ Millions)
- Figure 145. Amcor Retail Ready Packaging (RRP) Market Share (2018-2020)
- Figure 146. Linpac Packaging Retail Ready Packaging (RRP) Market Share (2018-2020)
- Figure 147. DS Smith Retail Ready Packaging (RRP) Market Share (2018-2020)
- Figure 148. Smurfit Kappa Group Retail Ready Packaging (RRP) Market Share (2018-2020)
- Figure 149. Caps Cases Retail Ready Packaging (RRP) Market Share (2018-2020)
- Figure 150. Mondi Group Retail Ready Packaging (RRP) Market Share (2018-2020)
- Figure 151. i2i Europe Retail Ready Packaging (RRP) Market Share (2018-2020)
- Figure 152. Creative Corrugated Designs Retail Ready Packaging (RRP) Market Share (2018-2020)
- Figure 153. Industrial Packaging Retail Ready Packaging (RRP) Market Share (2018-2020)
- Figure 154. ETT Verpackungstechnik Retail Ready Packaging (RRP) Market Share (2018-2020)
- Figure 155. Mayr-Melnhof Karton Retail Ready Packaging (RRP) Market Share (2018-2020)
- Figure 156. RFC Container Company Retail Ready Packaging (RRP) Market Share



(2018-2020)

Figure 157. Polymer Logistics Retail Ready Packaging (RRP) Market Share (2018-2020)

Figure 158. Robert Bosch Retail Ready Packaging (RRP) Market Share (2018-2020) Figure 159. Model Management Retail Ready Packaging (RRP) Market Share (2018-2020)



I would like to order

Product name: Global Retail Ready Packaging (RRP) Market Growth 2020-2025

Product link: https://marketpublishers.com/r/G92A0A6172F2EN.html

Price: US\$ 3,660.00 (Single User License / Electronic Delivery)

If you want to order Corporate License or Hard Copy, please, contact our Customer

Service:

info@marketpublishers.com

Payment

First name: Last name:

To pay by Credit Card (Visa, MasterCard, American Express, PayPal), please, click button on product page https://marketpublishers.com/r/G92A0A6172F2EN.html

To pay by Wire Transfer, please, fill in your contact details in the form below:

Email:	
Company:	
Address:	
City:	
Zip code:	
Country:	
Tel:	
Fax:	
Your message:	
	**All fields are required
	Custumer signature

Please, note that by ordering from marketpublishers.com you are agreeing to our Terms & Conditions at https://marketpublishers.com/docs/terms.html

To place an order via fax simply print this form, fill in the information below and fax the completed form to +44 20 7900 3970