

# Global Residential Ready-to-assemble Furniture Market Growth 2024-2030

https://marketpublishers.com/r/G33C0D6F032FEN.html

Date: May 2024

Pages: 139

Price: US\$ 3,660.00 (Single User License)

ID: G33C0D6F032FEN

### **Abstracts**

The report requires updating with new data and is sent in 48 hours after order is placed.

Ready-to-assemble furniture (RTA), also known as knock-down furniture (KD), flat-pack furniture, or kit furniture, is a form of furniture that requires customer assembly.

The global Residential Ready-to-assemble Furniture market size is projected to grow from US\$ million in 2024 to US\$ million in 2030; it is expected to grow at a CAGR of %from 2024 to 2030.

LP Information, Inc. (LPI) 'newest research report, the "Residential Ready-to-assemble Furniture Industry Forecast" looks at past sales and reviews total world Residential Ready-to-assemble Furniture sales in 2023, providing a comprehensive analysis by region and market sector of projected Residential Ready-to-assemble Furniture sales for 2024 through 2030. With Residential Ready-to-assemble Furniture sales broken down by region, market sector and sub-sector, this report provides a detailed analysis in US\$ millions of the world Residential Ready-to-assemble Furniture industry.

This Insight Report provides a comprehensive analysis of the global Residential Ready-to-assemble Furniture landscape and highlights key trends related to product segmentation, company formation, revenue, and market share, latest development, and M&A activity. This report also analyzes the strategies of leading global companies with a focus on Residential Ready-to-assemble Furniture portfolios and capabilities, market entry strategies, market positions, and geographic footprints, to better understand these firms' unique position in an accelerating global Residential Ready-to-assemble Furniture market.



This Insight Report evaluates the key market trends, drivers, and affecting factors shaping the global outlook for Residential Ready-to-assemble Furniture and breaks down the forecast by Type, by Application, geography, and market size to highlight emerging pockets of opportunity. With a transparent methodology based on hundreds of bottom-up qualitative and quantitative market inputs, this study forecast offers a highly nuanced view of the current state and future trajectory in the global Residential Ready-to-assemble Furniture.

United States market for Residential Ready-to-assemble Furniture is estimated to increase from US\$ million in 2023 to US\$ million by 2030, at a CAGR of % from 2024 through 2030.

China market for Residential Ready-to-assemble Furniture is estimated to increase from US\$ million in 2023 to US\$ million by 2030, at a CAGR of % from 2024 through 2030.

Europe market for Residential Ready-to-assemble Furniture is estimated to increase from US\$ million in 2023 to US\$ million by 2030, at a CAGR of % from 2024 through 2030.

Global key Residential Ready-to-assemble Furniture players cover Sauder Woodworking, Dorel Industries, Bush Industries, Whalen Furniture, Homestar North America, etc. In terms of revenue, the global two largest companies occupied for a share nearly

% in 2023.

This report presents a comprehensive overview, market shares, and growth opportunities of Residential Ready-to-assemble Furniture market by product type, application, key manufacturers and key regions and countries.

Segmentation by Type:

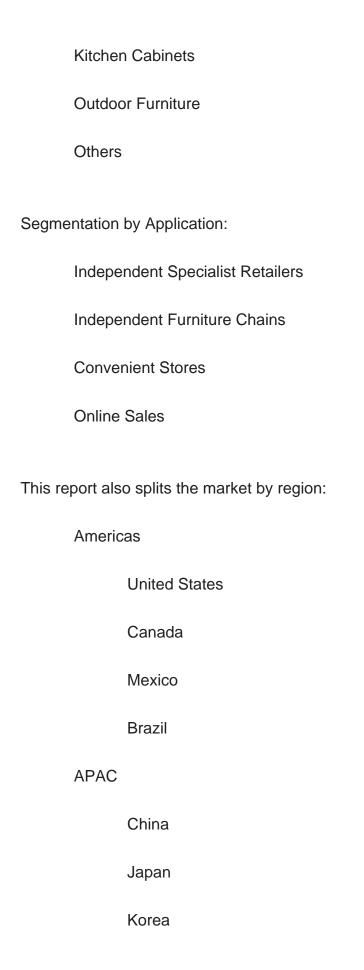
Living Room Furniture

Bookcases


**Tables** 

**Beds** 







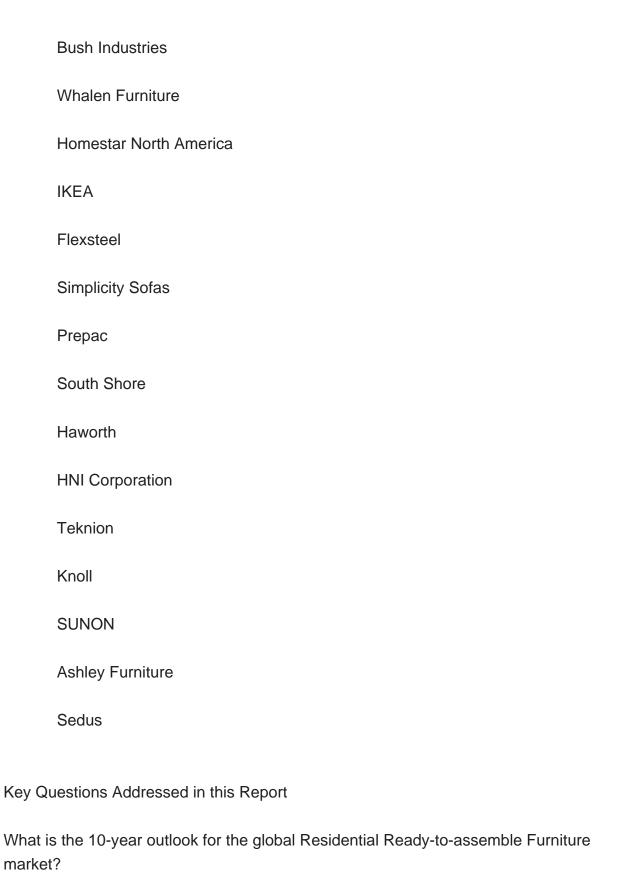


The below companies that are profiled have been selected based on inputs gathered from primary experts and analysing the company's coverage, product portfolio, its market penetration.

Sauder Woodworking

**Dorel Industries** 





What factors are driving Residential Ready-to-assemble Furniture market growth,

globally and by region?



Which technologies are poised for the fastest growth by market and region?

How do Residential Ready-to-assemble Furniture market opportunities vary by end market size?

How does Residential Ready-to-assemble Furniture break out by Type, by Application?



#### **Contents**

#### 1 SCOPE OF THE REPORT

- 1.1 Market Introduction
- 1.2 Years Considered
- 1.3 Research Objectives
- 1.4 Market Research Methodology
- 1.5 Research Process and Data Source
- 1.6 Economic Indicators
- 1.7 Currency Considered
- 1.8 Market Estimation Caveats

#### **2 EXECUTIVE SUMMARY**

- 2.1 World Market Overview
  - 2.1.1 Global Residential Ready-to-assemble Furniture Annual Sales 2019-2030
- 2.1.2 World Current & Future Analysis for Residential Ready-to-assemble Furniture by Geographic Region, 2019, 2023 & 2030
- 2.1.3 World Current & Future Analysis for Residential Ready-to-assemble Furniture by Country/Region, 2019, 2023 & 2030
- 2.2 Residential Ready-to-assemble Furniture Segment by Type
  - 2.2.1 Living Room Furniture
  - 2.2.2 Bookcases
  - 2.2.3 Tables
  - 2.2.4 Beds
  - 2.2.5 Kitchen Cabinets
  - 2.2.6 Outdoor Furniture
  - 2.2.7 Others
- 2.3 Residential Ready-to-assemble Furniture Sales by Type
- 2.3.1 Global Residential Ready-to-assemble Furniture Sales Market Share by Type (2019-2024)
- 2.3.2 Global Residential Ready-to-assemble Furniture Revenue and Market Share by Type (2019-2024)
- 2.3.3 Global Residential Ready-to-assemble Furniture Sale Price by Type (2019-2024)
- 2.4 Residential Ready-to-assemble Furniture Segment by Application
  - 2.4.1 Independent Specialist Retailers
  - 2.4.2 Independent Furniture Chains
  - 2.4.3 Convenient Stores



- 2.4.4 Online Sales
- 2.5 Residential Ready-to-assemble Furniture Sales by Application
- 2.5.1 Global Residential Ready-to-assemble Furniture Sale Market Share by Application (2019-2024)
- 2.5.2 Global Residential Ready-to-assemble Furniture Revenue and Market Share by Application (2019-2024)
- 2.5.3 Global Residential Ready-to-assemble Furniture Sale Price by Application (2019-2024)

#### **3 GLOBAL BY COMPANY**

- 3.1 Global Residential Ready-to-assemble Furniture Breakdown Data by Company
- 3.1.1 Global Residential Ready-to-assemble Furniture Annual Sales by Company (2019-2024)
- 3.1.2 Global Residential Ready-to-assemble Furniture Sales Market Share by Company (2019-2024)
- 3.2 Global Residential Ready-to-assemble Furniture Annual Revenue by Company (2019-2024)
- 3.2.1 Global Residential Ready-to-assemble Furniture Revenue by Company (2019-2024)
- 3.2.2 Global Residential Ready-to-assemble Furniture Revenue Market Share by Company (2019-2024)
- 3.3 Global Residential Ready-to-assemble Furniture Sale Price by Company
- 3.4 Key Manufacturers Residential Ready-to-assemble Furniture Producing Area Distribution, Sales Area, Product Type
- 3.4.1 Key Manufacturers Residential Ready-to-assemble Furniture Product Location Distribution
- 3.4.2 Players Residential Ready-to-assemble Furniture Products Offered
- 3.5 Market Concentration Rate Analysis
  - 3.5.1 Competition Landscape Analysis
  - 3.5.2 Concentration Ratio (CR3, CR5 and CR10) & (2019-2024)
- 3.6 New Products and Potential Entrants
- 3.7 Market M&A Activity & Strategy

# 4 WORLD HISTORIC REVIEW FOR RESIDENTIAL READY-TO-ASSEMBLE FURNITURE BY GEOGRAPHIC REGION

4.1 World Historic Residential Ready-to-assemble Furniture Market Size by Geographic Region (2019-2024)



- 4.1.1 Global Residential Ready-to-assemble Furniture Annual Sales by Geographic Region (2019-2024)
- 4.1.2 Global Residential Ready-to-assemble Furniture Annual Revenue by Geographic Region (2019-2024)
- 4.2 World Historic Residential Ready-to-assemble Furniture Market Size by Country/Region (2019-2024)
- 4.2.1 Global Residential Ready-to-assemble Furniture Annual Sales by Country/Region (2019-2024)
- 4.2.2 Global Residential Ready-to-assemble Furniture Annual Revenue by Country/Region (2019-2024)
- 4.3 Americas Residential Ready-to-assemble Furniture Sales Growth
- 4.4 APAC Residential Ready-to-assemble Furniture Sales Growth
- 4.5 Europe Residential Ready-to-assemble Furniture Sales Growth
- 4.6 Middle East & Africa Residential Ready-to-assemble Furniture Sales Growth

#### **5 AMERICAS**

- 5.1 Americas Residential Ready-to-assemble Furniture Sales by Country
- 5.1.1 Americas Residential Ready-to-assemble Furniture Sales by Country (2019-2024)
- 5.1.2 Americas Residential Ready-to-assemble Furniture Revenue by Country (2019-2024)
- 5.2 Americas Residential Ready-to-assemble Furniture Sales by Type (2019-2024)
- 5.3 Americas Residential Ready-to-assemble Furniture Sales by Application (2019-2024)
- 5.4 United States
- 5.5 Canada
- 5.6 Mexico
- 5.7 Brazil

#### 6 APAC

- 6.1 APAC Residential Ready-to-assemble Furniture Sales by Region
  - 6.1.1 APAC Residential Ready-to-assemble Furniture Sales by Region (2019-2024)
- 6.1.2 APAC Residential Ready-to-assemble Furniture Revenue by Region (2019-2024)
- 6.2 APAC Residential Ready-to-assemble Furniture Sales by Type (2019-2024)
- 6.3 APAC Residential Ready-to-assemble Furniture Sales by Application (2019-2024)
- 6.4 China



- 6.5 Japan
- 6.6 South Korea
- 6.7 Southeast Asia
- 6.8 India
- 6.9 Australia
- 6.10 China Taiwan

#### **7 EUROPE**

- 7.1 Europe Residential Ready-to-assemble Furniture by Country
- 7.1.1 Europe Residential Ready-to-assemble Furniture Sales by Country (2019-2024)
- 7.1.2 Europe Residential Ready-to-assemble Furniture Revenue by Country (2019-2024)
- 7.2 Europe Residential Ready-to-assemble Furniture Sales by Type (2019-2024)
- 7.3 Europe Residential Ready-to-assemble Furniture Sales by Application (2019-2024)
- 7.4 Germany
- 7.5 France
- 7.6 UK
- 7.7 Italy
- 7.8 Russia

#### **8 MIDDLE EAST & AFRICA**

- 8.1 Middle East & Africa Residential Ready-to-assemble Furniture by Country
- 8.1.1 Middle East & Africa Residential Ready-to-assemble Furniture Sales by Country (2019-2024)
- 8.1.2 Middle East & Africa Residential Ready-to-assemble Furniture Revenue by Country (2019-2024)
- 8.2 Middle East & Africa Residential Ready-to-assemble Furniture Sales by Type (2019-2024)
- 8.3 Middle East & Africa Residential Ready-to-assemble Furniture Sales by Application (2019-2024)
- 8.4 Egypt
- 8.5 South Africa
- 8.6 Israel
- 8.7 Turkey
- 8.8 GCC Countries

#### 9 MARKET DRIVERS, CHALLENGES AND TRENDS



- 9.1 Market Drivers & Growth Opportunities
- 9.2 Market Challenges & Risks
- 9.3 Industry Trends

#### 10 MANUFACTURING COST STRUCTURE ANALYSIS

- 10.1 Raw Material and Suppliers
- 10.2 Manufacturing Cost Structure Analysis of Residential Ready-to-assemble Furniture
- 10.3 Manufacturing Process Analysis of Residential Ready-to-assemble Furniture
- 10.4 Industry Chain Structure of Residential Ready-to-assemble Furniture

#### 11 MARKETING, DISTRIBUTORS AND CUSTOMER

- 11.1 Sales Channel
  - 11.1.1 Direct Channels
  - 11.1.2 Indirect Channels
- 11.2 Residential Ready-to-assemble Furniture Distributors
- 11.3 Residential Ready-to-assemble Furniture Customer

# 12 WORLD FORECAST REVIEW FOR RESIDENTIAL READY-TO-ASSEMBLE FURNITURE BY GEOGRAPHIC REGION

- 12.1 Global Residential Ready-to-assemble Furniture Market Size Forecast by Region
- 12.1.1 Global Residential Ready-to-assemble Furniture Forecast by Region (2025-2030)
- 12.1.2 Global Residential Ready-to-assemble Furniture Annual Revenue Forecast by Region (2025-2030)
- 12.2 Americas Forecast by Country (2025-2030)
- 12.3 APAC Forecast by Region (2025-2030)
- 12.4 Europe Forecast by Country (2025-2030)
- 12.5 Middle East & Africa Forecast by Country (2025-2030)
- 12.6 Global Residential Ready-to-assemble Furniture Forecast by Type (2025-2030)
- 12.7 Global Residential Ready-to-assemble Furniture Forecast by Application (2025-2030)

#### 13 KEY PLAYERS ANALYSIS

13.1 Sauder Woodworking



- 13.1.1 Sauder Woodworking Company Information
- 13.1.2 Sauder Woodworking Residential Ready-to-assemble Furniture Product Portfolios and Specifications
- 13.1.3 Sauder Woodworking Residential Ready-to-assemble Furniture Sales, Revenue, Price and Gross Margin (2019-2024)
  - 13.1.4 Sauder Woodworking Main Business Overview
  - 13.1.5 Sauder Woodworking Latest Developments
- 13.2 Dorel Industries
  - 13.2.1 Dorel Industries Company Information
- 13.2.2 Dorel Industries Residential Ready-to-assemble Furniture Product Portfolios and Specifications
- 13.2.3 Dorel Industries Residential Ready-to-assemble Furniture Sales, Revenue, Price and Gross Margin (2019-2024)
  - 13.2.4 Dorel Industries Main Business Overview
  - 13.2.5 Dorel Industries Latest Developments
- 13.3 Bush Industries
  - 13.3.1 Bush Industries Company Information
- 13.3.2 Bush Industries Residential Ready-to-assemble Furniture Product Portfolios and Specifications
- 13.3.3 Bush Industries Residential Ready-to-assemble Furniture Sales, Revenue, Price and Gross Margin (2019-2024)
  - 13.3.4 Bush Industries Main Business Overview
  - 13.3.5 Bush Industries Latest Developments
- 13.4 Whalen Furniture
  - 13.4.1 Whalen Furniture Company Information
- 13.4.2 Whalen Furniture Residential Ready-to-assemble Furniture Product Portfolios and Specifications
- 13.4.3 Whalen Furniture Residential Ready-to-assemble Furniture Sales, Revenue, Price and Gross Margin (2019-2024)
  - 13.4.4 Whalen Furniture Main Business Overview
  - 13.4.5 Whalen Furniture Latest Developments
- 13.5 Homestar North America
  - 13.5.1 Homestar North America Company Information
- 13.5.2 Homestar North America Residential Ready-to-assemble Furniture Product Portfolios and Specifications
- 13.5.3 Homestar North America Residential Ready-to-assemble Furniture Sales, Revenue, Price and Gross Margin (2019-2024)
  - 13.5.4 Homestar North America Main Business Overview
  - 13.5.5 Homestar North America Latest Developments



- 13.6 IKEA
  - 13.6.1 IKEA Company Information
- 13.6.2 IKEA Residential Ready-to-assemble Furniture Product Portfolios and Specifications
- 13.6.3 IKEA Residential Ready-to-assemble Furniture Sales, Revenue, Price and Gross Margin (2019-2024)
  - 13.6.4 IKEA Main Business Overview
  - 13.6.5 IKEA Latest Developments
- 13.7 Flexsteel
  - 13.7.1 Flexsteel Company Information
- 13.7.2 Flexsteel Residential Ready-to-assemble Furniture Product Portfolios and Specifications
- 13.7.3 Flexsteel Residential Ready-to-assemble Furniture Sales, Revenue, Price and Gross Margin (2019-2024)
  - 13.7.4 Flexsteel Main Business Overview
  - 13.7.5 Flexsteel Latest Developments
- 13.8 Simplicity Sofas
  - 13.8.1 Simplicity Sofas Company Information
- 13.8.2 Simplicity Sofas Residential Ready-to-assemble Furniture Product Portfolios and Specifications
- 13.8.3 Simplicity Sofas Residential Ready-to-assemble Furniture Sales, Revenue, Price and Gross Margin (2019-2024)
  - 13.8.4 Simplicity Sofas Main Business Overview
  - 13.8.5 Simplicity Sofas Latest Developments
- 13.9 Prepac
  - 13.9.1 Prepac Company Information
- 13.9.2 Prepac Residential Ready-to-assemble Furniture Product Portfolios and Specifications
- 13.9.3 Prepac Residential Ready-to-assemble Furniture Sales, Revenue, Price and Gross Margin (2019-2024)
  - 13.9.4 Prepac Main Business Overview
  - 13.9.5 Prepac Latest Developments
- 13.10 South Shore
  - 13.10.1 South Shore Company Information
- 13.10.2 South Shore Residential Ready-to-assemble Furniture Product Portfolios and Specifications
- 13.10.3 South Shore Residential Ready-to-assemble Furniture Sales, Revenue, Price and Gross Margin (2019-2024)
  - 13.10.4 South Shore Main Business Overview



- 13.10.5 South Shore Latest Developments
- 13.11 Haworth
  - 13.11.1 Haworth Company Information
- 13.11.2 Haworth Residential Ready-to-assemble Furniture Product Portfolios and Specifications
- 13.11.3 Haworth Residential Ready-to-assemble Furniture Sales, Revenue, Price and Gross Margin (2019-2024)
  - 13.11.4 Haworth Main Business Overview
  - 13.11.5 Haworth Latest Developments
- 13.12 HNI Corporation
- 13.12.1 HNI Corporation Company Information
- 13.12.2 HNI Corporation Residential Ready-to-assemble Furniture Product Portfolios and Specifications
- 13.12.3 HNI Corporation Residential Ready-to-assemble Furniture Sales, Revenue, Price and Gross Margin (2019-2024)
  - 13.12.4 HNI Corporation Main Business Overview
  - 13.12.5 HNI Corporation Latest Developments
- 13.13 Teknion
  - 13.13.1 Teknion Company Information
- 13.13.2 Teknion Residential Ready-to-assemble Furniture Product Portfolios and Specifications
- 13.13.3 Teknion Residential Ready-to-assemble Furniture Sales, Revenue, Price and Gross Margin (2019-2024)
  - 13.13.4 Teknion Main Business Overview
  - 13.13.5 Teknion Latest Developments
- 13.14 Knoll
  - 13.14.1 Knoll Company Information
- 13.14.2 Knoll Residential Ready-to-assemble Furniture Product Portfolios and Specifications
- 13.14.3 Knoll Residential Ready-to-assemble Furniture Sales, Revenue, Price and Gross Margin (2019-2024)
  - 13.14.4 Knoll Main Business Overview
  - 13.14.5 Knoll Latest Developments
- 13.15 SUNON
  - 13.15.1 SUNON Company Information
- 13.15.2 SUNON Residential Ready-to-assemble Furniture Product Portfolios and Specifications
- 13.15.3 SUNON Residential Ready-to-assemble Furniture Sales, Revenue, Price and Gross Margin (2019-2024)



- 13.15.4 SUNON Main Business Overview
- 13.15.5 SUNON Latest Developments
- 13.16 Ashley Furniture
  - 13.16.1 Ashley Furniture Company Information
- 13.16.2 Ashley Furniture Residential Ready-to-assemble Furniture Product Portfolios and Specifications
- 13.16.3 Ashley Furniture Residential Ready-to-assemble Furniture Sales, Revenue, Price and Gross Margin (2019-2024)
  - 13.16.4 Ashley Furniture Main Business Overview
  - 13.16.5 Ashley Furniture Latest Developments
- 13.17 Sedus
  - 13.17.1 Sedus Company Information
- 13.17.2 Sedus Residential Ready-to-assemble Furniture Product Portfolios and Specifications
- 13.17.3 Sedus Residential Ready-to-assemble Furniture Sales, Revenue, Price and Gross Margin (2019-2024)
  - 13.17.4 Sedus Main Business Overview
  - 13.17.5 Sedus Latest Developments

#### 14 RESEARCH FINDINGS AND CONCLUSION



### **List Of Tables**

#### LIST OF TABLES

Table 1. Residential Ready-to-assemble Furniture Annual Sales CAGR by Geographic Region (2019, 2023 & 2030) & (\$ millions)

Table 2. Residential Ready-to-assemble Furniture Annual Sales CAGR by

Country/Region (2019, 2023 & 2030) & (\$ millions)

Table 3. Major Players of Living Room Furniture

Table 4. Major Players of Bookcases

Table 5. Major Players of Tables

Table 6. Major Players of Beds

Table 7. Major Players of Kitchen Cabinets

Table 8. Major Players of Outdoor Furniture

Table 9. Major Players of Others

Table 10. Global Residential Ready-to-assemble Furniture Sales by Type (2019-2024) & (Units)

Table 11. Global Residential Ready-to-assemble Furniture Sales Market Share by Type (2019-2024)

Table 12. Global Residential Ready-to-assemble Furniture Revenue by Type (2019-2024) & (\$ million)

Table 13. Global Residential Ready-to-assemble Furniture Revenue Market Share by Type (2019-2024)

Table 14. Global Residential Ready-to-assemble Furniture Sale Price by Type (2019-2024) & (US\$/Unit)

Table 15. Global Residential Ready-to-assemble Furniture Sale by Application (2019-2024) & (Units)

Table 16. Global Residential Ready-to-assemble Furniture Sale Market Share by Application (2019-2024)

Table 17. Global Residential Ready-to-assemble Furniture Revenue by Application (2019-2024) & (\$ million)

Table 18. Global Residential Ready-to-assemble Furniture Revenue Market Share by Application (2019-2024)

Table 19. Global Residential Ready-to-assemble Furniture Sale Price by Application (2019-2024) & (US\$/Unit)

Table 20. Global Residential Ready-to-assemble Furniture Sales by Company (2019-2024) & (Units)

Table 21. Global Residential Ready-to-assemble Furniture Sales Market Share by Company (2019-2024)



- Table 22. Global Residential Ready-to-assemble Furniture Revenue by Company (2019-2024) & (\$ millions)
- Table 23. Global Residential Ready-to-assemble Furniture Revenue Market Share by Company (2019-2024)
- Table 24. Global Residential Ready-to-assemble Furniture Sale Price by Company (2019-2024) & (US\$/Unit)
- Table 25. Key Manufacturers Residential Ready-to-assemble Furniture Producing Area Distribution and Sales Area
- Table 26. Players Residential Ready-to-assemble Furniture Products Offered
- Table 27. Residential Ready-to-assemble Furniture Concentration Ratio (CR3, CR5 and CR10) & (2019-2024)
- Table 28. New Products and Potential Entrants
- Table 29. Market M&A Activity & Strategy
- Table 30. Global Residential Ready-to-assemble Furniture Sales by Geographic Region (2019-2024) & (Units)
- Table 31. Global Residential Ready-to-assemble Furniture Sales Market Share Geographic Region (2019-2024)
- Table 32. Global Residential Ready-to-assemble Furniture Revenue by Geographic Region (2019-2024) & (\$ millions)
- Table 33. Global Residential Ready-to-assemble Furniture Revenue Market Share by Geographic Region (2019-2024)
- Table 34. Global Residential Ready-to-assemble Furniture Sales by Country/Region (2019-2024) & (Units)
- Table 35. Global Residential Ready-to-assemble Furniture Sales Market Share by Country/Region (2019-2024)
- Table 36. Global Residential Ready-to-assemble Furniture Revenue by Country/Region (2019-2024) & (\$ millions)
- Table 37. Global Residential Ready-to-assemble Furniture Revenue Market Share by Country/Region (2019-2024)
- Table 38. Americas Residential Ready-to-assemble Furniture Sales by Country (2019-2024) & (Units)
- Table 39. Americas Residential Ready-to-assemble Furniture Sales Market Share by Country (2019-2024)
- Table 40. Americas Residential Ready-to-assemble Furniture Revenue by Country (2019-2024) & (\$ millions)
- Table 41. Americas Residential Ready-to-assemble Furniture Sales by Type (2019-2024) & (Units)
- Table 42. Americas Residential Ready-to-assemble Furniture Sales by Application (2019-2024) & (Units)



Table 43. APAC Residential Ready-to-assemble Furniture Sales by Region (2019-2024) & (Units)

Table 44. APAC Residential Ready-to-assemble Furniture Sales Market Share by Region (2019-2024)

Table 45. APAC Residential Ready-to-assemble Furniture Revenue by Region (2019-2024) & (\$ millions)

Table 46. APAC Residential Ready-to-assemble Furniture Sales by Type (2019-2024) & (Units)

Table 47. APAC Residential Ready-to-assemble Furniture Sales by Application (2019-2024) & (Units)

Table 48. Europe Residential Ready-to-assemble Furniture Sales by Country (2019-2024) & (Units)

Table 49. Europe Residential Ready-to-assemble Furniture Revenue by Country (2019-2024) & (\$ millions)

Table 50. Europe Residential Ready-to-assemble Furniture Sales by Type (2019-2024) & (Units)

Table 51. Europe Residential Ready-to-assemble Furniture Sales by Application (2019-2024) & (Units)

Table 52. Middle East & Africa Residential Ready-to-assemble Furniture Sales by Country (2019-2024) & (Units)

Table 53. Middle East & Africa Residential Ready-to-assemble Furniture Revenue Market Share by Country (2019-2024)

Table 54. Middle East & Africa Residential Ready-to-assemble Furniture Sales by Type (2019-2024) & (Units)

Table 55. Middle East & Africa Residential Ready-to-assemble Furniture Sales by Application (2019-2024) & (Units)

Table 56. Key Market Drivers & Growth Opportunities of Residential Ready-to-assemble Furniture

Table 57. Key Market Challenges & Risks of Residential Ready-to-assemble Furniture

Table 58. Key Industry Trends of Residential Ready-to-assemble Furniture

Table 59. Residential Ready-to-assemble Furniture Raw Material

Table 60. Key Suppliers of Raw Materials

Table 61. Residential Ready-to-assemble Furniture Distributors List

Table 62. Residential Ready-to-assemble Furniture Customer List

Table 63. Global Residential Ready-to-assemble Furniture Sales Forecast by Region (2025-2030) & (Units)

Table 64. Global Residential Ready-to-assemble Furniture Revenue Forecast by Region (2025-2030) & (\$ millions)

Table 65. Americas Residential Ready-to-assemble Furniture Sales Forecast by



Country (2025-2030) & (Units)

Table 66. Americas Residential Ready-to-assemble Furniture Annual Revenue Forecast by Country (2025-2030) & (\$ millions)

Table 67. APAC Residential Ready-to-assemble Furniture Sales Forecast by Region (2025-2030) & (Units)

Table 68. APAC Residential Ready-to-assemble Furniture Annual Revenue Forecast by Region (2025-2030) & (\$ millions)

Table 69. Europe Residential Ready-to-assemble Furniture Sales Forecast by Country (2025-2030) & (Units)

Table 70. Europe Residential Ready-to-assemble Furniture Revenue Forecast by Country (2025-2030) & (\$ millions)

Table 71. Middle East & Africa Residential Ready-to-assemble Furniture Sales Forecast by Country (2025-2030) & (Units)

Table 72. Middle East & Africa Residential Ready-to-assemble Furniture Revenue Forecast by Country (2025-2030) & (\$ millions)

Table 73. Global Residential Ready-to-assemble Furniture Sales Forecast by Type (2025-2030) & (Units)

Table 74. Global Residential Ready-to-assemble Furniture Revenue Forecast by Type (2025-2030) & (\$ millions)

Table 75. Global Residential Ready-to-assemble Furniture Sales Forecast by Application (2025-2030) & (Units)

Table 76. Global Residential Ready-to-assemble Furniture Revenue Forecast by Application (2025-2030) & (\$ millions)

Table 77. Sauder Woodworking Basic Information, Residential Ready-to-assemble Furniture Manufacturing Base, Sales Area and Its Competitors

Table 78. Sauder Woodworking Residential Ready-to-assemble Furniture Product Portfolios and Specifications

Table 79. Sauder Woodworking Residential Ready-to-assemble Furniture Sales (Units),

Revenue (\$ Million), Price (US\$/Unit) and Gross Margin (2019-2024)

Table 80. Sauder Woodworking Main Business

Table 81. Sauder Woodworking Latest Developments

Table 82. Dorel Industries Basic Information, Residential Ready-to-assemble Furniture Manufacturing Base, Sales Area and Its Competitors

Table 83. Dorel Industries Residential Ready-to-assemble Furniture Product Portfolios and Specifications

Table 84. Dorel Industries Residential Ready-to-assemble Furniture Sales (Units),

Revenue (\$ Million), Price (US\$/Unit) and Gross Margin (2019-2024)

Table 85. Dorel Industries Main Business

Table 86. Dorel Industries Latest Developments



Table 87. Bush Industries Basic Information, Residential Ready-to-assemble Furniture Manufacturing Base, Sales Area and Its Competitors

Table 88. Bush Industries Residential Ready-to-assemble Furniture Product Portfolios and Specifications

Table 89. Bush Industries Residential Ready-to-assemble Furniture Sales (Units),

Revenue (\$ Million), Price (US\$/Unit) and Gross Margin (2019-2024)

Table 90. Bush Industries Main Business

Table 91. Bush Industries Latest Developments

Table 92. Whalen Furniture Basic Information, Residential Ready-to-assemble Furniture Manufacturing Base, Sales Area and Its Competitors

Table 93. Whalen Furniture Residential Ready-to-assemble Furniture Product Portfolios and Specifications

Table 94. Whalen Furniture Residential Ready-to-assemble Furniture Sales (Units),

Revenue (\$ Million), Price (US\$/Unit) and Gross Margin (2019-2024)

Table 95. Whalen Furniture Main Business

Table 96. Whalen Furniture Latest Developments

Table 97. Homestar North America Basic Information, Residential Ready-to-assemble Furniture Manufacturing Base, Sales Area and Its Competitors

Table 98. Homestar North America Residential Ready-to-assemble Furniture Product Portfolios and Specifications

Table 99. Homestar North America Residential Ready-to-assemble Furniture Sales (Units), Revenue (\$ Million), Price (US\$/Unit) and Gross Margin (2019-2024)

Table 100. Homestar North America Main Business

Table 101. Homestar North America Latest Developments

Table 102. IKEA Basic Information, Residential Ready-to-assemble Furniture Manufacturing Base, Sales Area and Its Competitors

Table 103. IKEA Residential Ready-to-assemble Furniture Product Portfolios and Specifications

Table 104. IKEA Residential Ready-to-assemble Furniture Sales (Units), Revenue (\$ Million), Price (US\$/Unit) and Gross Margin (2019-2024)

Table 105. IKEA Main Business

Table 106. IKEA Latest Developments

Table 107. Flexsteel Basic Information, Residential Ready-to-assemble Furniture Manufacturing Base, Sales Area and Its Competitors

Table 108. Flexsteel Residential Ready-to-assemble Furniture Product Portfolios and Specifications

Table 109. Flexsteel Residential Ready-to-assemble Furniture Sales (Units), Revenue (\$ Million), Price (US\$/Unit) and Gross Margin (2019-2024)

Table 110. Flexsteel Main Business



Table 111. Flexsteel Latest Developments

Table 112. Simplicity Sofas Basic Information, Residential Ready-to-assemble Furniture Manufacturing Base, Sales Area and Its Competitors

Table 113. Simplicity Sofas Residential Ready-to-assemble Furniture Product Portfolios and Specifications

Table 114. Simplicity Sofas Residential Ready-to-assemble Furniture Sales (Units),

Revenue (\$ Million), Price (US\$/Unit) and Gross Margin (2019-2024)

Table 115. Simplicity Sofas Main Business

Table 116. Simplicity Sofas Latest Developments

Table 117. Prepac Basic Information, Residential Ready-to-assemble Furniture Manufacturing Base, Sales Area and Its Competitors

Table 118. Prepac Residential Ready-to-assemble Furniture Product Portfolios and Specifications

Table 119. Prepac Residential Ready-to-assemble Furniture Sales (Units), Revenue (\$ Million), Price (US\$/Unit) and Gross Margin (2019-2024)

Table 120. Prepac Main Business

Table 121. Prepac Latest Developments

Table 122. South Shore Basic Information, Residential Ready-to-assemble Furniture Manufacturing Base, Sales Area and Its Competitors

Table 123. South Shore Residential Ready-to-assemble Furniture Product Portfolios and Specifications

Table 124. South Shore Residential Ready-to-assemble Furniture Sales (Units),

Revenue (\$ Million), Price (US\$/Unit) and Gross Margin (2019-2024)

Table 125. South Shore Main Business

Table 126. South Shore Latest Developments

Table 127. Haworth Basic Information, Residential Ready-to-assemble Furniture Manufacturing Base, Sales Area and Its Competitors

Table 128. Haworth Residential Ready-to-assemble Furniture Product Portfolios and Specifications

Table 129. Haworth Residential Ready-to-assemble Furniture Sales (Units), Revenue (\$ Million), Price (US\$/Unit) and Gross Margin (2019-2024)

Table 130. Haworth Main Business

Table 131. Haworth Latest Developments

Table 132. HNI Corporation Basic Information, Residential Ready-to-assemble Furniture Manufacturing Base, Sales Area and Its Competitors

Table 133. HNI Corporation Residential Ready-to-assemble Furniture Product Portfolios and Specifications

Table 134. HNI Corporation Residential Ready-to-assemble Furniture Sales (Units), Revenue (\$ Million), Price (US\$/Unit) and Gross Margin (2019-2024)



Table 135. HNI Corporation Main Business

Table 136. HNI Corporation Latest Developments

Table 137. Teknion Basic Information, Residential Ready-to-assemble Furniture

Manufacturing Base, Sales Area and Its Competitors

Table 138. Teknion Residential Ready-to-assemble Furniture Product Portfolios and Specifications

Table 139. Teknion Residential Ready-to-assemble Furniture Sales (Units), Revenue (\$ Million), Price (US\$/Unit) and Gross Margin (2019-2024)

Table 140. Teknion Main Business

Table 141. Teknion Latest Developments

Table 142. Knoll Basic Information, Residential Ready-to-assemble Furniture

Manufacturing Base, Sales Area and Its Competitors

Table 143. Knoll Residential Ready-to-assemble Furniture Product Portfolios and Specifications

Table 144. Knoll Residential Ready-to-assemble Furniture Sales (Units), Revenue (\$ Million), Price (US\$/Unit) and Gross Margin (2019-2024)

Table 145. Knoll Main Business

Table 146. Knoll Latest Developments

Table 147. SUNON Basic Information, Residential Ready-to-assemble Furniture Manufacturing Base, Sales Area and Its Competitors

Table 148. SUNON Residential Ready-to-assemble Furniture Product Portfolios and Specifications

Table 149. SUNON Residential Ready-to-assemble Furniture Sales (Units), Revenue (\$ Million), Price (US\$/Unit) and Gross Margin (2019-2024)

Table 150. SUNON Main Business

Table 151. SUNON Latest Developments

Table 152. Ashley Furniture Basic Information, Residential Ready-to-assemble

Furniture Manufacturing Base, Sales Area and Its Competitors

Table 153. Ashley Furniture Residential Ready-to-assemble Furniture Product Portfolios and Specifications

Table 154. Ashley Furniture Residential Ready-to-assemble Furniture Sales (Units),

Revenue (\$ Million), Price (US\$/Unit) and Gross Margin (2019-2024)

Table 155. Ashley Furniture Main Business

Table 156. Ashley Furniture Latest Developments

Table 157. Sedus Basic Information, Residential Ready-to-assemble Furniture

Manufacturing Base, Sales Area and Its Competitors

Table 158. Sedus Residential Ready-to-assemble Furniture Product Portfolios and Specifications

Table 159. Sedus Residential Ready-to-assemble Furniture Sales (Units), Revenue (\$



Million), Price (US\$/Unit) and Gross Margin (2019-2024)

Table 160. Sedus Main Business

Table 161. Sedus Latest Developments



# **List Of Figures**

#### LIST OF FIGURES

- Figure 1. Picture of Residential Ready-to-assemble Furniture
- Figure 2. Residential Ready-to-assemble Furniture Report Years Considered
- Figure 3. Research Objectives
- Figure 4. Research Methodology
- Figure 5. Research Process and Data Source
- Figure 6. Global Residential Ready-to-assemble Furniture Sales Growth Rate 2019-2030 (Units)
- Figure 7. Global Residential Ready-to-assemble Furniture Revenue Growth Rate 2019-2030 (\$ millions)
- Figure 8. Residential Ready-to-assemble Furniture Sales by Geographic Region (2019, 2023 & 2030) & (\$ millions)
- Figure 9. Residential Ready-to-assemble Furniture Sales Market Share by Country/Region (2023)
- Figure 10. Residential Ready-to-assemble Furniture Sales Market Share by Country/Region (2019, 2023 & 2030)
- Figure 11. Product Picture of Living Room Furniture
- Figure 12. Product Picture of Bookcases
- Figure 13. Product Picture of Tables
- Figure 14. Product Picture of Beds
- Figure 15. Product Picture of Kitchen Cabinets
- Figure 16. Product Picture of Outdoor Furniture
- Figure 17. Product Picture of Others
- Figure 18. Global Residential Ready-to-assemble Furniture Sales Market Share by Type in 2023
- Figure 19. Global Residential Ready-to-assemble Furniture Revenue Market Share by Type (2019-2024)
- Figure 20. Residential Ready-to-assemble Furniture Consumed in Independent Specialist Retailers
- Figure 21. Global Residential Ready-to-assemble Furniture Market: Independent Specialist Retailers (2019-2024) & (Units)
- Figure 22. Residential Ready-to-assemble Furniture Consumed in Independent Furniture Chains
- Figure 23. Global Residential Ready-to-assemble Furniture Market: Independent Furniture Chains (2019-2024) & (Units)
- Figure 24. Residential Ready-to-assemble Furniture Consumed in Convenient Stores



- Figure 25. Global Residential Ready-to-assemble Furniture Market: Convenient Stores (2019-2024) & (Units)
- Figure 26. Residential Ready-to-assemble Furniture Consumed in Online Sales
- Figure 27. Global Residential Ready-to-assemble Furniture Market: Online Sales (2019-2024) & (Units)
- Figure 28. Global Residential Ready-to-assemble Furniture Sale Market Share by Application (2023)
- Figure 29. Global Residential Ready-to-assemble Furniture Revenue Market Share by Application in 2023
- Figure 30. Residential Ready-to-assemble Furniture Sales by Company in 2023 (Units)
- Figure 31. Global Residential Ready-to-assemble Furniture Sales Market Share by Company in 2023
- Figure 32. Residential Ready-to-assemble Furniture Revenue by Company in 2023 (\$ millions)
- Figure 33. Global Residential Ready-to-assemble Furniture Revenue Market Share by Company in 2023
- Figure 34. Global Residential Ready-to-assemble Furniture Sales Market Share by Geographic Region (2019-2024)
- Figure 35. Global Residential Ready-to-assemble Furniture Revenue Market Share by Geographic Region in 2023
- Figure 36. Americas Residential Ready-to-assemble Furniture Sales 2019-2024 (Units)
- Figure 37. Americas Residential Ready-to-assemble Furniture Revenue 2019-2024 (\$ millions)
- Figure 38. APAC Residential Ready-to-assemble Furniture Sales 2019-2024 (Units)
- Figure 39. APAC Residential Ready-to-assemble Furniture Revenue 2019-2024 (\$ millions)
- Figure 40. Europe Residential Ready-to-assemble Furniture Sales 2019-2024 (Units)
- Figure 41. Europe Residential Ready-to-assemble Furniture Revenue 2019-2024 (\$ millions)
- Figure 42. Middle East & Africa Residential Ready-to-assemble Furniture Sales 2019-2024 (Units)
- Figure 43. Middle East & Africa Residential Ready-to-assemble Furniture Revenue 2019-2024 (\$ millions)
- Figure 44. Americas Residential Ready-to-assemble Furniture Sales Market Share by Country in 2023
- Figure 45. Americas Residential Ready-to-assemble Furniture Revenue Market Share by Country (2019-2024)
- Figure 46. Americas Residential Ready-to-assemble Furniture Sales Market Share by Type (2019-2024)



Figure 47. Americas Residential Ready-to-assemble Furniture Sales Market Share by Application (2019-2024)

Figure 48. United States Residential Ready-to-assemble Furniture Revenue Growth 2019-2024 (\$ millions)

Figure 49. Canada Residential Ready-to-assemble Furniture Revenue Growth 2019-2024 (\$ millions)

Figure 50. Mexico Residential Ready-to-assemble Furniture Revenue Growth 2019-2024 (\$ millions)

Figure 51. Brazil Residential Ready-to-assemble Furniture Revenue Growth 2019-2024 (\$ millions)

Figure 52. APAC Residential Ready-to-assemble Furniture Sales Market Share by Region in 2023

Figure 53. APAC Residential Ready-to-assemble Furniture Revenue Market Share by Region (2019-2024)

Figure 54. APAC Residential Ready-to-assemble Furniture Sales Market Share by Type (2019-2024)

Figure 55. APAC Residential Ready-to-assemble Furniture Sales Market Share by Application (2019-2024)

Figure 56. China Residential Ready-to-assemble Furniture Revenue Growth 2019-2024 (\$ millions)

Figure 57. Japan Residential Ready-to-assemble Furniture Revenue Growth 2019-2024 (\$ millions)

Figure 58. South Korea Residential Ready-to-assemble Furniture Revenue Growth 2019-2024 (\$ millions)

Figure 59. Southeast Asia Residential Ready-to-assemble Furniture Revenue Growth 2019-2024 (\$ millions)

Figure 60. India Residential Ready-to-assemble Furniture Revenue Growth 2019-2024 (\$ millions)

Figure 61. Australia Residential Ready-to-assemble Furniture Revenue Growth 2019-2024 (\$ millions)

Figure 62. China Taiwan Residential Ready-to-assemble Furniture Revenue Growth 2019-2024 (\$ millions)

Figure 63. Europe Residential Ready-to-assemble Furniture Sales Market Share by Country in 2023

Figure 64. Europe Residential Ready-to-assemble Furniture Revenue Market Share by Country (2019-2024)

Figure 65. Europe Residential Ready-to-assemble Furniture Sales Market Share by Type (2019-2024)

Figure 66. Europe Residential Ready-to-assemble Furniture Sales Market Share by



Application (2019-2024)

Figure 67. Germany Residential Ready-to-assemble Furniture Revenue Growth 2019-2024 (\$ millions)

Figure 68. France Residential Ready-to-assemble Furniture Revenue Growth 2019-2024 (\$ millions)

Figure 69. UK Residential Ready-to-assemble Furniture Revenue Growth 2019-2024 (\$ millions)

Figure 70. Italy Residential Ready-to-assemble Furniture Revenue Growth 2019-2024 (\$ millions)

Figure 71. Russia Residential Ready-to-assemble Furniture Revenue Growth 2019-2024 (\$ millions)

Figure 72. Middle East & Africa Residential Ready-to-assemble Furniture Sales Market Share by Country (2019-2024)

Figure 73. Middle East & Africa Residential Ready-to-assemble Furniture Sales Market Share by Type (2019-2024)

Figure 74. Middle East & Africa Residential Ready-to-assemble Furniture Sales Market Share by Application (2019-2024)

Figure 75. Egypt Residential Ready-to-assemble Furniture Revenue Growth 2019-2024 (\$ millions)

Figure 76. South Africa Residential Ready-to-assemble Furniture Revenue Growth 2019-2024 (\$ millions)

Figure 77. Israel Residential Ready-to-assemble Furniture Revenue Growth 2019-2024 (\$ millions)

Figure 78. Turkey Residential Ready-to-assemble Furniture Revenue Growth 2019-2024 (\$ millions)

Figure 79. GCC Countries Residential Ready-to-assemble Furniture Revenue Growth 2019-2024 (\$ millions)

Figure 80. Manufacturing Cost Structure Analysis of Residential Ready-to-assemble Furniture in 2023

Figure 81. Manufacturing Process Analysis of Residential Ready-to-assemble Furniture

Figure 82. Industry Chain Structure of Residential Ready-to-assemble Furniture

Figure 83. Channels of Distribution

Figure 84. Global Residential Ready-to-assemble Furniture Sales Market Forecast by Region (2025-2030)

Figure 85. Global Residential Ready-to-assemble Furniture Revenue Market Share Forecast by Region (2025-2030)

Figure 86. Global Residential Ready-to-assemble Furniture Sales Market Share Forecast by Type (2025-2030)

Figure 87. Global Residential Ready-to-assemble Furniture Revenue Market Share



Forecast by Type (2025-2030)

Figure 88. Global Residential Ready-to-assemble Furniture Sales Market Share Forecast by Application (2025-2030)

Figure 89. Global Residential Ready-to-assemble Furniture Revenue Market Share Forecast by Application (2025-2030)



#### I would like to order

Product name: Global Residential Ready-to-assemble Furniture Market Growth 2024-2030

Product link: <a href="https://marketpublishers.com/r/G33C0D6F032FEN.html">https://marketpublishers.com/r/G33C0D6F032FEN.html</a>

Price: US\$ 3,660.00 (Single User License / Electronic Delivery)

If you want to order Corporate License or Hard Copy, please, contact our Customer

Service:

info@marketpublishers.com

## **Payment**

To pay by Credit Card (Visa, MasterCard, American Express, PayPal), please, click button on product page <a href="https://marketpublishers.com/r/G33C0D6F032FEN.html">https://marketpublishers.com/r/G33C0D6F032FEN.html</a>

To pay by Wire Transfer, please, fill in your contact details in the form below:

First name:	
Last name:	
Email:	
Company:	
Address:	
City:	
Zip code:	
Country:	
Tel:	
Fax:	
Your message:	
	**All fields are required
	Custumer signature

Please, note that by ordering from marketpublishers.com you are agreeing to our Terms & Conditions at <a href="https://marketpublishers.com/docs/terms.html">https://marketpublishers.com/docs/terms.html</a>

To place an order via fax simply print this form, fill in the information below and fax the completed form to +44 20 7900 3970