

Global Residential Induction Hobs Market Growth 2024-2030

https://marketpublishers.com/r/GE780E1416FFEN.html

Date: March 2024

Pages: 92

Price: US\$ 3,660.00 (Single User License)

ID: GE780E1416FFEN

Abstracts

The report requires updating with new data and is sent in 48 hours after order is placed.

According to our LPI (LP Information) latest study, the global Residential Induction Hobs market size was valued at US\$ 484.1 million in 2023. With growing demand in downstream market, the Residential Induction Hobs is forecast to a readjusted size of US\$ 648.4 million by 2030 with a CAGR of 4.3% during review period.

The research report highlights the growth potential of the global Residential Induction Hobs market. Residential Induction Hobs are expected to show stable growth in the future market. However, product differentiation, reducing costs, and supply chain optimization remain crucial for the widespread adoption of Residential Induction Hobs. Market players need to invest in research and development, forge strategic partnerships, and align their offerings with evolving consumer preferences to capitalize on the immense opportunities presented by the Residential Induction Hobs market.

Induction hobs are also known as induction cooktops. Cooking hobs that operate on electrical induction technology are called induction hobs.

Key Features:

The report on Residential Induction Hobs market reflects various aspects and provide valuable insights into the industry.

Market Size and Growth: The research report provide an overview of the current size and growth of the Residential Induction Hobs market. It may include historical data, market segmentation by Type (e.g., Built-in induction hobs, Free-standing induction



hobs), and regional breakdowns.

Market Drivers and Challenges: The report can identify and analyse the factors driving the growth of the Residential Induction Hobs market, such as government regulations, environmental concerns, technological advancements, and changing consumer preferences. It can also highlight the challenges faced by the industry, including infrastructure limitations, range anxiety, and high upfront costs.

Competitive Landscape: The research report provides analysis of the competitive landscape within the Residential Induction Hobs market. It includes profiles of key players, their market share, strategies, and product offerings. The report can also highlight emerging players and their potential impact on the market.

Technological Developments: The research report can delve into the latest technological developments in the Residential Induction Hobs industry. This include advancements in Residential Induction Hobs technology, Residential Induction Hobs new entrants, Residential Induction Hobs new investment, and other innovations that are shaping the future of Residential Induction Hobs.

Downstream Procumbent Preference: The report can shed light on customer procumbent behaviour and adoption trends in the Residential Induction Hobs market. It includes factors influencing customer ' purchasing decisions, preferences for Residential Induction Hobs product.

Government Policies and Incentives: The research report analyse the impact of government policies and incentives on the Residential Induction Hobs market. This may include an assessment of regulatory frameworks, subsidies, tax incentives, and other measures aimed at promoting Residential Induction Hobs market. The report also evaluates the effectiveness of these policies in driving market growth.

Environmental Impact and Sustainability: The research report assess the environmental impact and sustainability aspects of the Residential Induction Hobs market.

Market Forecasts and Future Outlook: Based on the analysis conducted, the research report provide market forecasts and outlook for the Residential Induction Hobs industry. This includes projections of market size, growth rates, regional trends, and predictions on technological advancements and policy developments.

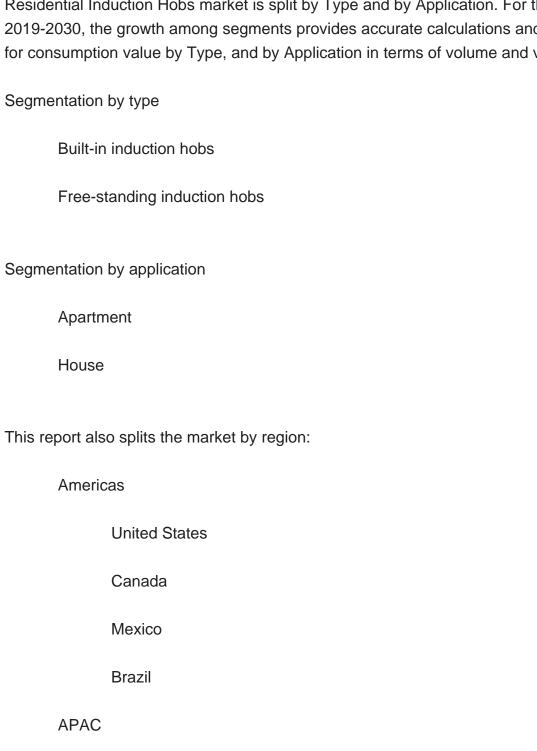
Recommendations and Opportunities: The report conclude with recommendations for



industry stakeholders, policymakers, and investors. It highlights potential opportunities for market players to capitalize on emerging trends, overcome challenges, and contribute to the growth and development of the Residential Induction Hobs market.

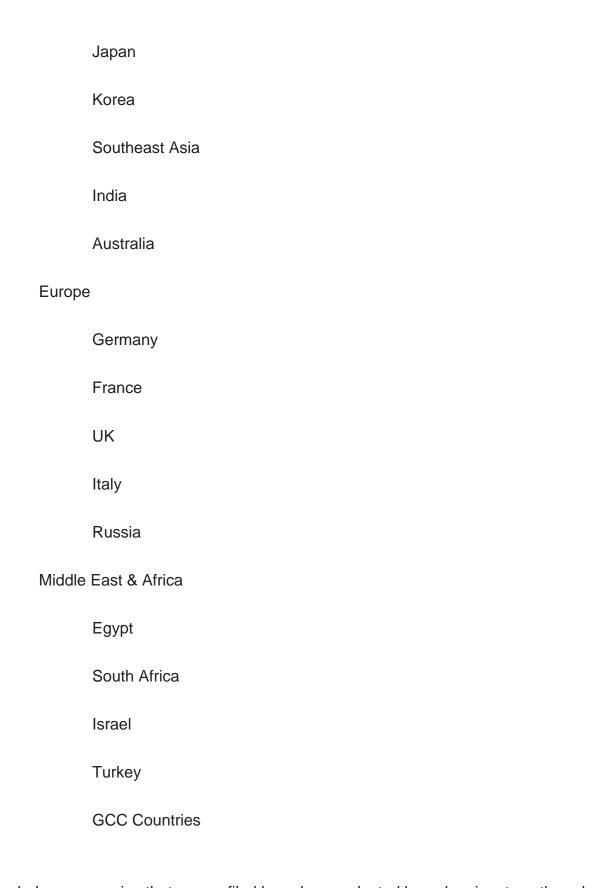
Market Segmentation:

Residential Induction Hobs market is split by Type and by Application. For the period 2019-2030, the growth among segments provides accurate calculations and forecasts for consumption value by Type, and by Application in terms of volume and value.



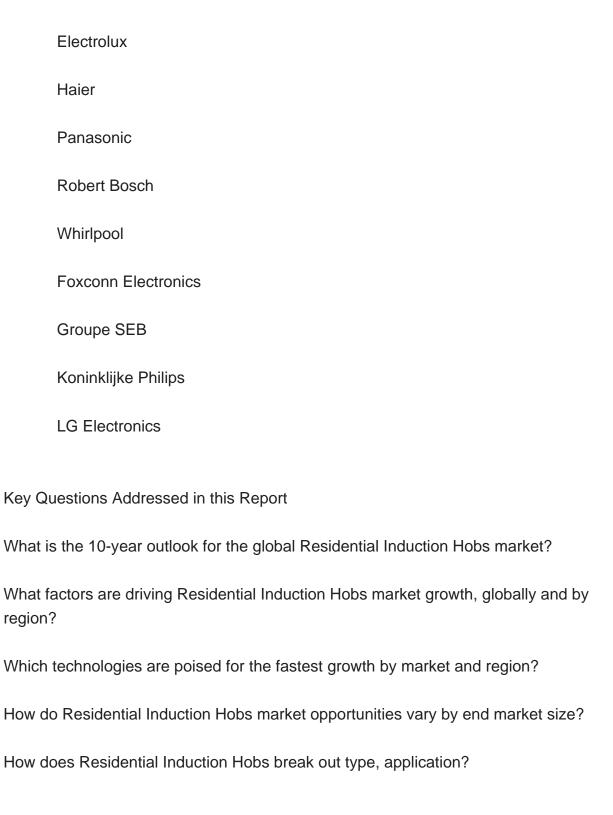
China





The below companies that are profiled have been selected based on inputs gathered from primary experts and analyzing the company's coverage, product portfolio, its market penetration.







Contents

1 SCOPE OF THE REPORT

- 1.1 Market Introduction
- 1.2 Years Considered
- 1.3 Research Objectives
- 1.4 Market Research Methodology
- 1.5 Research Process and Data Source
- 1.6 Economic Indicators
- 1.7 Currency Considered
- 1.8 Market Estimation Caveats

2 EXECUTIVE SUMMARY

- 2.1 World Market Overview
 - 2.1.1 Global Residential Induction Hobs Annual Sales 2019-2030
- 2.1.2 World Current & Future Analysis for Residential Induction Hobs by Geographic Region, 2019, 2023 & 2030
- 2.1.3 World Current & Future Analysis for Residential Induction Hobs by Country/Region, 2019, 2023 & 2030
- 2.2 Residential Induction Hobs Segment by Type
 - 2.2.1 Built-in induction hobs
 - 2.2.2 Free-standing induction hobs
- 2.3 Residential Induction Hobs Sales by Type
 - 2.3.1 Global Residential Induction Hobs Sales Market Share by Type (2019-2024)
- 2.3.2 Global Residential Induction Hobs Revenue and Market Share by Type (2019-2024)
- 2.3.3 Global Residential Induction Hobs Sale Price by Type (2019-2024)
- 2.4 Residential Induction Hobs Segment by Application
 - 2.4.1 Apartment
 - 2.4.2 House
- 2.5 Residential Induction Hobs Sales by Application
 - 2.5.1 Global Residential Induction Hobs Sale Market Share by Application (2019-2024)
- 2.5.2 Global Residential Induction Hobs Revenue and Market Share by Application (2019-2024)
 - 2.5.3 Global Residential Induction Hobs Sale Price by Application (2019-2024)

3 GLOBAL RESIDENTIAL INDUCTION HOBS BY COMPANY



- 3.1 Global Residential Induction Hobs Breakdown Data by Company
- 3.1.1 Global Residential Induction Hobs Annual Sales by Company (2019-2024)
- 3.1.2 Global Residential Induction Hobs Sales Market Share by Company (2019-2024)
- 3.2 Global Residential Induction Hobs Annual Revenue by Company (2019-2024)
 - 3.2.1 Global Residential Induction Hobs Revenue by Company (2019-2024)
- 3.2.2 Global Residential Induction Hobs Revenue Market Share by Company (2019-2024)
- 3.3 Global Residential Induction Hobs Sale Price by Company
- 3.4 Key Manufacturers Residential Induction Hobs Producing Area Distribution, Sales Area, Product Type
 - 3.4.1 Key Manufacturers Residential Induction Hobs Product Location Distribution
 - 3.4.2 Players Residential Induction Hobs Products Offered
- 3.5 Market Concentration Rate Analysis
 - 3.5.1 Competition Landscape Analysis
 - 3.5.2 Concentration Ratio (CR3, CR5 and CR10) & (2019-2024)
- 3.6 New Products and Potential Entrants
- 3.7 Mergers & Acquisitions, Expansion

4 WORLD HISTORIC REVIEW FOR RESIDENTIAL INDUCTION HOBS BY GEOGRAPHIC REGION

- 4.1 World Historic Residential Induction Hobs Market Size by Geographic Region (2019-2024)
- 4.1.1 Global Residential Induction Hobs Annual Sales by Geographic Region (2019-2024)
- 4.1.2 Global Residential Induction Hobs Annual Revenue by Geographic Region (2019-2024)
- 4.2 World Historic Residential Induction Hobs Market Size by Country/Region (2019-2024)
 - 4.2.1 Global Residential Induction Hobs Annual Sales by Country/Region (2019-2024)
- 4.2.2 Global Residential Induction Hobs Annual Revenue by Country/Region (2019-2024)
- 4.3 Americas Residential Induction Hobs Sales Growth
- 4.4 APAC Residential Induction Hobs Sales Growth
- 4.5 Europe Residential Induction Hobs Sales Growth
- 4.6 Middle East & Africa Residential Induction Hobs Sales Growth

5 AMERICAS



- 5.1 Americas Residential Induction Hobs Sales by Country
 - 5.1.1 Americas Residential Induction Hobs Sales by Country (2019-2024)
 - 5.1.2 Americas Residential Induction Hobs Revenue by Country (2019-2024)
- 5.2 Americas Residential Induction Hobs Sales by Type
- 5.3 Americas Residential Induction Hobs Sales by Application
- 5.4 United States
- 5.5 Canada
- 5.6 Mexico
- 5.7 Brazil

6 APAC

- 6.1 APAC Residential Induction Hobs Sales by Region
- 6.1.1 APAC Residential Induction Hobs Sales by Region (2019-2024)
- 6.1.2 APAC Residential Induction Hobs Revenue by Region (2019-2024)
- 6.2 APAC Residential Induction Hobs Sales by Type
- 6.3 APAC Residential Induction Hobs Sales by Application
- 6.4 China
- 6.5 Japan
- 6.6 South Korea
- 6.7 Southeast Asia
- 6.8 India
- 6.9 Australia
- 6.10 China Taiwan

7 EUROPE

- 7.1 Europe Residential Induction Hobs by Country
 - 7.1.1 Europe Residential Induction Hobs Sales by Country (2019-2024)
 - 7.1.2 Europe Residential Induction Hobs Revenue by Country (2019-2024)
- 7.2 Europe Residential Induction Hobs Sales by Type
- 7.3 Europe Residential Induction Hobs Sales by Application
- 7.4 Germany
- 7.5 France
- 7.6 UK
- 7.7 Italy
- 7.8 Russia



8 MIDDLE EAST & AFRICA

- 8.1 Middle East & Africa Residential Induction Hobs by Country
 - 8.1.1 Middle East & Africa Residential Induction Hobs Sales by Country (2019-2024)
- 8.1.2 Middle East & Africa Residential Induction Hobs Revenue by Country (2019-2024)
- 8.2 Middle East & Africa Residential Induction Hobs Sales by Type
- 8.3 Middle East & Africa Residential Induction Hobs Sales by Application
- 8.4 Egypt
- 8.5 South Africa
- 8.6 Israel
- 8.7 Turkey
- 8.8 GCC Countries

9 MARKET DRIVERS, CHALLENGES AND TRENDS

- 9.1 Market Drivers & Growth Opportunities
- 9.2 Market Challenges & Risks
- 9.3 Industry Trends

10 MANUFACTURING COST STRUCTURE ANALYSIS

- 10.1 Raw Material and Suppliers
- 10.2 Manufacturing Cost Structure Analysis of Residential Induction Hobs
- 10.3 Manufacturing Process Analysis of Residential Induction Hobs
- 10.4 Industry Chain Structure of Residential Induction Hobs

11 MARKETING, DISTRIBUTORS AND CUSTOMER

- 11.1 Sales Channel
 - 11.1.1 Direct Channels
 - 11.1.2 Indirect Channels
- 11.2 Residential Induction Hobs Distributors
- 11.3 Residential Induction Hobs Customer

12 WORLD FORECAST REVIEW FOR RESIDENTIAL INDUCTION HOBS BY GEOGRAPHIC REGION

12.1 Global Residential Induction Hobs Market Size Forecast by Region



- 12.1.1 Global Residential Induction Hobs Forecast by Region (2025-2030)
- 12.1.2 Global Residential Induction Hobs Annual Revenue Forecast by Region (2025-2030)
- 12.2 Americas Forecast by Country
- 12.3 APAC Forecast by Region
- 12.4 Europe Forecast by Country
- 12.5 Middle East & Africa Forecast by Country
- 12.6 Global Residential Induction Hobs Forecast by Type
- 12.7 Global Residential Induction Hobs Forecast by Application

13 KEY PLAYERS ANALYSIS

- 13.1 Electrolux
 - 13.1.1 Electrolux Company Information
 - 13.1.2 Electrolux Residential Induction Hobs Product Portfolios and Specifications
- 13.1.3 Electrolux Residential Induction Hobs Sales, Revenue, Price and Gross Margin (2019-2024)
 - 13.1.4 Electrolux Main Business Overview
 - 13.1.5 Electrolux Latest Developments
- 13.2 Haier
 - 13.2.1 Haier Company Information
 - 13.2.2 Haier Residential Induction Hobs Product Portfolios and Specifications
- 13.2.3 Haier Residential Induction Hobs Sales, Revenue, Price and Gross Margin (2019-2024)
- 13.2.4 Haier Main Business Overview
- 13.2.5 Haier Latest Developments
- 13.3 Panasonic
 - 13.3.1 Panasonic Company Information
 - 13.3.2 Panasonic Residential Induction Hobs Product Portfolios and Specifications
- 13.3.3 Panasonic Residential Induction Hobs Sales, Revenue, Price and Gross Margin (2019-2024)
 - 13.3.4 Panasonic Main Business Overview
 - 13.3.5 Panasonic Latest Developments
- 13.4 Robert Bosch
 - 13.4.1 Robert Bosch Company Information
 - 13.4.2 Robert Bosch Residential Induction Hobs Product Portfolios and Specifications
- 13.4.3 Robert Bosch Residential Induction Hobs Sales, Revenue, Price and Gross Margin (2019-2024)
- 13.4.4 Robert Bosch Main Business Overview



- 13.4.5 Robert Bosch Latest Developments
- 13.5 Whirlpool
 - 13.5.1 Whirlpool Company Information
 - 13.5.2 Whirlpool Residential Induction Hobs Product Portfolios and Specifications
- 13.5.3 Whirlpool Residential Induction Hobs Sales, Revenue, Price and Gross Margin (2019-2024)
 - 13.5.4 Whirlpool Main Business Overview
 - 13.5.5 Whirlpool Latest Developments
- 13.6 Foxconn Electronics
- 13.6.1 Foxconn Electronics Company Information
- 13.6.2 Foxconn Electronics Residential Induction Hobs Product Portfolios and Specifications
- 13.6.3 Foxconn Electronics Residential Induction Hobs Sales, Revenue, Price and Gross Margin (2019-2024)
 - 13.6.4 Foxconn Electronics Main Business Overview
 - 13.6.5 Foxconn Electronics Latest Developments
- 13.7 Groupe SEB
 - 13.7.1 Groupe SEB Company Information
 - 13.7.2 Groupe SEB Residential Induction Hobs Product Portfolios and Specifications
- 13.7.3 Groupe SEB Residential Induction Hobs Sales, Revenue, Price and Gross Margin (2019-2024)
 - 13.7.4 Groupe SEB Main Business Overview
 - 13.7.5 Groupe SEB Latest Developments
- 13.8 Koninklijke Philips
 - 13.8.1 Koninklijke Philips Company Information
- 13.8.2 Koninklijke Philips Residential Induction Hobs Product Portfolios and Specifications
- 13.8.3 Koninklijke Philips Residential Induction Hobs Sales, Revenue, Price and Gross Margin (2019-2024)
 - 13.8.4 Koninklijke Philips Main Business Overview
 - 13.8.5 Koninklijke Philips Latest Developments
- 13.9 LG Electronics
 - 13.9.1 LG Electronics Company Information
 - 13.9.2 LG Electronics Residential Induction Hobs Product Portfolios and Specifications
- 13.9.3 LG Electronics Residential Induction Hobs Sales, Revenue, Price and Gross
- Margin (2019-2024)
 - 13.9.4 LG Electronics Main Business Overview
 - 13.9.5 LG Electronics Latest Developments



14 RESEARCH FINDINGS AND CONCLUSION



List Of Tables

LIST OF TABLES

- Table 1. Residential Induction Hobs Annual Sales CAGR by Geographic Region (2019, 2023 & 2030) & (\$ millions)
- Table 2. Residential Induction Hobs Annual Sales CAGR by Country/Region (2019, 2023 & 2030) & (\$ millions)
- Table 3. Major Players of Built-in induction hobs
- Table 4. Major Players of Free-standing induction hobs
- Table 5. Global Residential Induction Hobs Sales by Type (2019-2024) & (K Units)
- Table 6. Global Residential Induction Hobs Sales Market Share by Type (2019-2024)
- Table 7. Global Residential Induction Hobs Revenue by Type (2019-2024) & (\$ million)
- Table 8. Global Residential Induction Hobs Revenue Market Share by Type (2019-2024)
- Table 9. Global Residential Induction Hobs Sale Price by Type (2019-2024) & (USD/Unit)
- Table 10. Global Residential Induction Hobs Sales by Application (2019-2024) & (K Units)
- Table 11. Global Residential Induction Hobs Sales Market Share by Application (2019-2024)
- Table 12. Global Residential Induction Hobs Revenue by Application (2019-2024)
- Table 13. Global Residential Induction Hobs Revenue Market Share by Application (2019-2024)
- Table 14. Global Residential Induction Hobs Sale Price by Application (2019-2024) & (USD/Unit)
- Table 15. Global Residential Induction Hobs Sales by Company (2019-2024) & (K Units)
- Table 16. Global Residential Induction Hobs Sales Market Share by Company (2019-2024)
- Table 17. Global Residential Induction Hobs Revenue by Company (2019-2024) (\$ Millions)
- Table 18. Global Residential Induction Hobs Revenue Market Share by Company (2019-2024)
- Table 19. Global Residential Induction Hobs Sale Price by Company (2019-2024) & (USD/Unit)
- Table 20. Key Manufacturers Residential Induction Hobs Producing Area Distribution and Sales Area
- Table 21. Players Residential Induction Hobs Products Offered



- Table 22. Residential Induction Hobs Concentration Ratio (CR3, CR5 and CR10) & (2019-2024)
- Table 23. New Products and Potential Entrants
- Table 24. Mergers & Acquisitions, Expansion
- Table 25. Global Residential Induction Hobs Sales by Geographic Region (2019-2024) & (K Units)
- Table 26. Global Residential Induction Hobs Sales Market Share Geographic Region (2019-2024)
- Table 27. Global Residential Induction Hobs Revenue by Geographic Region (2019-2024) & (\$ millions)
- Table 28. Global Residential Induction Hobs Revenue Market Share by Geographic Region (2019-2024)
- Table 29. Global Residential Induction Hobs Sales by Country/Region (2019-2024) & (K Units)
- Table 30. Global Residential Induction Hobs Sales Market Share by Country/Region (2019-2024)
- Table 31. Global Residential Induction Hobs Revenue by Country/Region (2019-2024) & (\$ millions)
- Table 32. Global Residential Induction Hobs Revenue Market Share by Country/Region (2019-2024)
- Table 33. Americas Residential Induction Hobs Sales by Country (2019-2024) & (K Units)
- Table 34. Americas Residential Induction Hobs Sales Market Share by Country (2019-2024)
- Table 35. Americas Residential Induction Hobs Revenue by Country (2019-2024) & (\$ Millions)
- Table 36. Americas Residential Induction Hobs Revenue Market Share by Country (2019-2024)
- Table 37. Americas Residential Induction Hobs Sales by Type (2019-2024) & (K Units)
- Table 38. Americas Residential Induction Hobs Sales by Application (2019-2024) & (K Units)
- Table 39. APAC Residential Induction Hobs Sales by Region (2019-2024) & (K Units)
- Table 40. APAC Residential Induction Hobs Sales Market Share by Region (2019-2024)
- Table 41. APAC Residential Induction Hobs Revenue by Region (2019-2024) & (\$ Millions)
- Table 42. APAC Residential Induction Hobs Revenue Market Share by Region (2019-2024)
- Table 43. APAC Residential Induction Hobs Sales by Type (2019-2024) & (K Units)
- Table 44. APAC Residential Induction Hobs Sales by Application (2019-2024) & (K



Units)

Table 45. Europe Residential Induction Hobs Sales by Country (2019-2024) & (K Units)

Table 46. Europe Residential Induction Hobs Sales Market Share by Country (2019-2024)

Table 47. Europe Residential Induction Hobs Revenue by Country (2019-2024) & (\$ Millions)

Table 48. Europe Residential Induction Hobs Revenue Market Share by Country (2019-2024)

Table 49. Europe Residential Induction Hobs Sales by Type (2019-2024) & (K Units)

Table 50. Europe Residential Induction Hobs Sales by Application (2019-2024) & (K Units)

Table 51. Middle East & Africa Residential Induction Hobs Sales by Country (2019-2024) & (K Units)

Table 52. Middle East & Africa Residential Induction Hobs Sales Market Share by Country (2019-2024)

Table 53. Middle East & Africa Residential Induction Hobs Revenue by Country (2019-2024) & (\$ Millions)

Table 54. Middle East & Africa Residential Induction Hobs Revenue Market Share by Country (2019-2024)

Table 55. Middle East & Africa Residential Induction Hobs Sales by Type (2019-2024) & (K Units)

Table 56. Middle East & Africa Residential Induction Hobs Sales by Application (2019-2024) & (K Units)

Table 57. Key Market Drivers & Growth Opportunities of Residential Induction Hobs

Table 58. Key Market Challenges & Risks of Residential Induction Hobs

Table 59. Key Industry Trends of Residential Induction Hobs

Table 60. Residential Induction Hobs Raw Material

Table 61. Key Suppliers of Raw Materials

Table 62. Residential Induction Hobs Distributors List

Table 63. Residential Induction Hobs Customer List

Table 64. Global Residential Induction Hobs Sales Forecast by Region (2025-2030) & (K Units)

Table 65. Global Residential Induction Hobs Revenue Forecast by Region (2025-2030) & (\$ millions)

Table 66. Americas Residential Induction Hobs Sales Forecast by Country (2025-2030) & (K Units)

Table 67. Americas Residential Induction Hobs Revenue Forecast by Country (2025-2030) & (\$ millions)

Table 68. APAC Residential Induction Hobs Sales Forecast by Region (2025-2030) &



(K Units)

Table 69. APAC Residential Induction Hobs Revenue Forecast by Region (2025-2030) & (\$ millions)

Table 70. Europe Residential Induction Hobs Sales Forecast by Country (2025-2030) & (K Units)

Table 71. Europe Residential Induction Hobs Revenue Forecast by Country (2025-2030) & (\$ millions)

Table 72. Middle East & Africa Residential Induction Hobs Sales Forecast by Country (2025-2030) & (K Units)

Table 73. Middle East & Africa Residential Induction Hobs Revenue Forecast by Country (2025-2030) & (\$ millions)

Table 74. Global Residential Induction Hobs Sales Forecast by Type (2025-2030) & (K Units)

Table 75. Global Residential Induction Hobs Revenue Forecast by Type (2025-2030) & (\$ Millions)

Table 76. Global Residential Induction Hobs Sales Forecast by Application (2025-2030) & (K Units)

Table 77. Global Residential Induction Hobs Revenue Forecast by Application (2025-2030) & (\$ Millions)

Table 78. Electrolux Basic Information, Residential Induction Hobs Manufacturing Base, Sales Area and Its Competitors

Table 79. Electrolux Residential Induction Hobs Product Portfolios and Specifications

Table 80. Electrolux Residential Induction Hobs Sales (K Units), Revenue (\$ Million),

Price (USD/Unit) and Gross Margin (2019-2024)

Table 81. Electrolux Main Business

Table 82. Electrolux Latest Developments

Table 83. Haier Basic Information, Residential Induction Hobs Manufacturing Base,

Sales Area and Its Competitors

Table 84. Haier Residential Induction Hobs Product Portfolios and Specifications

Table 85. Haier Residential Induction Hobs Sales (K Units), Revenue (\$ Million), Price (USD/Unit) and Gross Margin (2019-2024)

Table 86. Haier Main Business

Table 87. Haier Latest Developments

Table 88. Panasonic Basic Information, Residential Induction Hobs Manufacturing Base, Sales Area and Its Competitors

Table 89. Panasonic Residential Induction Hobs Product Portfolios and Specifications

Table 90. Panasonic Residential Induction Hobs Sales (K Units), Revenue (\$ Million),

Price (USD/Unit) and Gross Margin (2019-2024)

Table 91. Panasonic Main Business



Table 92. Panasonic Latest Developments

Table 93. Robert Bosch Basic Information, Residential Induction Hobs Manufacturing

Base, Sales Area and Its Competitors

Table 94. Robert Bosch Residential Induction Hobs Product Portfolios and

Specifications

Table 95. Robert Bosch Residential Induction Hobs Sales (K Units), Revenue (\$

Million), Price (USD/Unit) and Gross Margin (2019-2024)

Table 96. Robert Bosch Main Business

Table 97. Robert Bosch Latest Developments

Table 98. Whirlpool Basic Information, Residential Induction Hobs Manufacturing Base,

Sales Area and Its Competitors

Table 99. Whirlpool Residential Induction Hobs Product Portfolios and Specifications

Table 100. Whirlpool Residential Induction Hobs Sales (K Units), Revenue (\$ Million),

Price (USD/Unit) and Gross Margin (2019-2024)

Table 101. Whirlpool Main Business

Table 102. Whirlpool Latest Developments

Table 103. Foxconn Electronics Basic Information, Residential Induction Hobs

Manufacturing Base, Sales Area and Its Competitors

Table 104. Foxconn Electronics Residential Induction Hobs Product Portfolios and

Specifications

Table 105. Foxconn Electronics Residential Induction Hobs Sales (K Units), Revenue (\$

Million), Price (USD/Unit) and Gross Margin (2019-2024)

Table 106. Foxconn Electronics Main Business

Table 107. Foxconn Electronics Latest Developments

Table 108. Groupe SEB Basic Information, Residential Induction Hobs Manufacturing

Base, Sales Area and Its Competitors

Table 109. Groupe SEB Residential Induction Hobs Product Portfolios and

Specifications

Table 110. Groupe SEB Residential Induction Hobs Sales (K Units), Revenue (\$

Million), Price (USD/Unit) and Gross Margin (2019-2024)

Table 111. Groupe SEB Main Business

Table 112. Groupe SEB Latest Developments

Table 113. Koninklijke Philips Basic Information, Residential Induction Hobs

Manufacturing Base, Sales Area and Its Competitors

Table 114. Koninklijke Philips Residential Induction Hobs Product Portfolios and

Specifications

Table 115. Koninklijke Philips Residential Induction Hobs Sales (K Units), Revenue (\$

Million), Price (USD/Unit) and Gross Margin (2019-2024)

Table 116. Koninklijke Philips Main Business



Table 117. Koninklijke Philips Latest Developments

Table 118. LG Electronics Basic Information, Residential Induction Hobs Manufacturing Base, Sales Area and Its Competitors

Table 119. LG Electronics Residential Induction Hobs Product Portfolios and Specifications

Table 120. LG Electronics Residential Induction Hobs Sales (K Units), Revenue (\$ Million), Price (USD/Unit) and Gross Margin (2019-2024)

Table 121. LG Electronics Main Business

Table 122. LG Electronics Latest Developments



List Of Figures

LIST OF FIGURES

- Figure 1. Picture of Residential Induction Hobs
- Figure 2. Residential Induction Hobs Report Years Considered
- Figure 3. Research Objectives
- Figure 4. Research Methodology
- Figure 5. Research Process and Data Source
- Figure 6. Global Residential Induction Hobs Sales Growth Rate 2019-2030 (K Units)
- Figure 7. Global Residential Induction Hobs Revenue Growth Rate 2019-2030 (\$ Millions)
- Figure 8. Residential Induction Hobs Sales by Region (2019, 2023 & 2030) & (\$ Millions)
- Figure 9. Product Picture of Built-in induction hobs
- Figure 10. Product Picture of Free-standing induction hobs
- Figure 11. Global Residential Induction Hobs Sales Market Share by Type in 2023
- Figure 12. Global Residential Induction Hobs Revenue Market Share by Type (2019-2024)
- Figure 13. Residential Induction Hobs Consumed in Apartment
- Figure 14. Global Residential Induction Hobs Market: Apartment (2019-2024) & (K Units)
- Figure 15. Residential Induction Hobs Consumed in House
- Figure 16. Global Residential Induction Hobs Market: House (2019-2024) & (K Units)
- Figure 17. Global Residential Induction Hobs Sales Market Share by Application (2023)
- Figure 18. Global Residential Induction Hobs Revenue Market Share by Application in 2023
- Figure 19. Residential Induction Hobs Sales Market by Company in 2023 (K Units)
- Figure 20. Global Residential Induction Hobs Sales Market Share by Company in 2023
- Figure 21. Residential Induction Hobs Revenue Market by Company in 2023 (\$ Million)
- Figure 22. Global Residential Induction Hobs Revenue Market Share by Company in 2023
- Figure 23. Global Residential Induction Hobs Sales Market Share by Geographic Region (2019-2024)
- Figure 24. Global Residential Induction Hobs Revenue Market Share by Geographic Region in 2023
- Figure 25. Americas Residential Induction Hobs Sales 2019-2024 (K Units)
- Figure 26. Americas Residential Induction Hobs Revenue 2019-2024 (\$ Millions)
- Figure 27. APAC Residential Induction Hobs Sales 2019-2024 (K Units)



- Figure 28. APAC Residential Induction Hobs Revenue 2019-2024 (\$ Millions)
- Figure 29. Europe Residential Induction Hobs Sales 2019-2024 (K Units)
- Figure 30. Europe Residential Induction Hobs Revenue 2019-2024 (\$ Millions)
- Figure 31. Middle East & Africa Residential Induction Hobs Sales 2019-2024 (K Units)
- Figure 32. Middle East & Africa Residential Induction Hobs Revenue 2019-2024 (\$ Millions)
- Figure 33. Americas Residential Induction Hobs Sales Market Share by Country in 2023
- Figure 34. Americas Residential Induction Hobs Revenue Market Share by Country in 2023
- Figure 35. Americas Residential Induction Hobs Sales Market Share by Type (2019-2024)
- Figure 36. Americas Residential Induction Hobs Sales Market Share by Application (2019-2024)
- Figure 37. United States Residential Induction Hobs Revenue Growth 2019-2024 (\$ Millions)
- Figure 38. Canada Residential Induction Hobs Revenue Growth 2019-2024 (\$ Millions)
- Figure 39. Mexico Residential Induction Hobs Revenue Growth 2019-2024 (\$ Millions)
- Figure 40. Brazil Residential Induction Hobs Revenue Growth 2019-2024 (\$ Millions)
- Figure 41. APAC Residential Induction Hobs Sales Market Share by Region in 2023
- Figure 42. APAC Residential Induction Hobs Revenue Market Share by Regions in 2023
- Figure 43. APAC Residential Induction Hobs Sales Market Share by Type (2019-2024)
- Figure 44. APAC Residential Induction Hobs Sales Market Share by Application (2019-2024)
- Figure 45. China Residential Induction Hobs Revenue Growth 2019-2024 (\$ Millions)
- Figure 46. Japan Residential Induction Hobs Revenue Growth 2019-2024 (\$ Millions)
- Figure 47. South Korea Residential Induction Hobs Revenue Growth 2019-2024 (\$ Millions)
- Figure 48. Southeast Asia Residential Induction Hobs Revenue Growth 2019-2024 (\$ Millions)
- Figure 49. India Residential Induction Hobs Revenue Growth 2019-2024 (\$ Millions)
- Figure 50. Australia Residential Induction Hobs Revenue Growth 2019-2024 (\$ Millions)
- Figure 51. China Taiwan Residential Induction Hobs Revenue Growth 2019-2024 (\$ Millions)
- Figure 52. Europe Residential Induction Hobs Sales Market Share by Country in 2023
- Figure 53. Europe Residential Induction Hobs Revenue Market Share by Country in 2023
- Figure 54. Europe Residential Induction Hobs Sales Market Share by Type (2019-2024)
- Figure 55. Europe Residential Induction Hobs Sales Market Share by Application



(2019-2024)

Figure 56. Germany Residential Induction Hobs Revenue Growth 2019-2024 (\$ Millions)

Figure 57. France Residential Induction Hobs Revenue Growth 2019-2024 (\$ Millions)

Figure 58. UK Residential Induction Hobs Revenue Growth 2019-2024 (\$ Millions)

Figure 59. Italy Residential Induction Hobs Revenue Growth 2019-2024 (\$ Millions)

Figure 60. Russia Residential Induction Hobs Revenue Growth 2019-2024 (\$ Millions)

Figure 61. Middle East & Africa Residential Induction Hobs Sales Market Share by Country in 2023

Figure 62. Middle East & Africa Residential Induction Hobs Revenue Market Share by Country in 2023

Figure 63. Middle East & Africa Residential Induction Hobs Sales Market Share by Type (2019-2024)

Figure 64. Middle East & Africa Residential Induction Hobs Sales Market Share by Application (2019-2024)

Figure 65. Egypt Residential Induction Hobs Revenue Growth 2019-2024 (\$ Millions)

Figure 66. South Africa Residential Induction Hobs Revenue Growth 2019-2024 (\$ Millions)

Figure 67. Israel Residential Induction Hobs Revenue Growth 2019-2024 (\$ Millions)

Figure 68. Turkey Residential Induction Hobs Revenue Growth 2019-2024 (\$ Millions)

Figure 69. GCC Country Residential Induction Hobs Revenue Growth 2019-2024 (\$ Millions)

Figure 70. Manufacturing Cost Structure Analysis of Residential Induction Hobs in 2023

Figure 71. Manufacturing Process Analysis of Residential Induction Hobs

Figure 72. Industry Chain Structure of Residential Induction Hobs

Figure 73. Channels of Distribution

Figure 74. Global Residential Induction Hobs Sales Market Forecast by Region (2025-2030)

Figure 75. Global Residential Induction Hobs Revenue Market Share Forecast by Region (2025-2030)

Figure 76. Global Residential Induction Hobs Sales Market Share Forecast by Type (2025-2030)

Figure 77. Global Residential Induction Hobs Revenue Market Share Forecast by Type (2025-2030)

Figure 78. Global Residential Induction Hobs Sales Market Share Forecast by Application (2025-2030)

Figure 79. Global Residential Induction Hobs Revenue Market Share Forecast by Application (2025-2030)



I would like to order

Product name: Global Residential Induction Hobs Market Growth 2024-2030

Product link: https://marketpublishers.com/r/GE780E1416FFEN.html

Price: US\$ 3,660.00 (Single User License / Electronic Delivery)

If you want to order Corporate License or Hard Copy, please, contact our Customer

Service:

info@marketpublishers.com

Payment

To pay by Credit Card (Visa, MasterCard, American Express, PayPal), please, click button on product page https://marketpublishers.com/r/GE780E1416FFEN.html

To pay by Wire Transfer, please, fill in your contact details in the form below:

| First name: | | |
|---------------|---------------------------|--|
| Last name: | | |
| Email: | | |
| Company: | | |
| Address: | | |
| City: | | |
| Zip code: | | |
| Country: | | |
| Tel: | | |
| Fax: | | |
| Your message: | | |
| | | |
| | | |
| | | |
| | **All fields are required | |
| | Custumer signature | |
| | | |
| | | |

Please, note that by ordering from marketpublishers.com you are agreeing to our Terms & Conditions at https://marketpublishers.com/docs/terms.html

To place an order via fax simply print this form, fill in the information below and fax the completed form to +44 20 7900 3970