

Global Rescue Pump Market Growth 2024-2030

https://marketpublishers.com/r/GC1BE3B4E255EN.html

Date: June 2024

Pages: 142

Price: US\$ 3,660.00 (Single User License)

ID: GC1BE3B4E255EN

Abstracts

The report requires updating with new data and is sent in 48 hours after order is placed.

According to our LPI (LP Information) latest study, the global Rescue Pump market size was valued at US\$ 838.4 million in 2023. With growing demand in downstream market, the Rescue Pump is forecast to a readjusted size of US\$ 1130 million by 2030 with a CAGR of 4.4% during review period.

The research report highlights the growth potential of the global Rescue Pump market. Rescue Pump are expected to show stable growth in the future market. However, product differentiation, reducing costs, and supply chain optimization remain crucial for the widespread adoption of Rescue Pump. Market players need to invest in research and development, forge strategic partnerships, and align their offerings with evolving consumer preferences to capitalize on the immense opportunities presented by the Rescue Pump market.

Key Features:

The report on Rescue Pump market reflects various aspects and provide valuable insights into the industry.

Market Size and Growth: The research report provide an overview of the current size and growth of the Rescue Pump market. It may include historical data, market segmentation by Type (e.g., Light Rescue Pump, Medium Rescue Pump), and regional breakdowns.

Market Drivers and Challenges: The report can identify and analyse the factors driving the growth of the Rescue Pump market, such as government regulations, environmental concerns, technological advancements, and changing consumer preferences. It can



also highlight the challenges faced by the industry, including infrastructure limitations, range anxiety, and high upfront costs.

Competitive Landscape: The research report provides analysis of the competitive landscape within the Rescue Pump market. It includes profiles of key players, their market share, strategies, and product offerings. The report can also highlight emerging players and their potential impact on the market.

Technological Developments: The research report can delve into the latest technological developments in the Rescue Pump industry. This include advancements in Rescue Pump technology, Rescue Pump new entrants, Rescue Pump new investment, and other innovations that are shaping the future of Rescue Pump.

Downstream Procumbent Preference: The report can shed light on customer procumbent behaviour and adoption trends in the Rescue Pump market. It includes factors influencing customer ' purchasing decisions, preferences for Rescue Pump product.

Government Policies and Incentives: The research report analyse the impact of government policies and incentives on the Rescue Pump market. This may include an assessment of regulatory frameworks, subsidies, tax incentives, and other measures aimed at promoting Rescue Pump market. The report also evaluates the effectiveness of these policies in driving market growth.

Environmental Impact and Sustainability: The research report assess the environmental impact and sustainability aspects of the Rescue Pump market.

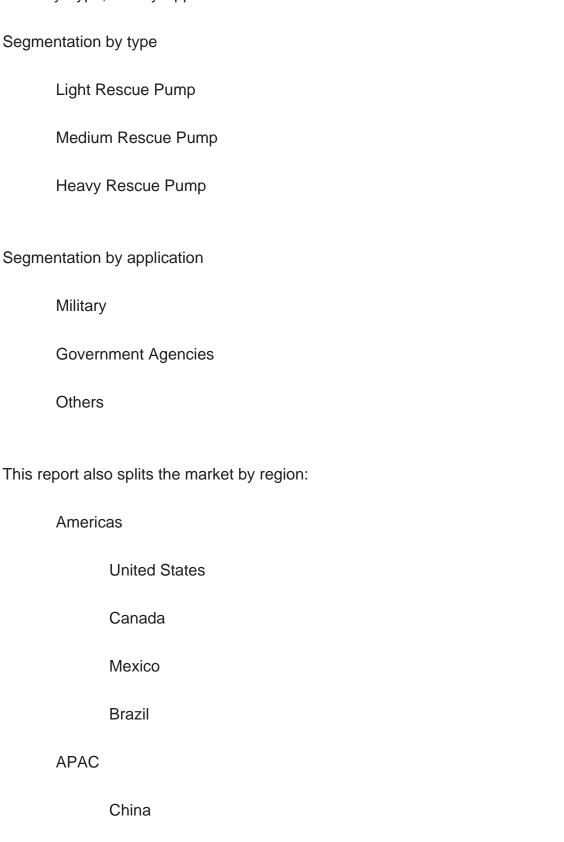
Market Forecasts and Future Outlook: Based on the analysis conducted, the research report provide market forecasts and outlook for the Rescue Pump industry. This includes projections of market size, growth rates, regional trends, and predictions on technological advancements and policy developments.

Recommendations and Opportunities: The report conclude with recommendations for industry stakeholders, policymakers, and investors. It highlights potential opportunities for market players to capitalize on emerging trends, overcome challenges, and contribute to the growth and development of the Rescue Pump market.

Market Segmentation:

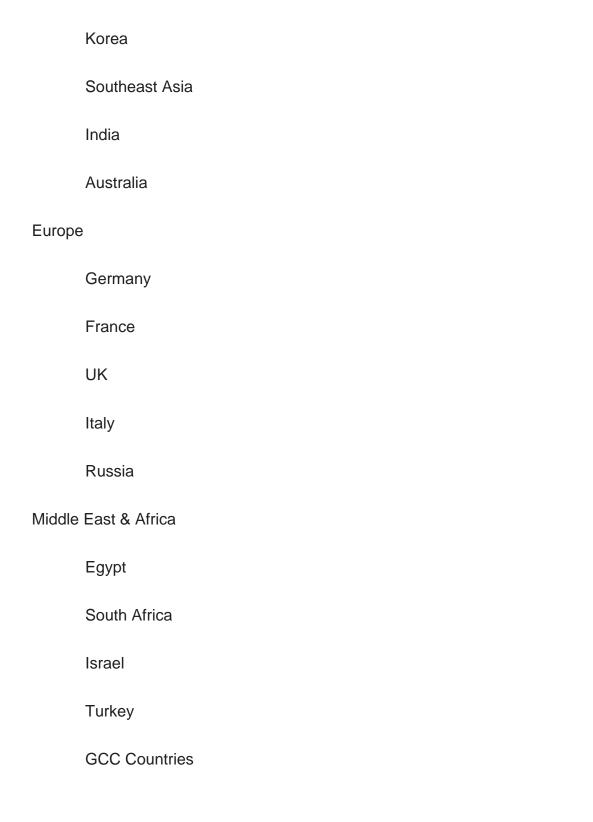


Rescue Pump market is split by Type and by Application. For the period 2019-2030, the growth among segments provides accurate calculations and forecasts for consumption value by Type, and by Application in terms of volume and value.



Japan

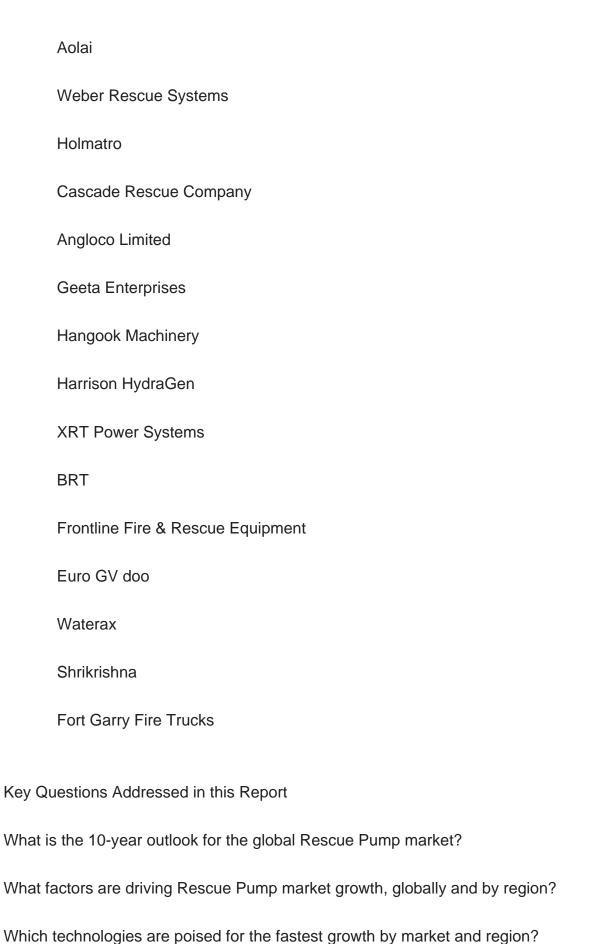




The below companies that are profiled have been selected based on inputs gathered from primary experts and analyzing the company's coverage, product portfolio, its market penetration.

IDEX Fire & Safety







How do Rescue Pump market opportunities vary by end market size?

How does Rescue Pump break out type, application?



Contents

1 SCOPE OF THE REPORT

- 1.1 Market Introduction
- 1.2 Years Considered
- 1.3 Research Objectives
- 1.4 Market Research Methodology
- 1.5 Research Process and Data Source
- 1.6 Economic Indicators
- 1.7 Currency Considered
- 1.8 Market Estimation Caveats

2 EXECUTIVE SUMMARY

- 2.1 World Market Overview
 - 2.1.1 Global Rescue Pump Annual Sales 2019-2030
- 2.1.2 World Current & Future Analysis for Rescue Pump by Geographic Region, 2019, 2023 & 2030
- 2.1.3 World Current & Future Analysis for Rescue Pump by Country/Region, 2019, 2023 & 2030
- 2.2 Rescue Pump Segment by Type
 - 2.2.1 Light Rescue Pump
 - 2.2.2 Medium Rescue Pump
 - 2.2.3 Heavy Rescue Pump
- 2.3 Rescue Pump Sales by Type
 - 2.3.1 Global Rescue Pump Sales Market Share by Type (2019-2024)
 - 2.3.2 Global Rescue Pump Revenue and Market Share by Type (2019-2024)
 - 2.3.3 Global Rescue Pump Sale Price by Type (2019-2024)
- 2.4 Rescue Pump Segment by Application
 - 2.4.1 Military
 - 2.4.2 Government Agencies
 - 2.4.3 Others
- 2.5 Rescue Pump Sales by Application
 - 2.5.1 Global Rescue Pump Sale Market Share by Application (2019-2024)
 - 2.5.2 Global Rescue Pump Revenue and Market Share by Application (2019-2024)
 - 2.5.3 Global Rescue Pump Sale Price by Application (2019-2024)

3 GLOBAL RESCUE PUMP BY COMPANY



- 3.1 Global Rescue Pump Breakdown Data by Company
 - 3.1.1 Global Rescue Pump Annual Sales by Company (2019-2024)
 - 3.1.2 Global Rescue Pump Sales Market Share by Company (2019-2024)
- 3.2 Global Rescue Pump Annual Revenue by Company (2019-2024)
 - 3.2.1 Global Rescue Pump Revenue by Company (2019-2024)
 - 3.2.2 Global Rescue Pump Revenue Market Share by Company (2019-2024)
- 3.3 Global Rescue Pump Sale Price by Company
- 3.4 Key Manufacturers Rescue Pump Producing Area Distribution, Sales Area, Product Type
 - 3.4.1 Key Manufacturers Rescue Pump Product Location Distribution
 - 3.4.2 Players Rescue Pump Products Offered
- 3.5 Market Concentration Rate Analysis
 - 3.5.1 Competition Landscape Analysis
 - 3.5.2 Concentration Ratio (CR3, CR5 and CR10) & (2019-2024)
- 3.6 New Products and Potential Entrants
- 3.7 Mergers & Acquisitions, Expansion

4 WORLD HISTORIC REVIEW FOR RESCUE PUMP BY GEOGRAPHIC REGION

- 4.1 World Historic Rescue Pump Market Size by Geographic Region (2019-2024)
 - 4.1.1 Global Rescue Pump Annual Sales by Geographic Region (2019-2024)
 - 4.1.2 Global Rescue Pump Annual Revenue by Geographic Region (2019-2024)
- 4.2 World Historic Rescue Pump Market Size by Country/Region (2019-2024)
 - 4.2.1 Global Rescue Pump Annual Sales by Country/Region (2019-2024)
- 4.2.2 Global Rescue Pump Annual Revenue by Country/Region (2019-2024)
- 4.3 Americas Rescue Pump Sales Growth
- 4.4 APAC Rescue Pump Sales Growth
- 4.5 Europe Rescue Pump Sales Growth
- 4.6 Middle East & Africa Rescue Pump Sales Growth

5 AMERICAS

- 5.1 Americas Rescue Pump Sales by Country
 - 5.1.1 Americas Rescue Pump Sales by Country (2019-2024)
 - 5.1.2 Americas Rescue Pump Revenue by Country (2019-2024)
- 5.2 Americas Rescue Pump Sales by Type
- 5.3 Americas Rescue Pump Sales by Application
- 5.4 United States



- 5.5 Canada
- 5.6 Mexico
- 5.7 Brazil

6 APAC

- 6.1 APAC Rescue Pump Sales by Region
 - 6.1.1 APAC Rescue Pump Sales by Region (2019-2024)
 - 6.1.2 APAC Rescue Pump Revenue by Region (2019-2024)
- 6.2 APAC Rescue Pump Sales by Type
- 6.3 APAC Rescue Pump Sales by Application
- 6.4 China
- 6.5 Japan
- 6.6 South Korea
- 6.7 Southeast Asia
- 6.8 India
- 6.9 Australia
- 6.10 China Taiwan

7 EUROPE

- 7.1 Europe Rescue Pump by Country
 - 7.1.1 Europe Rescue Pump Sales by Country (2019-2024)
 - 7.1.2 Europe Rescue Pump Revenue by Country (2019-2024)
- 7.2 Europe Rescue Pump Sales by Type
- 7.3 Europe Rescue Pump Sales by Application
- 7.4 Germany
- 7.5 France
- 7.6 UK
- 7.7 Italy
- 7.8 Russia

8 MIDDLE EAST & AFRICA

- 8.1 Middle East & Africa Rescue Pump by Country
 - 8.1.1 Middle East & Africa Rescue Pump Sales by Country (2019-2024)
 - 8.1.2 Middle East & Africa Rescue Pump Revenue by Country (2019-2024)
- 8.2 Middle East & Africa Rescue Pump Sales by Type
- 8.3 Middle East & Africa Rescue Pump Sales by Application



- 8.4 Egypt
- 8.5 South Africa
- 8.6 Israel
- 8.7 Turkey
- 8.8 GCC Countries

9 MARKET DRIVERS, CHALLENGES AND TRENDS

- 9.1 Market Drivers & Growth Opportunities
- 9.2 Market Challenges & Risks
- 9.3 Industry Trends

10 MANUFACTURING COST STRUCTURE ANALYSIS

- 10.1 Raw Material and Suppliers
- 10.2 Manufacturing Cost Structure Analysis of Rescue Pump
- 10.3 Manufacturing Process Analysis of Rescue Pump
- 10.4 Industry Chain Structure of Rescue Pump

11 MARKETING, DISTRIBUTORS AND CUSTOMER

- 11.1 Sales Channel
 - 11.1.1 Direct Channels
 - 11.1.2 Indirect Channels
- 11.2 Rescue Pump Distributors
- 11.3 Rescue Pump Customer

12 WORLD FORECAST REVIEW FOR RESCUE PUMP BY GEOGRAPHIC REGION

- 12.1 Global Rescue Pump Market Size Forecast by Region
 - 12.1.1 Global Rescue Pump Forecast by Region (2025-2030)
- 12.1.2 Global Rescue Pump Annual Revenue Forecast by Region (2025-2030)
- 12.2 Americas Forecast by Country
- 12.3 APAC Forecast by Region
- 12.4 Europe Forecast by Country
- 12.5 Middle East & Africa Forecast by Country
- 12.6 Global Rescue Pump Forecast by Type
- 12.7 Global Rescue Pump Forecast by Application



13 KEY PLAYERS ANALYSIS

- 13.1 IDEX Fire & Safety
 - 13.1.1 IDEX Fire & Safety Company Information
- 13.1.2 IDEX Fire & Safety Rescue Pump Product Portfolios and Specifications
- 13.1.3 IDEX Fire & Safety Rescue Pump Sales, Revenue, Price and Gross Margin (2019-2024)
 - 13.1.4 IDEX Fire & Safety Main Business Overview
 - 13.1.5 IDEX Fire & Safety Latest Developments
- 13.2 Aolai
 - 13.2.1 Aolai Company Information
- 13.2.2 Aolai Rescue Pump Product Portfolios and Specifications
- 13.2.3 Aolai Rescue Pump Sales, Revenue, Price and Gross Margin (2019-2024)
- 13.2.4 Aolai Main Business Overview
- 13.2.5 Aolai Latest Developments
- 13.3 Weber Rescue Systems
 - 13.3.1 Weber Rescue Systems Company Information
 - 13.3.2 Weber Rescue Systems Rescue Pump Product Portfolios and Specifications
- 13.3.3 Weber Rescue Systems Rescue Pump Sales, Revenue, Price and Gross Margin (2019-2024)
 - 13.3.4 Weber Rescue Systems Main Business Overview
 - 13.3.5 Weber Rescue Systems Latest Developments
- 13.4 Holmatro
 - 13.4.1 Holmatro Company Information
 - 13.4.2 Holmatro Rescue Pump Product Portfolios and Specifications
 - 13.4.3 Holmatro Rescue Pump Sales, Revenue, Price and Gross Margin (2019-2024)
 - 13.4.4 Holmatro Main Business Overview
 - 13.4.5 Holmatro Latest Developments
- 13.5 Cascade Rescue Company
 - 13.5.1 Cascade Rescue Company Company Information
 - 13.5.2 Cascade Rescue Company Rescue Pump Product Portfolios and Specifications
- 13.5.3 Cascade Rescue Company Rescue Pump Sales, Revenue, Price and Gross Margin (2019-2024)
 - 13.5.4 Cascade Rescue Company Main Business Overview
 - 13.5.5 Cascade Rescue Company Latest Developments
- 13.6 Angloco Limited
 - 13.6.1 Angloco Limited Company Information
 - 13.6.2 Angloco Limited Rescue Pump Product Portfolios and Specifications
 - 13.6.3 Angloco Limited Rescue Pump Sales, Revenue, Price and Gross Margin



(2019-2024)

- 13.6.4 Angloco Limited Main Business Overview
- 13.6.5 Angloco Limited Latest Developments
- 13.7 Geeta Enterprises
 - 13.7.1 Geeta Enterprises Company Information
 - 13.7.2 Geeta Enterprises Rescue Pump Product Portfolios and Specifications
- 13.7.3 Geeta Enterprises Rescue Pump Sales, Revenue, Price and Gross Margin (2019-2024)
 - 13.7.4 Geeta Enterprises Main Business Overview
 - 13.7.5 Geeta Enterprises Latest Developments
- 13.8 Hangook Machinery
- 13.8.1 Hangook Machinery Company Information
- 13.8.2 Hangook Machinery Rescue Pump Product Portfolios and Specifications
- 13.8.3 Hangook Machinery Rescue Pump Sales, Revenue, Price and Gross Margin (2019-2024)
 - 13.8.4 Hangook Machinery Main Business Overview
 - 13.8.5 Hangook Machinery Latest Developments
- 13.9 Harrison HydraGen
 - 13.9.1 Harrison HydraGen Company Information
 - 13.9.2 Harrison HydraGen Rescue Pump Product Portfolios and Specifications
- 13.9.3 Harrison HydraGen Rescue Pump Sales, Revenue, Price and Gross Margin (2019-2024)
 - 13.9.4 Harrison HydraGen Main Business Overview
 - 13.9.5 Harrison HydraGen Latest Developments
- 13.10 XRT Power Systems
 - 13.10.1 XRT Power Systems Company Information
 - 13.10.2 XRT Power Systems Rescue Pump Product Portfolios and Specifications
- 13.10.3 XRT Power Systems Rescue Pump Sales, Revenue, Price and Gross Margin (2019-2024)
 - 13.10.4 XRT Power Systems Main Business Overview
 - 13.10.5 XRT Power Systems Latest Developments
- 13.11 BRT
 - 13.11.1 BRT Company Information
 - 13.11.2 BRT Rescue Pump Product Portfolios and Specifications
 - 13.11.3 BRT Rescue Pump Sales, Revenue, Price and Gross Margin (2019-2024)
 - 13.11.4 BRT Main Business Overview
- 13.11.5 BRT Latest Developments
- 13.12 Frontline Fire & Rescue Equipment
- 13.12.1 Frontline Fire & Rescue Equipment Company Information



- 13.12.2 Frontline Fire & Rescue Equipment Rescue Pump Product Portfolios and Specifications
- 13.12.3 Frontline Fire & Rescue Equipment Rescue Pump Sales, Revenue, Price and Gross Margin (2019-2024)
 - 13.12.4 Frontline Fire & Rescue Equipment Main Business Overview
 - 13.12.5 Frontline Fire & Rescue Equipment Latest Developments
- 13.13 Euro GV doo
 - 13.13.1 Euro GV doo Company Information
 - 13.13.2 Euro GV doo Rescue Pump Product Portfolios and Specifications
- 13.13.3 Euro GV doo Rescue Pump Sales, Revenue, Price and Gross Margin (2019-2024)
 - 13.13.4 Euro GV doo Main Business Overview
- 13.13.5 Euro GV doo Latest Developments
- 13.14 Waterax
 - 13.14.1 Waterax Company Information
 - 13.14.2 Waterax Rescue Pump Product Portfolios and Specifications
 - 13.14.3 Waterax Rescue Pump Sales, Revenue, Price and Gross Margin (2019-2024)
 - 13.14.4 Waterax Main Business Overview
 - 13.14.5 Waterax Latest Developments
- 13.15 Shrikrishna
 - 13.15.1 Shrikrishna Company Information
 - 13.15.2 Shrikrishna Rescue Pump Product Portfolios and Specifications
- 13.15.3 Shrikrishna Rescue Pump Sales, Revenue, Price and Gross Margin (2019-2024)
 - 13.15.4 Shrikrishna Main Business Overview
 - 13.15.5 Shrikrishna Latest Developments
- 13.16 Fort Garry Fire Trucks
- 13.16.1 Fort Garry Fire Trucks Company Information
- 13.16.2 Fort Garry Fire Trucks Rescue Pump Product Portfolios and Specifications
- 13.16.3 Fort Garry Fire Trucks Rescue Pump Sales, Revenue, Price and Gross Margin (2019-2024)
 - 13.16.4 Fort Garry Fire Trucks Main Business Overview
 - 13.16.5 Fort Garry Fire Trucks Latest Developments

14 RESEARCH FINDINGS AND CONCLUSION



List Of Tables

LIST OF TABLES

- Table 1. Rescue Pump Annual Sales CAGR by Geographic Region (2019, 2023 &
- 2030) & (\$ millions)
- Table 2. Rescue Pump Annual Sales CAGR by Country/Region (2019, 2023 & 2030) & (\$ millions)
- Table 3. Major Players of Light Rescue Pump
- Table 4. Major Players of Medium Rescue Pump
- Table 5. Major Players of Heavy Rescue Pump
- Table 6. Global Rescue Pump Sales by Type (2019-2024) & (K Units)
- Table 7. Global Rescue Pump Sales Market Share by Type (2019-2024)
- Table 8. Global Rescue Pump Revenue by Type (2019-2024) & (\$ million)
- Table 9. Global Rescue Pump Revenue Market Share by Type (2019-2024)
- Table 10. Global Rescue Pump Sale Price by Type (2019-2024) & (US\$/Unit)
- Table 11. Global Rescue Pump Sales by Application (2019-2024) & (K Units)
- Table 12. Global Rescue Pump Sales Market Share by Application (2019-2024)
- Table 13. Global Rescue Pump Revenue by Application (2019-2024)
- Table 14. Global Rescue Pump Revenue Market Share by Application (2019-2024)
- Table 15. Global Rescue Pump Sale Price by Application (2019-2024) & (US\$/Unit)
- Table 16. Global Rescue Pump Sales by Company (2019-2024) & (K Units)
- Table 17. Global Rescue Pump Sales Market Share by Company (2019-2024)
- Table 18. Global Rescue Pump Revenue by Company (2019-2024) (\$ Millions)
- Table 19. Global Rescue Pump Revenue Market Share by Company (2019-2024)
- Table 20. Global Rescue Pump Sale Price by Company (2019-2024) & (US\$/Unit)
- Table 21. Key Manufacturers Rescue Pump Producing Area Distribution and Sales Area
- Table 22. Players Rescue Pump Products Offered
- Table 23. Rescue Pump Concentration Ratio (CR3, CR5 and CR10) & (2019-2024)
- Table 24. New Products and Potential Entrants
- Table 25. Mergers & Acquisitions, Expansion
- Table 26. Global Rescue Pump Sales by Geographic Region (2019-2024) & (K Units)
- Table 27. Global Rescue Pump Sales Market Share Geographic Region (2019-2024)
- Table 28. Global Rescue Pump Revenue by Geographic Region (2019-2024) & (\$ millions)
- Table 29. Global Rescue Pump Revenue Market Share by Geographic Region (2019-2024)
- Table 30. Global Rescue Pump Sales by Country/Region (2019-2024) & (K Units)
- Table 31. Global Rescue Pump Sales Market Share by Country/Region (2019-2024)



- Table 32. Global Rescue Pump Revenue by Country/Region (2019-2024) & (\$ millions)
- Table 33. Global Rescue Pump Revenue Market Share by Country/Region (2019-2024)
- Table 34. Americas Rescue Pump Sales by Country (2019-2024) & (K Units)
- Table 35. Americas Rescue Pump Sales Market Share by Country (2019-2024)
- Table 36. Americas Rescue Pump Revenue by Country (2019-2024) & (\$ Millions)
- Table 37. Americas Rescue Pump Revenue Market Share by Country (2019-2024)
- Table 38. Americas Rescue Pump Sales by Type (2019-2024) & (K Units)
- Table 39. Americas Rescue Pump Sales by Application (2019-2024) & (K Units)
- Table 40. APAC Rescue Pump Sales by Region (2019-2024) & (K Units)
- Table 41. APAC Rescue Pump Sales Market Share by Region (2019-2024)
- Table 42. APAC Rescue Pump Revenue by Region (2019-2024) & (\$ Millions)
- Table 43. APAC Rescue Pump Revenue Market Share by Region (2019-2024)
- Table 44. APAC Rescue Pump Sales by Type (2019-2024) & (K Units)
- Table 45. APAC Rescue Pump Sales by Application (2019-2024) & (K Units)
- Table 46. Europe Rescue Pump Sales by Country (2019-2024) & (K Units)
- Table 47. Europe Rescue Pump Sales Market Share by Country (2019-2024)
- Table 48. Europe Rescue Pump Revenue by Country (2019-2024) & (\$ Millions)
- Table 49. Europe Rescue Pump Revenue Market Share by Country (2019-2024)
- Table 50. Europe Rescue Pump Sales by Type (2019-2024) & (K Units)
- Table 51. Europe Rescue Pump Sales by Application (2019-2024) & (K Units)
- Table 52. Middle East & Africa Rescue Pump Sales by Country (2019-2024) & (K Units)
- Table 53. Middle East & Africa Rescue Pump Sales Market Share by Country (2019-2024)
- Table 54. Middle East & Africa Rescue Pump Revenue by Country (2019-2024) & (\$ Millions)
- Table 55. Middle East & Africa Rescue Pump Revenue Market Share by Country (2019-2024)
- Table 56. Middle East & Africa Rescue Pump Sales by Type (2019-2024) & (K Units)
- Table 57. Middle East & Africa Rescue Pump Sales by Application (2019-2024) & (K Units)
- Table 58. Key Market Drivers & Growth Opportunities of Rescue Pump
- Table 59. Key Market Challenges & Risks of Rescue Pump
- Table 60. Key Industry Trends of Rescue Pump
- Table 61. Rescue Pump Raw Material
- Table 62. Key Suppliers of Raw Materials
- Table 63. Rescue Pump Distributors List
- Table 64. Rescue Pump Customer List
- Table 65. Global Rescue Pump Sales Forecast by Region (2025-2030) & (K Units)
- Table 66. Global Rescue Pump Revenue Forecast by Region (2025-2030) & (\$ millions)



- Table 67. Americas Rescue Pump Sales Forecast by Country (2025-2030) & (K Units)
- Table 68. Americas Rescue Pump Revenue Forecast by Country (2025-2030) & (\$ millions)
- Table 69. APAC Rescue Pump Sales Forecast by Region (2025-2030) & (K Units)
- Table 70. APAC Rescue Pump Revenue Forecast by Region (2025-2030) & (\$ millions)
- Table 71. Europe Rescue Pump Sales Forecast by Country (2025-2030) & (K Units)
- Table 72. Europe Rescue Pump Revenue Forecast by Country (2025-2030) & (\$ millions)
- Table 73. Middle East & Africa Rescue Pump Sales Forecast by Country (2025-2030) & (K Units)
- Table 74. Middle East & Africa Rescue Pump Revenue Forecast by Country (2025-2030) & (\$ millions)
- Table 75. Global Rescue Pump Sales Forecast by Type (2025-2030) & (K Units)
- Table 76. Global Rescue Pump Revenue Forecast by Type (2025-2030) & (\$ Millions)
- Table 77. Global Rescue Pump Sales Forecast by Application (2025-2030) & (K Units)
- Table 78. Global Rescue Pump Revenue Forecast by Application (2025-2030) & (\$ Millions)
- Table 79. IDEX Fire & Safety Basic Information, Rescue Pump Manufacturing Base, Sales Area and Its Competitors
- Table 80. IDEX Fire & Safety Rescue Pump Product Portfolios and Specifications
- Table 81. IDEX Fire & Safety Rescue Pump Sales (K Units), Revenue (\$ Million), Price (US\$/Unit) and Gross Margin (2019-2024)
- Table 82. IDEX Fire & Safety Main Business
- Table 83. IDEX Fire & Safety Latest Developments
- Table 84. Aolai Basic Information, Rescue Pump Manufacturing Base, Sales Area and Its Competitors
- Table 85. Aolai Rescue Pump Product Portfolios and Specifications
- Table 86. Aolai Rescue Pump Sales (K Units), Revenue (\$ Million), Price (US\$/Unit) and Gross Margin (2019-2024)
- Table 87. Aolai Main Business
- Table 88. Aolai Latest Developments
- Table 89. Weber Rescue Systems Basic Information, Rescue Pump Manufacturing
- Base, Sales Area and Its Competitors
- Table 90. Weber Rescue Systems Rescue Pump Product Portfolios and Specifications
- Table 91. Weber Rescue Systems Rescue Pump Sales (K Units), Revenue (\$ Million),
- Price (US\$/Unit) and Gross Margin (2019-2024)
- Table 92. Weber Rescue Systems Main Business
- Table 93. Weber Rescue Systems Latest Developments
- Table 94. Holmatro Basic Information, Rescue Pump Manufacturing Base, Sales Area



and Its Competitors

Table 95. Holmatro Rescue Pump Product Portfolios and Specifications

Table 96. Holmatro Rescue Pump Sales (K Units), Revenue (\$ Million), Price (US\$/Unit) and Gross Margin (2019-2024)

Table 97. Holmatro Main Business

Table 98. Holmatro Latest Developments

Table 99. Cascade Rescue Company Basic Information, Rescue Pump Manufacturing

Base, Sales Area and Its Competitors

Table 100. Cascade Rescue Company Rescue Pump Product Portfolios and Specifications

Table 101. Cascade Rescue Company Rescue Pump Sales (K Units), Revenue (\$

Million), Price (US\$/Unit) and Gross Margin (2019-2024)

Table 102. Cascade Rescue Company Main Business

Table 103. Cascade Rescue Company Latest Developments

Table 104. Angloco Limited Basic Information, Rescue Pump Manufacturing Base,

Sales Area and Its Competitors

Table 105. Angloco Limited Rescue Pump Product Portfolios and Specifications

Table 106. Angloco Limited Rescue Pump Sales (K Units), Revenue (\$ Million), Price

(US\$/Unit) and Gross Margin (2019-2024)

Table 107. Angloco Limited Main Business

Table 108. Angloco Limited Latest Developments

Table 109. Geeta Enterprises Basic Information, Rescue Pump Manufacturing Base,

Sales Area and Its Competitors

Table 110. Geeta Enterprises Rescue Pump Product Portfolios and Specifications

Table 111. Geeta Enterprises Rescue Pump Sales (K Units), Revenue (\$ Million), Price

(US\$/Unit) and Gross Margin (2019-2024)

Table 112. Geeta Enterprises Main Business

Table 113. Geeta Enterprises Latest Developments

Table 114. Hangook Machinery Basic Information, Rescue Pump Manufacturing Base,

Sales Area and Its Competitors

Table 115. Hangook Machinery Rescue Pump Product Portfolios and Specifications

Table 116. Hangook Machinery Rescue Pump Sales (K Units), Revenue (\$ Million),

Price (US\$/Unit) and Gross Margin (2019-2024)

Table 117. Hangook Machinery Main Business

Table 118. Hangook Machinery Latest Developments

Table 119. Harrison HydraGen Basic Information, Rescue Pump Manufacturing Base,

Sales Area and Its Competitors

Table 120. Harrison HydraGen Rescue Pump Product Portfolios and Specifications

Table 121. Harrison HydraGen Rescue Pump Sales (K Units), Revenue (\$ Million),



Price (US\$/Unit) and Gross Margin (2019-2024)

Table 122. Harrison HydraGen Main Business

Table 123. Harrison HydraGen Latest Developments

Table 124. XRT Power Systems Basic Information, Rescue Pump Manufacturing Base,

Sales Area and Its Competitors

Table 125. XRT Power Systems Rescue Pump Product Portfolios and Specifications

Table 126. XRT Power Systems Rescue Pump Sales (K Units), Revenue (\$ Million),

Price (US\$/Unit) and Gross Margin (2019-2024)

Table 127. XRT Power Systems Main Business

Table 128. XRT Power Systems Latest Developments

Table 129. BRT Basic Information, Rescue Pump Manufacturing Base, Sales Area and Its Competitors

Table 130. BRT Rescue Pump Product Portfolios and Specifications

Table 131. BRT Rescue Pump Sales (K Units), Revenue (\$ Million), Price (US\$/Unit)

and Gross Margin (2019-2024)

Table 132. BRT Main Business

Table 133. BRT Latest Developments

Table 134. Frontline Fire & Rescue Equipment Basic Information, Rescue Pump

Manufacturing Base, Sales Area and Its Competitors

Table 135. Frontline Fire & Rescue Equipment Rescue Pump Product Portfolios and **Specifications**

Table 136. Frontline Fire & Rescue Equipment Rescue Pump Sales (K Units), Revenue

(\$ Million), Price (US\$/Unit) and Gross Margin (2019-2024)

Table 137. Frontline Fire & Rescue Equipment Main Business

Table 138. Frontline Fire & Rescue Equipment Latest Developments

Table 139. Euro GV doo Basic Information, Rescue Pump Manufacturing Base, Sales Area and Its Competitors

Table 140. Euro GV doo Rescue Pump Product Portfolios and Specifications

Table 141. Euro GV doo Rescue Pump Sales (K Units), Revenue (\$ Million), Price

(US\$/Unit) and Gross Margin (2019-2024)

Table 142. Euro GV doo Main Business

Table 143. Euro GV doo Latest Developments

Table 144. Waterax Basic Information, Rescue Pump Manufacturing Base, Sales Area and Its Competitors

Table 145. Waterax Rescue Pump Product Portfolios and Specifications

Table 146. Waterax Rescue Pump Sales (K Units), Revenue (\$ Million), Price

(US\$/Unit) and Gross Margin (2019-2024)

Table 147. Waterax Main Business

Table 148. Waterax Latest Developments



Table 149. Shrikrishna Basic Information, Rescue Pump Manufacturing Base, Sales Area and Its Competitors

Table 150. Shrikrishna Rescue Pump Product Portfolios and Specifications

Table 151. Shrikrishna Rescue Pump Sales (K Units), Revenue (\$ Million), Price

(US\$/Unit) and Gross Margin (2019-2024)

Table 152. Shrikrishna Main Business

Table 153. Shrikrishna Latest Developments

Table 154. Fort Garry Fire Trucks Basic Information, Rescue Pump Manufacturing

Base, Sales Area and Its Competitors

Table 155. Fort Garry Fire Trucks Rescue Pump Product Portfolios and Specifications

Table 156. Fort Garry Fire Trucks Rescue Pump Sales (K Units), Revenue (\$ Million),

Price (US\$/Unit) and Gross Margin (2019-2024)

Table 157. Fort Garry Fire Trucks Main Business

Table 158. Fort Garry Fire Trucks Latest Developments



List Of Figures

LIST OF FIGURES

- Figure 1. Picture of Rescue Pump
- Figure 2. Rescue Pump Report Years Considered
- Figure 3. Research Objectives
- Figure 4. Research Methodology
- Figure 5. Research Process and Data Source
- Figure 6. Global Rescue Pump Sales Growth Rate 2019-2030 (K Units)
- Figure 7. Global Rescue Pump Revenue Growth Rate 2019-2030 (\$ Millions)
- Figure 8. Rescue Pump Sales by Region (2019, 2023 & 2030) & (\$ Millions)
- Figure 9. Product Picture of Light Rescue Pump
- Figure 10. Product Picture of Medium Rescue Pump
- Figure 11. Product Picture of Heavy Rescue Pump
- Figure 12. Global Rescue Pump Sales Market Share by Type in 2023
- Figure 13. Global Rescue Pump Revenue Market Share by Type (2019-2024)
- Figure 14. Rescue Pump Consumed in Military
- Figure 15. Global Rescue Pump Market: Military (2019-2024) & (K Units)
- Figure 16. Rescue Pump Consumed in Government Agencies
- Figure 17. Global Rescue Pump Market: Government Agencies (2019-2024) & (K Units)
- Figure 18. Rescue Pump Consumed in Others
- Figure 19. Global Rescue Pump Market: Others (2019-2024) & (K Units)
- Figure 20. Global Rescue Pump Sales Market Share by Application (2023)
- Figure 21. Global Rescue Pump Revenue Market Share by Application in 2023
- Figure 22. Rescue Pump Sales Market by Company in 2023 (K Units)
- Figure 23. Global Rescue Pump Sales Market Share by Company in 2023
- Figure 24. Rescue Pump Revenue Market by Company in 2023 (\$ Million)
- Figure 25. Global Rescue Pump Revenue Market Share by Company in 2023
- Figure 26. Global Rescue Pump Sales Market Share by Geographic Region (2019-2024)
- Figure 27. Global Rescue Pump Revenue Market Share by Geographic Region in 2023
- Figure 28. Americas Rescue Pump Sales 2019-2024 (K Units)
- Figure 29. Americas Rescue Pump Revenue 2019-2024 (\$ Millions)
- Figure 30. APAC Rescue Pump Sales 2019-2024 (K Units)
- Figure 31. APAC Rescue Pump Revenue 2019-2024 (\$ Millions)
- Figure 32. Europe Rescue Pump Sales 2019-2024 (K Units)
- Figure 33. Europe Rescue Pump Revenue 2019-2024 (\$ Millions)
- Figure 34. Middle East & Africa Rescue Pump Sales 2019-2024 (K Units)



- Figure 35. Middle East & Africa Rescue Pump Revenue 2019-2024 (\$ Millions)
- Figure 36. Americas Rescue Pump Sales Market Share by Country in 2023
- Figure 37. Americas Rescue Pump Revenue Market Share by Country in 2023
- Figure 38. Americas Rescue Pump Sales Market Share by Type (2019-2024)
- Figure 39. Americas Rescue Pump Sales Market Share by Application (2019-2024)
- Figure 40. United States Rescue Pump Revenue Growth 2019-2024 (\$ Millions)
- Figure 41. Canada Rescue Pump Revenue Growth 2019-2024 (\$ Millions)
- Figure 42. Mexico Rescue Pump Revenue Growth 2019-2024 (\$ Millions)
- Figure 43. Brazil Rescue Pump Revenue Growth 2019-2024 (\$ Millions)
- Figure 44. APAC Rescue Pump Sales Market Share by Region in 2023
- Figure 45. APAC Rescue Pump Revenue Market Share by Regions in 2023
- Figure 46. APAC Rescue Pump Sales Market Share by Type (2019-2024)
- Figure 47. APAC Rescue Pump Sales Market Share by Application (2019-2024)
- Figure 48. China Rescue Pump Revenue Growth 2019-2024 (\$ Millions)
- Figure 49. Japan Rescue Pump Revenue Growth 2019-2024 (\$ Millions)
- Figure 50. South Korea Rescue Pump Revenue Growth 2019-2024 (\$ Millions)
- Figure 51. Southeast Asia Rescue Pump Revenue Growth 2019-2024 (\$ Millions)
- Figure 52. India Rescue Pump Revenue Growth 2019-2024 (\$ Millions)
- Figure 53. Australia Rescue Pump Revenue Growth 2019-2024 (\$ Millions)
- Figure 54. China Taiwan Rescue Pump Revenue Growth 2019-2024 (\$ Millions)
- Figure 55. Europe Rescue Pump Sales Market Share by Country in 2023
- Figure 56. Europe Rescue Pump Revenue Market Share by Country in 2023
- Figure 57. Europe Rescue Pump Sales Market Share by Type (2019-2024)
- Figure 58. Europe Rescue Pump Sales Market Share by Application (2019-2024)
- Figure 59. Germany Rescue Pump Revenue Growth 2019-2024 (\$ Millions)
- Figure 60. France Rescue Pump Revenue Growth 2019-2024 (\$ Millions)
- Figure 61. UK Rescue Pump Revenue Growth 2019-2024 (\$ Millions)
- Figure 62. Italy Rescue Pump Revenue Growth 2019-2024 (\$ Millions)
- Figure 63. Russia Rescue Pump Revenue Growth 2019-2024 (\$ Millions)
- Figure 64. Middle East & Africa Rescue Pump Sales Market Share by Country in 2023
- Figure 65. Middle East & Africa Rescue Pump Revenue Market Share by Country in 2023
- Figure 66. Middle East & Africa Rescue Pump Sales Market Share by Type (2019-2024)
- Figure 67. Middle East & Africa Rescue Pump Sales Market Share by Application (2019-2024)
- Figure 68. Egypt Rescue Pump Revenue Growth 2019-2024 (\$ Millions)
- Figure 69. South Africa Rescue Pump Revenue Growth 2019-2024 (\$ Millions)
- Figure 70. Israel Rescue Pump Revenue Growth 2019-2024 (\$ Millions)
- Figure 71. Turkey Rescue Pump Revenue Growth 2019-2024 (\$ Millions)



- Figure 72. GCC Country Rescue Pump Revenue Growth 2019-2024 (\$ Millions)
- Figure 73. Manufacturing Cost Structure Analysis of Rescue Pump in 2023
- Figure 74. Manufacturing Process Analysis of Rescue Pump
- Figure 75. Industry Chain Structure of Rescue Pump
- Figure 76. Channels of Distribution
- Figure 77. Global Rescue Pump Sales Market Forecast by Region (2025-2030)
- Figure 78. Global Rescue Pump Revenue Market Share Forecast by Region (2025-2030)
- Figure 79. Global Rescue Pump Sales Market Share Forecast by Type (2025-2030)
- Figure 80. Global Rescue Pump Revenue Market Share Forecast by Type (2025-2030)
- Figure 81. Global Rescue Pump Sales Market Share Forecast by Application (2025-2030)
- Figure 82. Global Rescue Pump Revenue Market Share Forecast by Application (2025-2030)



I would like to order

Product name: Global Rescue Pump Market Growth 2024-2030

Product link: https://marketpublishers.com/r/GC1BE3B4E255EN.html

Price: US\$ 3,660.00 (Single User License / Electronic Delivery)

If you want to order Corporate License or Hard Copy, please, contact our Customer

Service:

info@marketpublishers.com

Payment

First name: Last name:

To pay by Credit Card (Visa, MasterCard, American Express, PayPal), please, click button on product page https://marketpublishers.com/r/GC1BE3B4E255EN.html

To pay by Wire Transfer, please, fill in your contact details in the form below:

Email:	
Company:	
Address:	
City:	
Zip code:	
Country:	
Tel:	
Fax:	
Your message:	
	**All fields are required
	Custumer signature

Please, note that by ordering from marketpublishers.com you are agreeing to our Terms & Conditions at https://marketpublishers.com/docs/terms.html

To place an order via fax simply print this form, fill in the information below and fax the completed form to +44 20 7900 3970