

Global Rescue Gloves Market Growth 2023-2029

https://marketpublishers.com/r/G82542687A33EN.html

Date: August 2023

Pages: 100

Price: US\$ 3,660.00 (Single User License)

ID: G82542687A33EN

Abstracts

The report requires updating with new data and is sent in 48 hours after order is placed.

According to our (LP Info Research) latest study, the global Rescue Gloves market size was valued at US\$ million in 2022. With growing demand in downstream market and recovery from influence of COVID-19 and the Russia-Ukraine War, the Rescue Gloves is forecast to a readjusted size of US\$ million by 2029 with a CAGR of % during review period.

The research report highlights the growth potential of the global Rescue Gloves market. With recovery from influence of COVID-19 and the Russia-Ukraine War, Rescue Gloves are expected to show stable growth in the future market. However, product differentiation, reducing costs, and supply chain optimization remain crucial for the widespread adoption of Rescue Gloves. Market players need to invest in research and development, forge strategic partnerships, and align their offerings with evolving consumer preferences to capitalize on the immense opportunities presented by the Rescue Gloves market.

Key Features:

The report on Rescue Gloves market reflects various aspects and provide valuable insights into the industry.

Market Size and Growth: The research report provide an overview of the current size and growth of the Rescue Gloves market. It may include historical data, market segmentation by Type (e.g., Fire Rescue Gloves, Rope Rescue Gloves), and regional breakdowns.

Market Drivers and Challenges: The report can identify and analyse the factors driving



the growth of the Rescue Gloves market, such as government regulations, environmental concerns, technological advancements, and changing consumer preferences. It can also highlight the challenges faced by the industry, including infrastructure limitations, range anxiety, and high upfront costs.

Competitive Landscape: The research report provides analysis of the competitive landscape within the Rescue Gloves market. It includes profiles of key players, their market share, strategies, and product offerings. The report can also highlight emerging players and their potential impact on the market.

Technological Developments: The research report can delve into the latest technological developments in the Rescue Gloves industry. This include advancements in Rescue Gloves technology, Rescue Gloves new entrants, Rescue Gloves new investment, and other innovations that are shaping the future of Rescue Gloves.

Downstream Procumbent Preference: The report can shed light on customer procumbent behaviour and adoption trends in the Rescue Gloves market. It includes factors influencing customer 'purchasing decisions, preferences for Rescue Gloves product.

Government Policies and Incentives: The research report analyse the impact of government policies and incentives on the Rescue Gloves market. This may include an assessment of regulatory frameworks, subsidies, tax incentives, and other measures aimed at promoting Rescue Gloves market. The report also evaluates the effectiveness of these policies in driving market growth.

Environmental Impact and Sustainability: The research report assess the environmental impact and sustainability aspects of the Rescue Gloves market.

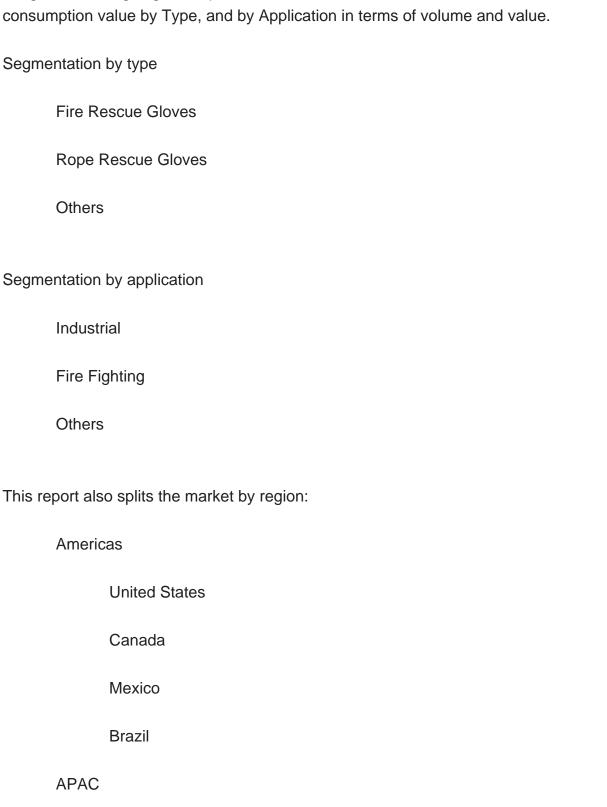
Market Forecasts and Future Outlook: Based on the analysis conducted, the research report provide market forecasts and outlook for the Rescue Gloves industry. This includes projections of market size, growth rates, regional trends, and predictions on technological advancements and policy developments.

Recommendations and Opportunities: The report conclude with recommendations for industry stakeholders, policymakers, and investors. It highlights potential opportunities for market players to capitalize on emerging trends, overcome challenges, and contribute to the growth and development of the Rescue Gloves market.



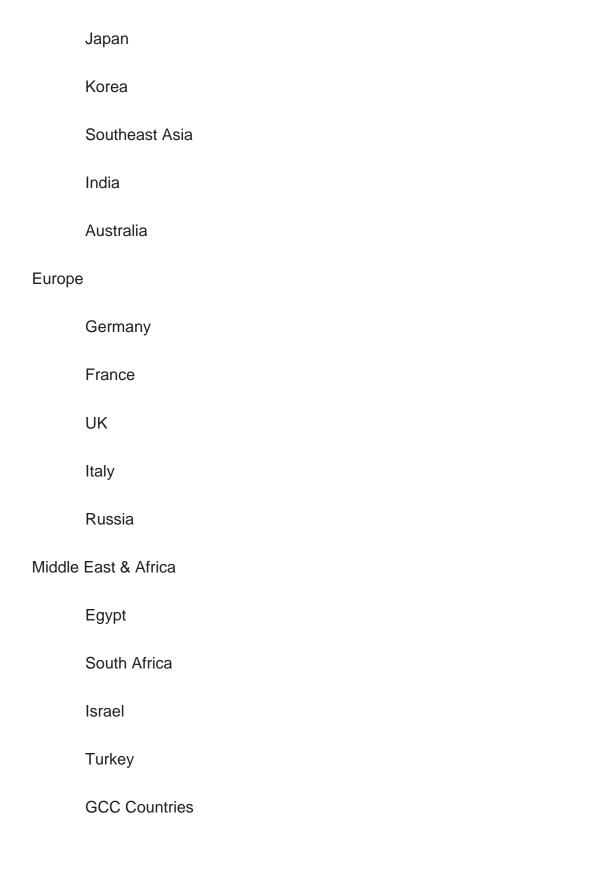
Market Segmentation:

Rescue Gloves market is split by Type and by Application. For the period 2018-2029, the growth among segments provides accurate calculations and forecasts for consumption value by Type, and by Application in terms of volume and value.



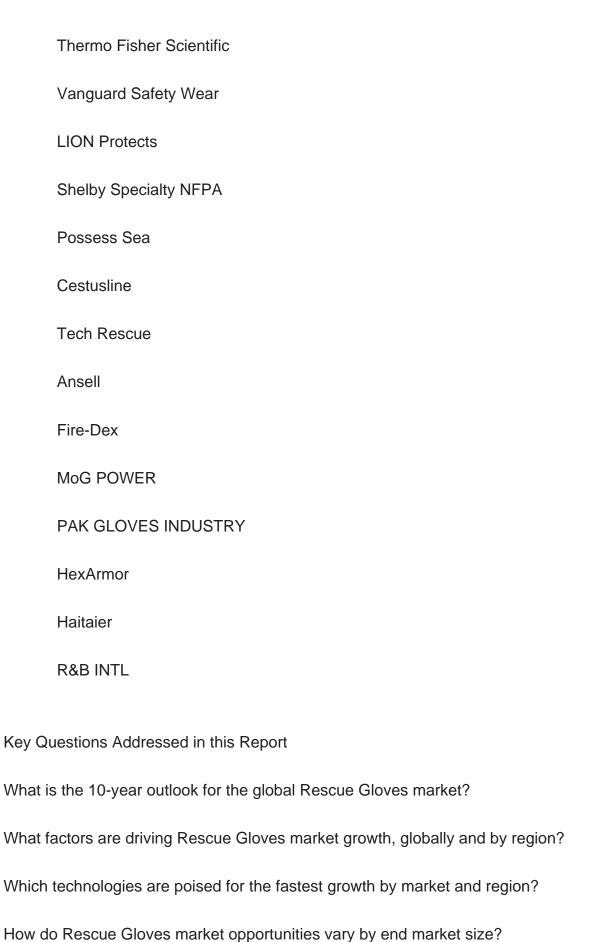
China





The below companies that are profiled have been selected based on inputs gathered from primary experts and analyzing the company's coverage, product portfolio, its market penetration.







How does Rescue Gloves break out type, application?

What are the influences of COVID-19 and Russia-Ukraine war?



Contents

1 SCOPE OF THE REPORT

- 1.1 Market Introduction
- 1.2 Years Considered
- 1.3 Research Objectives
- 1.4 Market Research Methodology
- 1.5 Research Process and Data Source
- 1.6 Economic Indicators
- 1.7 Currency Considered
- 1.8 Market Estimation Caveats

2 EXECUTIVE SUMMARY

- 2.1 World Market Overview
 - 2.1.1 Global Rescue Gloves Annual Sales 2018-2029
- 2.1.2 World Current & Future Analysis for Rescue Gloves by Geographic Region, 2018, 2022 & 2029
- 2.1.3 World Current & Future Analysis for Rescue Gloves by Country/Region, 2018, 2022 & 2029
- 2.2 Rescue Gloves Segment by Type
 - 2.2.1 Fire Rescue Gloves
 - 2.2.2 Rope Rescue Gloves
 - 2.2.3 Others
- 2.3 Rescue Gloves Sales by Type
 - 2.3.1 Global Rescue Gloves Sales Market Share by Type (2018-2023)
 - 2.3.2 Global Rescue Gloves Revenue and Market Share by Type (2018-2023)
 - 2.3.3 Global Rescue Gloves Sale Price by Type (2018-2023)
- 2.4 Rescue Gloves Segment by Application
 - 2.4.1 Industrial
 - 2.4.2 Fire Fighting
 - 2.4.3 Others
- 2.5 Rescue Gloves Sales by Application
 - 2.5.1 Global Rescue Gloves Sale Market Share by Application (2018-2023)
 - 2.5.2 Global Rescue Gloves Revenue and Market Share by Application (2018-2023)
 - 2.5.3 Global Rescue Gloves Sale Price by Application (2018-2023)

3 GLOBAL RESCUE GLOVES BY COMPANY



- 3.1 Global Rescue Gloves Breakdown Data by Company
 - 3.1.1 Global Rescue Gloves Annual Sales by Company (2018-2023)
 - 3.1.2 Global Rescue Gloves Sales Market Share by Company (2018-2023)
- 3.2 Global Rescue Gloves Annual Revenue by Company (2018-2023)
 - 3.2.1 Global Rescue Gloves Revenue by Company (2018-2023)
 - 3.2.2 Global Rescue Gloves Revenue Market Share by Company (2018-2023)
- 3.3 Global Rescue Gloves Sale Price by Company
- 3.4 Key Manufacturers Rescue Gloves Producing Area Distribution, Sales Area, Product Type
 - 3.4.1 Key Manufacturers Rescue Gloves Product Location Distribution
 - 3.4.2 Players Rescue Gloves Products Offered
- 3.5 Market Concentration Rate Analysis
 - 3.5.1 Competition Landscape Analysis
 - 3.5.2 Concentration Ratio (CR3, CR5 and CR10) & (2018-2023)
- 3.6 New Products and Potential Entrants
- 3.7 Mergers & Acquisitions, Expansion

4 WORLD HISTORIC REVIEW FOR RESCUE GLOVES BY GEOGRAPHIC REGION

- 4.1 World Historic Rescue Gloves Market Size by Geographic Region (2018-2023)
 - 4.1.1 Global Rescue Gloves Annual Sales by Geographic Region (2018-2023)
 - 4.1.2 Global Rescue Gloves Annual Revenue by Geographic Region (2018-2023)
- 4.2 World Historic Rescue Gloves Market Size by Country/Region (2018-2023)
 - 4.2.1 Global Rescue Gloves Annual Sales by Country/Region (2018-2023)
- 4.2.2 Global Rescue Gloves Annual Revenue by Country/Region (2018-2023)
- 4.3 Americas Rescue Gloves Sales Growth
- 4.4 APAC Rescue Gloves Sales Growth
- 4.5 Europe Rescue Gloves Sales Growth
- 4.6 Middle East & Africa Rescue Gloves Sales Growth

5 AMERICAS

- 5.1 Americas Rescue Gloves Sales by Country
 - 5.1.1 Americas Rescue Gloves Sales by Country (2018-2023)
 - 5.1.2 Americas Rescue Gloves Revenue by Country (2018-2023)
- 5.2 Americas Rescue Gloves Sales by Type
- 5.3 Americas Rescue Gloves Sales by Application
- 5.4 United States



- 5.5 Canada
- 5.6 Mexico
- 5.7 Brazil

6 APAC

- 6.1 APAC Rescue Gloves Sales by Region
 - 6.1.1 APAC Rescue Gloves Sales by Region (2018-2023)
 - 6.1.2 APAC Rescue Gloves Revenue by Region (2018-2023)
- 6.2 APAC Rescue Gloves Sales by Type
- 6.3 APAC Rescue Gloves Sales by Application
- 6.4 China
- 6.5 Japan
- 6.6 South Korea
- 6.7 Southeast Asia
- 6.8 India
- 6.9 Australia
- 6.10 China Taiwan

7 EUROPE

- 7.1 Europe Rescue Gloves by Country
 - 7.1.1 Europe Rescue Gloves Sales by Country (2018-2023)
 - 7.1.2 Europe Rescue Gloves Revenue by Country (2018-2023)
- 7.2 Europe Rescue Gloves Sales by Type
- 7.3 Europe Rescue Gloves Sales by Application
- 7.4 Germany
- 7.5 France
- 7.6 UK
- 7.7 Italy
- 7.8 Russia

8 MIDDLE EAST & AFRICA

- 8.1 Middle East & Africa Rescue Gloves by Country
 - 8.1.1 Middle East & Africa Rescue Gloves Sales by Country (2018-2023)
 - 8.1.2 Middle East & Africa Rescue Gloves Revenue by Country (2018-2023)
- 8.2 Middle East & Africa Rescue Gloves Sales by Type
- 8.3 Middle East & Africa Rescue Gloves Sales by Application



- 8.4 Egypt
- 8.5 South Africa
- 8.6 Israel
- 8.7 Turkey
- 8.8 GCC Countries

9 MARKET DRIVERS, CHALLENGES AND TRENDS

- 9.1 Market Drivers & Growth Opportunities
- 9.2 Market Challenges & Risks
- 9.3 Industry Trends

10 MANUFACTURING COST STRUCTURE ANALYSIS

- 10.1 Raw Material and Suppliers
- 10.2 Manufacturing Cost Structure Analysis of Rescue Gloves
- 10.3 Manufacturing Process Analysis of Rescue Gloves
- 10.4 Industry Chain Structure of Rescue Gloves

11 MARKETING, DISTRIBUTORS AND CUSTOMER

- 11.1 Sales Channel
 - 11.1.1 Direct Channels
 - 11.1.2 Indirect Channels
- 11.2 Rescue Gloves Distributors
- 11.3 Rescue Gloves Customer

12 WORLD FORECAST REVIEW FOR RESCUE GLOVES BY GEOGRAPHIC REGION

- 12.1 Global Rescue Gloves Market Size Forecast by Region
 - 12.1.1 Global Rescue Gloves Forecast by Region (2024-2029)
- 12.1.2 Global Rescue Gloves Annual Revenue Forecast by Region (2024-2029)
- 12.2 Americas Forecast by Country
- 12.3 APAC Forecast by Region
- 12.4 Europe Forecast by Country
- 12.5 Middle East & Africa Forecast by Country
- 12.6 Global Rescue Gloves Forecast by Type
- 12.7 Global Rescue Gloves Forecast by Application



13 KEY PLAYERS ANALYSIS

- 13.1 Thermo Fisher Scientific
 - 13.1.1 Thermo Fisher Scientific Company Information
 - 13.1.2 Thermo Fisher Scientific Rescue Gloves Product Portfolios and Specifications
- 13.1.3 Thermo Fisher Scientific Rescue Gloves Sales, Revenue, Price and Gross Margin (2018-2023)
 - 13.1.4 Thermo Fisher Scientific Main Business Overview
 - 13.1.5 Thermo Fisher Scientific Latest Developments
- 13.2 Vanguard Safety Wear
- 13.2.1 Vanguard Safety Wear Company Information
- 13.2.2 Vanguard Safety Wear Rescue Gloves Product Portfolios and Specifications
- 13.2.3 Vanguard Safety Wear Rescue Gloves Sales, Revenue, Price and Gross Margin (2018-2023)
 - 13.2.4 Vanguard Safety Wear Main Business Overview
 - 13.2.5 Vanguard Safety Wear Latest Developments
- 13.3 LION Protects
 - 13.3.1 LION Protects Company Information
 - 13.3.2 LION Protects Rescue Gloves Product Portfolios and Specifications
- 13.3.3 LION Protects Rescue Gloves Sales, Revenue, Price and Gross Margin (2018-2023)
 - 13.3.4 LION Protects Main Business Overview
 - 13.3.5 LION Protects Latest Developments
- 13.4 Shelby Specialty NFPA
 - 13.4.1 Shelby Specialty NFPA Company Information
 - 13.4.2 Shelby Specialty NFPA Rescue Gloves Product Portfolios and Specifications
- 13.4.3 Shelby Specialty NFPA Rescue Gloves Sales, Revenue, Price and Gross Margin (2018-2023)
 - 13.4.4 Shelby Specialty NFPA Main Business Overview
 - 13.4.5 Shelby Specialty NFPA Latest Developments
- 13.5 Possess Sea
 - 13.5.1 Possess Sea Company Information
 - 13.5.2 Possess Sea Rescue Gloves Product Portfolios and Specifications
- 13.5.3 Possess Sea Rescue Gloves Sales, Revenue, Price and Gross Margin (2018-2023)
 - 13.5.4 Possess Sea Main Business Overview
 - 13.5.5 Possess Sea Latest Developments
- 13.6 Cestusline



- 13.6.1 Cestusline Company Information
- 13.6.2 Cestusline Rescue Gloves Product Portfolios and Specifications
- 13.6.3 Cestusline Rescue Gloves Sales, Revenue, Price and Gross Margin (2018-2023)
 - 13.6.4 Cestusline Main Business Overview
 - 13.6.5 Cestusline Latest Developments
- 13.7 Tech Rescue
 - 13.7.1 Tech Rescue Company Information
 - 13.7.2 Tech Rescue Rescue Gloves Product Portfolios and Specifications
- 13.7.3 Tech Rescue Rescue Gloves Sales, Revenue, Price and Gross Margin (2018-2023)
 - 13.7.4 Tech Rescue Main Business Overview
 - 13.7.5 Tech Rescue Latest Developments
- 13.8 Ansell
- 13.8.1 Ansell Company Information
- 13.8.2 Ansell Rescue Gloves Product Portfolios and Specifications
- 13.8.3 Ansell Rescue Gloves Sales, Revenue, Price and Gross Margin (2018-2023)
- 13.8.4 Ansell Main Business Overview
- 13.8.5 Ansell Latest Developments
- 13.9 Fire-Dex
- 13.9.1 Fire-Dex Company Information
- 13.9.2 Fire-Dex Rescue Gloves Product Portfolios and Specifications
- 13.9.3 Fire-Dex Rescue Gloves Sales, Revenue, Price and Gross Margin (2018-2023)
- 13.9.4 Fire-Dex Main Business Overview
- 13.9.5 Fire-Dex Latest Developments
- 13.10 MoG POWER
- 13.10.1 MoG POWER Company Information
- 13.10.2 MoG POWER Rescue Gloves Product Portfolios and Specifications
- 13.10.3 MoG POWER Rescue Gloves Sales, Revenue, Price and Gross Margin (2018-2023)
 - 13.10.4 MoG POWER Main Business Overview
 - 13.10.5 MoG POWER Latest Developments
- 13.11 PAK GLOVES INDUSTRY
 - 13.11.1 PAK GLOVES INDUSTRY Company Information
 - 13.11.2 PAK GLOVES INDUSTRY Rescue Gloves Product Portfolios and

Specifications

- 13.11.3 PAK GLOVES INDUSTRY Rescue Gloves Sales, Revenue, Price and Gross Margin (2018-2023)
 - 13.11.4 PAK GLOVES INDUSTRY Main Business Overview



13.11.5 PAK GLOVES INDUSTRY Latest Developments

- 13.12 HexArmor
 - 13.12.1 HexArmor Company Information
 - 13.12.2 HexArmor Rescue Gloves Product Portfolios and Specifications
- 13.12.3 HexArmor Rescue Gloves Sales, Revenue, Price and Gross Margin (2018-2023)
 - 13.12.4 HexArmor Main Business Overview
 - 13.12.5 HexArmor Latest Developments
- 13.13 Haitaier
 - 13.13.1 Haitaier Company Information
 - 13.13.2 Haitaier Rescue Gloves Product Portfolios and Specifications
 - 13.13.3 Haitaier Rescue Gloves Sales, Revenue, Price and Gross Margin (2018-2023)
 - 13.13.4 Haitaier Main Business Overview
- 13.13.5 Haitaier Latest Developments
- 13.14 R&B INTL
 - 13.14.1 R&B INTL Company Information
 - 13.14.2 R&B INTL Rescue Gloves Product Portfolios and Specifications
- 13.14.3 R&B INTL Rescue Gloves Sales, Revenue, Price and Gross Margin (2018-2023)
 - 13.14.4 R&B INTL Main Business Overview
 - 13.14.5 R&B INTL Latest Developments

14 RESEARCH FINDINGS AND CONCLUSION



List Of Tables

LIST OF TABLES

- Table 1. Rescue Gloves Annual Sales CAGR by Geographic Region (2018, 2022 &
- 2029) & (\$ millions)
- Table 2. Rescue Gloves Annual Sales CAGR by Country/Region (2018, 2022 & 2029) & (\$ millions)
- Table 3. Major Players of Fire Rescue Gloves
- Table 4. Major Players of Rope Rescue Gloves
- Table 5. Major Players of Others
- Table 6. Global Rescue Gloves Sales by Type (2018-2023) & (K Units)
- Table 7. Global Rescue Gloves Sales Market Share by Type (2018-2023)
- Table 8. Global Rescue Gloves Revenue by Type (2018-2023) & (\$ million)
- Table 9. Global Rescue Gloves Revenue Market Share by Type (2018-2023)
- Table 10. Global Rescue Gloves Sale Price by Type (2018-2023) & (US\$/Unit)
- Table 11. Global Rescue Gloves Sales by Application (2018-2023) & (K Units)
- Table 12. Global Rescue Gloves Sales Market Share by Application (2018-2023)
- Table 13. Global Rescue Gloves Revenue by Application (2018-2023)
- Table 14. Global Rescue Gloves Revenue Market Share by Application (2018-2023)
- Table 15. Global Rescue Gloves Sale Price by Application (2018-2023) & (US\$/Unit)
- Table 16. Global Rescue Gloves Sales by Company (2018-2023) & (K Units)
- Table 17. Global Rescue Gloves Sales Market Share by Company (2018-2023)
- Table 18. Global Rescue Gloves Revenue by Company (2018-2023) (\$ Millions)
- Table 19. Global Rescue Gloves Revenue Market Share by Company (2018-2023)
- Table 20. Global Rescue Gloves Sale Price by Company (2018-2023) & (US\$/Unit)
- Table 21. Key Manufacturers Rescue Gloves Producing Area Distribution and Sales Area
- Table 22. Players Rescue Gloves Products Offered
- Table 23. Rescue Gloves Concentration Ratio (CR3, CR5 and CR10) & (2018-2023)
- Table 24. New Products and Potential Entrants
- Table 25. Mergers & Acquisitions, Expansion
- Table 26. Global Rescue Gloves Sales by Geographic Region (2018-2023) & (K Units)
- Table 27. Global Rescue Gloves Sales Market Share Geographic Region (2018-2023)
- Table 28. Global Rescue Gloves Revenue by Geographic Region (2018-2023) & (\$ millions)
- Table 29. Global Rescue Gloves Revenue Market Share by Geographic Region (2018-2023)
- Table 30. Global Rescue Gloves Sales by Country/Region (2018-2023) & (K Units)



- Table 31. Global Rescue Gloves Sales Market Share by Country/Region (2018-2023)
- Table 32. Global Rescue Gloves Revenue by Country/Region (2018-2023) & (\$ millions)
- Table 33. Global Rescue Gloves Revenue Market Share by Country/Region (2018-2023)
- Table 34. Americas Rescue Gloves Sales by Country (2018-2023) & (K Units)
- Table 35. Americas Rescue Gloves Sales Market Share by Country (2018-2023)
- Table 36. Americas Rescue Gloves Revenue by Country (2018-2023) & (\$ Millions)
- Table 37. Americas Rescue Gloves Revenue Market Share by Country (2018-2023)
- Table 38. Americas Rescue Gloves Sales by Type (2018-2023) & (K Units)
- Table 39. Americas Rescue Gloves Sales by Application (2018-2023) & (K Units)
- Table 40. APAC Rescue Gloves Sales by Region (2018-2023) & (K Units)
- Table 41. APAC Rescue Gloves Sales Market Share by Region (2018-2023)
- Table 42. APAC Rescue Gloves Revenue by Region (2018-2023) & (\$ Millions)
- Table 43. APAC Rescue Gloves Revenue Market Share by Region (2018-2023)
- Table 44. APAC Rescue Gloves Sales by Type (2018-2023) & (K Units)
- Table 45. APAC Rescue Gloves Sales by Application (2018-2023) & (K Units)
- Table 46. Europe Rescue Gloves Sales by Country (2018-2023) & (K Units)
- Table 47. Europe Rescue Gloves Sales Market Share by Country (2018-2023)
- Table 48. Europe Rescue Gloves Revenue by Country (2018-2023) & (\$ Millions)
- Table 49. Europe Rescue Gloves Revenue Market Share by Country (2018-2023)
- Table 50. Europe Rescue Gloves Sales by Type (2018-2023) & (K Units)
- Table 51. Europe Rescue Gloves Sales by Application (2018-2023) & (K Units)
- Table 52. Middle East & Africa Rescue Gloves Sales by Country (2018-2023) & (K Units)
- Table 53. Middle East & Africa Rescue Gloves Sales Market Share by Country (2018-2023)
- Table 54. Middle East & Africa Rescue Gloves Revenue by Country (2018-2023) & (\$ Millions)
- Table 55. Middle East & Africa Rescue Gloves Revenue Market Share by Country (2018-2023)
- Table 56. Middle East & Africa Rescue Gloves Sales by Type (2018-2023) & (K Units)
- Table 57. Middle East & Africa Rescue Gloves Sales by Application (2018-2023) & (K Units)
- Table 58. Key Market Drivers & Growth Opportunities of Rescue Gloves
- Table 59. Key Market Challenges & Risks of Rescue Gloves
- Table 60. Key Industry Trends of Rescue Gloves
- Table 61. Rescue Gloves Raw Material
- Table 62. Key Suppliers of Raw Materials



- Table 63. Rescue Gloves Distributors List
- Table 64. Rescue Gloves Customer List
- Table 65. Global Rescue Gloves Sales Forecast by Region (2024-2029) & (K Units)
- Table 66. Global Rescue Gloves Revenue Forecast by Region (2024-2029) & (\$ millions)
- Table 67. Americas Rescue Gloves Sales Forecast by Country (2024-2029) & (K Units)
- Table 68. Americas Rescue Gloves Revenue Forecast by Country (2024-2029) & (\$ millions)
- Table 69. APAC Rescue Gloves Sales Forecast by Region (2024-2029) & (K Units)
- Table 70. APAC Rescue Gloves Revenue Forecast by Region (2024-2029) & (\$ millions)
- Table 71. Europe Rescue Gloves Sales Forecast by Country (2024-2029) & (K Units)
- Table 72. Europe Rescue Gloves Revenue Forecast by Country (2024-2029) & (\$ millions)
- Table 73. Middle East & Africa Rescue Gloves Sales Forecast by Country (2024-2029) & (K Units)
- Table 74. Middle East & Africa Rescue Gloves Revenue Forecast by Country (2024-2029) & (\$ millions)
- Table 75. Global Rescue Gloves Sales Forecast by Type (2024-2029) & (K Units)
- Table 76. Global Rescue Gloves Revenue Forecast by Type (2024-2029) & (\$ Millions)
- Table 77. Global Rescue Gloves Sales Forecast by Application (2024-2029) & (K Units)
- Table 78. Global Rescue Gloves Revenue Forecast by Application (2024-2029) & (\$ Millions)
- Table 79. Thermo Fisher Scientific Basic Information, Rescue Gloves Manufacturing Base, Sales Area and Its Competitors
- Table 80. Thermo Fisher Scientific Rescue Gloves Product Portfolios and Specifications
- Table 81. Thermo Fisher Scientific Rescue Gloves Sales (K Units), Revenue (\$ Million),
- Price (US\$/Unit) and Gross Margin (2018-2023)
- Table 82. Thermo Fisher Scientific Main Business
- Table 83. Thermo Fisher Scientific Latest Developments
- Table 84. Vanguard Safety Wear Basic Information, Rescue Gloves Manufacturing
- Base, Sales Area and Its Competitors
- Table 85. Vanguard Safety Wear Rescue Gloves Product Portfolios and Specifications
- Table 86. Vanguard Safety Wear Rescue Gloves Sales (K Units), Revenue (\$ Million),
- Price (US\$/Unit) and Gross Margin (2018-2023)
- Table 87. Vanguard Safety Wear Main Business
- Table 88. Vanguard Safety Wear Latest Developments
- Table 89. LION Protects Basic Information, Rescue Gloves Manufacturing Base, Sales Area and Its Competitors



Table 90. LION Protects Rescue Gloves Product Portfolios and Specifications

Table 91. LION Protects Rescue Gloves Sales (K Units), Revenue (\$ Million), Price (US\$/Unit) and Gross Margin (2018-2023)

Table 92. LION Protects Main Business

Table 93. LION Protects Latest Developments

Table 94. Shelby Specialty NFPA Basic Information, Rescue Gloves Manufacturing

Base, Sales Area and Its Competitors

Table 95. Shelby Specialty NFPA Rescue Gloves Product Portfolios and Specifications

Table 96. Shelby Specialty NFPA Rescue Gloves Sales (K Units), Revenue (\$ Million),

Price (US\$/Unit) and Gross Margin (2018-2023)

Table 97. Shelby Specialty NFPA Main Business

Table 98. Shelby Specialty NFPA Latest Developments

Table 99. Possess Sea Basic Information, Rescue Gloves Manufacturing Base, Sales Area and Its Competitors

Table 100. Possess Sea Rescue Gloves Product Portfolios and Specifications

Table 101. Possess Sea Rescue Gloves Sales (K Units), Revenue (\$ Million), Price

(US\$/Unit) and Gross Margin (2018-2023)

Table 102. Possess Sea Main Business

Table 103. Possess Sea Latest Developments

Table 104. Cestusline Basic Information, Rescue Gloves Manufacturing Base, Sales Area and Its Competitors

Table 105. Cestusline Rescue Gloves Product Portfolios and Specifications

Table 106. Cestusline Rescue Gloves Sales (K Units), Revenue (\$ Million), Price

(US\$/Unit) and Gross Margin (2018-2023)

Table 107. Cestusline Main Business

Table 108. Cestusline Latest Developments

Table 109. Tech Rescue Basic Information, Rescue Gloves Manufacturing Base, Sales Area and Its Competitors

Table 110. Tech Rescue Rescue Gloves Product Portfolios and Specifications

Table 111. Tech Rescue Rescue Gloves Sales (K Units), Revenue (\$ Million), Price

(US\$/Unit) and Gross Margin (2018-2023)

Table 112. Tech Rescue Main Business

Table 113. Tech Rescue Latest Developments

Table 114. Ansell Basic Information, Rescue Gloves Manufacturing Base, Sales Area and Its Competitors

Table 115. Ansell Rescue Gloves Product Portfolios and Specifications

Table 116. Ansell Rescue Gloves Sales (K Units), Revenue (\$ Million), Price (US\$/Unit) and Gross Margin (2018-2023)

Table 117. Ansell Main Business



Table 118. Ansell Latest Developments

Table 119. Fire-Dex Basic Information, Rescue Gloves Manufacturing Base, Sales Area and Its Competitors

Table 120. Fire-Dex Rescue Gloves Product Portfolios and Specifications

Table 121. Fire-Dex Rescue Gloves Sales (K Units), Revenue (\$ Million), Price

(US\$/Unit) and Gross Margin (2018-2023)

Table 122. Fire-Dex Main Business

Table 123. Fire-Dex Latest Developments

Table 124. MoG POWER Basic Information, Rescue Gloves Manufacturing Base, Sales Area and Its Competitors

Table 125. MoG POWER Rescue Gloves Product Portfolios and Specifications

Table 126. MoG POWER Rescue Gloves Sales (K Units), Revenue (\$ Million), Price

(US\$/Unit) and Gross Margin (2018-2023)

Table 127. MoG POWER Main Business

Table 128. MoG POWER Latest Developments

Table 129. PAK GLOVES INDUSTRY Basic Information, Rescue Gloves Manufacturing

Base, Sales Area and Its Competitors

Table 130. PAK GLOVES INDUSTRY Rescue Gloves Product Portfolios and Specifications

Table 131. PAK GLOVES INDUSTRY Rescue Gloves Sales (K Units), Revenue (\$

Million), Price (US\$/Unit) and Gross Margin (2018-2023)

Table 132. PAK GLOVES INDUSTRY Main Business

Table 133. PAK GLOVES INDUSTRY Latest Developments

Table 134. HexArmor Basic Information, Rescue Gloves Manufacturing Base, Sales Area and Its Competitors

Table 135. HexArmor Rescue Gloves Product Portfolios and Specifications

Table 136. HexArmor Rescue Gloves Sales (K Units), Revenue (\$ Million), Price

(US\$/Unit) and Gross Margin (2018-2023)

Table 137. HexArmor Main Business

Table 138. HexArmor Latest Developments

Table 139. Haitaier Basic Information, Rescue Gloves Manufacturing Base, Sales Area and Its Competitors

Table 140. Haitaier Rescue Gloves Product Portfolios and Specifications

Table 141. Haitaier Rescue Gloves Sales (K Units), Revenue (\$ Million), Price

(US\$/Unit) and Gross Margin (2018-2023)

Table 142. Haitaier Main Business

Table 143. Haitaier Latest Developments

Table 144. R&B INTL Basic Information, Rescue Gloves Manufacturing Base, Sales Area and Its Competitors



Table 145. R&B INTL Rescue Gloves Product Portfolios and Specifications

Table 146. R&B INTL Rescue Gloves Sales (K Units), Revenue (\$ Million), Price

(US\$/Unit) and Gross Margin (2018-2023)

Table 147. R&B INTL Main Business

Table 148. R&B INTL Latest Developments



List Of Figures

LIST OF FIGURES

- Figure 1. Picture of Rescue Gloves
- Figure 2. Rescue Gloves Report Years Considered
- Figure 3. Research Objectives
- Figure 4. Research Methodology
- Figure 5. Research Process and Data Source
- Figure 6. Global Rescue Gloves Sales Growth Rate 2018-2029 (K Units)
- Figure 7. Global Rescue Gloves Revenue Growth Rate 2018-2029 (\$ Millions)
- Figure 8. Rescue Gloves Sales by Region (2018, 2022 & 2029) & (\$ Millions)
- Figure 9. Product Picture of Fire Rescue Gloves
- Figure 10. Product Picture of Rope Rescue Gloves
- Figure 11. Product Picture of Others
- Figure 12. Global Rescue Gloves Sales Market Share by Type in 2022
- Figure 13. Global Rescue Gloves Revenue Market Share by Type (2018-2023)
- Figure 14. Rescue Gloves Consumed in Industrial
- Figure 15. Global Rescue Gloves Market: Industrial (2018-2023) & (K Units)
- Figure 16. Rescue Gloves Consumed in Fire Fighting
- Figure 17. Global Rescue Gloves Market: Fire Fighting (2018-2023) & (K Units)
- Figure 18. Rescue Gloves Consumed in Others
- Figure 19. Global Rescue Gloves Market: Others (2018-2023) & (K Units)
- Figure 20. Global Rescue Gloves Sales Market Share by Application (2022)
- Figure 21. Global Rescue Gloves Revenue Market Share by Application in 2022
- Figure 22. Rescue Gloves Sales Market by Company in 2022 (K Units)
- Figure 23. Global Rescue Gloves Sales Market Share by Company in 2022
- Figure 24. Rescue Gloves Revenue Market by Company in 2022 (\$ Million)
- Figure 25. Global Rescue Gloves Revenue Market Share by Company in 2022
- Figure 26. Global Rescue Gloves Sales Market Share by Geographic Region (2018-2023)
- Figure 27. Global Rescue Gloves Revenue Market Share by Geographic Region in 2022
- Figure 28. Americas Rescue Gloves Sales 2018-2023 (K Units)
- Figure 29. Americas Rescue Gloves Revenue 2018-2023 (\$ Millions)
- Figure 30. APAC Rescue Gloves Sales 2018-2023 (K Units)
- Figure 31. APAC Rescue Gloves Revenue 2018-2023 (\$ Millions)
- Figure 32. Europe Rescue Gloves Sales 2018-2023 (K Units)
- Figure 33. Europe Rescue Gloves Revenue 2018-2023 (\$ Millions)



- Figure 34. Middle East & Africa Rescue Gloves Sales 2018-2023 (K Units)
- Figure 35. Middle East & Africa Rescue Gloves Revenue 2018-2023 (\$ Millions)
- Figure 36. Americas Rescue Gloves Sales Market Share by Country in 2022
- Figure 37. Americas Rescue Gloves Revenue Market Share by Country in 2022
- Figure 38. Americas Rescue Gloves Sales Market Share by Type (2018-2023)
- Figure 39. Americas Rescue Gloves Sales Market Share by Application (2018-2023)
- Figure 40. United States Rescue Gloves Revenue Growth 2018-2023 (\$ Millions)
- Figure 41. Canada Rescue Gloves Revenue Growth 2018-2023 (\$ Millions)
- Figure 42. Mexico Rescue Gloves Revenue Growth 2018-2023 (\$ Millions)
- Figure 43. Brazil Rescue Gloves Revenue Growth 2018-2023 (\$ Millions)
- Figure 44. APAC Rescue Gloves Sales Market Share by Region in 2022
- Figure 45. APAC Rescue Gloves Revenue Market Share by Regions in 2022
- Figure 46. APAC Rescue Gloves Sales Market Share by Type (2018-2023)
- Figure 47. APAC Rescue Gloves Sales Market Share by Application (2018-2023)
- Figure 48. China Rescue Gloves Revenue Growth 2018-2023 (\$ Millions)
- Figure 49. Japan Rescue Gloves Revenue Growth 2018-2023 (\$ Millions)
- Figure 50. South Korea Rescue Gloves Revenue Growth 2018-2023 (\$ Millions)
- Figure 51. Southeast Asia Rescue Gloves Revenue Growth 2018-2023 (\$ Millions)
- Figure 52. India Rescue Gloves Revenue Growth 2018-2023 (\$ Millions)
- Figure 53. Australia Rescue Gloves Revenue Growth 2018-2023 (\$ Millions)
- Figure 54. China Taiwan Rescue Gloves Revenue Growth 2018-2023 (\$ Millions)
- Figure 55. Europe Rescue Gloves Sales Market Share by Country in 2022
- Figure 56. Europe Rescue Gloves Revenue Market Share by Country in 2022
- Figure 57. Europe Rescue Gloves Sales Market Share by Type (2018-2023)
- Figure 58. Europe Rescue Gloves Sales Market Share by Application (2018-2023)
- Figure 59. Germany Rescue Gloves Revenue Growth 2018-2023 (\$ Millions)
- Figure 60. France Rescue Gloves Revenue Growth 2018-2023 (\$ Millions)
- Figure 61. UK Rescue Gloves Revenue Growth 2018-2023 (\$ Millions)
- Figure 62. Italy Rescue Gloves Revenue Growth 2018-2023 (\$ Millions)
- Figure 63. Russia Rescue Gloves Revenue Growth 2018-2023 (\$ Millions)
- Figure 64. Middle East & Africa Rescue Gloves Sales Market Share by Country in 2022
- Figure 65. Middle East & Africa Rescue Gloves Revenue Market Share by Country in 2022
- Figure 66. Middle East & Africa Rescue Gloves Sales Market Share by Type (2018-2023)
- Figure 67. Middle East & Africa Rescue Gloves Sales Market Share by Application (2018-2023)
- Figure 68. Egypt Rescue Gloves Revenue Growth 2018-2023 (\$ Millions)
- Figure 69. South Africa Rescue Gloves Revenue Growth 2018-2023 (\$ Millions)



- Figure 70. Israel Rescue Gloves Revenue Growth 2018-2023 (\$ Millions)
- Figure 71. Turkey Rescue Gloves Revenue Growth 2018-2023 (\$ Millions)
- Figure 72. GCC Country Rescue Gloves Revenue Growth 2018-2023 (\$ Millions)
- Figure 73. Manufacturing Cost Structure Analysis of Rescue Gloves in 2022
- Figure 74. Manufacturing Process Analysis of Rescue Gloves
- Figure 75. Industry Chain Structure of Rescue Gloves
- Figure 76. Channels of Distribution
- Figure 77. Global Rescue Gloves Sales Market Forecast by Region (2024-2029)
- Figure 78. Global Rescue Gloves Revenue Market Share Forecast by Region (2024-2029)
- Figure 79. Global Rescue Gloves Sales Market Share Forecast by Type (2024-2029)
- Figure 80. Global Rescue Gloves Revenue Market Share Forecast by Type (2024-2029)
- Figure 81. Global Rescue Gloves Sales Market Share Forecast by Application (2024-2029)
- Figure 82. Global Rescue Gloves Revenue Market Share Forecast by Application (2024-2029)



I would like to order

Product name: Global Rescue Gloves Market Growth 2023-2029

Product link: https://marketpublishers.com/r/G82542687A33EN.html

Price: US\$ 3,660.00 (Single User License / Electronic Delivery)

If you want to order Corporate License or Hard Copy, please, contact our Customer

Service:

info@marketpublishers.com

Payment

To pay by Credit Card (Visa, MasterCard, American Express, PayPal), please, click button on product page https://marketpublishers.com/r/G82542687A33EN.html

To pay by Wire Transfer, please, fill in your contact details in the form below:

First name:	
Last name:	
Email:	
Company:	
Address:	
City:	
Zip code:	
Country:	
Tel:	
Fax:	
Your message:	
	**All fields are required
	Custumer signature

Please, note that by ordering from marketpublishers.com you are agreeing to our Terms & Conditions at https://marketpublishers.com/docs/terms.html

To place an order via fax simply print this form, fill in the information below and fax the completed form to +44 20 7900 3970