

Global Repeater Pipettes Market Growth 2024-2030

https://marketpublishers.com/r/G90F7AC66A66EN.html

Date: June 2024

Pages: 97

Price: US\$ 3,660.00 (Single User License)

ID: G90F7AC66A66EN

Abstracts

The report requires updating with new data and is sent in 48 hours after order is placed.

According to our LPI (LP Information) latest study, the global Repeater Pipettes market size was valued at US\$ million in 2023. With growing demand in downstream market, the Repeater Pipettes is forecast to a readjusted size of US\$ million by 2030 with a CAGR of % during review period.

The research report highlights the growth potential of the global Repeater Pipettes market. Repeater Pipettes are expected to show stable growth in the future market. However, product differentiation, reducing costs, and supply chain optimization remain crucial for the widespread adoption of Repeater Pipettes. Market players need to invest in research and development, forge strategic partnerships, and align their offerings with evolving consumer preferences to capitalize on the immense opportunities presented by the Repeater Pipettes market.

Repeater pipettes / pipette repeaters allow users to dispense precise volumes of liquid in a series without needing to aspirate in between each step. This makes them an ideal choice for pipetting into multiwell plates, dispensing into multiple tubes, or working with difficult sample types, while still maintaining high accuracy and ergonomics.

Key Features:

The report on Repeater Pipettes market reflects various aspects and provide valuable insights into the industry.

Market Size and Growth: The research report provide an overview of the current size and growth of the Repeater Pipettes market. It may include historical data, market segmentation by Type (e.g., Electronic Repeater Pipettes, Manual Repeater Pipettes),



and regional breakdowns.

Market Drivers and Challenges: The report can identify and analyse the factors driving the growth of the Repeater Pipettes market, such as government regulations, environmental concerns, technological advancements, and changing consumer preferences. It can also highlight the challenges faced by the industry, including infrastructure limitations, range anxiety, and high upfront costs.

Competitive Landscape: The research report provides analysis of the competitive landscape within the Repeater Pipettes market. It includes profiles of key players, their market share, strategies, and product offerings. The report can also highlight emerging players and their potential impact on the market.

Technological Developments: The research report can delve into the latest technological developments in the Repeater Pipettes industry. This include advancements in Repeater Pipettes technology, Repeater Pipettes new entrants, Repeater Pipettes new investment, and other innovations that are shaping the future of Repeater Pipettes.

Downstream Procumbent Preference: The report can shed light on customer procumbent behaviour and adoption trends in the Repeater Pipettes market. It includes factors influencing customer ' purchasing decisions, preferences for Repeater Pipettes product.

Government Policies and Incentives: The research report analyse the impact of government policies and incentives on the Repeater Pipettes market. This may include an assessment of regulatory frameworks, subsidies, tax incentives, and other measures aimed at promoting Repeater Pipettes market. The report also evaluates the effectiveness of these policies in driving market growth.

Environmental Impact and Sustainability: The research report assess the environmental impact and sustainability aspects of the Repeater Pipettes market.

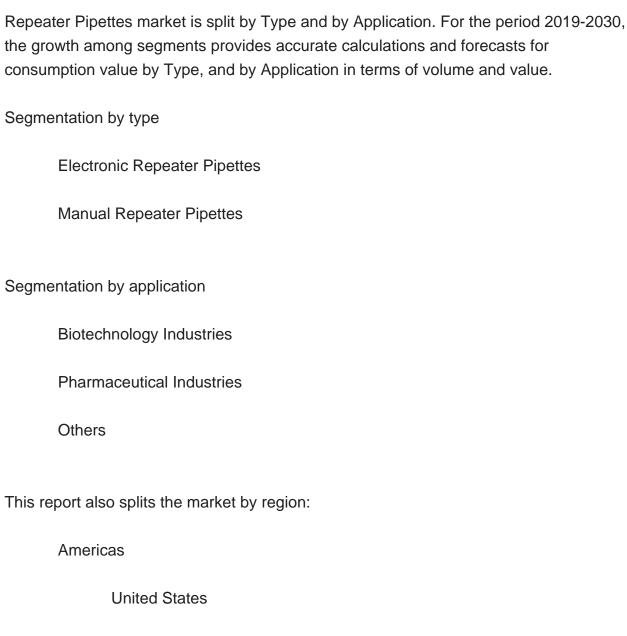
Market Forecasts and Future Outlook: Based on the analysis conducted, the research report provide market forecasts and outlook for the Repeater Pipettes industry. This includes projections of market size, growth rates, regional trends, and predictions on technological advancements and policy developments.

Recommendations and Opportunities: The report conclude with recommendations for



industry stakeholders, policymakers, and investors. It highlights potential opportunities for market players to capitalize on emerging trends, overcome challenges, and contribute to the growth and development of the Repeater Pipettes market.

Market Segmentation:



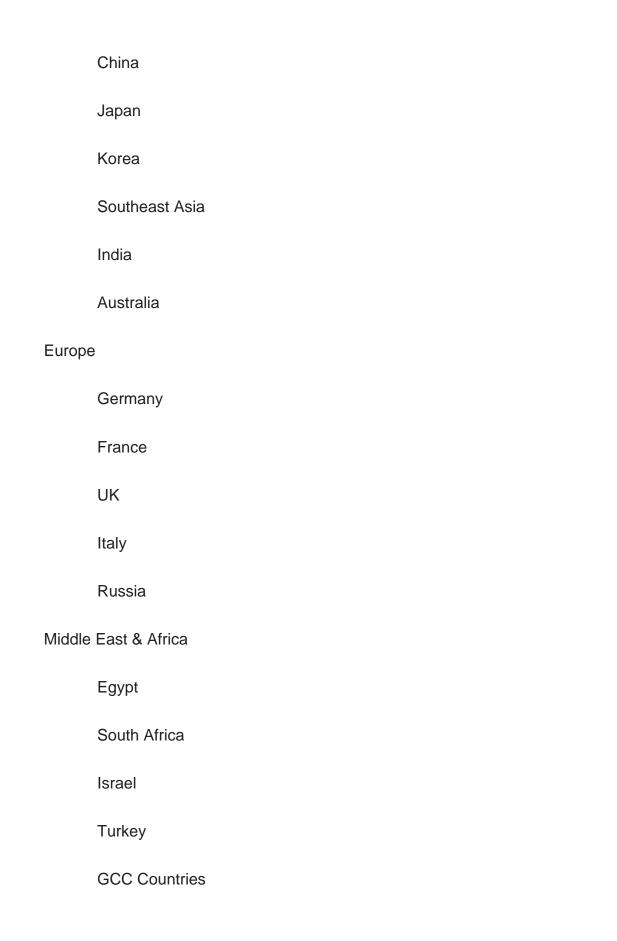
APAC

Canada

Mexico

Brazil

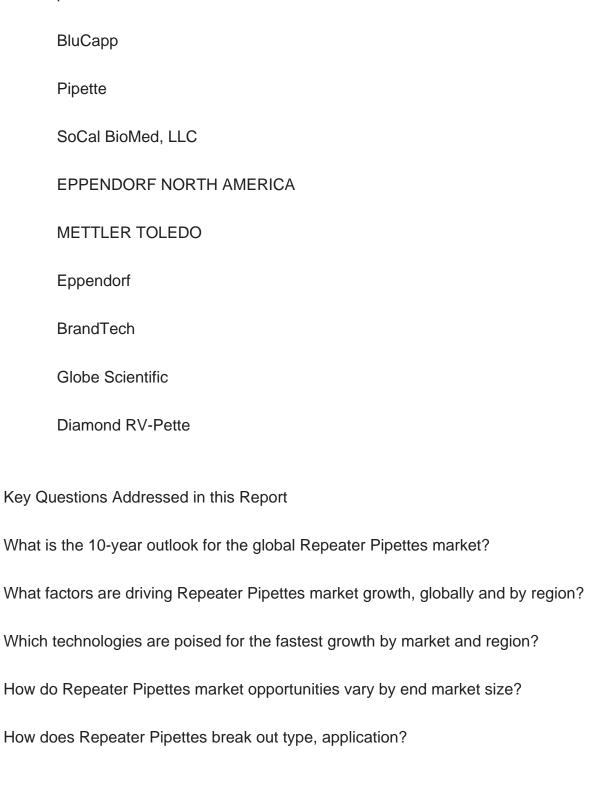




The below companies that are profiled have been selected based on inputs gathered



from primary experts and analyzing the company's coverage, product portfolio, its market penetration.





Contents

1 SCOPE OF THE REPORT

- 1.1 Market Introduction
- 1.2 Years Considered
- 1.3 Research Objectives
- 1.4 Market Research Methodology
- 1.5 Research Process and Data Source
- 1.6 Economic Indicators
- 1.7 Currency Considered
- 1.8 Market Estimation Caveats

2 EXECUTIVE SUMMARY

- 2.1 World Market Overview
 - 2.1.1 Global Repeater Pipettes Annual Sales 2019-2030
- 2.1.2 World Current & Future Analysis for Repeater Pipettes by Geographic Region, 2019, 2023 & 2030
- 2.1.3 World Current & Future Analysis for Repeater Pipettes by Country/Region, 2019, 2023 & 2030
- 2.2 Repeater Pipettes Segment by Type
 - 2.2.1 Electronic Repeater Pipettes
 - 2.2.2 Manual Repeater Pipettes
- 2.3 Repeater Pipettes Sales by Type
 - 2.3.1 Global Repeater Pipettes Sales Market Share by Type (2019-2024)
 - 2.3.2 Global Repeater Pipettes Revenue and Market Share by Type (2019-2024)
 - 2.3.3 Global Repeater Pipettes Sale Price by Type (2019-2024)
- 2.4 Repeater Pipettes Segment by Application
 - 2.4.1 Biotechnology Industries
 - 2.4.2 Pharmaceutical Industries
 - 2.4.3 Others
- 2.5 Repeater Pipettes Sales by Application
 - 2.5.1 Global Repeater Pipettes Sale Market Share by Application (2019-2024)
 - 2.5.2 Global Repeater Pipettes Revenue and Market Share by Application (2019-2024)
 - 2.5.3 Global Repeater Pipettes Sale Price by Application (2019-2024)

3 GLOBAL REPEATER PIPETTES BY COMPANY



- 3.1 Global Repeater Pipettes Breakdown Data by Company
 - 3.1.1 Global Repeater Pipettes Annual Sales by Company (2019-2024)
- 3.1.2 Global Repeater Pipettes Sales Market Share by Company (2019-2024)
- 3.2 Global Repeater Pipettes Annual Revenue by Company (2019-2024)
 - 3.2.1 Global Repeater Pipettes Revenue by Company (2019-2024)
 - 3.2.2 Global Repeater Pipettes Revenue Market Share by Company (2019-2024)
- 3.3 Global Repeater Pipettes Sale Price by Company
- 3.4 Key Manufacturers Repeater Pipettes Producing Area Distribution, Sales Area, Product Type
- 3.4.1 Key Manufacturers Repeater Pipettes Product Location Distribution
- 3.4.2 Players Repeater Pipettes Products Offered
- 3.5 Market Concentration Rate Analysis
 - 3.5.1 Competition Landscape Analysis
- 3.5.2 Concentration Ratio (CR3, CR5 and CR10) & (2019-2024)
- 3.6 New Products and Potential Entrants
- 3.7 Mergers & Acquisitions, Expansion

4 WORLD HISTORIC REVIEW FOR REPEATER PIPETTES BY GEOGRAPHIC REGION

- 4.1 World Historic Repeater Pipettes Market Size by Geographic Region (2019-2024)
- 4.1.1 Global Repeater Pipettes Annual Sales by Geographic Region (2019-2024)
- 4.1.2 Global Repeater Pipettes Annual Revenue by Geographic Region (2019-2024)
- 4.2 World Historic Repeater Pipettes Market Size by Country/Region (2019-2024)
 - 4.2.1 Global Repeater Pipettes Annual Sales by Country/Region (2019-2024)
 - 4.2.2 Global Repeater Pipettes Annual Revenue by Country/Region (2019-2024)
- 4.3 Americas Repeater Pipettes Sales Growth
- 4.4 APAC Repeater Pipettes Sales Growth
- 4.5 Europe Repeater Pipettes Sales Growth
- 4.6 Middle East & Africa Repeater Pipettes Sales Growth

5 AMERICAS

- 5.1 Americas Repeater Pipettes Sales by Country
 - 5.1.1 Americas Repeater Pipettes Sales by Country (2019-2024)
 - 5.1.2 Americas Repeater Pipettes Revenue by Country (2019-2024)
- 5.2 Americas Repeater Pipettes Sales by Type
- 5.3 Americas Repeater Pipettes Sales by Application
- 5.4 United States



- 5.5 Canada
- 5.6 Mexico
- 5.7 Brazil

6 APAC

- 6.1 APAC Repeater Pipettes Sales by Region
 - 6.1.1 APAC Repeater Pipettes Sales by Region (2019-2024)
 - 6.1.2 APAC Repeater Pipettes Revenue by Region (2019-2024)
- 6.2 APAC Repeater Pipettes Sales by Type
- 6.3 APAC Repeater Pipettes Sales by Application
- 6.4 China
- 6.5 Japan
- 6.6 South Korea
- 6.7 Southeast Asia
- 6.8 India
- 6.9 Australia
- 6.10 China Taiwan

7 EUROPE

- 7.1 Europe Repeater Pipettes by Country
 - 7.1.1 Europe Repeater Pipettes Sales by Country (2019-2024)
 - 7.1.2 Europe Repeater Pipettes Revenue by Country (2019-2024)
- 7.2 Europe Repeater Pipettes Sales by Type
- 7.3 Europe Repeater Pipettes Sales by Application
- 7.4 Germany
- 7.5 France
- 7.6 UK
- 7.7 Italy
- 7.8 Russia

8 MIDDLE EAST & AFRICA

- 8.1 Middle East & Africa Repeater Pipettes by Country
 - 8.1.1 Middle East & Africa Repeater Pipettes Sales by Country (2019-2024)
 - 8.1.2 Middle East & Africa Repeater Pipettes Revenue by Country (2019-2024)
- 8.2 Middle East & Africa Repeater Pipettes Sales by Type
- 8.3 Middle East & Africa Repeater Pipettes Sales by Application



- 8.4 Egypt
- 8.5 South Africa
- 8.6 Israel
- 8.7 Turkey
- 8.8 GCC Countries

9 MARKET DRIVERS, CHALLENGES AND TRENDS

- 9.1 Market Drivers & Growth Opportunities
- 9.2 Market Challenges & Risks
- 9.3 Industry Trends

10 MANUFACTURING COST STRUCTURE ANALYSIS

- 10.1 Raw Material and Suppliers
- 10.2 Manufacturing Cost Structure Analysis of Repeater Pipettes
- 10.3 Manufacturing Process Analysis of Repeater Pipettes
- 10.4 Industry Chain Structure of Repeater Pipettes

11 MARKETING, DISTRIBUTORS AND CUSTOMER

- 11.1 Sales Channel
 - 11.1.1 Direct Channels
 - 11.1.2 Indirect Channels
- 11.2 Repeater Pipettes Distributors
- 11.3 Repeater Pipettes Customer

12 WORLD FORECAST REVIEW FOR REPEATER PIPETTES BY GEOGRAPHIC REGION

- 12.1 Global Repeater Pipettes Market Size Forecast by Region
 - 12.1.1 Global Repeater Pipettes Forecast by Region (2025-2030)
- 12.1.2 Global Repeater Pipettes Annual Revenue Forecast by Region (2025-2030)
- 12.2 Americas Forecast by Country
- 12.3 APAC Forecast by Region
- 12.4 Europe Forecast by Country
- 12.5 Middle East & Africa Forecast by Country
- 12.6 Global Repeater Pipettes Forecast by Type
- 12.7 Global Repeater Pipettes Forecast by Application



13 KEY PLAYERS ANALYSIS

13.1 BluCapp	1	3.	1 B	llu	Ca	aß	p
--------------	---	----	-----	-----	----	----	---

- 13.1.1 BluCapp Company Information
- 13.1.2 BluCapp Repeater Pipettes Product Portfolios and Specifications
- 13.1.3 BluCapp Repeater Pipettes Sales, Revenue, Price and Gross Margin (2019-2024)
 - 13.1.4 BluCapp Main Business Overview
 - 13.1.5 BluCapp Latest Developments

13.2 Pipette

- 13.2.1 Pipette Company Information
- 13.2.2 Pipette Repeater Pipettes Product Portfolios and Specifications
- 13.2.3 Pipette Repeater Pipettes Sales, Revenue, Price and Gross Margin (2019-2024)
 - 13.2.4 Pipette Main Business Overview
 - 13.2.5 Pipette Latest Developments
- 13.3 SoCal BioMed, LLC
 - 13.3.1 SoCal BioMed, LLC Company Information
 - 13.3.2 SoCal BioMed, LLC Repeater Pipettes Product Portfolios and Specifications
- 13.3.3 SoCal BioMed, LLC Repeater Pipettes Sales, Revenue, Price and Gross Margin (2019-2024)
 - 13.3.4 SoCal BioMed, LLC Main Business Overview
 - 13.3.5 SoCal BioMed, LLC Latest Developments
- 13.4 EPPENDORF NORTH AMERICA
 - 13.4.1 EPPENDORF NORTH AMERICA Company Information
- 13.4.2 EPPENDORF NORTH AMERICA Repeater Pipettes Product Portfolios and Specifications
- 13.4.3 EPPENDORF NORTH AMERICA Repeater Pipettes Sales, Revenue, Price and Gross Margin (2019-2024)
 - 13.4.4 EPPENDORF NORTH AMERICA Main Business Overview
 - 13.4.5 EPPENDORF NORTH AMERICA Latest Developments
- 13.5 METTLER TOLEDO
 - 13.5.1 METTLER TOLEDO Company Information
 - 13.5.2 METTLER TOLEDO Repeater Pipettes Product Portfolios and Specifications
- 13.5.3 METTLER TOLEDO Repeater Pipettes Sales, Revenue, Price and Gross Margin (2019-2024)
 - 13.5.4 METTLER TOLEDO Main Business Overview
 - 13.5.5 METTLER TOLEDO Latest Developments



13.6 Eppendorf

- 13.6.1 Eppendorf Company Information
- 13.6.2 Eppendorf Repeater Pipettes Product Portfolios and Specifications
- 13.6.3 Eppendorf Repeater Pipettes Sales, Revenue, Price and Gross Margin (2019-2024)
 - 13.6.4 Eppendorf Main Business Overview
 - 13.6.5 Eppendorf Latest Developments
- 13.7 BrandTech
 - 13.7.1 BrandTech Company Information
 - 13.7.2 BrandTech Repeater Pipettes Product Portfolios and Specifications
- 13.7.3 BrandTech Repeater Pipettes Sales, Revenue, Price and Gross Margin (2019-2024)
 - 13.7.4 BrandTech Main Business Overview
 - 13.7.5 BrandTech Latest Developments
- 13.8 Globe Scientific
 - 13.8.1 Globe Scientific Company Information
 - 13.8.2 Globe Scientific Repeater Pipettes Product Portfolios and Specifications
- 13.8.3 Globe Scientific Repeater Pipettes Sales, Revenue, Price and Gross Margin (2019-2024)
 - 13.8.4 Globe Scientific Main Business Overview
 - 13.8.5 Globe Scientific Latest Developments
- 13.9 Diamond RV-Pette
 - 13.9.1 Diamond RV-Pette Company Information
- 13.9.2 Diamond RV-Pette Repeater Pipettes Product Portfolios and Specifications
- 13.9.3 Diamond RV-Pette Repeater Pipettes Sales, Revenue, Price and Gross Margin (2019-2024)
 - 13.9.4 Diamond RV-Pette Main Business Overview
 - 13.9.5 Diamond RV-Pette Latest Developments

14 RESEARCH FINDINGS AND CONCLUSION



List Of Tables

LIST OF TABLES

- Table 1. Repeater Pipettes Annual Sales CAGR by Geographic Region (2019, 2023 &
- 2030) & (\$ millions)
- Table 2. Repeater Pipettes Annual Sales CAGR by Country/Region (2019, 2023 &
- 2030) & (\$ millions)
- Table 3. Major Players of Electronic Repeater Pipettes
- Table 4. Major Players of Manual Repeater Pipettes
- Table 5. Global Repeater Pipettes Sales by Type (2019-2024) & (K Units)
- Table 6. Global Repeater Pipettes Sales Market Share by Type (2019-2024)
- Table 7. Global Repeater Pipettes Revenue by Type (2019-2024) & (\$ million)
- Table 8. Global Repeater Pipettes Revenue Market Share by Type (2019-2024)
- Table 9. Global Repeater Pipettes Sale Price by Type (2019-2024) & (US\$/Unit)
- Table 10. Global Repeater Pipettes Sales by Application (2019-2024) & (K Units)
- Table 11. Global Repeater Pipettes Sales Market Share by Application (2019-2024)
- Table 12. Global Repeater Pipettes Revenue by Application (2019-2024)
- Table 13. Global Repeater Pipettes Revenue Market Share by Application (2019-2024)
- Table 14. Global Repeater Pipettes Sale Price by Application (2019-2024) & (US\$/Unit)
- Table 15. Global Repeater Pipettes Sales by Company (2019-2024) & (K Units)
- Table 16. Global Repeater Pipettes Sales Market Share by Company (2019-2024)
- Table 17. Global Repeater Pipettes Revenue by Company (2019-2024) (\$ Millions)
- Table 18. Global Repeater Pipettes Revenue Market Share by Company (2019-2024)
- Table 19. Global Repeater Pipettes Sale Price by Company (2019-2024) & (US\$/Unit)
- Table 20. Key Manufacturers Repeater Pipettes Producing Area Distribution and Sales Area
- Table 21. Players Repeater Pipettes Products Offered
- Table 22. Repeater Pipettes Concentration Ratio (CR3, CR5 and CR10) & (2019-2024)
- Table 23. New Products and Potential Entrants
- Table 24. Mergers & Acquisitions, Expansion
- Table 25. Global Repeater Pipettes Sales by Geographic Region (2019-2024) & (K Units)
- Table 26. Global Repeater Pipettes Sales Market Share Geographic Region (2019-2024)
- Table 27. Global Repeater Pipettes Revenue by Geographic Region (2019-2024) & (\$ millions)
- Table 28. Global Repeater Pipettes Revenue Market Share by Geographic Region (2019-2024)



- Table 29. Global Repeater Pipettes Sales by Country/Region (2019-2024) & (K Units)
- Table 30. Global Repeater Pipettes Sales Market Share by Country/Region (2019-2024)
- Table 31. Global Repeater Pipettes Revenue by Country/Region (2019-2024) & (\$ millions)
- Table 32. Global Repeater Pipettes Revenue Market Share by Country/Region (2019-2024)
- Table 33. Americas Repeater Pipettes Sales by Country (2019-2024) & (K Units)
- Table 34. Americas Repeater Pipettes Sales Market Share by Country (2019-2024)
- Table 35. Americas Repeater Pipettes Revenue by Country (2019-2024) & (\$ Millions)
- Table 36. Americas Repeater Pipettes Revenue Market Share by Country (2019-2024)
- Table 37. Americas Repeater Pipettes Sales by Type (2019-2024) & (K Units)
- Table 38. Americas Repeater Pipettes Sales by Application (2019-2024) & (K Units)
- Table 39. APAC Repeater Pipettes Sales by Region (2019-2024) & (K Units)
- Table 40. APAC Repeater Pipettes Sales Market Share by Region (2019-2024)
- Table 41. APAC Repeater Pipettes Revenue by Region (2019-2024) & (\$ Millions)
- Table 42. APAC Repeater Pipettes Revenue Market Share by Region (2019-2024)
- Table 43. APAC Repeater Pipettes Sales by Type (2019-2024) & (K Units)
- Table 44. APAC Repeater Pipettes Sales by Application (2019-2024) & (K Units)
- Table 45. Europe Repeater Pipettes Sales by Country (2019-2024) & (K Units)
- Table 46. Europe Repeater Pipettes Sales Market Share by Country (2019-2024)
- Table 47. Europe Repeater Pipettes Revenue by Country (2019-2024) & (\$ Millions)
- Table 48. Europe Repeater Pipettes Revenue Market Share by Country (2019-2024)
- Table 49. Europe Repeater Pipettes Sales by Type (2019-2024) & (K Units)
- Table 50. Europe Repeater Pipettes Sales by Application (2019-2024) & (K Units)
- Table 51. Middle East & Africa Repeater Pipettes Sales by Country (2019-2024) & (K Units)
- Table 52. Middle East & Africa Repeater Pipettes Sales Market Share by Country (2019-2024)
- Table 53. Middle East & Africa Repeater Pipettes Revenue by Country (2019-2024) & (\$ Millions)
- Table 54. Middle East & Africa Repeater Pipettes Revenue Market Share by Country (2019-2024)
- Table 55. Middle East & Africa Repeater Pipettes Sales by Type (2019-2024) & (K Units)
- Table 56. Middle East & Africa Repeater Pipettes Sales by Application (2019-2024) & (K Units)
- Table 57. Key Market Drivers & Growth Opportunities of Repeater Pipettes
- Table 58. Key Market Challenges & Risks of Repeater Pipettes
- Table 59. Key Industry Trends of Repeater Pipettes



- Table 60. Repeater Pipettes Raw Material
- Table 61. Key Suppliers of Raw Materials
- Table 62. Repeater Pipettes Distributors List
- Table 63. Repeater Pipettes Customer List
- Table 64. Global Repeater Pipettes Sales Forecast by Region (2025-2030) & (K Units)
- Table 65. Global Repeater Pipettes Revenue Forecast by Region (2025-2030) & (\$ millions)
- Table 66. Americas Repeater Pipettes Sales Forecast by Country (2025-2030) & (K Units)
- Table 67. Americas Repeater Pipettes Revenue Forecast by Country (2025-2030) & (\$ millions)
- Table 68. APAC Repeater Pipettes Sales Forecast by Region (2025-2030) & (K Units)
- Table 69. APAC Repeater Pipettes Revenue Forecast by Region (2025-2030) & (\$ millions)
- Table 70. Europe Repeater Pipettes Sales Forecast by Country (2025-2030) & (K Units)
- Table 71. Europe Repeater Pipettes Revenue Forecast by Country (2025-2030) & (\$ millions)
- Table 72. Middle East & Africa Repeater Pipettes Sales Forecast by Country (2025-2030) & (K Units)
- Table 73. Middle East & Africa Repeater Pipettes Revenue Forecast by Country (2025-2030) & (\$ millions)
- Table 74. Global Repeater Pipettes Sales Forecast by Type (2025-2030) & (K Units)
- Table 75. Global Repeater Pipettes Revenue Forecast by Type (2025-2030) & (\$ Millions)
- Table 76. Global Repeater Pipettes Sales Forecast by Application (2025-2030) & (K Units)
- Table 77. Global Repeater Pipettes Revenue Forecast by Application (2025-2030) & (\$ Millions)
- Table 78. BluCapp Basic Information, Repeater Pipettes Manufacturing Base, Sales Area and Its Competitors
- Table 79. BluCapp Repeater Pipettes Product Portfolios and Specifications
- Table 80. BluCapp Repeater Pipettes Sales (K Units), Revenue (\$ Million), Price (US\$/Unit) and Gross Margin (2019-2024)
- Table 81. BluCapp Main Business
- Table 82. BluCapp Latest Developments
- Table 83. Pipette Basic Information, Repeater Pipettes Manufacturing Base, Sales Area and Its Competitors
- Table 84. Pipette Repeater Pipettes Product Portfolios and Specifications
- Table 85. Pipette Repeater Pipettes Sales (K Units), Revenue (\$ Million), Price



(US\$/Unit) and Gross Margin (2019-2024)

Table 86. Pipette Main Business

Table 87. Pipette Latest Developments

Table 88. SoCal BioMed, LLC Basic Information, Repeater Pipettes Manufacturing

Base, Sales Area and Its Competitors

Table 89. SoCal BioMed, LLC Repeater Pipettes Product Portfolios and Specifications

Table 90. SoCal BioMed, LLC Repeater Pipettes Sales (K Units), Revenue (\$ Million),

Price (US\$/Unit) and Gross Margin (2019-2024)

Table 91. SoCal BioMed, LLC Main Business

Table 92. SoCal BioMed, LLC Latest Developments

Table 93. EPPENDORF NORTH AMERICA Basic Information, Repeater Pipettes

Manufacturing Base, Sales Area and Its Competitors

Table 94. EPPENDORF NORTH AMERICA Repeater Pipettes Product Portfolios and Specifications

Table 95. EPPENDORF NORTH AMERICA Repeater Pipettes Sales (K Units),

Revenue (\$ Million), Price (US\$/Unit) and Gross Margin (2019-2024)

Table 96. EPPENDORF NORTH AMERICA Main Business

Table 97. EPPENDORF NORTH AMERICA Latest Developments

Table 98. METTLER TOLEDO Basic Information, Repeater Pipettes Manufacturing

Base, Sales Area and Its Competitors

Table 99. METTLER TOLEDO Repeater Pipettes Product Portfolios and Specifications

Table 100. METTLER TOLEDO Repeater Pipettes Sales (K Units), Revenue (\$ Million),

Price (US\$/Unit) and Gross Margin (2019-2024)

Table 101. METTLER TOLEDO Main Business

Table 102. METTLER TOLEDO Latest Developments

Table 103. Eppendorf Basic Information, Repeater Pipettes Manufacturing Base, Sales Area and Its Competitors

Table 104. Eppendorf Repeater Pipettes Product Portfolios and Specifications

Table 105. Eppendorf Repeater Pipettes Sales (K Units), Revenue (\$ Million), Price

(US\$/Unit) and Gross Margin (2019-2024)

Table 106. Eppendorf Main Business

Table 107. Eppendorf Latest Developments

Table 108. BrandTech Basic Information, Repeater Pipettes Manufacturing Base, Sales Area and Its Competitors

Table 109. BrandTech Repeater Pipettes Product Portfolios and Specifications

Table 110. BrandTech Repeater Pipettes Sales (K Units), Revenue (\$ Million), Price

(US\$/Unit) and Gross Margin (2019-2024)

Table 111. BrandTech Main Business

Table 112. BrandTech Latest Developments



Table 113. Globe Scientific Basic Information, Repeater Pipettes Manufacturing Base, Sales Area and Its Competitors

Table 114. Globe Scientific Repeater Pipettes Product Portfolios and Specifications

Table 115. Globe Scientific Repeater Pipettes Sales (K Units), Revenue (\$ Million),

Price (US\$/Unit) and Gross Margin (2019-2024)

Table 116. Globe Scientific Main Business

Table 117. Globe Scientific Latest Developments

Table 118. Diamond RV-Pette Basic Information, Repeater Pipettes Manufacturing

Base, Sales Area and Its Competitors

Table 119. Diamond RV-Pette Repeater Pipettes Product Portfolios and Specifications

Table 120. Diamond RV-Pette Repeater Pipettes Sales (K Units), Revenue (\$ Million),

Price (US\$/Unit) and Gross Margin (2019-2024)

Table 121. Diamond RV-Pette Main Business

Table 122. Diamond RV-Pette Latest Developments



List Of Figures

LIST OF FIGURES

- Figure 1. Picture of Repeater Pipettes
- Figure 2. Repeater Pipettes Report Years Considered
- Figure 3. Research Objectives
- Figure 4. Research Methodology
- Figure 5. Research Process and Data Source
- Figure 6. Global Repeater Pipettes Sales Growth Rate 2019-2030 (K Units)
- Figure 7. Global Repeater Pipettes Revenue Growth Rate 2019-2030 (\$ Millions)
- Figure 8. Repeater Pipettes Sales by Region (2019, 2023 & 2030) & (\$ Millions)
- Figure 9. Product Picture of Electronic Repeater Pipettes
- Figure 10. Product Picture of Manual Repeater Pipettes
- Figure 11. Global Repeater Pipettes Sales Market Share by Type in 2023
- Figure 12. Global Repeater Pipettes Revenue Market Share by Type (2019-2024)
- Figure 13. Repeater Pipettes Consumed in Biotechnology Industries
- Figure 14. Global Repeater Pipettes Market: Biotechnology Industries (2019-2024) & (K Units)
- Figure 15. Repeater Pipettes Consumed in Pharmaceutical Industries
- Figure 16. Global Repeater Pipettes Market: Pharmaceutical Industries (2019-2024) & (K Units)
- Figure 17. Repeater Pipettes Consumed in Others
- Figure 18. Global Repeater Pipettes Market: Others (2019-2024) & (K Units)
- Figure 19. Global Repeater Pipettes Sales Market Share by Application (2023)
- Figure 20. Global Repeater Pipettes Revenue Market Share by Application in 2023
- Figure 21. Repeater Pipettes Sales Market by Company in 2023 (K Units)
- Figure 22. Global Repeater Pipettes Sales Market Share by Company in 2023
- Figure 23. Repeater Pipettes Revenue Market by Company in 2023 (\$ Million)
- Figure 24. Global Repeater Pipettes Revenue Market Share by Company in 2023
- Figure 25. Global Repeater Pipettes Sales Market Share by Geographic Region (2019-2024)
- Figure 26. Global Repeater Pipettes Revenue Market Share by Geographic Region in 2023
- Figure 27. Americas Repeater Pipettes Sales 2019-2024 (K Units)
- Figure 28. Americas Repeater Pipettes Revenue 2019-2024 (\$ Millions)
- Figure 29. APAC Repeater Pipettes Sales 2019-2024 (K Units)
- Figure 30. APAC Repeater Pipettes Revenue 2019-2024 (\$ Millions)
- Figure 31. Europe Repeater Pipettes Sales 2019-2024 (K Units)



- Figure 32. Europe Repeater Pipettes Revenue 2019-2024 (\$ Millions)
- Figure 33. Middle East & Africa Repeater Pipettes Sales 2019-2024 (K Units)
- Figure 34. Middle East & Africa Repeater Pipettes Revenue 2019-2024 (\$ Millions)
- Figure 35. Americas Repeater Pipettes Sales Market Share by Country in 2023
- Figure 36. Americas Repeater Pipettes Revenue Market Share by Country in 2023
- Figure 37. Americas Repeater Pipettes Sales Market Share by Type (2019-2024)
- Figure 38. Americas Repeater Pipettes Sales Market Share by Application (2019-2024)
- Figure 39. United States Repeater Pipettes Revenue Growth 2019-2024 (\$ Millions)
- Figure 40. Canada Repeater Pipettes Revenue Growth 2019-2024 (\$ Millions)
- Figure 41. Mexico Repeater Pipettes Revenue Growth 2019-2024 (\$ Millions)
- Figure 42. Brazil Repeater Pipettes Revenue Growth 2019-2024 (\$ Millions)
- Figure 43. APAC Repeater Pipettes Sales Market Share by Region in 2023
- Figure 44. APAC Repeater Pipettes Revenue Market Share by Regions in 2023
- Figure 45. APAC Repeater Pipettes Sales Market Share by Type (2019-2024)
- Figure 46. APAC Repeater Pipettes Sales Market Share by Application (2019-2024)
- Figure 47. China Repeater Pipettes Revenue Growth 2019-2024 (\$ Millions)
- Figure 48. Japan Repeater Pipettes Revenue Growth 2019-2024 (\$ Millions)
- Figure 49. South Korea Repeater Pipettes Revenue Growth 2019-2024 (\$ Millions)
- Figure 50. Southeast Asia Repeater Pipettes Revenue Growth 2019-2024 (\$ Millions)
- Figure 51. India Repeater Pipettes Revenue Growth 2019-2024 (\$ Millions)
- Figure 52. Australia Repeater Pipettes Revenue Growth 2019-2024 (\$ Millions)
- Figure 53. China Taiwan Repeater Pipettes Revenue Growth 2019-2024 (\$ Millions)
- Figure 54. Europe Repeater Pipettes Sales Market Share by Country in 2023
- Figure 55. Europe Repeater Pipettes Revenue Market Share by Country in 2023
- Figure 56. Europe Repeater Pipettes Sales Market Share by Type (2019-2024)
- Figure 57. Europe Repeater Pipettes Sales Market Share by Application (2019-2024)
- Figure 58. Germany Repeater Pipettes Revenue Growth 2019-2024 (\$ Millions)
- Figure 59. France Repeater Pipettes Revenue Growth 2019-2024 (\$ Millions)
- Figure 60. UK Repeater Pipettes Revenue Growth 2019-2024 (\$ Millions)
- Figure 61. Italy Repeater Pipettes Revenue Growth 2019-2024 (\$ Millions)
- Figure 62. Russia Repeater Pipettes Revenue Growth 2019-2024 (\$ Millions)
- Figure 63. Middle East & Africa Repeater Pipettes Sales Market Share by Country in 2023
- Figure 64. Middle East & Africa Repeater Pipettes Revenue Market Share by Country in 2023
- Figure 65. Middle East & Africa Repeater Pipettes Sales Market Share by Type (2019-2024)
- Figure 66. Middle East & Africa Repeater Pipettes Sales Market Share by Application (2019-2024)



- Figure 67. Egypt Repeater Pipettes Revenue Growth 2019-2024 (\$ Millions)
- Figure 68. South Africa Repeater Pipettes Revenue Growth 2019-2024 (\$ Millions)
- Figure 69. Israel Repeater Pipettes Revenue Growth 2019-2024 (\$ Millions)
- Figure 70. Turkey Repeater Pipettes Revenue Growth 2019-2024 (\$ Millions)
- Figure 71. GCC Country Repeater Pipettes Revenue Growth 2019-2024 (\$ Millions)
- Figure 72. Manufacturing Cost Structure Analysis of Repeater Pipettes in 2023
- Figure 73. Manufacturing Process Analysis of Repeater Pipettes
- Figure 74. Industry Chain Structure of Repeater Pipettes
- Figure 75. Channels of Distribution
- Figure 76. Global Repeater Pipettes Sales Market Forecast by Region (2025-2030)
- Figure 77. Global Repeater Pipettes Revenue Market Share Forecast by Region (2025-2030)
- Figure 78. Global Repeater Pipettes Sales Market Share Forecast by Type (2025-2030)
- Figure 79. Global Repeater Pipettes Revenue Market Share Forecast by Type (2025-2030)
- Figure 80. Global Repeater Pipettes Sales Market Share Forecast by Application (2025-2030)
- Figure 81. Global Repeater Pipettes Revenue Market Share Forecast by Application (2025-2030)



I would like to order

Product name: Global Repeater Pipettes Market Growth 2024-2030

Product link: https://marketpublishers.com/r/G90F7AC66A66EN.html

Price: US\$ 3,660.00 (Single User License / Electronic Delivery)

If you want to order Corporate License or Hard Copy, please, contact our Customer

Service:

info@marketpublishers.com

Payment

To pay by Credit Card (Visa, MasterCard, American Express, PayPal), please, click button on product page https://marketpublishers.com/r/G90F7AC66A66EN.html

To pay by Wire Transfer, please, fill in your contact details in the form below:

First name:	
Last name:	
Email:	
Company:	
Address:	
City:	
Zip code:	
Country:	
Tel:	
Fax:	
Your message:	
	**All fields are required
	Custumer signature

Please, note that by ordering from marketpublishers.com you are agreeing to our Terms & Conditions at https://marketpublishers.com/docs/terms.html

To place an order via fax simply print this form, fill in the information below and fax the completed form to +44 20 7900 3970