

# Global Remote Monitoring Network Control Keyboard Market Growth 2023-2029

https://marketpublishers.com/r/G05F74822BE2EN.html

Date: March 2023

Pages: 101

Price: US\$ 3,660.00 (Single User License)

ID: G05F74822BE2EN

### **Abstracts**

The report requires updating with new data and is sent in 48 hours after order is placed.

The global Remote Monitoring Network Control Keyboard market size is projected to grow from US\$ million in 2022 to US\$ million in 2029; it is expected to grow at a CAGR of % from 2023 to 2029.

United States market for Remote Monitoring Network Control Keyboard is estimated to increase from US\$ million in 2022 to US\$ million by 2029, at a CAGR of % from 2023 through 2029.

China market for Remote Monitoring Network Control Keyboard is estimated to increase from US\$ million in 2022 to US\$ million by 2029, at a CAGR of % from 2023 through 2029.

Europe market for Remote Monitoring Network Control Keyboard is estimated to increase from US\$ million in 2022 to US\$ million by 2029, at a CAGR of % from 2023 through 2029.

Global key Remote Monitoring Network Control Keyboard players cover Aci Farfisa Intercoms, Honeywell Security, VIMAR, AXIS COMMUNICATIONS, videotec, Tyco Residential, Bosch Security Systems, Pelco and Vivotek, etc. In terms of revenue, the global two largest companies occupied for a share nearly % in 2022.

The control keyboard can conveniently control the video source on the wall, and cooperate with the front-end equipment and platform equipment to realize point control and playback. It is an integrated management platform for small management centers



and a control terminal for large management centers.

LPI (LP Information)' newest research report, the "Remote Monitoring Network Control Keyboard Industry Forecast" looks at past sales and reviews total world Remote Monitoring Network Control Keyboard sales in 2022, providing a comprehensive analysis by region and market sector of projected Remote Monitoring Network Control Keyboard sales for 2023 through 2029. With Remote Monitoring Network Control Keyboard sales broken down by region, market sector and sub-sector, this report provides a detailed analysis in US\$ millions of the world Remote Monitoring Network Control Keyboard industry.

This Insight Report provides a comprehensive analysis of the global Remote Monitoring Network Control Keyboard landscape and highlights key trends related to product segmentation, company formation, revenue, and market share, latest development, and M&A activity. This report also analyzes the strategies of leading global companies with a focus on Remote Monitoring Network Control Keyboard portfolios and capabilities, market entry strategies, market positions, and geographic footprints, to better understand these firms' unique position in an accelerating global Remote Monitoring Network Control Keyboard market.

This Insight Report evaluates the key market trends, drivers, and affecting factors shaping the global outlook for Remote Monitoring Network Control Keyboard and breaks down the forecast by type, by application, geography, and market size to highlight emerging pockets of opportunity. With a transparent methodology based on hundreds of bottom-up qualitative and quantitative market inputs, this study forecast offers a highly nuanced view of the current state and future trajectory in the global Remote Monitoring Network Control Keyboard.

This report presents a comprehensive overview, market shares, and growth opportunities of Remote Monitoring Network Control Keyboard market by product type, application, key manufacturers and key regions and countries.

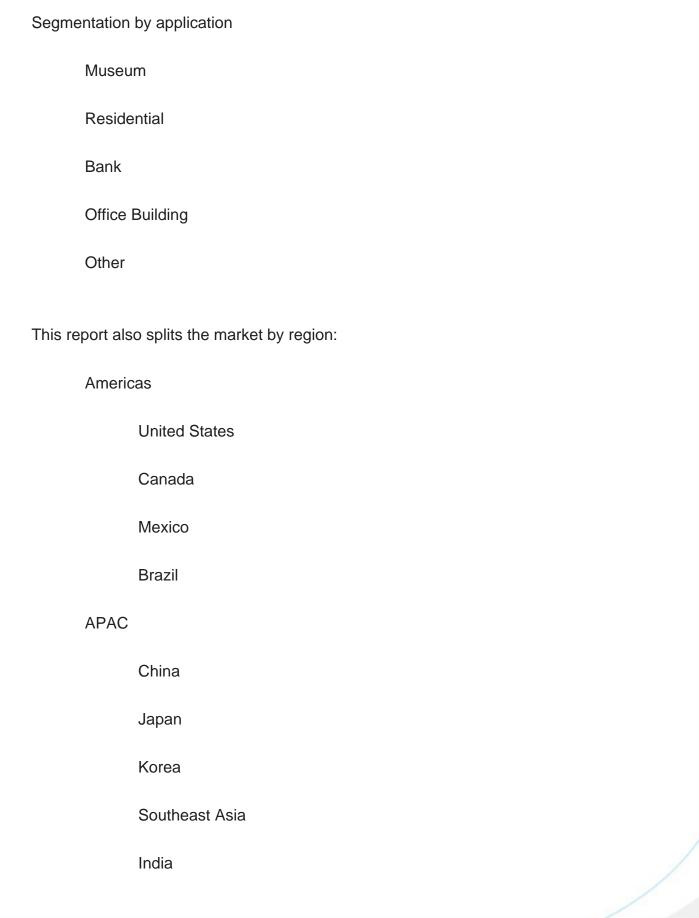
Market Segmentation:

Segmentation by type

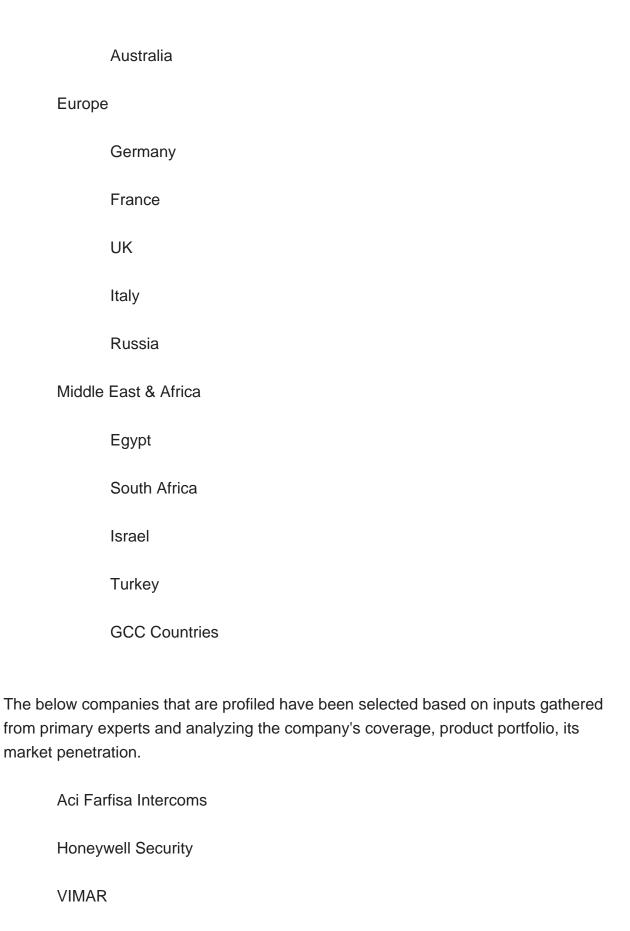
**Touch Screen** 

Keyboard



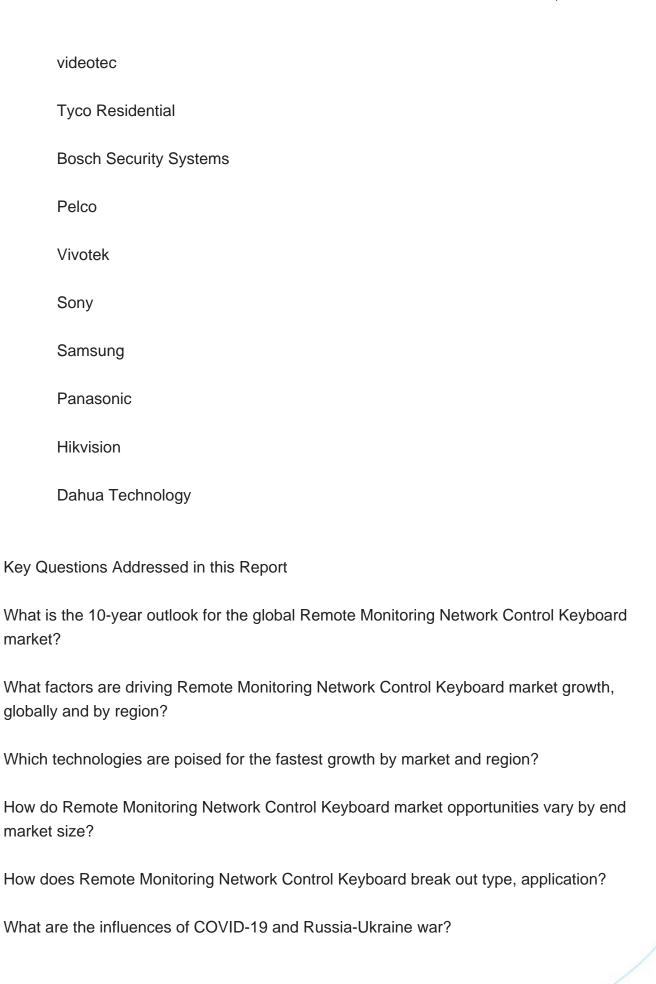






**AXIS COMMUNICATIONS** 







### **Contents**

#### 1 SCOPE OF THE REPORT

- 1.1 Market Introduction
- 1.2 Years Considered
- 1.3 Research Objectives
- 1.4 Market Research Methodology
- 1.5 Research Process and Data Source
- 1.6 Economic Indicators
- 1.7 Currency Considered
- 1.8 Market Estimation Caveats

#### **2 EXECUTIVE SUMMARY**

- 2.1 World Market Overview
- 2.1.1 Global Remote Monitoring Network Control Keyboard Annual Sales 2018-2029
- 2.1.2 World Current & Future Analysis for Remote Monitoring Network Control Keyboard by Geographic Region, 2018, 2022 & 2029
- 2.1.3 World Current & Future Analysis for Remote Monitoring Network Control Keyboard by Country/Region, 2018, 2022 & 2029
- 2.2 Remote Monitoring Network Control Keyboard Segment by Type
  - 2.2.1 Touch Screen
  - 2.2.2 Keyboard
- 2.3 Remote Monitoring Network Control Keyboard Sales by Type
- 2.3.1 Global Remote Monitoring Network Control Keyboard Sales Market Share by Type (2018-2023)
- 2.3.2 Global Remote Monitoring Network Control Keyboard Revenue and Market Share by Type (2018-2023)
- 2.3.3 Global Remote Monitoring Network Control Keyboard Sale Price by Type (2018-2023)
- 2.4 Remote Monitoring Network Control Keyboard Segment by Application
  - 2.4.1 Museum
  - 2.4.2 Residential
  - 2.4.3 Bank
  - 2.4.4 Office Building
  - 2.4.5 Other
- 2.5 Remote Monitoring Network Control Keyboard Sales by Application
- 2.5.1 Global Remote Monitoring Network Control Keyboard Sale Market Share by



Application (2018-2023)

- 2.5.2 Global Remote Monitoring Network Control Keyboard Revenue and Market Share by Application (2018-2023)
- 2.5.3 Global Remote Monitoring Network Control Keyboard Sale Price by Application (2018-2023)

# 3 GLOBAL REMOTE MONITORING NETWORK CONTROL KEYBOARD BY COMPANY

- 3.1 Global Remote Monitoring Network Control Keyboard Breakdown Data by Company
- 3.1.1 Global Remote Monitoring Network Control Keyboard Annual Sales by Company (2018-2023)
- 3.1.2 Global Remote Monitoring Network Control Keyboard Sales Market Share by Company (2018-2023)
- 3.2 Global Remote Monitoring Network Control Keyboard Annual Revenue by Company (2018-2023)
- 3.2.1 Global Remote Monitoring Network Control Keyboard Revenue by Company (2018-2023)
- 3.2.2 Global Remote Monitoring Network Control Keyboard Revenue Market Share by Company (2018-2023)
- 3.3 Global Remote Monitoring Network Control Keyboard Sale Price by Company
- 3.4 Key Manufacturers Remote Monitoring Network Control Keyboard Producing Area Distribution, Sales Area, Product Type
- 3.4.1 Key Manufacturers Remote Monitoring Network Control Keyboard Product Location Distribution
- 3.4.2 Players Remote Monitoring Network Control Keyboard Products Offered
- 3.5 Market Concentration Rate Analysis
  - 3.5.1 Competition Landscape Analysis
  - 3.5.2 Concentration Ratio (CR3, CR5 and CR10) & (2018-2023)
- 3.6 New Products and Potential Entrants
- 3.7 Mergers & Acquisitions, Expansion

# 4 WORLD HISTORIC REVIEW FOR REMOTE MONITORING NETWORK CONTROL KEYBOARD BY GEOGRAPHIC REGION

- 4.1 World Historic Remote Monitoring Network Control Keyboard Market Size by Geographic Region (2018-2023)
- 4.1.1 Global Remote Monitoring Network Control Keyboard Annual Sales by Geographic Region (2018-2023)



- 4.1.2 Global Remote Monitoring Network Control Keyboard Annual Revenue by Geographic Region (2018-2023)
- 4.2 World Historic Remote Monitoring Network Control Keyboard Market Size by Country/Region (2018-2023)
- 4.2.1 Global Remote Monitoring Network Control Keyboard Annual Sales by Country/Region (2018-2023)
- 4.2.2 Global Remote Monitoring Network Control Keyboard Annual Revenue by Country/Region (2018-2023)
- 4.3 Americas Remote Monitoring Network Control Keyboard Sales Growth
- 4.4 APAC Remote Monitoring Network Control Keyboard Sales Growth
- 4.5 Europe Remote Monitoring Network Control Keyboard Sales Growth
- 4.6 Middle East & Africa Remote Monitoring Network Control Keyboard Sales Growth

#### **5 AMERICAS**

- 5.1 Americas Remote Monitoring Network Control Keyboard Sales by Country
- 5.1.1 Americas Remote Monitoring Network Control Keyboard Sales by Country (2018-2023)
- 5.1.2 Americas Remote Monitoring Network Control Keyboard Revenue by Country (2018-2023)
- 5.2 Americas Remote Monitoring Network Control Keyboard Sales by Type
- 5.3 Americas Remote Monitoring Network Control Keyboard Sales by Application
- 5.4 United States
- 5.5 Canada
- 5.6 Mexico
- 5.7 Brazil

#### 6 APAC

- 6.1 APAC Remote Monitoring Network Control Keyboard Sales by Region
- 6.1.1 APAC Remote Monitoring Network Control Keyboard Sales by Region (2018-2023)
- 6.1.2 APAC Remote Monitoring Network Control Keyboard Revenue by Region (2018-2023)
- 6.2 APAC Remote Monitoring Network Control Keyboard Sales by Type
- 6.3 APAC Remote Monitoring Network Control Keyboard Sales by Application
- 6.4 China
- 6.5 Japan
- 6.6 South Korea



- 6.7 Southeast Asia
- 6.8 India
- 6.9 Australia
- 6.10 China Taiwan

#### **7 EUROPE**

- 7.1 Europe Remote Monitoring Network Control Keyboard by Country
- 7.1.1 Europe Remote Monitoring Network Control Keyboard Sales by Country (2018-2023)
- 7.1.2 Europe Remote Monitoring Network Control Keyboard Revenue by Country (2018-2023)
- 7.2 Europe Remote Monitoring Network Control Keyboard Sales by Type
- 7.3 Europe Remote Monitoring Network Control Keyboard Sales by Application
- 7.4 Germany
- 7.5 France
- 7.6 UK
- 7.7 Italy
- 7.8 Russia

#### **8 MIDDLE EAST & AFRICA**

- 8.1 Middle East & Africa Remote Monitoring Network Control Keyboard by Country
- 8.1.1 Middle East & Africa Remote Monitoring Network Control Keyboard Sales by Country (2018-2023)
- 8.1.2 Middle East & Africa Remote Monitoring Network Control Keyboard Revenue by Country (2018-2023)
- 8.2 Middle East & Africa Remote Monitoring Network Control Keyboard Sales by Type
- 8.3 Middle East & Africa Remote Monitoring Network Control Keyboard Sales by Application
- 8.4 Egypt
- 8.5 South Africa
- 8.6 Israel
- 8.7 Turkey
- 8.8 GCC Countries

#### 9 MARKET DRIVERS, CHALLENGES AND TRENDS

9.1 Market Drivers & Growth Opportunities



- 9.2 Market Challenges & Risks
- 9.3 Industry Trends

#### 10 MANUFACTURING COST STRUCTURE ANALYSIS

- 10.1 Raw Material and Suppliers
- 10.2 Manufacturing Cost Structure Analysis of Remote Monitoring Network Control Keyboard
- 10.3 Manufacturing Process Analysis of Remote Monitoring Network Control Keyboard
- 10.4 Industry Chain Structure of Remote Monitoring Network Control Keyboard

#### 11 MARKETING, DISTRIBUTORS AND CUSTOMER

- 11.1 Sales Channel
  - 11.1.1 Direct Channels
  - 11.1.2 Indirect Channels
- 11.2 Remote Monitoring Network Control Keyboard Distributors
- 11.3 Remote Monitoring Network Control Keyboard Customer

# 12 WORLD FORECAST REVIEW FOR REMOTE MONITORING NETWORK CONTROL KEYBOARD BY GEOGRAPHIC REGION

- 12.1 Global Remote Monitoring Network Control Keyboard Market Size Forecast by Region
- 12.1.1 Global Remote Monitoring Network Control Keyboard Forecast by Region (2024-2029)
- 12.1.2 Global Remote Monitoring Network Control Keyboard Annual Revenue Forecast by Region (2024-2029)
- 12.2 Americas Forecast by Country
- 12.3 APAC Forecast by Region
- 12.4 Europe Forecast by Country
- 12.5 Middle East & Africa Forecast by Country
- 12.6 Global Remote Monitoring Network Control Keyboard Forecast by Type
- 12.7 Global Remote Monitoring Network Control Keyboard Forecast by Application

#### 13 KEY PLAYERS ANALYSIS

- 13.1 Aci Farfisa Intercoms
  - 13.1.1 Aci Farfisa Intercoms Company Information



- 13.1.2 Aci Farfisa Intercoms Remote Monitoring Network Control Keyboard Product Portfolios and Specifications
- 13.1.3 Aci Farfisa Intercoms Remote Monitoring Network Control Keyboard Sales, Revenue, Price and Gross Margin (2018-2023)
  - 13.1.4 Aci Farfisa Intercoms Main Business Overview
  - 13.1.5 Aci Farfisa Intercoms Latest Developments
- 13.2 Honeywell Security
  - 13.2.1 Honeywell Security Company Information
- 13.2.2 Honeywell Security Remote Monitoring Network Control Keyboard Product Portfolios and Specifications
- 13.2.3 Honeywell Security Remote Monitoring Network Control Keyboard Sales, Revenue, Price and Gross Margin (2018-2023)
  - 13.2.4 Honeywell Security Main Business Overview
  - 13.2.5 Honeywell Security Latest Developments
- **13.3 VIMAR** 
  - 13.3.1 VIMAR Company Information
- 13.3.2 VIMAR Remote Monitoring Network Control Keyboard Product Portfolios and Specifications
- 13.3.3 VIMAR Remote Monitoring Network Control Keyboard Sales, Revenue, Price and Gross Margin (2018-2023)
  - 13.3.4 VIMAR Main Business Overview
  - 13.3.5 VIMAR Latest Developments
- 13.4 AXIS COMMUNICATIONS
  - 13.4.1 AXIS COMMUNICATIONS Company Information
- 13.4.2 AXIS COMMUNICATIONS Remote Monitoring Network Control Keyboard Product Portfolios and Specifications
- 13.4.3 AXIS COMMUNICATIONS Remote Monitoring Network Control Keyboard Sales, Revenue, Price and Gross Margin (2018-2023)
  - 13.4.4 AXIS COMMUNICATIONS Main Business Overview
  - 13.4.5 AXIS COMMUNICATIONS Latest Developments
- 13.5 videotec
  - 13.5.1 videotec Company Information
- 13.5.2 videotec Remote Monitoring Network Control Keyboard Product Portfolios and Specifications
- 13.5.3 videotec Remote Monitoring Network Control Keyboard Sales, Revenue, Price and Gross Margin (2018-2023)
  - 13.5.4 videotec Main Business Overview
  - 13.5.5 videotec Latest Developments
- 13.6 Tyco Residential



- 13.6.1 Tyco Residential Company Information
- 13.6.2 Tyco Residential Remote Monitoring Network Control Keyboard Product Portfolios and Specifications
  - 13.6.3 Tyco Residential Remote Monitoring Network Control Keyboard Sales,

Revenue, Price and Gross Margin (2018-2023)

- 13.6.4 Tyco Residential Main Business Overview
- 13.6.5 Tyco Residential Latest Developments
- 13.7 Bosch Security Systems
  - 13.7.1 Bosch Security Systems Company Information
- 13.7.2 Bosch Security Systems Remote Monitoring Network Control Keyboard Product Portfolios and Specifications
- 13.7.3 Bosch Security Systems Remote Monitoring Network Control Keyboard Sales, Revenue, Price and Gross Margin (2018-2023)
- 13.7.4 Bosch Security Systems Main Business Overview
- 13.7.5 Bosch Security Systems Latest Developments
- 13.8 Pelco
- 13.8.1 Pelco Company Information
- 13.8.2 Pelco Remote Monitoring Network Control Keyboard Product Portfolios and Specifications
- 13.8.3 Pelco Remote Monitoring Network Control Keyboard Sales, Revenue, Price and Gross Margin (2018-2023)
  - 13.8.4 Pelco Main Business Overview
  - 13.8.5 Pelco Latest Developments
- 13.9 Vivotek
  - 13.9.1 Vivotek Company Information
- 13.9.2 Vivotek Remote Monitoring Network Control Keyboard Product Portfolios and Specifications
- 13.9.3 Vivotek Remote Monitoring Network Control Keyboard Sales, Revenue, Price and Gross Margin (2018-2023)
  - 13.9.4 Vivotek Main Business Overview
  - 13.9.5 Vivotek Latest Developments
- 13.10 Sony
  - 13.10.1 Sony Company Information
- 13.10.2 Sony Remote Monitoring Network Control Keyboard Product Portfolios and Specifications
- 13.10.3 Sony Remote Monitoring Network Control Keyboard Sales, Revenue, Price and Gross Margin (2018-2023)
  - 13.10.4 Sony Main Business Overview
  - 13.10.5 Sony Latest Developments



- 13.11 Samsung
  - 13.11.1 Samsung Company Information
- 13.11.2 Samsung Remote Monitoring Network Control Keyboard Product Portfolios and Specifications
- 13.11.3 Samsung Remote Monitoring Network Control Keyboard Sales, Revenue, Price and Gross Margin (2018-2023)
  - 13.11.4 Samsung Main Business Overview
  - 13.11.5 Samsung Latest Developments
- 13.12 Panasonic
  - 13.12.1 Panasonic Company Information
- 13.12.2 Panasonic Remote Monitoring Network Control Keyboard Product Portfolios and Specifications
- 13.12.3 Panasonic Remote Monitoring Network Control Keyboard Sales, Revenue, Price and Gross Margin (2018-2023)
  - 13.12.4 Panasonic Main Business Overview
  - 13.12.5 Panasonic Latest Developments
- 13.13 Hikvision
  - 13.13.1 Hikvision Company Information
- 13.13.2 Hikvision Remote Monitoring Network Control Keyboard Product Portfolios and Specifications
- 13.13.3 Hikvision Remote Monitoring Network Control Keyboard Sales, Revenue, Price and Gross Margin (2018-2023)
  - 13.13.4 Hikvision Main Business Overview
  - 13.13.5 Hikvision Latest Developments
- 13.14 Dahua Technology
  - 13.14.1 Dahua Technology Company Information
- 13.14.2 Dahua Technology Remote Monitoring Network Control Keyboard Product Portfolios and Specifications
- 13.14.3 Dahua Technology Remote Monitoring Network Control Keyboard Sales, Revenue, Price and Gross Margin (2018-2023)
  - 13.14.4 Dahua Technology Main Business Overview
  - 13.14.5 Dahua Technology Latest Developments

#### 14 RESEARCH FINDINGS AND CONCLUSION



### **List Of Tables**

#### LIST OF TABLES

Table 1. Remote Monitoring Network Control Keyboard Annual Sales CAGR by Geographic Region (2018, 2022 & 2029) & (\$ millions)

Table 2. Remote Monitoring Network Control Keyboard Annual Sales CAGR by Country/Region (2018, 2022 & 2029) & (\$ millions)

Table 3. Major Players of Touch Screen

Table 4. Major Players of Keyboard

Table 5. Global Remote Monitoring Network Control Keyboard Sales by Type (2018-2023) & (K Units)

Table 6. Global Remote Monitoring Network Control Keyboard Sales Market Share by Type (2018-2023)

Table 7. Global Remote Monitoring Network Control Keyboard Revenue by Type (2018-2023) & (\$ million)

Table 8. Global Remote Monitoring Network Control Keyboard Revenue Market Share by Type (2018-2023)

Table 9. Global Remote Monitoring Network Control Keyboard Sale Price by Type (2018-2023) & (US\$/Unit)

Table 10. Global Remote Monitoring Network Control Keyboard Sales by Application (2018-2023) & (K Units)

Table 11. Global Remote Monitoring Network Control Keyboard Sales Market Share by Application (2018-2023)

Table 12. Global Remote Monitoring Network Control Keyboard Revenue by Application (2018-2023)

Table 13. Global Remote Monitoring Network Control Keyboard Revenue Market Share by Application (2018-2023)

Table 14. Global Remote Monitoring Network Control Keyboard Sale Price by Application (2018-2023) & (US\$/Unit)

Table 15. Global Remote Monitoring Network Control Keyboard Sales by Company (2018-2023) & (K Units)

Table 16. Global Remote Monitoring Network Control Keyboard Sales Market Share by Company (2018-2023)

Table 17. Global Remote Monitoring Network Control Keyboard Revenue by Company (2018-2023) (\$ Millions)

Table 18. Global Remote Monitoring Network Control Keyboard Revenue Market Share by Company (2018-2023)

Table 19. Global Remote Monitoring Network Control Keyboard Sale Price by Company



(2018-2023) & (US\$/Unit)

Table 20. Key Manufacturers Remote Monitoring Network Control Keyboard Producing Area Distribution and Sales Area

Table 21. Players Remote Monitoring Network Control Keyboard Products Offered

Table 22. Remote Monitoring Network Control Keyboard Concentration Ratio (CR3, CR5 and CR10) & (2018-2023)

Table 23. New Products and Potential Entrants

Table 24. Mergers & Acquisitions, Expansion

Table 25. Global Remote Monitoring Network Control Keyboard Sales by Geographic Region (2018-2023) & (K Units)

Table 26. Global Remote Monitoring Network Control Keyboard Sales Market Share Geographic Region (2018-2023)

Table 27. Global Remote Monitoring Network Control Keyboard Revenue by Geographic Region (2018-2023) & (\$ millions)

Table 28. Global Remote Monitoring Network Control Keyboard Revenue Market Share by Geographic Region (2018-2023)

Table 29. Global Remote Monitoring Network Control Keyboard Sales by Country/Region (2018-2023) & (K Units)

Table 30. Global Remote Monitoring Network Control Keyboard Sales Market Share by Country/Region (2018-2023)

Table 31. Global Remote Monitoring Network Control Keyboard Revenue by Country/Region (2018-2023) & (\$ millions)

Table 32. Global Remote Monitoring Network Control Keyboard Revenue Market Share by Country/Region (2018-2023)

Table 33. Americas Remote Monitoring Network Control Keyboard Sales by Country (2018-2023) & (K Units)

Table 34. Americas Remote Monitoring Network Control Keyboard Sales Market Share by Country (2018-2023)

Table 35. Americas Remote Monitoring Network Control Keyboard Revenue by Country (2018-2023) & (\$ Millions)

Table 36. Americas Remote Monitoring Network Control Keyboard Revenue Market Share by Country (2018-2023)

Table 37. Americas Remote Monitoring Network Control Keyboard Sales by Type (2018-2023) & (K Units)

Table 38. Americas Remote Monitoring Network Control Keyboard Sales by Application (2018-2023) & (K Units)

Table 39. APAC Remote Monitoring Network Control Keyboard Sales by Region (2018-2023) & (K Units)

Table 40. APAC Remote Monitoring Network Control Keyboard Sales Market Share by



Region (2018-2023)

Table 41. APAC Remote Monitoring Network Control Keyboard Revenue by Region (2018-2023) & (\$ Millions)

Table 42. APAC Remote Monitoring Network Control Keyboard Revenue Market Share by Region (2018-2023)

Table 43. APAC Remote Monitoring Network Control Keyboard Sales by Type (2018-2023) & (K Units)

Table 44. APAC Remote Monitoring Network Control Keyboard Sales by Application (2018-2023) & (K Units)

Table 45. Europe Remote Monitoring Network Control Keyboard Sales by Country (2018-2023) & (K Units)

Table 46. Europe Remote Monitoring Network Control Keyboard Sales Market Share by Country (2018-2023)

Table 47. Europe Remote Monitoring Network Control Keyboard Revenue by Country (2018-2023) & (\$ Millions)

Table 48. Europe Remote Monitoring Network Control Keyboard Revenue Market Share by Country (2018-2023)

Table 49. Europe Remote Monitoring Network Control Keyboard Sales by Type (2018-2023) & (K Units)

Table 50. Europe Remote Monitoring Network Control Keyboard Sales by Application (2018-2023) & (K Units)

Table 51. Middle East & Africa Remote Monitoring Network Control Keyboard Sales by Country (2018-2023) & (K Units)

Table 52. Middle East & Africa Remote Monitoring Network Control Keyboard Sales Market Share by Country (2018-2023)

Table 53. Middle East & Africa Remote Monitoring Network Control Keyboard Revenue by Country (2018-2023) & (\$ Millions)

Table 54. Middle East & Africa Remote Monitoring Network Control Keyboard Revenue Market Share by Country (2018-2023)

Table 55. Middle East & Africa Remote Monitoring Network Control Keyboard Sales by Type (2018-2023) & (K Units)

Table 56. Middle East & Africa Remote Monitoring Network Control Keyboard Sales by Application (2018-2023) & (K Units)

Table 57. Key Market Drivers & Growth Opportunities of Remote Monitoring Network Control Keyboard

Table 58. Key Market Challenges & Risks of Remote Monitoring Network Control Keyboard

Table 59. Key Industry Trends of Remote Monitoring Network Control Keyboard

Table 60. Remote Monitoring Network Control Keyboard Raw Material



- Table 61. Key Suppliers of Raw Materials
- Table 62. Remote Monitoring Network Control Keyboard Distributors List
- Table 63. Remote Monitoring Network Control Keyboard Customer List
- Table 64. Global Remote Monitoring Network Control Keyboard Sales Forecast by Region (2024-2029) & (K Units)
- Table 65. Global Remote Monitoring Network Control Keyboard Revenue Forecast by Region (2024-2029) & (\$ millions)
- Table 66. Americas Remote Monitoring Network Control Keyboard Sales Forecast by Country (2024-2029) & (K Units)
- Table 67. Americas Remote Monitoring Network Control Keyboard Revenue Forecast by Country (2024-2029) & (\$ millions)
- Table 68. APAC Remote Monitoring Network Control Keyboard Sales Forecast by Region (2024-2029) & (K Units)
- Table 69. APAC Remote Monitoring Network Control Keyboard Revenue Forecast by Region (2024-2029) & (\$ millions)
- Table 70. Europe Remote Monitoring Network Control Keyboard Sales Forecast by Country (2024-2029) & (K Units)
- Table 71. Europe Remote Monitoring Network Control Keyboard Revenue Forecast by Country (2024-2029) & (\$ millions)
- Table 72. Middle East & Africa Remote Monitoring Network Control Keyboard Sales Forecast by Country (2024-2029) & (K Units)
- Table 73. Middle East & Africa Remote Monitoring Network Control Keyboard Revenue Forecast by Country (2024-2029) & (\$ millions)
- Table 74. Global Remote Monitoring Network Control Keyboard Sales Forecast by Type (2024-2029) & (K Units)
- Table 75. Global Remote Monitoring Network Control Keyboard Revenue Forecast by Type (2024-2029) & (\$ Millions)
- Table 76. Global Remote Monitoring Network Control Keyboard Sales Forecast by Application (2024-2029) & (K Units)
- Table 77. Global Remote Monitoring Network Control Keyboard Revenue Forecast by Application (2024-2029) & (\$ Millions)
- Table 78. Aci Farfisa Intercoms Basic Information, Remote Monitoring Network Control Keyboard Manufacturing Base, Sales Area and Its Competitors
- Table 79. Aci Farfisa Intercoms Remote Monitoring Network Control Keyboard Product Portfolios and Specifications
- Table 80. Aci Farfisa Intercoms Remote Monitoring Network Control Keyboard Sales (K Units), Revenue (\$ Million), Price (US\$/Unit) and Gross Margin (2018-2023)
- Table 81. Aci Farfisa Intercoms Main Business
- Table 82. Aci Farfisa Intercoms Latest Developments



Table 83. Honeywell Security Basic Information, Remote Monitoring Network Control Keyboard Manufacturing Base, Sales Area and Its Competitors

Table 84. Honeywell Security Remote Monitoring Network Control Keyboard Product Portfolios and Specifications

Table 85. Honeywell Security Remote Monitoring Network Control Keyboard Sales (K Units), Revenue (\$ Million), Price (US\$/Unit) and Gross Margin (2018-2023)

Table 86. Honeywell Security Main Business

Table 87. Honeywell Security Latest Developments

Table 88. VIMAR Basic Information, Remote Monitoring Network Control Keyboard Manufacturing Base, Sales Area and Its Competitors

Table 89. VIMAR Remote Monitoring Network Control Keyboard Product Portfolios and Specifications

Table 90. VIMAR Remote Monitoring Network Control Keyboard Sales (K Units),

Revenue (\$ Million), Price (US\$/Unit) and Gross Margin (2018-2023)

Table 91. VIMAR Main Business

Table 92. VIMAR Latest Developments

Table 93. AXIS COMMUNICATIONS Basic Information, Remote Monitoring Network Control Keyboard Manufacturing Base, Sales Area and Its Competitors

Table 94. AXIS COMMUNICATIONS Remote Monitoring Network Control Keyboard Product Portfolios and Specifications

Table 95. AXIS COMMUNICATIONS Remote Monitoring Network Control Keyboard

Sales (K Units), Revenue (\$ Million), Price (US\$/Unit) and Gross Margin (2018-2023)

Table 96. AXIS COMMUNICATIONS Main Business

Table 97. AXIS COMMUNICATIONS Latest Developments

Table 98. videotec Basic Information, Remote Monitoring Network Control Keyboard Manufacturing Base, Sales Area and Its Competitors

Table 99. videotec Remote Monitoring Network Control Keyboard Product Portfolios and Specifications

Table 100. videotec Remote Monitoring Network Control Keyboard Sales (K Units), Revenue (\$ Million), Price (US\$/Unit) and Gross Margin (2018-2023)

Table 101. videotec Main Business

Table 102. videotec Latest Developments

Table 103. Tyco Residential Basic Information, Remote Monitoring Network Control Keyboard Manufacturing Base, Sales Area and Its Competitors

Table 104. Tyco Residential Remote Monitoring Network Control Keyboard Product Portfolios and Specifications

Table 105. Tyco Residential Remote Monitoring Network Control Keyboard Sales (K Units), Revenue (\$ Million), Price (US\$/Unit) and Gross Margin (2018-2023)

Table 106. Tyco Residential Main Business



Table 107. Tyco Residential Latest Developments

Table 108. Bosch Security Systems Basic Information, Remote Monitoring Network Control Keyboard Manufacturing Base, Sales Area and Its Competitors

Table 109. Bosch Security Systems Remote Monitoring Network Control Keyboard Product Portfolios and Specifications

Table 110. Bosch Security Systems Remote Monitoring Network Control Keyboard

Sales (K Units), Revenue (\$ Million), Price (US\$/Unit) and Gross Margin (2018-2023)

Table 111. Bosch Security Systems Main Business

Table 112. Bosch Security Systems Latest Developments

Table 113. Pelco Basic Information, Remote Monitoring Network Control Keyboard Manufacturing Base, Sales Area and Its Competitors

Table 114. Pelco Remote Monitoring Network Control Keyboard Product Portfolios and Specifications

Table 115. Pelco Remote Monitoring Network Control Keyboard Sales (K Units),

Revenue (\$ Million), Price (US\$/Unit) and Gross Margin (2018-2023)

Table 116. Pelco Main Business

Table 117. Pelco Latest Developments

Table 118. Vivotek Basic Information, Remote Monitoring Network Control Keyboard Manufacturing Base, Sales Area and Its Competitors

Table 119. Vivotek Remote Monitoring Network Control Keyboard Product Portfolios and Specifications

Table 120. Vivotek Remote Monitoring Network Control Keyboard Sales (K Units),

Revenue (\$ Million), Price (US\$/Unit) and Gross Margin (2018-2023)

Table 121. Vivotek Main Business

Table 122. Vivotek Latest Developments

Table 123. Sony Basic Information, Remote Monitoring Network Control Keyboard Manufacturing Base, Sales Area and Its Competitors

Table 124. Sony Remote Monitoring Network Control Keyboard Product Portfolios and Specifications

Table 125. Sony Remote Monitoring Network Control Keyboard Sales (K Units),

Revenue (\$ Million), Price (US\$/Unit) and Gross Margin (2018-2023)

Table 126. Sony Main Business

Table 127. Sony Latest Developments

Table 128. Samsung Basic Information, Remote Monitoring Network Control Keyboard Manufacturing Base, Sales Area and Its Competitors

Table 129. Samsung Remote Monitoring Network Control Keyboard Product Portfolios and Specifications

Table 130. Samsung Remote Monitoring Network Control Keyboard Sales (K Units), Revenue (\$ Million), Price (US\$/Unit) and Gross Margin (2018-2023)



Table 131. Samsung Main Business

Table 132. Samsung Latest Developments

Table 133. Panasonic Basic Information, Remote Monitoring Network Control Keyboard Manufacturing Base, Sales Area and Its Competitors

Table 134. Panasonic Remote Monitoring Network Control Keyboard Product Portfolios and Specifications

Table 135. Panasonic Remote Monitoring Network Control Keyboard Sales (K Units),

Revenue (\$ Million), Price (US\$/Unit) and Gross Margin (2018-2023)

Table 136. Panasonic Main Business

Table 137. Panasonic Latest Developments

Table 138. Hikvision Basic Information, Remote Monitoring Network Control Keyboard Manufacturing Base, Sales Area and Its Competitors

Table 139. Hikvision Remote Monitoring Network Control Keyboard Product Portfolios and Specifications

Table 140. Hikvision Remote Monitoring Network Control Keyboard Sales (K Units),

Revenue (\$ Million), Price (US\$/Unit) and Gross Margin (2018-2023)

Table 141. Hikvision Main Business

Table 142. Hikvision Latest Developments

Table 143. Dahua Technology Basic Information, Remote Monitoring Network Control Keyboard Manufacturing Base, Sales Area and Its Competitors

Table 144. Dahua Technology Remote Monitoring Network Control Keyboard Product Portfolios and Specifications

Table 145. Dahua Technology Remote Monitoring Network Control Keyboard Sales (K Units), Revenue (\$ Million), Price (US\$/Unit) and Gross Margin (2018-2023)

Table 146. Dahua Technology Main Business

Table 147. Dahua Technology Latest Developments



# **List Of Figures**

#### **LIST OF FIGURES**

- Figure 1. Picture of Remote Monitoring Network Control Keyboard
- Figure 2. Remote Monitoring Network Control Keyboard Report Years Considered
- Figure 3. Research Objectives
- Figure 4. Research Methodology
- Figure 5. Research Process and Data Source
- Figure 6. Global Remote Monitoring Network Control Keyboard Sales Growth Rate 2018-2029 (K Units)
- Figure 7. Global Remote Monitoring Network Control Keyboard Revenue Growth Rate 2018-2029 (\$ Millions)
- Figure 8. Remote Monitoring Network Control Keyboard Sales by Region (2018, 2022 & 2029) & (\$ Millions)
- Figure 9. Product Picture of Touch Screen
- Figure 10. Product Picture of Keyboard
- Figure 11. Global Remote Monitoring Network Control Keyboard Sales Market Share by Type in 2022
- Figure 12. Global Remote Monitoring Network Control Keyboard Revenue Market Share by Type (2018-2023)
- Figure 13. Remote Monitoring Network Control Keyboard Consumed in Museum
- Figure 14. Global Remote Monitoring Network Control Keyboard Market: Museum (2018-2023) & (K Units)
- Figure 15. Remote Monitoring Network Control Keyboard Consumed in Residential
- Figure 16. Global Remote Monitoring Network Control Keyboard Market: Residential (2018-2023) & (K Units)
- Figure 17. Remote Monitoring Network Control Keyboard Consumed in Bank
- Figure 18. Global Remote Monitoring Network Control Keyboard Market: Bank (2018-2023) & (K Units)
- Figure 19. Remote Monitoring Network Control Keyboard Consumed in Office Building
- Figure 20. Global Remote Monitoring Network Control Keyboard Market: Office Building (2018-2023) & (K Units)
- Figure 21. Remote Monitoring Network Control Keyboard Consumed in Other
- Figure 22. Global Remote Monitoring Network Control Keyboard Market: Other (2018-2023) & (K Units)
- Figure 23. Global Remote Monitoring Network Control Keyboard Sales Market Share by Application (2022)
- Figure 24. Global Remote Monitoring Network Control Keyboard Revenue Market Share



by Application in 2022

Figure 25. Remote Monitoring Network Control Keyboard Sales Market by Company in 2022 (K Units)

Figure 26. Global Remote Monitoring Network Control Keyboard Sales Market Share by Company in 2022

Figure 27. Remote Monitoring Network Control Keyboard Revenue Market by Company in 2022 (\$ Million)

Figure 28. Global Remote Monitoring Network Control Keyboard Revenue Market Share by Company in 2022

Figure 29. Global Remote Monitoring Network Control Keyboard Sales Market Share by Geographic Region (2018-2023)

Figure 30. Global Remote Monitoring Network Control Keyboard Revenue Market Share by Geographic Region in 2022

Figure 31. Americas Remote Monitoring Network Control Keyboard Sales 2018-2023 (K Units)

Figure 32. Americas Remote Monitoring Network Control Keyboard Revenue 2018-2023 (\$ Millions)

Figure 33. APAC Remote Monitoring Network Control Keyboard Sales 2018-2023 (K Units)

Figure 34. APAC Remote Monitoring Network Control Keyboard Revenue 2018-2023 (\$ Millions)

Figure 35. Europe Remote Monitoring Network Control Keyboard Sales 2018-2023 (K Units)

Figure 36. Europe Remote Monitoring Network Control Keyboard Revenue 2018-2023 (\$ Millions)

Figure 37. Middle East & Africa Remote Monitoring Network Control Keyboard Sales 2018-2023 (K Units)

Figure 38. Middle East & Africa Remote Monitoring Network Control Keyboard Revenue 2018-2023 (\$ Millions)

Figure 39. Americas Remote Monitoring Network Control Keyboard Sales Market Share by Country in 2022

Figure 40. Americas Remote Monitoring Network Control Keyboard Revenue Market Share by Country in 2022

Figure 41. Americas Remote Monitoring Network Control Keyboard Sales Market Share by Type (2018-2023)

Figure 42. Americas Remote Monitoring Network Control Keyboard Sales Market Share by Application (2018-2023)

Figure 43. United States Remote Monitoring Network Control Keyboard Revenue Growth 2018-2023 (\$ Millions)



Figure 44. Canada Remote Monitoring Network Control Keyboard Revenue Growth 2018-2023 (\$ Millions)

Figure 45. Mexico Remote Monitoring Network Control Keyboard Revenue Growth 2018-2023 (\$ Millions)

Figure 46. Brazil Remote Monitoring Network Control Keyboard Revenue Growth 2018-2023 (\$ Millions)

Figure 47. APAC Remote Monitoring Network Control Keyboard Sales Market Share by Region in 2022

Figure 48. APAC Remote Monitoring Network Control Keyboard Revenue Market Share by Regions in 2022

Figure 49. APAC Remote Monitoring Network Control Keyboard Sales Market Share by Type (2018-2023)

Figure 50. APAC Remote Monitoring Network Control Keyboard Sales Market Share by Application (2018-2023)

Figure 51. China Remote Monitoring Network Control Keyboard Revenue Growth 2018-2023 (\$ Millions)

Figure 52. Japan Remote Monitoring Network Control Keyboard Revenue Growth 2018-2023 (\$ Millions)

Figure 53. South Korea Remote Monitoring Network Control Keyboard Revenue Growth 2018-2023 (\$ Millions)

Figure 54. Southeast Asia Remote Monitoring Network Control Keyboard Revenue Growth 2018-2023 (\$ Millions)

Figure 55. India Remote Monitoring Network Control Keyboard Revenue Growth 2018-2023 (\$ Millions)

Figure 56. Australia Remote Monitoring Network Control Keyboard Revenue Growth 2018-2023 (\$ Millions)

Figure 57. China Taiwan Remote Monitoring Network Control Keyboard Revenue Growth 2018-2023 (\$ Millions)

Figure 58. Europe Remote Monitoring Network Control Keyboard Sales Market Share by Country in 2022

Figure 59. Europe Remote Monitoring Network Control Keyboard Revenue Market Share by Country in 2022

Figure 60. Europe Remote Monitoring Network Control Keyboard Sales Market Share by Type (2018-2023)

Figure 61. Europe Remote Monitoring Network Control Keyboard Sales Market Share by Application (2018-2023)

Figure 62. Germany Remote Monitoring Network Control Keyboard Revenue Growth 2018-2023 (\$ Millions)

Figure 63. France Remote Monitoring Network Control Keyboard Revenue Growth



2018-2023 (\$ Millions)

Figure 64. UK Remote Monitoring Network Control Keyboard Revenue Growth 2018-2023 (\$ Millions)

Figure 65. Italy Remote Monitoring Network Control Keyboard Revenue Growth 2018-2023 (\$ Millions)

Figure 66. Russia Remote Monitoring Network Control Keyboard Revenue Growth 2018-2023 (\$ Millions)

Figure 67. Middle East & Africa Remote Monitoring Network Control Keyboard Sales Market Share by Country in 2022

Figure 68. Middle East & Africa Remote Monitoring Network Control Keyboard Revenue Market Share by Country in 2022

Figure 69. Middle East & Africa Remote Monitoring Network Control Keyboard Sales Market Share by Type (2018-2023)

Figure 70. Middle East & Africa Remote Monitoring Network Control Keyboard Sales Market Share by Application (2018-2023)

Figure 71. Egypt Remote Monitoring Network Control Keyboard Revenue Growth 2018-2023 (\$ Millions)

Figure 72. South Africa Remote Monitoring Network Control Keyboard Revenue Growth 2018-2023 (\$ Millions)

Figure 73. Israel Remote Monitoring Network Control Keyboard Revenue Growth 2018-2023 (\$ Millions)

Figure 74. Turkey Remote Monitoring Network Control Keyboard Revenue Growth 2018-2023 (\$ Millions)

Figure 75. GCC Country Remote Monitoring Network Control Keyboard Revenue Growth 2018-2023 (\$ Millions)

Figure 76. Manufacturing Cost Structure Analysis of Remote Monitoring Network Control Keyboard in 2022

Figure 77. Manufacturing Process Analysis of Remote Monitoring Network Control Keyboard

Figure 78. Industry Chain Structure of Remote Monitoring Network Control Keyboard

Figure 79. Channels of Distribution

Figure 80. Global Remote Monitoring Network Control Keyboard Sales Market Forecast by Region (2024-2029)

Figure 81. Global Remote Monitoring Network Control Keyboard Revenue Market Share Forecast by Region (2024-2029)

Figure 82. Global Remote Monitoring Network Control Keyboard Sales Market Share Forecast by Type (2024-2029)

Figure 83. Global Remote Monitoring Network Control Keyboard Revenue Market Share Forecast by Type (2024-2029)



Figure 84. Global Remote Monitoring Network Control Keyboard Sales Market Share Forecast by Application (2024-2029)

Figure 85. Global Remote Monitoring Network Control Keyboard Revenue Market Share Forecast by Application (2024-2029)



#### I would like to order

Product name: Global Remote Monitoring Network Control Keyboard Market Growth 2023-2029

Product link: https://marketpublishers.com/r/G05F74822BE2EN.html

Price: US\$ 3,660.00 (Single User License / Electronic Delivery)

If you want to order Corporate License or Hard Copy, please, contact our Customer

Service:

info@marketpublishers.com

## **Payment**

To pay by Credit Card (Visa, MasterCard, American Express, PayPal), please, click button on product page <a href="https://marketpublishers.com/r/G05F74822BE2EN.html">https://marketpublishers.com/r/G05F74822BE2EN.html</a>

To pay by Wire Transfer, please, fill in your contact details in the form below:

First name:	
Last name:	
Email:	
Company:	
Address:	
City:	
Zip code:	
Country:	
Tel:	
Fax:	
Your message:	
	**All fields are required
	Custumer signature

Please, note that by ordering from marketpublishers.com you are agreeing to our Terms & Conditions at <a href="https://marketpublishers.com/docs/terms.html">https://marketpublishers.com/docs/terms.html</a>

To place an order via fax simply print this form, fill in the information below and fax the completed form to +44 20 7900 3970