

# Global Release Liners Market Growth 2024-2030

https://marketpublishers.com/r/GB08191755DEN.html

Date: January 2024

Pages: 154

Price: US\$ 3,660.00 (Single User License)

ID: GB08191755DEN

# **Abstracts**

The report requires updating with new data and is sent in 48 hours after order is placed.

According to our LPI (LP Information) latest study, the global Release Liners market size was valued at US\$ 5292.7 million in 2023. With growing demand in downstream market, the Release Liners is forecast to a readjusted size of US\$ 7698.2 million by 2030 with a CAGR of 5.5% during review period.

The research report highlights the growth potential of the global Release Liners market. Release Liners are expected to show stable growth in the future market. However, product differentiation, reducing costs, and supply chain optimization remain crucial for the widespread adoption of Release Liners. Market players need to invest in research and development, forge strategic partnerships, and align their offerings with evolving consumer preferences to capitalize on the immense opportunities presented by the Release Liners market.

A release liner is a material made up of paper or plastic which functions as a carrier for the pressure-sensitive label stock. It has specialized non-stick coatings on one or both ends. It is coated with a release agent on one or both sides, which prevents it from making bonding with the material. The release agent stimulates release effect against any material coated with adhesives. Release liners protect the adhesive prior to its initial application

Global Release Liners key players include Loparex, Munksj?, UPM, Mondi, LINTEC etc. Global top five manufacturers hold a share over 30%.

Asia-Pacific is the largest market, with a share over 30%, followed by North America and Europe, both have a share over 40% percent.



In terms of product, Release Linear Paper is the largest segment, with a share over 80%. And in terms of application, the largest application is Labels followed by Tapes and Industry.

# Key Features:

The report on Release Liners market reflects various aspects and provide valuable insights into the industry.

Market Size and Growth: The research report provide an overview of the current size and growth of the Release Liners market. It may include historical data, market segmentation by Type (e.g., Release Linear Paper, Release Linear Film), and regional breakdowns.

Market Drivers and Challenges: The report can identify and analyse the factors driving the growth of the Release Liners market, such as government regulations, environmental concerns, technological advancements, and changing consumer preferences. It can also highlight the challenges faced by the industry, including infrastructure limitations, range anxiety, and high upfront costs.

Competitive Landscape: The research report provides analysis of the competitive landscape within the Release Liners market. It includes profiles of key players, their market share, strategies, and product offerings. The report can also highlight emerging players and their potential impact on the market.

Technological Developments: The research report can delve into the latest technological developments in the Release Liners industry. This include advancements in Release Liners technology, Release Liners new entrants, Release Liners new investment, and other innovations that are shaping the future of Release Liners.

Downstream Procumbent Preference: The report can shed light on customer procumbent behaviour and adoption trends in the Release Liners market. It includes factors influencing customer 'purchasing decisions, preferences for Release Liners product.

Government Policies and Incentives: The research report analyse the impact of government policies and incentives on the Release Liners market. This may include an assessment of regulatory frameworks, subsidies, tax incentives, and other measures aimed at promoting Release Liners market. The report also evaluates the effectiveness



of these policies in driving market growth.

Environmental Impact and Sustainability: The research report assess the environmental impact and sustainability aspects of the Release Liners market.

Market Forecasts and Future Outlook: Based on the analysis conducted, the research report provide market forecasts and outlook for the Release Liners industry. This includes projections of market size, growth rates, regional trends, and predictions on technological advancements and policy developments.

Recommendations and Opportunities: The report conclude with recommendations for industry stakeholders, policymakers, and investors. It highlights potential opportunities for market players to capitalize on emerging trends, overcome challenges, and contribute to the growth and development of the Release Liners market.

Market Segmentation:

Release Liners market is split by Type and by Application. For the period 2019-2030, the growth among segments provides accurate calculations and forecasts for consumption value by Type, and by Application in terms of volume and value.

Segmentation by type

Release Linear Paper

Release Linear Film

Segmentation by application

Composites


Graphic Arts

Hygiene

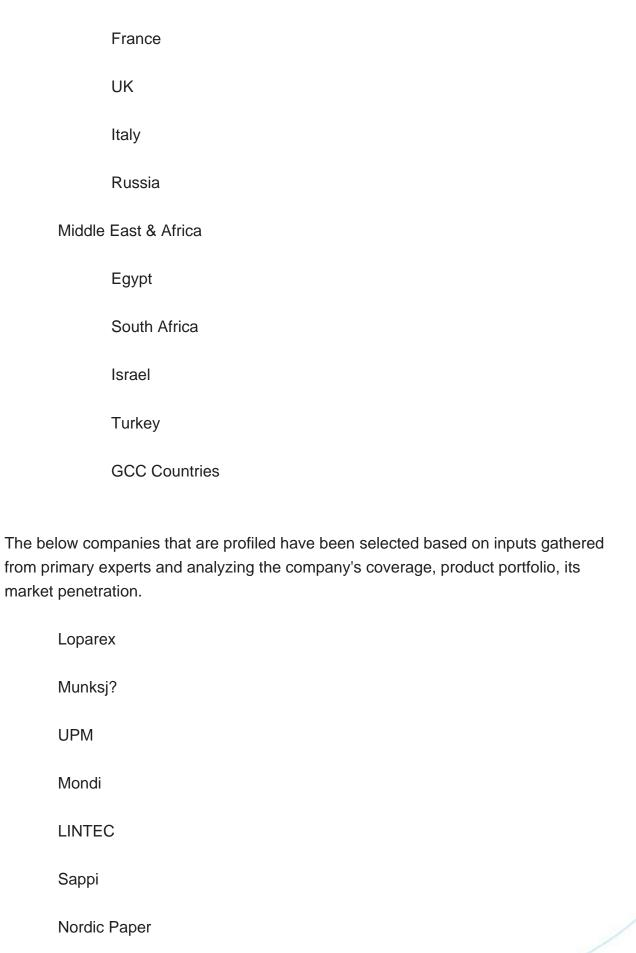
Labels

**Tapes** 

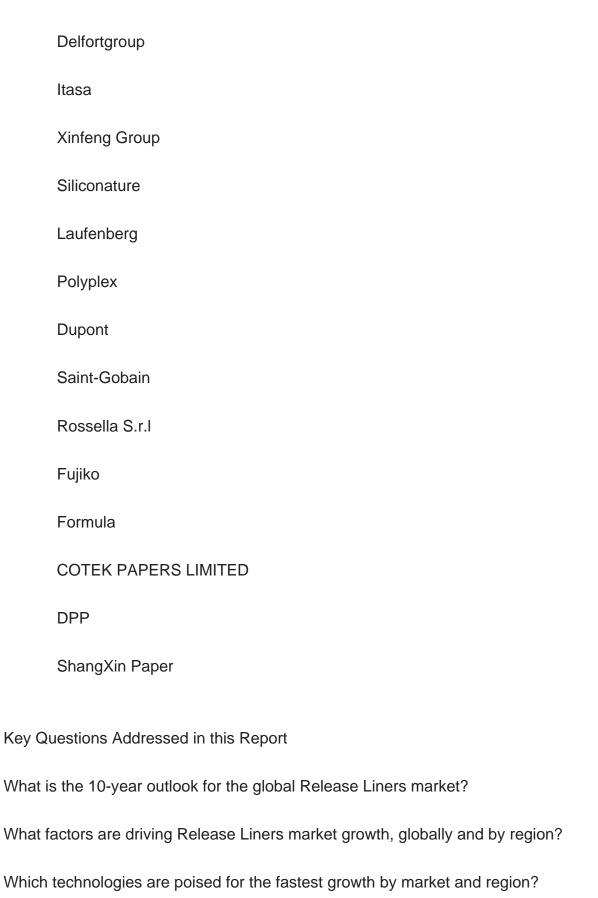












How do Release Liners market opportunities vary by end market size?



How does Release Liners break out type, application?



# **Contents**

#### 1 SCOPE OF THE REPORT

- 1.1 Market Introduction
- 1.2 Years Considered
- 1.3 Research Objectives
- 1.4 Market Research Methodology
- 1.5 Research Process and Data Source
- 1.6 Economic Indicators
- 1.7 Currency Considered
- 1.8 Market Estimation Caveats

#### **2 EXECUTIVE SUMMARY**

- 2.1 World Market Overview
  - 2.1.1 Global Release Liners Annual Sales 2019-2030
- 2.1.2 World Current & Future Analysis for Release Liners by Geographic Region, 2019, 2023 & 2030
- 2.1.3 World Current & Future Analysis for Release Liners by Country/Region, 2019, 2023 & 2030
- 2.2 Release Liners Segment by Type
  - 2.2.1 Release Linear Paper
  - 2.2.2 Release Linear Film
- 2.3 Release Liners Sales by Type
  - 2.3.1 Global Release Liners Sales Market Share by Type (2019-2024)
  - 2.3.2 Global Release Liners Revenue and Market Share by Type (2019-2024)
  - 2.3.3 Global Release Liners Sale Price by Type (2019-2024)
- 2.4 Release Liners Segment by Application
  - 2.4.1 Composites
  - 2.4.2 Graphic Arts
  - 2.4.3 Hygiene
  - 2.4.4 Labels
  - 2.4.5 Tapes
  - 2.4.6 Industrial
  - 2.4.7 Medical
  - 2.4.8 Envelopes
  - 2.4.9 Others
- 2.5 Release Liners Sales by Application



- 2.5.1 Global Release Liners Sale Market Share by Application (2019-2024)
- 2.5.2 Global Release Liners Revenue and Market Share by Application (2019-2024)
- 2.5.3 Global Release Liners Sale Price by Application (2019-2024)

#### **3 GLOBAL RELEASE LINERS BY COMPANY**

- 3.1 Global Release Liners Breakdown Data by Company
  - 3.1.1 Global Release Liners Annual Sales by Company (2019-2024)
- 3.1.2 Global Release Liners Sales Market Share by Company (2019-2024)
- 3.2 Global Release Liners Annual Revenue by Company (2019-2024)
  - 3.2.1 Global Release Liners Revenue by Company (2019-2024)
  - 3.2.2 Global Release Liners Revenue Market Share by Company (2019-2024)
- 3.3 Global Release Liners Sale Price by Company
- 3.4 Key Manufacturers Release Liners Producing Area Distribution, Sales Area, Product Type
  - 3.4.1 Key Manufacturers Release Liners Product Location Distribution
  - 3.4.2 Players Release Liners Products Offered
- 3.5 Market Concentration Rate Analysis
  - 3.5.1 Competition Landscape Analysis
  - 3.5.2 Concentration Ratio (CR3, CR5 and CR10) & (2019-2024)
- 3.6 New Products and Potential Entrants
- 3.7 Mergers & Acquisitions, Expansion

#### 4 WORLD HISTORIC REVIEW FOR RELEASE LINERS BY GEOGRAPHIC REGION

- 4.1 World Historic Release Liners Market Size by Geographic Region (2019-2024)
  - 4.1.1 Global Release Liners Annual Sales by Geographic Region (2019-2024)
  - 4.1.2 Global Release Liners Annual Revenue by Geographic Region (2019-2024)
- 4.2 World Historic Release Liners Market Size by Country/Region (2019-2024)
  - 4.2.1 Global Release Liners Annual Sales by Country/Region (2019-2024)
- 4.2.2 Global Release Liners Annual Revenue by Country/Region (2019-2024)
- 4.3 Americas Release Liners Sales Growth
- 4.4 APAC Release Liners Sales Growth
- 4.5 Europe Release Liners Sales Growth
- 4.6 Middle East & Africa Release Liners Sales Growth

## **5 AMERICAS**

5.1 Americas Release Liners Sales by Country



- 5.1.1 Americas Release Liners Sales by Country (2019-2024)
- 5.1.2 Americas Release Liners Revenue by Country (2019-2024)
- 5.2 Americas Release Liners Sales by Type
- 5.3 Americas Release Liners Sales by Application
- 5.4 United States
- 5.5 Canada
- 5.6 Mexico
- 5.7 Brazil

#### 6 APAC

- 6.1 APAC Release Liners Sales by Region
  - 6.1.1 APAC Release Liners Sales by Region (2019-2024)
  - 6.1.2 APAC Release Liners Revenue by Region (2019-2024)
- 6.2 APAC Release Liners Sales by Type
- 6.3 APAC Release Liners Sales by Application
- 6.4 China
- 6.5 Japan
- 6.6 South Korea
- 6.7 Southeast Asia
- 6.8 India
- 6.9 Australia
- 6.10 China Taiwan

#### **7 EUROPE**

- 7.1 Europe Release Liners by Country
  - 7.1.1 Europe Release Liners Sales by Country (2019-2024)
  - 7.1.2 Europe Release Liners Revenue by Country (2019-2024)
- 7.2 Europe Release Liners Sales by Type
- 7.3 Europe Release Liners Sales by Application
- 7.4 Germany
- 7.5 France
- 7.6 UK
- 7.7 Italy
- 7.8 Russia

## **8 MIDDLE EAST & AFRICA**



- 8.1 Middle East & Africa Release Liners by Country
  - 8.1.1 Middle East & Africa Release Liners Sales by Country (2019-2024)
  - 8.1.2 Middle East & Africa Release Liners Revenue by Country (2019-2024)
- 8.2 Middle East & Africa Release Liners Sales by Type
- 8.3 Middle East & Africa Release Liners Sales by Application
- 8.4 Egypt
- 8.5 South Africa
- 8.6 Israel
- 8.7 Turkey
- 8.8 GCC Countries

# 9 MARKET DRIVERS, CHALLENGES AND TRENDS

- 9.1 Market Drivers & Growth Opportunities
- 9.2 Market Challenges & Risks
- 9.3 Industry Trends

#### 10 MANUFACTURING COST STRUCTURE ANALYSIS

- 10.1 Raw Material and Suppliers
- 10.2 Manufacturing Cost Structure Analysis of Release Liners
- 10.3 Manufacturing Process Analysis of Release Liners
- 10.4 Industry Chain Structure of Release Liners

## 11 MARKETING, DISTRIBUTORS AND CUSTOMER

- 11.1 Sales Channel
  - 11.1.1 Direct Channels
  - 11.1.2 Indirect Channels
- 11.2 Release Liners Distributors
- 11.3 Release Liners Customer

# 12 WORLD FORECAST REVIEW FOR RELEASE LINERS BY GEOGRAPHIC REGION

- 12.1 Global Release Liners Market Size Forecast by Region
  - 12.1.1 Global Release Liners Forecast by Region (2025-2030)
- 12.1.2 Global Release Liners Annual Revenue Forecast by Region (2025-2030)
- 12.2 Americas Forecast by Country



- 12.3 APAC Forecast by Region
- 12.4 Europe Forecast by Country
- 12.5 Middle East & Africa Forecast by Country
- 12.6 Global Release Liners Forecast by Type
- 12.7 Global Release Liners Forecast by Application

#### 13 KEY PLAYERS ANALYSIS

- 13.1 Loparex
  - 13.1.1 Loparex Company Information
  - 13.1.2 Loparex Release Liners Product Portfolios and Specifications
  - 13.1.3 Loparex Release Liners Sales, Revenue, Price and Gross Margin (2019-2024)
  - 13.1.4 Loparex Main Business Overview
  - 13.1.5 Loparex Latest Developments
- 13.2 Munksj?
  - 13.2.1 Munksj? Company Information
  - 13.2.2 Munksj? Release Liners Product Portfolios and Specifications
  - 13.2.3 Munksj? Release Liners Sales, Revenue, Price and Gross Margin (2019-2024)
  - 13.2.4 Munksj? Main Business Overview
  - 13.2.5 Munksj? Latest Developments
- 13.3 UPM
  - 13.3.1 UPM Company Information
  - 13.3.2 UPM Release Liners Product Portfolios and Specifications
- 13.3.3 UPM Release Liners Sales, Revenue, Price and Gross Margin (2019-2024)
- 13.3.4 UPM Main Business Overview
- 13.3.5 UPM Latest Developments
- 13.4 Mondi
- 13.4.1 Mondi Company Information
- 13.4.2 Mondi Release Liners Product Portfolios and Specifications
- 13.4.3 Mondi Release Liners Sales, Revenue, Price and Gross Margin (2019-2024)
- 13.4.4 Mondi Main Business Overview
- 13.4.5 Mondi Latest Developments
- 13.5 LINTEC
  - 13.5.1 LINTEC Company Information
  - 13.5.2 LINTEC Release Liners Product Portfolios and Specifications
  - 13.5.3 LINTEC Release Liners Sales, Revenue, Price and Gross Margin (2019-2024)
  - 13.5.4 LINTEC Main Business Overview
  - 13.5.5 LINTEC Latest Developments
- 13.6 Sappi



- 13.6.1 Sappi Company Information
- 13.6.2 Sappi Release Liners Product Portfolios and Specifications
- 13.6.3 Sappi Release Liners Sales, Revenue, Price and Gross Margin (2019-2024)
- 13.6.4 Sappi Main Business Overview
- 13.6.5 Sappi Latest Developments
- 13.7 Nordic Paper
  - 13.7.1 Nordic Paper Company Information
  - 13.7.2 Nordic Paper Release Liners Product Portfolios and Specifications
- 13.7.3 Nordic Paper Release Liners Sales, Revenue, Price and Gross Margin (2019-2024)
  - 13.7.4 Nordic Paper Main Business Overview
  - 13.7.5 Nordic Paper Latest Developments
- 13.8 Delfortgroup
  - 13.8.1 Delfortgroup Company Information
  - 13.8.2 Delfortgroup Release Liners Product Portfolios and Specifications
- 13.8.3 Delfortgroup Release Liners Sales, Revenue, Price and Gross Margin (2019-2024)
  - 13.8.4 Delfortgroup Main Business Overview
  - 13.8.5 Delfortgroup Latest Developments
- 13.9 Itasa
  - 13.9.1 Itasa Company Information
  - 13.9.2 Itasa Release Liners Product Portfolios and Specifications
  - 13.9.3 Itasa Release Liners Sales, Revenue, Price and Gross Margin (2019-2024)
  - 13.9.4 Itasa Main Business Overview
  - 13.9.5 Itasa Latest Developments
- 13.10 Xinfeng Group
- 13.10.1 Xinfeng Group Company Information
- 13.10.2 Xinfeng Group Release Liners Product Portfolios and Specifications
- 13.10.3 Xinfeng Group Release Liners Sales, Revenue, Price and Gross Margin (2019-2024)
  - 13.10.4 Xinfeng Group Main Business Overview
  - 13.10.5 Xinfeng Group Latest Developments
- 13.11 Siliconature
  - 13.11.1 Siliconature Company Information
  - 13.11.2 Siliconature Release Liners Product Portfolios and Specifications
- 13.11.3 Siliconature Release Liners Sales, Revenue, Price and Gross Margin (2019-2024)
  - 13.11.4 Siliconature Main Business Overview
  - 13.11.5 Siliconature Latest Developments



- 13.12 Laufenberg
  - 13.12.1 Laufenberg Company Information
  - 13.12.2 Laufenberg Release Liners Product Portfolios and Specifications
- 13.12.3 Laufenberg Release Liners Sales, Revenue, Price and Gross Margin (2019-2024)
  - 13.12.4 Laufenberg Main Business Overview
  - 13.12.5 Laufenberg Latest Developments
- 13.13 Polyplex
  - 13.13.1 Polyplex Company Information
  - 13.13.2 Polyplex Release Liners Product Portfolios and Specifications
- 13.13.3 Polyplex Release Liners Sales, Revenue, Price and Gross Margin (2019-2024)
  - 13.13.4 Polyplex Main Business Overview
  - 13.13.5 Polyplex Latest Developments
- 13.14 Dupont
  - 13.14.1 Dupont Company Information
  - 13.14.2 Dupont Release Liners Product Portfolios and Specifications
  - 13.14.3 Dupont Release Liners Sales, Revenue, Price and Gross Margin (2019-2024)
  - 13.14.4 Dupont Main Business Overview
  - 13.14.5 Dupont Latest Developments
- 13.15 Saint-Gobain
  - 13.15.1 Saint-Gobain Company Information
  - 13.15.2 Saint-Gobain Release Liners Product Portfolios and Specifications
- 13.15.3 Saint-Gobain Release Liners Sales, Revenue, Price and Gross Margin (2019-2024)
  - 13.15.4 Saint-Gobain Main Business Overview
  - 13.15.5 Saint-Gobain Latest Developments
- 13.16 Rossella S.r.l
  - 13.16.1 Rossella S.r.I Company Information
  - 13.16.2 Rossella S.r.I Release Liners Product Portfolios and Specifications
- 13.16.3 Rossella S.r.I Release Liners Sales, Revenue, Price and Gross Margin (2019-2024)
  - 13.16.4 Rossella S.r.l Main Business Overview
  - 13.16.5 Rossella S.r.I Latest Developments
- 13.17 Fujiko
  - 13.17.1 Fujiko Company Information
  - 13.17.2 Fujiko Release Liners Product Portfolios and Specifications
  - 13.17.3 Fujiko Release Liners Sales, Revenue, Price and Gross Margin (2019-2024)
  - 13.17.4 Fujiko Main Business Overview



- 13.17.5 Fujiko Latest Developments
- 13.18 Formula
  - 13.18.1 Formula Company Information
  - 13.18.2 Formula Release Liners Product Portfolios and Specifications
  - 13.18.3 Formula Release Liners Sales, Revenue, Price and Gross Margin (2019-2024)
  - 13.18.4 Formula Main Business Overview
  - 13.18.5 Formula Latest Developments
- 13.19 COTEK PAPERS LIMITED
  - 13.19.1 COTEK PAPERS LIMITED Company Information
  - 13.19.2 COTEK PAPERS LIMITED Release Liners Product Portfolios and

# **Specifications**

- 13.19.3 COTEK PAPERS LIMITED Release Liners Sales, Revenue, Price and Gross Margin (2019-2024)
  - 13.19.4 COTEK PAPERS LIMITED Main Business Overview
  - 13.19.5 COTEK PAPERS LIMITED Latest Developments
- 13.20 DPP
  - 13.20.1 DPP Company Information
  - 13.20.2 DPP Release Liners Product Portfolios and Specifications
  - 13.20.3 DPP Release Liners Sales, Revenue, Price and Gross Margin (2019-2024)
  - 13.20.4 DPP Main Business Overview
- 13.20.5 DPP Latest Developments
- 13.21 ShangXin Paper
  - 13.21.1 ShangXin Paper Company Information
  - 13.21.2 ShangXin Paper Release Liners Product Portfolios and Specifications
- 13.21.3 ShangXin Paper Release Liners Sales, Revenue, Price and Gross Margin (2019-2024)
  - 13.21.4 ShangXin Paper Main Business Overview
  - 13.21.5 ShangXin Paper Latest Developments

#### 14 RESEARCH FINDINGS AND CONCLUSION



# **List Of Tables**

#### LIST OF TABLES

- Table 1. Release Liners Annual Sales CAGR by Geographic Region (2019, 2023 &
- 2030) & (\$ millions)
- Table 2. Release Liners Annual Sales CAGR by Country/Region (2019, 2023 & 2030) & (\$ millions)
- Table 3. Major Players of Release Linear Paper
- Table 4. Major Players of Release Linear Film
- Table 5. Global Release Liners Sales by Type (2019-2024) & (M Sqm)
- Table 6. Global Release Liners Sales Market Share by Type (2019-2024)
- Table 7. Global Release Liners Revenue by Type (2019-2024) & (\$ million)
- Table 8. Global Release Liners Revenue Market Share by Type (2019-2024)
- Table 9. Global Release Liners Sale Price by Type (2019-2024) & (USD/K Sqm)
- Table 10. Global Release Liners Sales by Application (2019-2024) & (M Sqm)
- Table 11. Global Release Liners Sales Market Share by Application (2019-2024)
- Table 12. Global Release Liners Revenue by Application (2019-2024)
- Table 13. Global Release Liners Revenue Market Share by Application (2019-2024)
- Table 14. Global Release Liners Sale Price by Application (2019-2024) & (USD/K Sqm)
- Table 15. Global Release Liners Sales by Company (2019-2024) & (M Sqm)
- Table 16. Global Release Liners Sales Market Share by Company (2019-2024)
- Table 17. Global Release Liners Revenue by Company (2019-2024) (\$ Millions)
- Table 18. Global Release Liners Revenue Market Share by Company (2019-2024)
- Table 19. Global Release Liners Sale Price by Company (2019-2024) & (USD/K Sqm)
- Table 20. Key Manufacturers Release Liners Producing Area Distribution and Sales Area
- Table 21. Players Release Liners Products Offered
- Table 22. Release Liners Concentration Ratio (CR3, CR5 and CR10) & (2019-2024)
- Table 23. New Products and Potential Entrants
- Table 24. Mergers & Acquisitions, Expansion
- Table 25. Global Release Liners Sales by Geographic Region (2019-2024) & (M Sqm)
- Table 26. Global Release Liners Sales Market Share Geographic Region (2019-2024)
- Table 27. Global Release Liners Revenue by Geographic Region (2019-2024) & (\$ millions)
- Table 28. Global Release Liners Revenue Market Share by Geographic Region (2019-2024)
- Table 29. Global Release Liners Sales by Country/Region (2019-2024) & (M Sgm)
- Table 30. Global Release Liners Sales Market Share by Country/Region (2019-2024)



- Table 31. Global Release Liners Revenue by Country/Region (2019-2024) & (\$ millions)
- Table 32. Global Release Liners Revenue Market Share by Country/Region (2019-2024)
- Table 33. Americas Release Liners Sales by Country (2019-2024) & (M Sqm)
- Table 34. Americas Release Liners Sales Market Share by Country (2019-2024)
- Table 35. Americas Release Liners Revenue by Country (2019-2024) & (\$ Millions)
- Table 36. Americas Release Liners Revenue Market Share by Country (2019-2024)
- Table 37. Americas Release Liners Sales by Type (2019-2024) & (M Sqm)
- Table 38. Americas Release Liners Sales by Application (2019-2024) & (M Sqm)
- Table 39. APAC Release Liners Sales by Region (2019-2024) & (M Sqm)
- Table 40. APAC Release Liners Sales Market Share by Region (2019-2024)
- Table 41. APAC Release Liners Revenue by Region (2019-2024) & (\$ Millions)
- Table 42. APAC Release Liners Revenue Market Share by Region (2019-2024)
- Table 43. APAC Release Liners Sales by Type (2019-2024) & (M Sqm)
- Table 44. APAC Release Liners Sales by Application (2019-2024) & (M Sqm)
- Table 45. Europe Release Liners Sales by Country (2019-2024) & (M Sqm)
- Table 46. Europe Release Liners Sales Market Share by Country (2019-2024)
- Table 47. Europe Release Liners Revenue by Country (2019-2024) & (\$ Millions)
- Table 48. Europe Release Liners Revenue Market Share by Country (2019-2024)
- Table 49. Europe Release Liners Sales by Type (2019-2024) & (M Sqm)
- Table 50. Europe Release Liners Sales by Application (2019-2024) & (M Sqm)
- Table 51. Middle East & Africa Release Liners Sales by Country (2019-2024) & (M Sqm)
- Table 52. Middle East & Africa Release Liners Sales Market Share by Country (2019-2024)
- Table 53. Middle East & Africa Release Liners Revenue by Country (2019-2024) & (\$ Millions)
- Table 54. Middle East & Africa Release Liners Revenue Market Share by Country (2019-2024)
- Table 55. Middle East & Africa Release Liners Sales by Type (2019-2024) & (M Sqm)
- Table 56. Middle East & Africa Release Liners Sales by Application (2019-2024) & (M Sqm)
- Table 57. Key Market Drivers & Growth Opportunities of Release Liners
- Table 58. Key Market Challenges & Risks of Release Liners
- Table 59. Key Industry Trends of Release Liners
- Table 60. Release Liners Raw Material
- Table 61. Key Suppliers of Raw Materials
- Table 62. Release Liners Distributors List
- Table 63. Release Liners Customer List



- Table 64. Global Release Liners Sales Forecast by Region (2025-2030) & (M Sqm)
- Table 65. Global Release Liners Revenue Forecast by Region (2025-2030) & (\$ millions)
- Table 66. Americas Release Liners Sales Forecast by Country (2025-2030) & (M Sqm)
- Table 67. Americas Release Liners Revenue Forecast by Country (2025-2030) & (\$ millions)
- Table 68. APAC Release Liners Sales Forecast by Region (2025-2030) & (M Sqm)
- Table 69. APAC Release Liners Revenue Forecast by Region (2025-2030) & (\$ millions)
- Table 70. Europe Release Liners Sales Forecast by Country (2025-2030) & (M Sqm)
- Table 71. Europe Release Liners Revenue Forecast by Country (2025-2030) & (\$ millions)
- Table 72. Middle East & Africa Release Liners Sales Forecast by Country (2025-2030) & (M Sqm)
- Table 73. Middle East & Africa Release Liners Revenue Forecast by Country (2025-2030) & (\$ millions)
- Table 74. Global Release Liners Sales Forecast by Type (2025-2030) & (M Sqm)
- Table 75. Global Release Liners Revenue Forecast by Type (2025-2030) & (\$ Millions)
- Table 76. Global Release Liners Sales Forecast by Application (2025-2030) & (M Sqm)
- Table 77. Global Release Liners Revenue Forecast by Application (2025-2030) & (\$ Millions)
- Table 78. Loparex Basic Information, Release Liners Manufacturing Base, Sales Area and Its Competitors
- Table 79. Loparex Release Liners Product Portfolios and Specifications
- Table 80. Loparex Release Liners Sales (M Sqm), Revenue (\$ Million), Price (USD/K Sqm) and Gross Margin (2019-2024)
- Table 81. Loparex Main Business
- Table 82. Loparex Latest Developments
- Table 83. Munksj? Basic Information, Release Liners Manufacturing Base, Sales Area and Its Competitors
- Table 84. Munksj? Release Liners Product Portfolios and Specifications
- Table 85. Munksj? Release Liners Sales (M Sqm), Revenue (\$ Million), Price (USD/K Sqm) and Gross Margin (2019-2024)
- Table 86. Munksj? Main Business
- Table 87. Munksj? Latest Developments
- Table 88. UPM Basic Information, Release Liners Manufacturing Base, Sales Area and Its Competitors
- Table 89. UPM Release Liners Product Portfolios and Specifications
- Table 90. UPM Release Liners Sales (M Sqm), Revenue (\$ Million), Price (USD/K Sqm)



and Gross Margin (2019-2024)

Table 91. UPM Main Business

Table 92. UPM Latest Developments

Table 93. Mondi Basic Information, Release Liners Manufacturing Base, Sales Area and Its Competitors

Table 94. Mondi Release Liners Product Portfolios and Specifications

Table 95. Mondi Release Liners Sales (M Sqm), Revenue (\$ Million), Price (USD/K

Sqm) and Gross Margin (2019-2024)

Table 96. Mondi Main Business

Table 97. Mondi Latest Developments

Table 98. LINTEC Basic Information, Release Liners Manufacturing Base, Sales Area and Its Competitors

Table 99. LINTEC Release Liners Product Portfolios and Specifications

Table 100. LINTEC Release Liners Sales (M Sqm), Revenue (\$ Million), Price (USD/K

Sqm) and Gross Margin (2019-2024)

Table 101. LINTEC Main Business

Table 102. LINTEC Latest Developments

Table 103. Sappi Basic Information, Release Liners Manufacturing Base, Sales Area and Its Competitors

Table 104. Sappi Release Liners Product Portfolios and Specifications

Table 105. Sappi Release Liners Sales (M Sqm), Revenue (\$ Million), Price (USD/K

Sqm) and Gross Margin (2019-2024)

Table 106. Sappi Main Business

Table 107. Sappi Latest Developments

Table 108. Nordic Paper Basic Information, Release Liners Manufacturing Base, Sales Area and Its Competitors

Table 109. Nordic Paper Release Liners Product Portfolios and Specifications

Table 110. Nordic Paper Release Liners Sales (M Sqm), Revenue (\$ Million), Price

(USD/K Sqm) and Gross Margin (2019-2024)

Table 111. Nordic Paper Main Business

Table 112. Nordic Paper Latest Developments

Table 113. Delfortgroup Basic Information, Release Liners Manufacturing Base, Sales Area and Its Competitors

Table 114. Delfortgroup Release Liners Product Portfolios and Specifications

Table 115. Delfortgroup Release Liners Sales (M Sqm), Revenue (\$ Million), Price

(USD/K Sqm) and Gross Margin (2019-2024)

Table 116. Delfortgroup Main Business

Table 117. Delfortgroup Latest Developments

Table 118. Itasa Basic Information, Release Liners Manufacturing Base, Sales Area and



## Its Competitors

Table 119. Itasa Release Liners Product Portfolios and Specifications

Table 120. Itasa Release Liners Sales (M Sqm), Revenue (\$ Million), Price (USD/K

Sqm) and Gross Margin (2019-2024)

Table 121. Itasa Main Business

Table 122. Itasa Latest Developments

Table 123. Xinfeng Group Basic Information, Release Liners Manufacturing Base, Sales Area and Its Competitors

Table 124. Xinfeng Group Release Liners Product Portfolios and Specifications

Table 125. Xinfeng Group Release Liners Sales (M Sqm), Revenue (\$ Million), Price (USD/K Sqm) and Gross Margin (2019-2024)

Table 126. Xinfeng Group Main Business

Table 127. Xinfeng Group Latest Developments

Table 128. Siliconature Basic Information, Release Liners Manufacturing Base, Sales Area and Its Competitors

Table 129. Siliconature Release Liners Product Portfolios and Specifications

Table 130. Siliconature Release Liners Sales (M Sqm), Revenue (\$ Million), Price (USD/K Sqm) and Gross Margin (2019-2024)

Table 131. Siliconature Main Business

Table 132. Siliconature Latest Developments

Table 133. Laufenberg Basic Information, Release Liners Manufacturing Base, Sales Area and Its Competitors

Table 134. Laufenberg Release Liners Product Portfolios and Specifications

Table 135. Laufenberg Release Liners Sales (M Sqm), Revenue (\$ Million), Price (USD/K Sqm) and Gross Margin (2019-2024)

Table 136. Laufenberg Main Business

Table 137. Laufenberg Latest Developments

Table 138. Polyplex Basic Information, Release Liners Manufacturing Base, Sales Area and Its Competitors

Table 139. Polyplex Release Liners Product Portfolios and Specifications

Table 140. Polyplex Release Liners Sales (M Sqm), Revenue (\$ Million), Price (USD/K Sqm) and Gross Margin (2019-2024)

Table 141. Polyplex Main Business

Table 142. Polyplex Latest Developments

Table 143. Dupont Basic Information, Release Liners Manufacturing Base, Sales Area and Its Competitors

Table 144. Dupont Release Liners Product Portfolios and Specifications

Table 145. Dupont Release Liners Sales (M Sqm), Revenue (\$ Million), Price (USD/K Sqm) and Gross Margin (2019-2024)



- Table 146. Dupont Main Business
- Table 147. Dupont Latest Developments
- Table 148. Saint-Gobain Basic Information, Release Liners Manufacturing Base, Sales Area and Its Competitors
- Table 149. Saint-Gobain Release Liners Product Portfolios and Specifications
- Table 150. Saint-Gobain Release Liners Sales (M Sqm), Revenue (\$ Million), Price (USD/K Sqm) and Gross Margin (2019-2024)
- Table 151. Saint-Gobain Main Business
- Table 152. Saint-Gobain Latest Developments
- Table 153. Rossella S.r.I Basic Information, Release Liners Manufacturing Base, Sales Area and Its Competitors
- Table 154. Rossella S.r.I Release Liners Product Portfolios and Specifications
- Table 155. Rossella S.r.I Release Liners Sales (M Sqm), Revenue (\$ Million), Price (USD/K Sqm) and Gross Margin (2019-2024)
- Table 156. Rossella S.r.I Main Business
- Table 157. Rossella S.r.I Latest Developments
- Table 158. Fujiko Basic Information, Release Liners Manufacturing Base, Sales Area and Its Competitors
- Table 159. Fujiko Release Liners Product Portfolios and Specifications
- Table 160. Fujiko Release Liners Sales (M Sqm), Revenue (\$ Million), Price (USD/K Sqm) and Gross Margin (2019-2024)
- Table 161. Fujiko Main Business
- Table 162. Fujiko Latest Developments
- Table 163. Formula Basic Information, Release Liners Manufacturing Base, Sales Area and Its Competitors
- Table 164. Formula Release Liners Product Portfolios and Specifications
- Table 165. Formula Release Liners Sales (M Sqm), Revenue (\$ Million), Price (USD/K Sqm) and Gross Margin (2019-2024)
- Table 166. Formula Main Business
- Table 167. Formula Latest Developments

  Table 168. COTEK PAPERS LIMITED Basic Information, Release Liners Manufacturing
- Base, Sales Area and Its Competitors
- Table 169. COTEK PAPERS LIMITED Release Liners Product Portfolios and Specifications
- Table 170. COTEK PAPERS LIMITED Release Liners Sales (M Sqm), Revenue (\$
- Million), Price (USD/K Sqm) and Gross Margin (2019-2024)
- Table 171. COTEK PAPERS LIMITED Main Business
- Table 172. COTEK PAPERS LIMITED Latest Developments
- Table 173. DPP Basic Information, Release Liners Manufacturing Base, Sales Area and



# Its Competitors

Table 174. DPP Release Liners Product Portfolios and Specifications

Table 175. DPP Release Liners Sales (M Sqm), Revenue (\$ Million), Price (USD/K

Sqm) and Gross Margin (2019-2024)

Table 176. DPP Main Business

Table 177. DPP Latest Developments

Table 178. ShangXin Paper Basic Information, Release Liners Manufacturing Base,

Sales Area and Its Competitors

Table 179. ShangXin Paper Release Liners Product Portfolios and Specifications

Table 180. ShangXin Paper Release Liners Sales (M Sqm), Revenue (\$ Million), Price

(USD/K Sqm) and Gross Margin (2019-2024)

Table 181. ShangXin Paper Main Business

Table 182. ShangXin Paper Latest Developments



# **List Of Figures**

#### LIST OF FIGURES

- Figure 1. Picture of Release Liners
- Figure 2. Release Liners Report Years Considered
- Figure 3. Research Objectives
- Figure 4. Research Methodology
- Figure 5. Research Process and Data Source
- Figure 6. Global Release Liners Sales Growth Rate 2019-2030 (M Sqm)
- Figure 7. Global Release Liners Revenue Growth Rate 2019-2030 (\$ Millions)
- Figure 8. Release Liners Sales by Region (2019, 2023 & 2030) & (\$ Millions)
- Figure 9. Product Picture of Release Linear Paper
- Figure 10. Product Picture of Release Linear Film
- Figure 11. Global Release Liners Sales Market Share by Type in 2023
- Figure 12. Global Release Liners Revenue Market Share by Type (2019-2024)
- Figure 13. Release Liners Consumed in Composites
- Figure 14. Global Release Liners Market: Composites (2019-2024) & (M Sqm)
- Figure 15. Release Liners Consumed in Graphic Arts
- Figure 16. Global Release Liners Market: Graphic Arts (2019-2024) & (M Sqm)
- Figure 17. Release Liners Consumed in Hygiene
- Figure 18. Global Release Liners Market: Hygiene (2019-2024) & (M Sqm)
- Figure 19. Release Liners Consumed in Labels
- Figure 20. Global Release Liners Market: Labels (2019-2024) & (M Sgm)
- Figure 21. Release Liners Consumed in Tapes
- Figure 22. Global Release Liners Market: Tapes (2019-2024) & (M Sqm)
- Figure 23. Release Liners Consumed in Industrial
- Figure 24. Global Release Liners Market: Industrial (2019-2024) & (M Sqm)
- Figure 25. Release Liners Consumed in Medical
- Figure 26. Global Release Liners Market: Medical (2019-2024) & (M Sqm)
- Figure 27. Release Liners Consumed in Envelopes
- Figure 28. Global Release Liners Market: Envelopes (2019-2024) & (M Sqm)
- Figure 29. Release Liners Consumed in Others
- Figure 30. Global Release Liners Market: Others (2019-2024) & (M Sqm)
- Figure 31. Global Release Liners Sales Market Share by Application (2023)
- Figure 32. Global Release Liners Revenue Market Share by Application in 2023
- Figure 33. Release Liners Sales Market by Company in 2023 (M Sqm)
- Figure 34. Global Release Liners Sales Market Share by Company in 2023
- Figure 35. Release Liners Revenue Market by Company in 2023 (\$ Million)



- Figure 36. Global Release Liners Revenue Market Share by Company in 2023
- Figure 37. Global Release Liners Sales Market Share by Geographic Region (2019-2024)
- Figure 38. Global Release Liners Revenue Market Share by Geographic Region in 2023
- Figure 39. Americas Release Liners Sales 2019-2024 (M Sqm)
- Figure 40. Americas Release Liners Revenue 2019-2024 (\$ Millions)
- Figure 41. APAC Release Liners Sales 2019-2024 (M Sqm)
- Figure 42. APAC Release Liners Revenue 2019-2024 (\$ Millions)
- Figure 43. Europe Release Liners Sales 2019-2024 (M Sqm)
- Figure 44. Europe Release Liners Revenue 2019-2024 (\$ Millions)
- Figure 45. Middle East & Africa Release Liners Sales 2019-2024 (M Sqm)
- Figure 46. Middle East & Africa Release Liners Revenue 2019-2024 (\$ Millions)
- Figure 47. Americas Release Liners Sales Market Share by Country in 2023
- Figure 48. Americas Release Liners Revenue Market Share by Country in 2023
- Figure 49. Americas Release Liners Sales Market Share by Type (2019-2024)
- Figure 50. Americas Release Liners Sales Market Share by Application (2019-2024)
- Figure 51. United States Release Liners Revenue Growth 2019-2024 (\$ Millions)
- Figure 52. Canada Release Liners Revenue Growth 2019-2024 (\$ Millions)
- Figure 53. Mexico Release Liners Revenue Growth 2019-2024 (\$ Millions)
- Figure 54. Brazil Release Liners Revenue Growth 2019-2024 (\$ Millions)
- Figure 55. APAC Release Liners Sales Market Share by Region in 2023
- Figure 56. APAC Release Liners Revenue Market Share by Regions in 2023
- Figure 57. APAC Release Liners Sales Market Share by Type (2019-2024)
- Figure 58. APAC Release Liners Sales Market Share by Application (2019-2024)
- Figure 59. China Release Liners Revenue Growth 2019-2024 (\$ Millions)
- Figure 60. Japan Release Liners Revenue Growth 2019-2024 (\$ Millions)
- Figure 61. South Korea Release Liners Revenue Growth 2019-2024 (\$ Millions)
- Figure 62. Southeast Asia Release Liners Revenue Growth 2019-2024 (\$ Millions)
- Figure 63. India Release Liners Revenue Growth 2019-2024 (\$ Millions)
- Figure 64. Australia Release Liners Revenue Growth 2019-2024 (\$ Millions)
- Figure 65. China Taiwan Release Liners Revenue Growth 2019-2024 (\$ Millions)
- Figure 66. Europe Release Liners Sales Market Share by Country in 2023
- Figure 67. Europe Release Liners Revenue Market Share by Country in 2023
- Figure 68. Europe Release Liners Sales Market Share by Type (2019-2024)
- Figure 69. Europe Release Liners Sales Market Share by Application (2019-2024)
- Figure 70. Germany Release Liners Revenue Growth 2019-2024 (\$ Millions)
- Figure 71. France Release Liners Revenue Growth 2019-2024 (\$ Millions)
- Figure 72. UK Release Liners Revenue Growth 2019-2024 (\$ Millions)
- Figure 73. Italy Release Liners Revenue Growth 2019-2024 (\$ Millions)



- Figure 74. Russia Release Liners Revenue Growth 2019-2024 (\$ Millions)
- Figure 75. Middle East & Africa Release Liners Sales Market Share by Country in 2023
- Figure 76. Middle East & Africa Release Liners Revenue Market Share by Country in 2023
- Figure 77. Middle East & Africa Release Liners Sales Market Share by Type (2019-2024)
- Figure 78. Middle East & Africa Release Liners Sales Market Share by Application (2019-2024)
- Figure 79. Egypt Release Liners Revenue Growth 2019-2024 (\$ Millions)
- Figure 80. South Africa Release Liners Revenue Growth 2019-2024 (\$ Millions)
- Figure 81. Israel Release Liners Revenue Growth 2019-2024 (\$ Millions)
- Figure 82. Turkey Release Liners Revenue Growth 2019-2024 (\$ Millions)
- Figure 83. GCC Country Release Liners Revenue Growth 2019-2024 (\$ Millions)
- Figure 84. Manufacturing Cost Structure Analysis of Release Liners in 2023
- Figure 85. Manufacturing Process Analysis of Release Liners
- Figure 86. Industry Chain Structure of Release Liners
- Figure 87. Channels of Distribution
- Figure 88. Global Release Liners Sales Market Forecast by Region (2025-2030)
- Figure 89. Global Release Liners Revenue Market Share Forecast by Region (2025-2030)
- Figure 90. Global Release Liners Sales Market Share Forecast by Type (2025-2030)
- Figure 91. Global Release Liners Revenue Market Share Forecast by Type (2025-2030)
- Figure 92. Global Release Liners Sales Market Share Forecast by Application (2025-2030)
- Figure 93. Global Release Liners Revenue Market Share Forecast by Application (2025-2030)



## I would like to order

Product name: Global Release Liners Market Growth 2024-2030

Product link: https://marketpublishers.com/r/GB08191755DEN.html

Price: US\$ 3,660.00 (Single User License / Electronic Delivery)

If you want to order Corporate License or Hard Copy, please, contact our Customer

Service:

info@marketpublishers.com

# **Payment**

To pay by Credit Card (Visa, MasterCard, American Express, PayPal), please, click button on product page <a href="https://marketpublishers.com/r/GB08191755DEN.html">https://marketpublishers.com/r/GB08191755DEN.html</a>

To pay by Wire Transfer, please, fill in your contact details in the form below:

First name:		
Last name:		
Email:		
Company:		
Address:		
City:		
Zip code:		
Country:		
Tel:		
Fax:		
Your message:		
	**All fields are required	
	Custumer signature	

Please, note that by ordering from marketpublishers.com you are agreeing to our Terms & Conditions at <a href="https://marketpublishers.com/docs/terms.html">https://marketpublishers.com/docs/terms.html</a>

To place an order via fax simply print this form, fill in the information below and fax the completed form to +44 20 7900 3970