

Global Refrigerator Deodorizer Market Growth 2023-2029

https://marketpublishers.com/r/G248F0834F9CEN.html

Date: July 2023

Pages: 106

Price: US\$ 3,660.00 (Single User License)

ID: G248F0834F9CEN

Abstracts

The report requires updating with new data and is sent in 48 hours after order is placed.

According to our (LP Info Research) latest study, the global Refrigerator Deodorizer market size was valued at US\$ million in 2022. With growing demand in downstream market and recovery from influence of COVID-19 and the Russia-Ukraine War, the Refrigerator Deodorizer is forecast to a readjusted size of US\$ million by 2029 with a CAGR of % during review period.

The research report highlights the growth potential of the global Refrigerator Deodorizer market. With recovery from influence of COVID-19 and the Russia-Ukraine War, Refrigerator Deodorizer are expected to show stable growth in the future market. However, product differentiation, reducing costs, and supply chain optimization remain crucial for the widespread adoption of Refrigerator Deodorizer. Market players need to invest in research and development, forge strategic partnerships, and align their offerings with evolving consumer preferences to capitalize on the immense opportunities presented by the Refrigerator Deodorizer market.

Key Features:

The report on Refrigerator Deodorizer market reflects various aspects and provide valuable insights into the industry.

Market Size and Growth: The research report provide an overview of the current size and growth of the Refrigerator Deodorizer market. It may include historical data, market segmentation by Type (e.g., Needs to be Replaced, No Need to Replace), and regional breakdowns.



Market Drivers and Challenges: The report can identify and analyse the factors driving the growth of the Refrigerator Deodorizer market, such as government regulations, environmental concerns, technological advancements, and changing consumer preferences. It can also highlight the challenges faced by the industry, including infrastructure limitations, range anxiety, and high upfront costs.

Competitive Landscape: The research report provides analysis of the competitive landscape within the Refrigerator Deodorizer market. It includes profiles of key players, their market share, strategies, and product offerings. The report can also highlight emerging players and their potential impact on the market.

Technological Developments: The research report can delve into the latest technological developments in the Refrigerator Deodorizer industry. This include advancements in Refrigerator Deodorizer technology, Refrigerator Deodorizer new entrants, Refrigerator Deodorizer new investment, and other innovations that are shaping the future of Refrigerator Deodorizer.

Downstream Procumbent Preference: The report can shed light on customer procumbent behaviour and adoption trends in the Refrigerator Deodorizer market. It includes factors influencing customer 'purchasing decisions, preferences for Refrigerator Deodorizer product.

Government Policies and Incentives: The research report analyse the impact of government policies and incentives on the Refrigerator Deodorizer market. This may include an assessment of regulatory frameworks, subsidies, tax incentives, and other measures aimed at promoting Refrigerator Deodorizer market. The report also evaluates the effectiveness of these policies in driving market growth.

Environmental Impact and Sustainability: The research report assess the environmental impact and sustainability aspects of the Refrigerator Deodorizer market.

Market Forecasts and Future Outlook: Based on the analysis conducted, the research report provide market forecasts and outlook for the Refrigerator Deodorizer industry. This includes projections of market size, growth rates, regional trends, and predictions on technological advancements and policy developments.

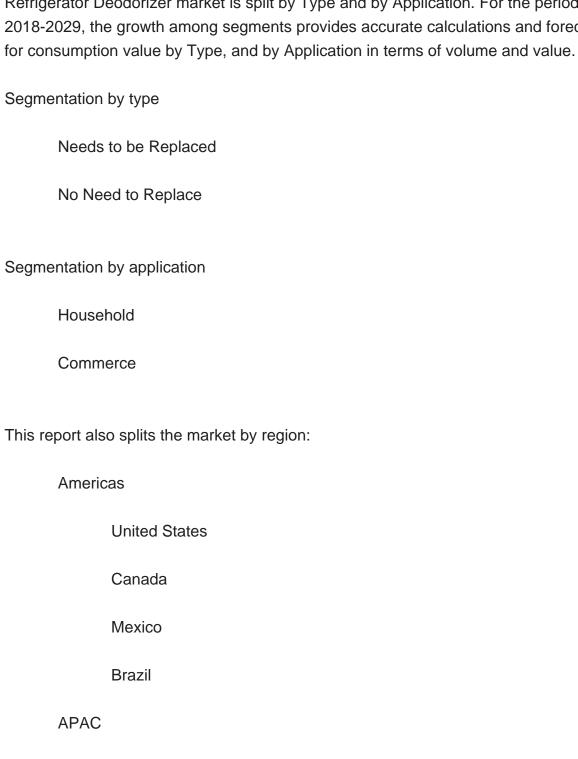
Recommendations and Opportunities: The report conclude with recommendations for industry stakeholders, policymakers, and investors. It highlights potential opportunities



for market players to capitalize on emerging trends, overcome challenges, and contribute to the growth and development of the Refrigerator Deodorizer market.

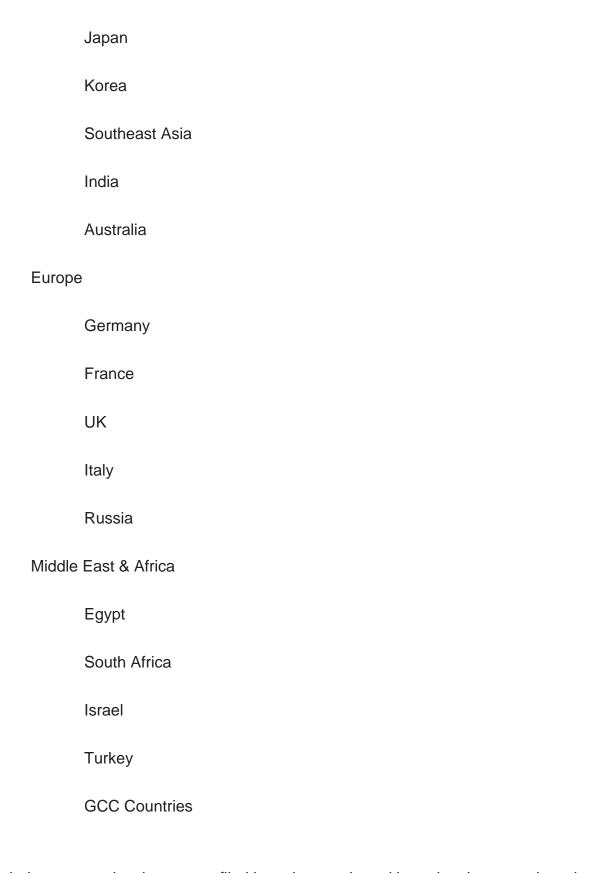
Market Segmentation:

Refrigerator Deodorizer market is split by Type and by Application. For the period 2018-2029, the growth among segments provides accurate calculations and forecasts



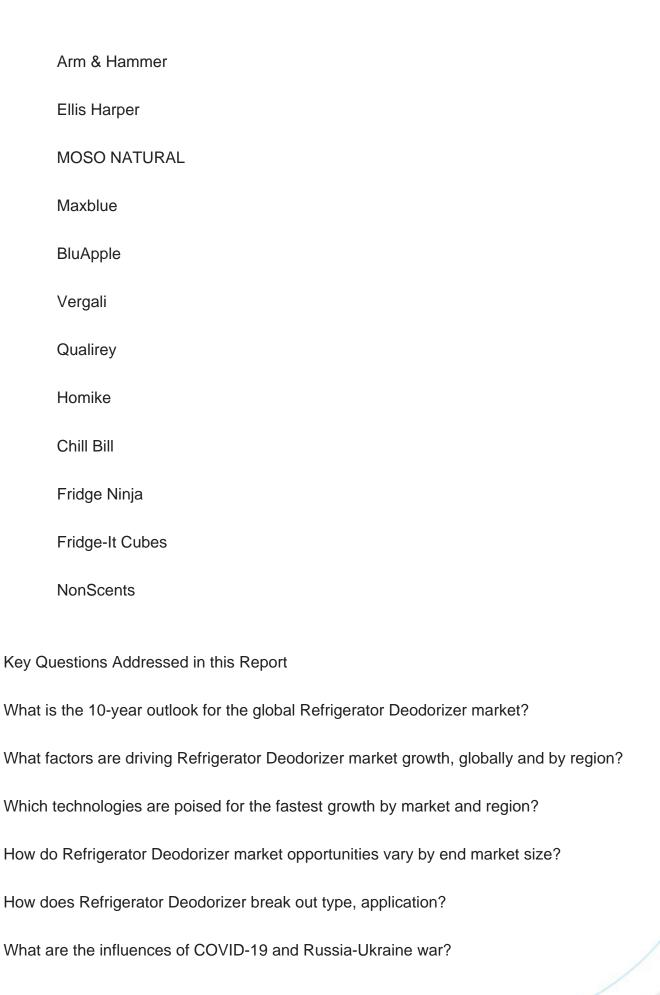
China





The below companies that are profiled have been selected based on inputs gathered from primary experts and analyzing the company's coverage, product portfolio, its market penetration.







Contents

1 SCOPE OF THE REPORT

- 1.1 Market Introduction
- 1.2 Years Considered
- 1.3 Research Objectives
- 1.4 Market Research Methodology
- 1.5 Research Process and Data Source
- 1.6 Economic Indicators
- 1.7 Currency Considered
- 1.8 Market Estimation Caveats

2 EXECUTIVE SUMMARY

- 2.1 World Market Overview
- 2.1.1 Global Refrigerator Deodorizer Annual Sales 2018-2029
- 2.1.2 World Current & Future Analysis for Refrigerator Deodorizer by Geographic Region, 2018, 2022 & 2029
- 2.1.3 World Current & Future Analysis for Refrigerator Deodorizer by Country/Region, 2018, 2022 & 2029
- 2.2 Refrigerator Deodorizer Segment by Type
 - 2.2.1 Needs to be Replaced
 - 2.2.2 No Need to Replace
- 2.3 Refrigerator Deodorizer Sales by Type
 - 2.3.1 Global Refrigerator Deodorizer Sales Market Share by Type (2018-2023)
 - 2.3.2 Global Refrigerator Deodorizer Revenue and Market Share by Type (2018-2023)
 - 2.3.3 Global Refrigerator Deodorizer Sale Price by Type (2018-2023)
- 2.4 Refrigerator Deodorizer Segment by Application
 - 2.4.1 Household
 - 2.4.2 Commerce
- 2.5 Refrigerator Deodorizer Sales by Application
 - 2.5.1 Global Refrigerator Deodorizer Sale Market Share by Application (2018-2023)
- 2.5.2 Global Refrigerator Deodorizer Revenue and Market Share by Application (2018-2023)
 - 2.5.3 Global Refrigerator Deodorizer Sale Price by Application (2018-2023)

3 GLOBAL REFRIGERATOR DEODORIZER BY COMPANY



- 3.1 Global Refrigerator Deodorizer Breakdown Data by Company
 - 3.1.1 Global Refrigerator Deodorizer Annual Sales by Company (2018-2023)
 - 3.1.2 Global Refrigerator Deodorizer Sales Market Share by Company (2018-2023)
- 3.2 Global Refrigerator Deodorizer Annual Revenue by Company (2018-2023)
 - 3.2.1 Global Refrigerator Deodorizer Revenue by Company (2018-2023)
- 3.2.2 Global Refrigerator Deodorizer Revenue Market Share by Company (2018-2023)
- 3.3 Global Refrigerator Deodorizer Sale Price by Company
- 3.4 Key Manufacturers Refrigerator Deodorizer Producing Area Distribution, Sales Area, Product Type
 - 3.4.1 Key Manufacturers Refrigerator Deodorizer Product Location Distribution
 - 3.4.2 Players Refrigerator Deodorizer Products Offered
- 3.5 Market Concentration Rate Analysis
 - 3.5.1 Competition Landscape Analysis
 - 3.5.2 Concentration Ratio (CR3, CR5 and CR10) & (2018-2023)
- 3.6 New Products and Potential Entrants
- 3.7 Mergers & Acquisitions, Expansion

4 WORLD HISTORIC REVIEW FOR REFRIGERATOR DEODORIZER BY GEOGRAPHIC REGION

- 4.1 World Historic Refrigerator Deodorizer Market Size by Geographic Region (2018-2023)
- 4.1.1 Global Refrigerator Deodorizer Annual Sales by Geographic Region (2018-2023)
- 4.1.2 Global Refrigerator Deodorizer Annual Revenue by Geographic Region (2018-2023)
- 4.2 World Historic Refrigerator Deodorizer Market Size by Country/Region (2018-2023)
 - 4.2.1 Global Refrigerator Deodorizer Annual Sales by Country/Region (2018-2023)
 - 4.2.2 Global Refrigerator Deodorizer Annual Revenue by Country/Region (2018-2023)
- 4.3 Americas Refrigerator Deodorizer Sales Growth
- 4.4 APAC Refrigerator Deodorizer Sales Growth
- 4.5 Europe Refrigerator Deodorizer Sales Growth
- 4.6 Middle East & Africa Refrigerator Deodorizer Sales Growth

5 AMERICAS

- 5.1 Americas Refrigerator Deodorizer Sales by Country
 - 5.1.1 Americas Refrigerator Deodorizer Sales by Country (2018-2023)
 - 5.1.2 Americas Refrigerator Deodorizer Revenue by Country (2018-2023)
- 5.2 Americas Refrigerator Deodorizer Sales by Type



- 5.3 Americas Refrigerator Deodorizer Sales by Application
- 5.4 United States
- 5.5 Canada
- 5.6 Mexico
- 5.7 Brazil

6 APAC

- 6.1 APAC Refrigerator Deodorizer Sales by Region
 - 6.1.1 APAC Refrigerator Deodorizer Sales by Region (2018-2023)
 - 6.1.2 APAC Refrigerator Deodorizer Revenue by Region (2018-2023)
- 6.2 APAC Refrigerator Deodorizer Sales by Type
- 6.3 APAC Refrigerator Deodorizer Sales by Application
- 6.4 China
- 6.5 Japan
- 6.6 South Korea
- 6.7 Southeast Asia
- 6.8 India
- 6.9 Australia
- 6.10 China Taiwan

7 EUROPE

- 7.1 Europe Refrigerator Deodorizer by Country
- 7.1.1 Europe Refrigerator Deodorizer Sales by Country (2018-2023)
- 7.1.2 Europe Refrigerator Deodorizer Revenue by Country (2018-2023)
- 7.2 Europe Refrigerator Deodorizer Sales by Type
- 7.3 Europe Refrigerator Deodorizer Sales by Application
- 7.4 Germany
- 7.5 France
- 7.6 UK
- 7.7 Italy
- 7.8 Russia

8 MIDDLE EAST & AFRICA

- 8.1 Middle East & Africa Refrigerator Deodorizer by Country
 - 8.1.1 Middle East & Africa Refrigerator Deodorizer Sales by Country (2018-2023)
 - 8.1.2 Middle East & Africa Refrigerator Deodorizer Revenue by Country (2018-2023)



- 8.2 Middle East & Africa Refrigerator Deodorizer Sales by Type
- 8.3 Middle East & Africa Refrigerator Deodorizer Sales by Application
- 8.4 Egypt
- 8.5 South Africa
- 8.6 Israel
- 8.7 Turkey
- 8.8 GCC Countries

9 MARKET DRIVERS, CHALLENGES AND TRENDS

- 9.1 Market Drivers & Growth Opportunities
- 9.2 Market Challenges & Risks
- 9.3 Industry Trends

10 MANUFACTURING COST STRUCTURE ANALYSIS

- 10.1 Raw Material and Suppliers
- 10.2 Manufacturing Cost Structure Analysis of Refrigerator Deodorizer
- 10.3 Manufacturing Process Analysis of Refrigerator Deodorizer
- 10.4 Industry Chain Structure of Refrigerator Deodorizer

11 MARKETING, DISTRIBUTORS AND CUSTOMER

- 11.1 Sales Channel
 - 11.1.1 Direct Channels
 - 11.1.2 Indirect Channels
- 11.2 Refrigerator Deodorizer Distributors
- 11.3 Refrigerator Deodorizer Customer

12 WORLD FORECAST REVIEW FOR REFRIGERATOR DEODORIZER BY GEOGRAPHIC REGION

- 12.1 Global Refrigerator Deodorizer Market Size Forecast by Region
 - 12.1.1 Global Refrigerator Deodorizer Forecast by Region (2024-2029)
- 12.1.2 Global Refrigerator Deodorizer Annual Revenue Forecast by Region (2024-2029)
- 12.2 Americas Forecast by Country
- 12.3 APAC Forecast by Region
- 12.4 Europe Forecast by Country



- 12.5 Middle East & Africa Forecast by Country
- 12.6 Global Refrigerator Deodorizer Forecast by Type
- 12.7 Global Refrigerator Deodorizer Forecast by Application

13 KEY PLAYERS ANALYSIS

- 13.1 Arm & Hammer
 - 13.1.1 Arm & Hammer Company Information
 - 13.1.2 Arm & Hammer Refrigerator Deodorizer Product Portfolios and Specifications
- 13.1.3 Arm & Hammer Refrigerator Deodorizer Sales, Revenue, Price and Gross Margin (2018-2023)
 - 13.1.4 Arm & Hammer Main Business Overview
 - 13.1.5 Arm & Hammer Latest Developments
- 13.2 Ellis Harper
 - 13.2.1 Ellis Harper Company Information
- 13.2.2 Ellis Harper Refrigerator Deodorizer Product Portfolios and Specifications
- 13.2.3 Ellis Harper Refrigerator Deodorizer Sales, Revenue, Price and Gross Margin (2018-2023)
 - 13.2.4 Ellis Harper Main Business Overview
 - 13.2.5 Ellis Harper Latest Developments
- 13.3 MOSO NATURAL
 - 13.3.1 MOSO NATURAL Company Information
 - 13.3.2 MOSO NATURAL Refrigerator Deodorizer Product Portfolios and Specifications
- 13.3.3 MOSO NATURAL Refrigerator Deodorizer Sales, Revenue, Price and Gross Margin (2018-2023)
 - 13.3.4 MOSO NATURAL Main Business Overview
 - 13.3.5 MOSO NATURAL Latest Developments
- 13.4 Maxblue
 - 13.4.1 Maxblue Company Information
 - 13.4.2 Maxblue Refrigerator Deodorizer Product Portfolios and Specifications
- 13.4.3 Maxblue Refrigerator Deodorizer Sales, Revenue, Price and Gross Margin (2018-2023)
 - 13.4.4 Maxblue Main Business Overview
 - 13.4.5 Maxblue Latest Developments
- 13.5 BluApple
 - 13.5.1 BluApple Company Information
 - 13.5.2 BluApple Refrigerator Deodorizer Product Portfolios and Specifications
- 13.5.3 BluApple Refrigerator Deodorizer Sales, Revenue, Price and Gross Margin (2018-2023)



- 13.5.4 BluApple Main Business Overview
- 13.5.5 BluApple Latest Developments
- 13.6 Vergali
 - 13.6.1 Vergali Company Information
 - 13.6.2 Vergali Refrigerator Deodorizer Product Portfolios and Specifications
- 13.6.3 Vergali Refrigerator Deodorizer Sales, Revenue, Price and Gross Margin (2018-2023)
 - 13.6.4 Vergali Main Business Overview
 - 13.6.5 Vergali Latest Developments
- 13.7 Qualirey
- 13.7.1 Qualirey Company Information
- 13.7.2 Qualirey Refrigerator Deodorizer Product Portfolios and Specifications
- 13.7.3 Qualirey Refrigerator Deodorizer Sales, Revenue, Price and Gross Margin (2018-2023)
 - 13.7.4 Qualirey Main Business Overview
 - 13.7.5 Qualirey Latest Developments
- 13.8 Homike
 - 13.8.1 Homike Company Information
 - 13.8.2 Homike Refrigerator Deodorizer Product Portfolios and Specifications
- 13.8.3 Homike Refrigerator Deodorizer Sales, Revenue, Price and Gross Margin (2018-2023)
 - 13.8.4 Homike Main Business Overview
 - 13.8.5 Homike Latest Developments
- 13.9 Chill Bill
 - 13.9.1 Chill Bill Company Information
 - 13.9.2 Chill Bill Refrigerator Deodorizer Product Portfolios and Specifications
- 13.9.3 Chill Bill Refrigerator Deodorizer Sales, Revenue, Price and Gross Margin (2018-2023)
 - 13.9.4 Chill Bill Main Business Overview
 - 13.9.5 Chill Bill Latest Developments
- 13.10 Fridge Ninja
 - 13.10.1 Fridge Ninja Company Information
 - 13.10.2 Fridge Ninja Refrigerator Deodorizer Product Portfolios and Specifications
- 13.10.3 Fridge Ninja Refrigerator Deodorizer Sales, Revenue, Price and Gross Margin (2018-2023)
 - 13.10.4 Fridge Ninja Main Business Overview
 - 13.10.5 Fridge Ninja Latest Developments
- 13.11 Fridge-It Cubes
 - 13.11.1 Fridge-It Cubes Company Information



- 13.11.2 Fridge-It Cubes Refrigerator Deodorizer Product Portfolios and Specifications
- 13.11.3 Fridge-It Cubes Refrigerator Deodorizer Sales, Revenue, Price and Gross Margin (2018-2023)
 - 13.11.4 Fridge-It Cubes Main Business Overview
 - 13.11.5 Fridge-It Cubes Latest Developments
- 13.12 NonScents
 - 13.12.1 NonScents Company Information
 - 13.12.2 NonScents Refrigerator Deodorizer Product Portfolios and Specifications
- 13.12.3 NonScents Refrigerator Deodorizer Sales, Revenue, Price and Gross Margin (2018-2023)
 - 13.12.4 NonScents Main Business Overview
 - 13.12.5 NonScents Latest Developments

14 RESEARCH FINDINGS AND CONCLUSION



List Of Tables

LIST OF TABLES

- Table 1. Refrigerator Deodorizer Annual Sales CAGR by Geographic Region (2018, 2022 & 2029) & (\$ millions)
- Table 2. Refrigerator Deodorizer Annual Sales CAGR by Country/Region (2018, 2022 & 2029) & (\$ millions)
- Table 3. Major Players of Needs to be Replaced
- Table 4. Major Players of No Need to Replace
- Table 5. Global Refrigerator Deodorizer Sales by Type (2018-2023) & (K Units)
- Table 6. Global Refrigerator Deodorizer Sales Market Share by Type (2018-2023)
- Table 7. Global Refrigerator Deodorizer Revenue by Type (2018-2023) & (\$ million)
- Table 8. Global Refrigerator Deodorizer Revenue Market Share by Type (2018-2023)
- Table 9. Global Refrigerator Deodorizer Sale Price by Type (2018-2023) & (US\$/Unit)
- Table 10. Global Refrigerator Deodorizer Sales by Application (2018-2023) & (K Units)
- Table 11. Global Refrigerator Deodorizer Sales Market Share by Application (2018-2023)
- Table 12. Global Refrigerator Deodorizer Revenue by Application (2018-2023)
- Table 13. Global Refrigerator Deodorizer Revenue Market Share by Application (2018-2023)
- Table 14. Global Refrigerator Deodorizer Sale Price by Application (2018-2023) & (US\$/Unit)
- Table 15. Global Refrigerator Deodorizer Sales by Company (2018-2023) & (K Units)
- Table 16. Global Refrigerator Deodorizer Sales Market Share by Company (2018-2023)
- Table 17. Global Refrigerator Deodorizer Revenue by Company (2018-2023) (\$ Millions)
- Table 18. Global Refrigerator Deodorizer Revenue Market Share by Company (2018-2023)
- Table 19. Global Refrigerator Deodorizer Sale Price by Company (2018-2023) & (US\$/Unit)
- Table 20. Key Manufacturers Refrigerator Deodorizer Producing Area Distribution and Sales Area
- Table 21. Players Refrigerator Deodorizer Products Offered
- Table 22. Refrigerator Deodorizer Concentration Ratio (CR3, CR5 and CR10) & (2018-2023)
- Table 23. New Products and Potential Entrants
- Table 24. Mergers & Acquisitions, Expansion
- Table 25. Global Refrigerator Deodorizer Sales by Geographic Region (2018-2023) &



(K Units)

- Table 26. Global Refrigerator Deodorizer Sales Market Share Geographic Region (2018-2023)
- Table 27. Global Refrigerator Deodorizer Revenue by Geographic Region (2018-2023) & (\$ millions)
- Table 28. Global Refrigerator Deodorizer Revenue Market Share by Geographic Region (2018-2023)
- Table 29. Global Refrigerator Deodorizer Sales by Country/Region (2018-2023) & (K Units)
- Table 30. Global Refrigerator Deodorizer Sales Market Share by Country/Region (2018-2023)
- Table 31. Global Refrigerator Deodorizer Revenue by Country/Region (2018-2023) & (\$ millions)
- Table 32. Global Refrigerator Deodorizer Revenue Market Share by Country/Region (2018-2023)
- Table 33. Americas Refrigerator Deodorizer Sales by Country (2018-2023) & (K Units)
- Table 34. Americas Refrigerator Deodorizer Sales Market Share by Country (2018-2023)
- Table 35. Americas Refrigerator Deodorizer Revenue by Country (2018-2023) & (\$ Millions)
- Table 36. Americas Refrigerator Deodorizer Revenue Market Share by Country (2018-2023)
- Table 37. Americas Refrigerator Deodorizer Sales by Type (2018-2023) & (K Units)
- Table 38. Americas Refrigerator Deodorizer Sales by Application (2018-2023) & (K Units)
- Table 39. APAC Refrigerator Deodorizer Sales by Region (2018-2023) & (K Units)
- Table 40. APAC Refrigerator Deodorizer Sales Market Share by Region (2018-2023)
- Table 41. APAC Refrigerator Deodorizer Revenue by Region (2018-2023) & (\$ Millions)
- Table 42. APAC Refrigerator Deodorizer Revenue Market Share by Region (2018-2023)
- Table 43. APAC Refrigerator Deodorizer Sales by Type (2018-2023) & (K Units)
- Table 44. APAC Refrigerator Deodorizer Sales by Application (2018-2023) & (K Units)
- Table 45. Europe Refrigerator Deodorizer Sales by Country (2018-2023) & (K Units)
- Table 46. Europe Refrigerator Deodorizer Sales Market Share by Country (2018-2023)
- Table 47. Europe Refrigerator Deodorizer Revenue by Country (2018-2023) & (\$ Millions)
- Table 48. Europe Refrigerator Deodorizer Revenue Market Share by Country (2018-2023)
- Table 49. Europe Refrigerator Deodorizer Sales by Type (2018-2023) & (K Units)
- Table 50. Europe Refrigerator Deodorizer Sales by Application (2018-2023) & (K Units)



- Table 51. Middle East & Africa Refrigerator Deodorizer Sales by Country (2018-2023) & (K Units)
- Table 52. Middle East & Africa Refrigerator Deodorizer Sales Market Share by Country (2018-2023)
- Table 53. Middle East & Africa Refrigerator Deodorizer Revenue by Country (2018-2023) & (\$ Millions)
- Table 54. Middle East & Africa Refrigerator Deodorizer Revenue Market Share by Country (2018-2023)
- Table 55. Middle East & Africa Refrigerator Deodorizer Sales by Type (2018-2023) & (K Units)
- Table 56. Middle East & Africa Refrigerator Deodorizer Sales by Application (2018-2023) & (K Units)
- Table 57. Key Market Drivers & Growth Opportunities of Refrigerator Deodorizer
- Table 58. Key Market Challenges & Risks of Refrigerator Deodorizer
- Table 59. Key Industry Trends of Refrigerator Deodorizer
- Table 60. Refrigerator Deodorizer Raw Material
- Table 61. Key Suppliers of Raw Materials
- Table 62. Refrigerator Deodorizer Distributors List
- Table 63. Refrigerator Deodorizer Customer List
- Table 64. Global Refrigerator Deodorizer Sales Forecast by Region (2024-2029) & (K Units)
- Table 65. Global Refrigerator Deodorizer Revenue Forecast by Region (2024-2029) & (\$ millions)
- Table 66. Americas Refrigerator Deodorizer Sales Forecast by Country (2024-2029) & (K Units)
- Table 67. Americas Refrigerator Deodorizer Revenue Forecast by Country (2024-2029) & (\$ millions)
- Table 68. APAC Refrigerator Deodorizer Sales Forecast by Region (2024-2029) & (K Units)
- Table 69. APAC Refrigerator Deodorizer Revenue Forecast by Region (2024-2029) & (\$ millions)
- Table 70. Europe Refrigerator Deodorizer Sales Forecast by Country (2024-2029) & (K Units)
- Table 71. Europe Refrigerator Deodorizer Revenue Forecast by Country (2024-2029) & (\$ millions)
- Table 72. Middle East & Africa Refrigerator Deodorizer Sales Forecast by Country (2024-2029) & (K Units)
- Table 73. Middle East & Africa Refrigerator Deodorizer Revenue Forecast by Country (2024-2029) & (\$ millions)



Table 74. Global Refrigerator Deodorizer Sales Forecast by Type (2024-2029) & (K Units)

Table 75. Global Refrigerator Deodorizer Revenue Forecast by Type (2024-2029) & (\$ Millions)

Table 76. Global Refrigerator Deodorizer Sales Forecast by Application (2024-2029) & (K Units)

Table 77. Global Refrigerator Deodorizer Revenue Forecast by Application (2024-2029) & (\$ Millions)

Table 78. Arm & Hammer Basic Information, Refrigerator Deodorizer Manufacturing Base, Sales Area and Its Competitors

Table 79. Arm & Hammer Refrigerator Deodorizer Product Portfolios and Specifications

Table 80. Arm & Hammer Refrigerator Deodorizer Sales (K Units), Revenue (\$ Million),

Price (US\$/Unit) and Gross Margin (2018-2023)

Table 81. Arm & Hammer Main Business

Table 82. Arm & Hammer Latest Developments

Table 83. Ellis Harper Basic Information, Refrigerator Deodorizer Manufacturing Base,

Sales Area and Its Competitors

Table 84. Ellis Harper Refrigerator Deodorizer Product Portfolios and Specifications

Table 85. Ellis Harper Refrigerator Deodorizer Sales (K Units), Revenue (\$ Million),

Price (US\$/Unit) and Gross Margin (2018-2023)

Table 86. Ellis Harper Main Business

Table 87. Ellis Harper Latest Developments

Table 88. MOSO NATURAL Basic Information, Refrigerator Deodorizer Manufacturing

Base, Sales Area and Its Competitors

Table 89. MOSO NATURAL Refrigerator Deodorizer Product Portfolios and Specifications

Table 90. MOSO NATURAL Refrigerator Deodorizer Sales (K Units), Revenue (\$

Million), Price (US\$/Unit) and Gross Margin (2018-2023)

Table 91. MOSO NATURAL Main Business

Table 92. MOSO NATURAL Latest Developments

Table 93. Maxblue Basic Information, Refrigerator Deodorizer Manufacturing Base,

Sales Area and Its Competitors

Table 94. Maxblue Refrigerator Deodorizer Product Portfolios and Specifications

Table 95. Maxblue Refrigerator Deodorizer Sales (K Units), Revenue (\$ Million), Price (US\$/Unit) and Gross Margin (2018-2023)

Table 96. Maxblue Main Business

Table 97. Maxblue Latest Developments

Table 98. BluApple Basic Information, Refrigerator Deodorizer Manufacturing Base,

Sales Area and Its Competitors



Table 99. BluApple Refrigerator Deodorizer Product Portfolios and Specifications

Table 100. BluApple Refrigerator Deodorizer Sales (K Units), Revenue (\$ Million), Price

(US\$/Unit) and Gross Margin (2018-2023)

Table 101. BluApple Main Business

Table 102. BluApple Latest Developments

Table 103. Vergali Basic Information, Refrigerator Deodorizer Manufacturing Base,

Sales Area and Its Competitors

Table 104. Vergali Refrigerator Deodorizer Product Portfolios and Specifications

Table 105. Vergali Refrigerator Deodorizer Sales (K Units), Revenue (\$ Million), Price

(US\$/Unit) and Gross Margin (2018-2023)

Table 106. Vergali Main Business

Table 107. Vergali Latest Developments

Table 108. Qualirey Basic Information, Refrigerator Deodorizer Manufacturing Base,

Sales Area and Its Competitors

Table 109. Qualirey Refrigerator Deodorizer Product Portfolios and Specifications

Table 110. Qualirey Refrigerator Deodorizer Sales (K Units), Revenue (\$ Million), Price

(US\$/Unit) and Gross Margin (2018-2023)

Table 111. Qualirey Main Business

Table 112. Qualirey Latest Developments

Table 113. Homike Basic Information, Refrigerator Deodorizer Manufacturing Base,

Sales Area and Its Competitors

Table 114. Homike Refrigerator Deodorizer Product Portfolios and Specifications

Table 115. Homike Refrigerator Deodorizer Sales (K Units), Revenue (\$ Million), Price

(US\$/Unit) and Gross Margin (2018-2023)

Table 116. Homike Main Business

Table 117. Homike Latest Developments

Table 118. Chill Bill Basic Information, Refrigerator Deodorizer Manufacturing Base,

Sales Area and Its Competitors

Table 119. Chill Bill Refrigerator Deodorizer Product Portfolios and Specifications

Table 120. Chill Bill Refrigerator Deodorizer Sales (K Units), Revenue (\$ Million), Price

(US\$/Unit) and Gross Margin (2018-2023)

Table 121. Chill Bill Main Business

Table 122. Chill Bill Latest Developments

Table 123. Fridge Ninja Basic Information, Refrigerator Deodorizer Manufacturing Base,

Sales Area and Its Competitors

Table 124. Fridge Ninja Refrigerator Deodorizer Product Portfolios and Specifications

Table 125. Fridge Ninja Refrigerator Deodorizer Sales (K Units), Revenue (\$ Million),

Price (US\$/Unit) and Gross Margin (2018-2023)

Table 126. Fridge Ninja Main Business



Table 127. Fridge Ninja Latest Developments

Table 128. Fridge-It Cubes Basic Information, Refrigerator Deodorizer Manufacturing

Base, Sales Area and Its Competitors

Table 129. Fridge-It Cubes Refrigerator Deodorizer Product Portfolios and

Specifications

Table 130. Fridge-It Cubes Refrigerator Deodorizer Sales (K Units), Revenue (\$

Million), Price (US\$/Unit) and Gross Margin (2018-2023)

Table 131. Fridge-It Cubes Main Business

Table 132. Fridge-It Cubes Latest Developments

Table 133. NonScents Basic Information, Refrigerator Deodorizer Manufacturing Base,

Sales Area and Its Competitors

Table 134. NonScents Refrigerator Deodorizer Product Portfolios and Specifications

Table 135. NonScents Refrigerator Deodorizer Sales (K Units), Revenue (\$ Million),

Price (US\$/Unit) and Gross Margin (2018-2023)

Table 136. NonScents Main Business

Table 137. NonScents Latest Developments



List Of Figures

LIST OF FIGURES

- Figure 1. Picture of Refrigerator Deodorizer
- Figure 2. Refrigerator Deodorizer Report Years Considered
- Figure 3. Research Objectives
- Figure 4. Research Methodology
- Figure 5. Research Process and Data Source
- Figure 6. Global Refrigerator Deodorizer Sales Growth Rate 2018-2029 (K Units)
- Figure 7. Global Refrigerator Deodorizer Revenue Growth Rate 2018-2029 (\$ Millions)
- Figure 8. Refrigerator Deodorizer Sales by Region (2018, 2022 & 2029) & (\$ Millions)
- Figure 9. Product Picture of Needs to be Replaced
- Figure 10. Product Picture of No Need to Replace
- Figure 11. Global Refrigerator Deodorizer Sales Market Share by Type in 2022
- Figure 12. Global Refrigerator Deodorizer Revenue Market Share by Type (2018-2023)
- Figure 13. Refrigerator Deodorizer Consumed in Household
- Figure 14. Global Refrigerator Deodorizer Market: Household (2018-2023) & (K Units)
- Figure 15. Refrigerator Deodorizer Consumed in Commerce
- Figure 16. Global Refrigerator Deodorizer Market: Commerce (2018-2023) & (K Units)
- Figure 17. Global Refrigerator Deodorizer Sales Market Share by Application (2022)
- Figure 18. Global Refrigerator Deodorizer Revenue Market Share by Application in 2022
- Figure 19. Refrigerator Deodorizer Sales Market by Company in 2022 (K Units)
- Figure 20. Global Refrigerator Deodorizer Sales Market Share by Company in 2022
- Figure 21. Refrigerator Deodorizer Revenue Market by Company in 2022 (\$ Million)
- Figure 22. Global Refrigerator Deodorizer Revenue Market Share by Company in 2022
- Figure 23. Global Refrigerator Deodorizer Sales Market Share by Geographic Region (2018-2023)
- Figure 24. Global Refrigerator Deodorizer Revenue Market Share by Geographic Region in 2022
- Figure 25. Americas Refrigerator Deodorizer Sales 2018-2023 (K Units)
- Figure 26. Americas Refrigerator Deodorizer Revenue 2018-2023 (\$ Millions)
- Figure 27. APAC Refrigerator Deodorizer Sales 2018-2023 (K Units)
- Figure 28. APAC Refrigerator Deodorizer Revenue 2018-2023 (\$ Millions)
- Figure 29. Europe Refrigerator Deodorizer Sales 2018-2023 (K Units)
- Figure 30. Europe Refrigerator Deodorizer Revenue 2018-2023 (\$ Millions)
- Figure 31. Middle East & Africa Refrigerator Deodorizer Sales 2018-2023 (K Units)
- Figure 32. Middle East & Africa Refrigerator Deodorizer Revenue 2018-2023 (\$ Millions)



- Figure 33. Americas Refrigerator Deodorizer Sales Market Share by Country in 2022
- Figure 34. Americas Refrigerator Deodorizer Revenue Market Share by Country in 2022
- Figure 35. Americas Refrigerator Deodorizer Sales Market Share by Type (2018-2023)
- Figure 36. Americas Refrigerator Deodorizer Sales Market Share by Application (2018-2023)
- Figure 37. United States Refrigerator Deodorizer Revenue Growth 2018-2023 (\$ Millions)
- Figure 38. Canada Refrigerator Deodorizer Revenue Growth 2018-2023 (\$ Millions)
- Figure 39. Mexico Refrigerator Deodorizer Revenue Growth 2018-2023 (\$ Millions)
- Figure 40. Brazil Refrigerator Deodorizer Revenue Growth 2018-2023 (\$ Millions)
- Figure 41. APAC Refrigerator Deodorizer Sales Market Share by Region in 2022
- Figure 42. APAC Refrigerator Deodorizer Revenue Market Share by Regions in 2022
- Figure 43. APAC Refrigerator Deodorizer Sales Market Share by Type (2018-2023)
- Figure 44. APAC Refrigerator Deodorizer Sales Market Share by Application (2018-2023)
- Figure 45. China Refrigerator Deodorizer Revenue Growth 2018-2023 (\$ Millions)
- Figure 46. Japan Refrigerator Deodorizer Revenue Growth 2018-2023 (\$ Millions)
- Figure 47. South Korea Refrigerator Deodorizer Revenue Growth 2018-2023 (\$ Millions)
- Figure 48. Southeast Asia Refrigerator Deodorizer Revenue Growth 2018-2023 (\$ Millions)
- Figure 49. India Refrigerator Deodorizer Revenue Growth 2018-2023 (\$ Millions)
- Figure 50. Australia Refrigerator Deodorizer Revenue Growth 2018-2023 (\$ Millions)
- Figure 51. China Taiwan Refrigerator Deodorizer Revenue Growth 2018-2023 (\$ Millions)
- Figure 52. Europe Refrigerator Deodorizer Sales Market Share by Country in 2022
- Figure 53. Europe Refrigerator Deodorizer Revenue Market Share by Country in 2022
- Figure 54. Europe Refrigerator Deodorizer Sales Market Share by Type (2018-2023)
- Figure 55. Europe Refrigerator Deodorizer Sales Market Share by Application (2018-2023)
- Figure 56. Germany Refrigerator Deodorizer Revenue Growth 2018-2023 (\$ Millions)
- Figure 57. France Refrigerator Deodorizer Revenue Growth 2018-2023 (\$ Millions)
- Figure 58. UK Refrigerator Deodorizer Revenue Growth 2018-2023 (\$ Millions)
- Figure 59. Italy Refrigerator Deodorizer Revenue Growth 2018-2023 (\$ Millions)
- Figure 60. Russia Refrigerator Deodorizer Revenue Growth 2018-2023 (\$ Millions)
- Figure 61. Middle East & Africa Refrigerator Deodorizer Sales Market Share by Country in 2022
- Figure 62. Middle East & Africa Refrigerator Deodorizer Revenue Market Share by Country in 2022



Figure 63. Middle East & Africa Refrigerator Deodorizer Sales Market Share by Type (2018-2023)

Figure 64. Middle East & Africa Refrigerator Deodorizer Sales Market Share by Application (2018-2023)

Figure 65. Egypt Refrigerator Deodorizer Revenue Growth 2018-2023 (\$ Millions)

Figure 66. South Africa Refrigerator Deodorizer Revenue Growth 2018-2023 (\$ Millions)

Figure 67. Israel Refrigerator Deodorizer Revenue Growth 2018-2023 (\$ Millions)

Figure 68. Turkey Refrigerator Deodorizer Revenue Growth 2018-2023 (\$ Millions)

Figure 69. GCC Country Refrigerator Deodorizer Revenue Growth 2018-2023 (\$ Millions)

Figure 70. Manufacturing Cost Structure Analysis of Refrigerator Deodorizer in 2022

Figure 71. Manufacturing Process Analysis of Refrigerator Deodorizer

Figure 72. Industry Chain Structure of Refrigerator Deodorizer

Figure 73. Channels of Distribution

Figure 74. Global Refrigerator Deodorizer Sales Market Forecast by Region (2024-2029)

Figure 75. Global Refrigerator Deodorizer Revenue Market Share Forecast by Region (2024-2029)

Figure 76. Global Refrigerator Deodorizer Sales Market Share Forecast by Type (2024-2029)

Figure 77. Global Refrigerator Deodorizer Revenue Market Share Forecast by Type (2024-2029)

Figure 78. Global Refrigerator Deodorizer Sales Market Share Forecast by Application (2024-2029)

Figure 79. Global Refrigerator Deodorizer Revenue Market Share Forecast by Application (2024-2029)



I would like to order

Product name: Global Refrigerator Deodorizer Market Growth 2023-2029

Product link: https://marketpublishers.com/r/G248F0834F9CEN.html

Price: US\$ 3,660.00 (Single User License / Electronic Delivery)

If you want to order Corporate License or Hard Copy, please, contact our Customer

Service:

info@marketpublishers.com

Payment

To pay by Credit Card (Visa, MasterCard, American Express, PayPal), please, click button on product page https://marketpublishers.com/r/G248F0834F9CEN.html

To pay by Wire Transfer, please, fill in your contact details in the form below:

| First name: | | |
|---------------|---------------------------|--|
| Last name: | | |
| Email: | | |
| Company: | | |
| Address: | | |
| City: | | |
| Zip code: | | |
| Country: | | |
| Tel: | | |
| Fax: | | |
| Your message: | | |
| | | |
| | | |
| | | |
| | **All fields are required | |
| | Custumer signature | |
| | | |
| | | |

Please, note that by ordering from marketpublishers.com you are agreeing to our Terms & Conditions at https://marketpublishers.com/docs/terms.html

To place an order via fax simply print this form, fill in the information below and fax the completed form to +44 20 7900 3970