

Global Refrigerated Display Cases Market Growth 2024-2030

https://marketpublishers.com/r/GF456ED0330EN.html

Date: January 2024

Pages: 158

Price: US\$ 3,660.00 (Single User License)

ID: GF456ED0330EN

Abstracts

The report requires updating with new data and is sent in 48 hours after order is placed.

According to our LPI (LP Information) latest study, the global Refrigerated Display Cases market size was valued at US\$ 7764.1 million in 2023. With growing demand in downstream market, the Refrigerated Display Cases is forecast to a readjusted size of US\$ 10320 million by 2030 with a CAGR of 4.1% during review period.

The research report highlights the growth potential of the global Refrigerated Display Cases market. Refrigerated Display Cases are expected to show stable growth in the future market. However, product differentiation, reducing costs, and supply chain optimization remain crucial for the widespread adoption of Refrigerated Display Cases. Market players need to invest in research and development, forge strategic partnerships, and align their offerings with evolving consumer preferences to capitalize on the immense opportunities presented by the Refrigerated Display Cases market.

Refrigerated Display Cases are refrigeration equipment used for storing and displaying products (food and beverage items) which require chilled or frozen conditions.

Europe is the largest producer of Refrigerated Display Cases, with a market share about 30%, followed by China and North America, etc. AHT Cooling Systems GmbH, Epta SpA, Frigoglass, Panasonic and Hillphoenix are the top 5 manufacturers of industry, and they had about 30% combined market share.

Key Features:

The report on Refrigerated Display Cases market reflects various aspects and provide



valuable insights into the industry.

Market Size and Growth: The research report provide an overview of the current size and growth of the Refrigerated Display Cases market. It may include historical data, market segmentation by Type (e.g., Chilled Type, Frozen Type), and regional breakdowns.

Market Drivers and Challenges: The report can identify and analyse the factors driving the growth of the Refrigerated Display Cases market, such as government regulations, environmental concerns, technological advancements, and changing consumer preferences. It can also highlight the challenges faced by the industry, including infrastructure limitations, range anxiety, and high upfront costs.

Competitive Landscape: The research report provides analysis of the competitive landscape within the Refrigerated Display Cases market. It includes profiles of key players, their market share, strategies, and product offerings. The report can also highlight emerging players and their potential impact on the market.

Technological Developments: The research report can delve into the latest technological developments in the Refrigerated Display Cases industry. This include advancements in Refrigerated Display Cases technology, Refrigerated Display Cases new entrants, Refrigerated Display Cases new investment, and other innovations that are shaping the future of Refrigerated Display Cases.

Downstream Procumbent Preference: The report can shed light on customer procumbent behaviour and adoption trends in the Refrigerated Display Cases market. It includes factors influencing customer 'purchasing decisions, preferences for Refrigerated Display Cases product.

Government Policies and Incentives: The research report analyse the impact of government policies and incentives on the Refrigerated Display Cases market. This may include an assessment of regulatory frameworks, subsidies, tax incentives, and other measures aimed at promoting Refrigerated Display Cases market. The report also evaluates the effectiveness of these policies in driving market growth.

Environmental Impact and Sustainability: The research report assess the environmental impact and sustainability aspects of the Refrigerated Display Cases market.

Market Forecasts and Future Outlook: Based on the analysis conducted, the research

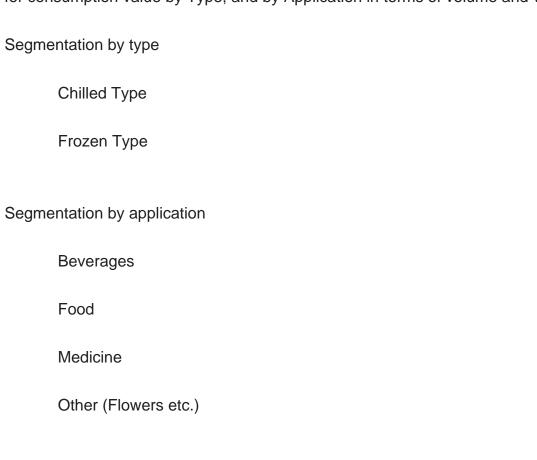


report provide market forecasts and outlook for the Refrigerated Display Cases industry. This includes projections of market size, growth rates, regional trends, and predictions on technological advancements and policy developments.

Recommendations and Opportunities: The report conclude with recommendations for industry stakeholders, policymakers, and investors. It highlights potential opportunities for market players to capitalize on emerging trends, overcome challenges, and contribute to the growth and development of the Refrigerated Display Cases market.

Market Segmentation:

Refrigerated Display Cases market is split by Type and by Application. For the period 2019-2030, the growth among segments provides accurate calculations and forecasts for consumption value by Type, and by Application in terms of volume and value.



This report also splits the market by region:

Americas

United States

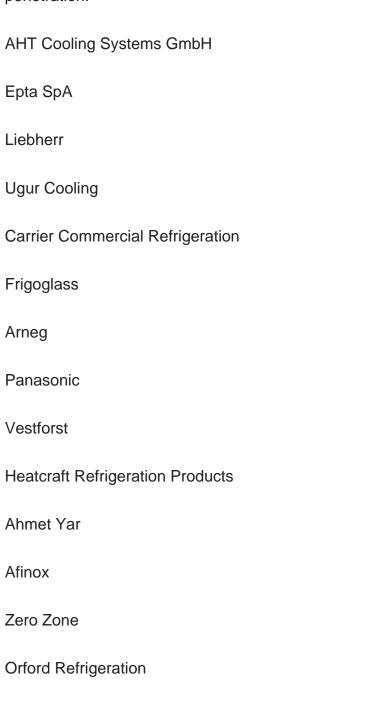


	Canada	
	Mexico	
	Brazil	
APAC		
	China	
	Japan	
	Korea	
	Southeast Asia	
	India	
	Australia	
Europe		
	Germany	
	France	
	UK	
	Italy	
	Russia	
Middle East & Africa		
	Egypt	
	South Africa	
	Israel	



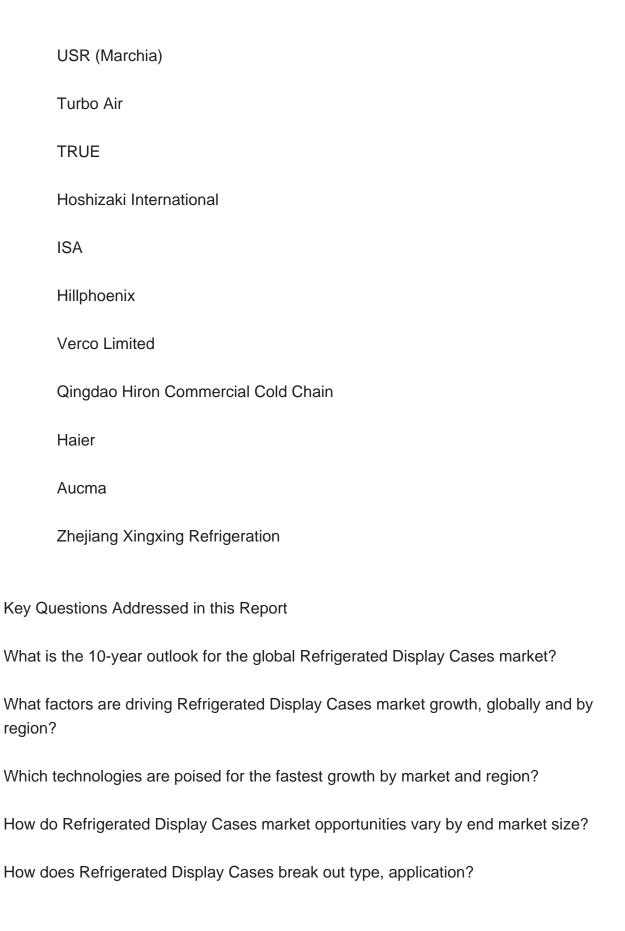
Turkey
GCC Countries

The below companies that are profiled have been selected based on inputs gathered from primary experts and analyzing the company's coverage, product portfolio, its market penetration.



Metalfrio Solutions







Contents

1 SCOPE OF THE REPORT

- 1.1 Market Introduction
- 1.2 Years Considered
- 1.3 Research Objectives
- 1.4 Market Research Methodology
- 1.5 Research Process and Data Source
- 1.6 Economic Indicators
- 1.7 Currency Considered
- 1.8 Market Estimation Caveats

2 EXECUTIVE SUMMARY

- 2.1 World Market Overview
 - 2.1.1 Global Refrigerated Display Cases Annual Sales 2019-2030
- 2.1.2 World Current & Future Analysis for Refrigerated Display Cases by Geographic Region, 2019, 2023 & 2030
- 2.1.3 World Current & Future Analysis for Refrigerated Display Cases by Country/Region, 2019, 2023 & 2030
- 2.2 Refrigerated Display Cases Segment by Type
 - 2.2.1 Chilled Type
 - 2.2.2 Frozen Type
- 2.3 Refrigerated Display Cases Sales by Type
 - 2.3.1 Global Refrigerated Display Cases Sales Market Share by Type (2019-2024)
- 2.3.2 Global Refrigerated Display Cases Revenue and Market Share by Type (2019-2024)
- 2.3.3 Global Refrigerated Display Cases Sale Price by Type (2019-2024)
- 2.4 Refrigerated Display Cases Segment by Application
 - 2.4.1 Beverages
 - 2.4.2 Food
 - 2.4.3 Medicine
 - 2.4.4 Other (Flowers etc.)
- 2.5 Refrigerated Display Cases Sales by Application
- 2.5.1 Global Refrigerated Display Cases Sale Market Share by Application (2019-2024)
- 2.5.2 Global Refrigerated Display Cases Revenue and Market Share by Application (2019-2024)



2.5.3 Global Refrigerated Display Cases Sale Price by Application (2019-2024)

3 GLOBAL REFRIGERATED DISPLAY CASES BY COMPANY

- 3.1 Global Refrigerated Display Cases Breakdown Data by Company
 - 3.1.1 Global Refrigerated Display Cases Annual Sales by Company (2019-2024)
- 3.1.2 Global Refrigerated Display Cases Sales Market Share by Company (2019-2024)
- 3.2 Global Refrigerated Display Cases Annual Revenue by Company (2019-2024)
- 3.2.1 Global Refrigerated Display Cases Revenue by Company (2019-2024)
- 3.2.2 Global Refrigerated Display Cases Revenue Market Share by Company (2019-2024)
- 3.3 Global Refrigerated Display Cases Sale Price by Company
- 3.4 Key Manufacturers Refrigerated Display Cases Producing Area Distribution, Sales Area, Product Type
 - 3.4.1 Key Manufacturers Refrigerated Display Cases Product Location Distribution
 - 3.4.2 Players Refrigerated Display Cases Products Offered
- 3.5 Market Concentration Rate Analysis
 - 3.5.1 Competition Landscape Analysis
 - 3.5.2 Concentration Ratio (CR3, CR5 and CR10) & (2019-2024)
- 3.6 New Products and Potential Entrants
- 3.7 Mergers & Acquisitions, Expansion

4 WORLD HISTORIC REVIEW FOR REFRIGERATED DISPLAY CASES BY GEOGRAPHIC REGION

- 4.1 World Historic Refrigerated Display Cases Market Size by Geographic Region (2019-2024)
- 4.1.1 Global Refrigerated Display Cases Annual Sales by Geographic Region (2019-2024)
- 4.1.2 Global Refrigerated Display Cases Annual Revenue by Geographic Region (2019-2024)
- 4.2 World Historic Refrigerated Display Cases Market Size by Country/Region (2019-2024)
- 4.2.1 Global Refrigerated Display Cases Annual Sales by Country/Region (2019-2024)
- 4.2.2 Global Refrigerated Display Cases Annual Revenue by Country/Region (2019-2024)
- 4.3 Americas Refrigerated Display Cases Sales Growth
- 4.4 APAC Refrigerated Display Cases Sales Growth



- 4.5 Europe Refrigerated Display Cases Sales Growth
- 4.6 Middle East & Africa Refrigerated Display Cases Sales Growth

5 AMERICAS

- 5.1 Americas Refrigerated Display Cases Sales by Country
 - 5.1.1 Americas Refrigerated Display Cases Sales by Country (2019-2024)
 - 5.1.2 Americas Refrigerated Display Cases Revenue by Country (2019-2024)
- 5.2 Americas Refrigerated Display Cases Sales by Type
- 5.3 Americas Refrigerated Display Cases Sales by Application
- 5.4 United States
- 5.5 Canada
- 5.6 Mexico
- 5.7 Brazil

6 APAC

- 6.1 APAC Refrigerated Display Cases Sales by Region
 - 6.1.1 APAC Refrigerated Display Cases Sales by Region (2019-2024)
 - 6.1.2 APAC Refrigerated Display Cases Revenue by Region (2019-2024)
- 6.2 APAC Refrigerated Display Cases Sales by Type
- 6.3 APAC Refrigerated Display Cases Sales by Application
- 6.4 China
- 6.5 Japan
- 6.6 South Korea
- 6.7 Southeast Asia
- 6.8 India
- 6.9 Australia
- 6.10 China Taiwan

7 EUROPE

- 7.1 Europe Refrigerated Display Cases by Country
 - 7.1.1 Europe Refrigerated Display Cases Sales by Country (2019-2024)
 - 7.1.2 Europe Refrigerated Display Cases Revenue by Country (2019-2024)
- 7.2 Europe Refrigerated Display Cases Sales by Type
- 7.3 Europe Refrigerated Display Cases Sales by Application
- 7.4 Germany
- 7.5 France



- 7.6 UK
- 7.7 Italy
- 7.8 Russia

8 MIDDLE EAST & AFRICA

- 8.1 Middle East & Africa Refrigerated Display Cases by Country
 - 8.1.1 Middle East & Africa Refrigerated Display Cases Sales by Country (2019-2024)
- 8.1.2 Middle East & Africa Refrigerated Display Cases Revenue by Country (2019-2024)
- 8.2 Middle East & Africa Refrigerated Display Cases Sales by Type
- 8.3 Middle East & Africa Refrigerated Display Cases Sales by Application
- 8.4 Egypt
- 8.5 South Africa
- 8.6 Israel
- 8.7 Turkey
- 8.8 GCC Countries

9 MARKET DRIVERS, CHALLENGES AND TRENDS

- 9.1 Market Drivers & Growth Opportunities
- 9.2 Market Challenges & Risks
- 9.3 Industry Trends

10 MANUFACTURING COST STRUCTURE ANALYSIS

- 10.1 Raw Material and Suppliers
- 10.2 Manufacturing Cost Structure Analysis of Refrigerated Display Cases
- 10.3 Manufacturing Process Analysis of Refrigerated Display Cases
- 10.4 Industry Chain Structure of Refrigerated Display Cases

11 MARKETING, DISTRIBUTORS AND CUSTOMER

- 11.1 Sales Channel
 - 11.1.1 Direct Channels
 - 11.1.2 Indirect Channels
- 11.2 Refrigerated Display Cases Distributors
- 11.3 Refrigerated Display Cases Customer



12 WORLD FORECAST REVIEW FOR REFRIGERATED DISPLAY CASES BY GEOGRAPHIC REGION

- 12.1 Global Refrigerated Display Cases Market Size Forecast by Region
 - 12.1.1 Global Refrigerated Display Cases Forecast by Region (2025-2030)
- 12.1.2 Global Refrigerated Display Cases Annual Revenue Forecast by Region (2025-2030)
- 12.2 Americas Forecast by Country
- 12.3 APAC Forecast by Region
- 12.4 Europe Forecast by Country
- 12.5 Middle East & Africa Forecast by Country
- 12.6 Global Refrigerated Display Cases Forecast by Type
- 12.7 Global Refrigerated Display Cases Forecast by Application

13 KEY PLAYERS ANALYSIS

- 13.1 AHT Cooling Systems GmbH
 - 13.1.1 AHT Cooling Systems GmbH Company Information
- 13.1.2 AHT Cooling Systems GmbH Refrigerated Display Cases Product Portfolios and Specifications
- 13.1.3 AHT Cooling Systems GmbH Refrigerated Display Cases Sales, Revenue, Price and Gross Margin (2019-2024)
 - 13.1.4 AHT Cooling Systems GmbH Main Business Overview
- 13.1.5 AHT Cooling Systems GmbH Latest Developments
- 13.2 Epta SpA
 - 13.2.1 Epta SpA Company Information
 - 13.2.2 Epta SpA Refrigerated Display Cases Product Portfolios and Specifications
- 13.2.3 Epta SpA Refrigerated Display Cases Sales, Revenue, Price and Gross Margin (2019-2024)
 - 13.2.4 Epta SpA Main Business Overview
 - 13.2.5 Epta SpA Latest Developments
- 13.3 Liebherr
 - 13.3.1 Liebherr Company Information
 - 13.3.2 Liebherr Refrigerated Display Cases Product Portfolios and Specifications
- 13.3.3 Liebherr Refrigerated Display Cases Sales, Revenue, Price and Gross Margin (2019-2024)
 - 13.3.4 Liebherr Main Business Overview
 - 13.3.5 Liebherr Latest Developments
- 13.4 Ugur Cooling



- 13.4.1 Ugur Cooling Company Information
- 13.4.2 Ugur Cooling Refrigerated Display Cases Product Portfolios and Specifications
- 13.4.3 Ugur Cooling Refrigerated Display Cases Sales, Revenue, Price and Gross Margin (2019-2024)
 - 13.4.4 Ugur Cooling Main Business Overview
 - 13.4.5 Ugur Cooling Latest Developments
- 13.5 Carrier Commercial Refrigeration
 - 13.5.1 Carrier Commercial Refrigeration Company Information
- 13.5.2 Carrier Commercial Refrigeration Refrigerated Display Cases Product Portfolios and Specifications
- 13.5.3 Carrier Commercial Refrigeration Refrigerated Display Cases Sales, Revenue, Price and Gross Margin (2019-2024)
 - 13.5.4 Carrier Commercial Refrigeration Main Business Overview
 - 13.5.5 Carrier Commercial Refrigeration Latest Developments
- 13.6 Frigoglass
 - 13.6.1 Frigoglass Company Information
 - 13.6.2 Frigoglass Refrigerated Display Cases Product Portfolios and Specifications
- 13.6.3 Frigoglass Refrigerated Display Cases Sales, Revenue, Price and Gross Margin (2019-2024)
 - 13.6.4 Frigoglass Main Business Overview
 - 13.6.5 Frigoglass Latest Developments
- 13.7 Arneg
 - 13.7.1 Arneg Company Information
 - 13.7.2 Arneg Refrigerated Display Cases Product Portfolios and Specifications
- 13.7.3 Arneg Refrigerated Display Cases Sales, Revenue, Price and Gross Margin (2019-2024)
 - 13.7.4 Arneg Main Business Overview
 - 13.7.5 Arneg Latest Developments
- 13.8 Panasonic
 - 13.8.1 Panasonic Company Information
 - 13.8.2 Panasonic Refrigerated Display Cases Product Portfolios and Specifications
- 13.8.3 Panasonic Refrigerated Display Cases Sales, Revenue, Price and Gross Margin (2019-2024)
 - 13.8.4 Panasonic Main Business Overview
 - 13.8.5 Panasonic Latest Developments
- 13.9 Vestforst
 - 13.9.1 Vestforst Company Information
- 13.9.2 Vestforst Refrigerated Display Cases Product Portfolios and Specifications
- 13.9.3 Vestforst Refrigerated Display Cases Sales, Revenue, Price and Gross Margin



(2019-2024)

- 13.9.4 Vestforst Main Business Overview
- 13.9.5 Vestforst Latest Developments
- 13.10 Heatcraft Refrigeration Products
 - 13.10.1 Heatcraft Refrigeration Products Company Information
 - 13.10.2 Heatcraft Refrigeration Products Refrigerated Display Cases Product

Portfolios and Specifications

- 13.10.3 Heatcraft Refrigeration Products Refrigerated Display Cases Sales, Revenue,
- Price and Gross Margin (2019-2024)
 - 13.10.4 Heatcraft Refrigeration Products Main Business Overview
- 13.10.5 Heatcraft Refrigeration Products Latest Developments
- 13.11 Ahmet Yar
 - 13.11.1 Ahmet Yar Company Information
- 13.11.2 Ahmet Yar Refrigerated Display Cases Product Portfolios and Specifications
- 13.11.3 Ahmet Yar Refrigerated Display Cases Sales, Revenue, Price and Gross

Margin (2019-2024)

- 13.11.4 Ahmet Yar Main Business Overview
- 13.11.5 Ahmet Yar Latest Developments
- 13.12 Afinox
- 13.12.1 Afinox Company Information
- 13.12.2 Afinox Refrigerated Display Cases Product Portfolios and Specifications
- 13.12.3 Afinox Refrigerated Display Cases Sales, Revenue, Price and Gross Margin (2019-2024)
- 13.12.4 Afinox Main Business Overview
- 13.12.5 Afinox Latest Developments
- 13.13 Zero Zone
 - 13.13.1 Zero Zone Company Information
 - 13.13.2 Zero Zone Refrigerated Display Cases Product Portfolios and Specifications
- 13.13.3 Zero Zone Refrigerated Display Cases Sales, Revenue, Price and Gross

Margin (2019-2024)

- 13.13.4 Zero Zone Main Business Overview
- 13.13.5 Zero Zone Latest Developments
- 13.14 Orford Refrigeration
 - 13.14.1 Orford Refrigeration Company Information
- 13.14.2 Orford Refrigeration Refrigerated Display Cases Product Portfolios and Specifications
- 13.14.3 Orford Refrigeration Refrigerated Display Cases Sales, Revenue, Price and Gross Margin (2019-2024)
 - 13.14.4 Orford Refrigeration Main Business Overview



- 13.14.5 Orford Refrigeration Latest Developments
- 13.15 Metalfrio Solutions
 - 13.15.1 Metalfrio Solutions Company Information
- 13.15.2 Metalfrio Solutions Refrigerated Display Cases Product Portfolios and Specifications
- 13.15.3 Metalfrio Solutions Refrigerated Display Cases Sales, Revenue, Price and Gross Margin (2019-2024)
 - 13.15.4 Metalfrio Solutions Main Business Overview
 - 13.15.5 Metalfrio Solutions Latest Developments
- 13.16 USR (Marchia)
- 13.16.1 USR (Marchia) Company Information
- 13.16.2 USR (Marchia) Refrigerated Display Cases Product Portfolios and Specifications
- 13.16.3 USR (Marchia) Refrigerated Display Cases Sales, Revenue, Price and Gross Margin (2019-2024)
 - 13.16.4 USR (Marchia) Main Business Overview
 - 13.16.5 USR (Marchia) Latest Developments
- 13.17 Turbo Air
 - 13.17.1 Turbo Air Company Information
 - 13.17.2 Turbo Air Refrigerated Display Cases Product Portfolios and Specifications
- 13.17.3 Turbo Air Refrigerated Display Cases Sales, Revenue, Price and Gross Margin (2019-2024)
 - 13.17.4 Turbo Air Main Business Overview
 - 13.17.5 Turbo Air Latest Developments
- 13.18 TRUE
 - 13.18.1 TRUE Company Information
 - 13.18.2 TRUE Refrigerated Display Cases Product Portfolios and Specifications
- 13.18.3 TRUE Refrigerated Display Cases Sales, Revenue, Price and Gross Margin (2019-2024)
 - 13.18.4 TRUE Main Business Overview
 - 13.18.5 TRUE Latest Developments
- 13.19 Hoshizaki International
 - 13.19.1 Hoshizaki International Company Information
- 13.19.2 Hoshizaki International Refrigerated Display Cases Product Portfolios and Specifications
- 13.19.3 Hoshizaki International Refrigerated Display Cases Sales, Revenue, Price and Gross Margin (2019-2024)
 - 13.19.4 Hoshizaki International Main Business Overview
 - 13.19.5 Hoshizaki International Latest Developments



- 13.20 ISA
 - 13.20.1 ISA Company Information
 - 13.20.2 ISA Refrigerated Display Cases Product Portfolios and Specifications
- 13.20.3 ISA Refrigerated Display Cases Sales, Revenue, Price and Gross Margin (2019-2024)
 - 13.20.4 ISA Main Business Overview
 - 13.20.5 ISA Latest Developments
- 13.21 Hillphoenix
 - 13.21.1 Hillphoenix Company Information
 - 13.21.2 Hillphoenix Refrigerated Display Cases Product Portfolios and Specifications
- 13.21.3 Hillphoenix Refrigerated Display Cases Sales, Revenue, Price and Gross Margin (2019-2024)
 - 13.21.4 Hillphoenix Main Business Overview
 - 13.21.5 Hillphoenix Latest Developments
- 13.22 Verco Limited
 - 13.22.1 Verco Limited Company Information
- 13.22.2 Verco Limited Refrigerated Display Cases Product Portfolios and Specifications
- 13.22.3 Verco Limited Refrigerated Display Cases Sales, Revenue, Price and Gross Margin (2019-2024)
 - 13.22.4 Verco Limited Main Business Overview
 - 13.22.5 Verco Limited Latest Developments
- 13.23 Qingdao Hiron Commercial Cold Chain
- 13.23.1 Qingdao Hiron Commercial Cold Chain Company Information
- 13.23.2 Qingdao Hiron Commercial Cold Chain Refrigerated Display Cases Product Portfolios and Specifications
- 13.23.3 Qingdao Hiron Commercial Cold Chain Refrigerated Display Cases Sales, Revenue, Price and Gross Margin (2019-2024)
 - 13.23.4 Qingdao Hiron Commercial Cold Chain Main Business Overview
- 13.23.5 Qingdao Hiron Commercial Cold Chain Latest Developments
- 13.24 Haier
 - 13.24.1 Haier Company Information
 - 13.24.2 Haier Refrigerated Display Cases Product Portfolios and Specifications
- 13.24.3 Haier Refrigerated Display Cases Sales, Revenue, Price and Gross Margin (2019-2024)
 - 13.24.4 Haier Main Business Overview
 - 13.24.5 Haier Latest Developments
- 13.25 Aucma
- 13.25.1 Aucma Company Information



- 13.25.2 Aucma Refrigerated Display Cases Product Portfolios and Specifications
- 13.25.3 Aucma Refrigerated Display Cases Sales, Revenue, Price and Gross Margin (2019-2024)
 - 13.25.4 Aucma Main Business Overview
 - 13.25.5 Aucma Latest Developments
- 13.26 Zhejiang Xingxing Refrigeration
 - 13.26.1 Zhejiang Xingxing Refrigeration Company Information
- 13.26.2 Zhejiang Xingxing Refrigeration Refrigerated Display Cases Product Portfolios and Specifications
- 13.26.3 Zhejiang Xingxing Refrigeration Refrigerated Display Cases Sales, Revenue, Price and Gross Margin (2019-2024)
 - 13.26.4 Zhejiang Xingxing Refrigeration Main Business Overview
 - 13.26.5 Zhejiang Xingxing Refrigeration Latest Developments

14 RESEARCH FINDINGS AND CONCLUSION



List Of Tables

LIST OF TABLES

- Table 1. Refrigerated Display Cases Annual Sales CAGR by Geographic Region (2019, 2023 & 2030) & (\$ millions)
- Table 2. Refrigerated Display Cases Annual Sales CAGR by Country/Region (2019, 2023 & 2030) & (\$ millions)
- Table 3. Major Players of Chilled Type
- Table 4. Major Players of Frozen Type
- Table 5. Global Refrigerated Display Cases Sales by Type (2019-2024) & (K Units)
- Table 6. Global Refrigerated Display Cases Sales Market Share by Type (2019-2024)
- Table 7. Global Refrigerated Display Cases Revenue by Type (2019-2024) & (\$ million)
- Table 8. Global Refrigerated Display Cases Revenue Market Share by Type (2019-2024)
- Table 9. Global Refrigerated Display Cases Sale Price by Type (2019-2024) & (USD/Unit)
- Table 10. Global Refrigerated Display Cases Sales by Application (2019-2024) & (K Units)
- Table 11. Global Refrigerated Display Cases Sales Market Share by Application (2019-2024)
- Table 12. Global Refrigerated Display Cases Revenue by Application (2019-2024)
- Table 13. Global Refrigerated Display Cases Revenue Market Share by Application (2019-2024)
- Table 14. Global Refrigerated Display Cases Sale Price by Application (2019-2024) & (USD/Unit)
- Table 15. Global Refrigerated Display Cases Sales by Company (2019-2024) & (K Units)
- Table 16. Global Refrigerated Display Cases Sales Market Share by Company (2019-2024)
- Table 17. Global Refrigerated Display Cases Revenue by Company (2019-2024) (\$ Millions)
- Table 18. Global Refrigerated Display Cases Revenue Market Share by Company (2019-2024)
- Table 19. Global Refrigerated Display Cases Sale Price by Company (2019-2024) & (USD/Unit)
- Table 20. Key Manufacturers Refrigerated Display Cases Producing Area Distribution and Sales Area
- Table 21. Players Refrigerated Display Cases Products Offered



- Table 22. Refrigerated Display Cases Concentration Ratio (CR3, CR5 and CR10) & (2019-2024)
- Table 23. New Products and Potential Entrants
- Table 24. Mergers & Acquisitions, Expansion
- Table 25. Global Refrigerated Display Cases Sales by Geographic Region (2019-2024) & (K Units)
- Table 26. Global Refrigerated Display Cases Sales Market Share Geographic Region (2019-2024)
- Table 27. Global Refrigerated Display Cases Revenue by Geographic Region (2019-2024) & (\$ millions)
- Table 28. Global Refrigerated Display Cases Revenue Market Share by Geographic Region (2019-2024)
- Table 29. Global Refrigerated Display Cases Sales by Country/Region (2019-2024) & (K Units)
- Table 30. Global Refrigerated Display Cases Sales Market Share by Country/Region (2019-2024)
- Table 31. Global Refrigerated Display Cases Revenue by Country/Region (2019-2024) & (\$ millions)
- Table 32. Global Refrigerated Display Cases Revenue Market Share by Country/Region (2019-2024)
- Table 33. Americas Refrigerated Display Cases Sales by Country (2019-2024) & (K Units)
- Table 34. Americas Refrigerated Display Cases Sales Market Share by Country (2019-2024)
- Table 35. Americas Refrigerated Display Cases Revenue by Country (2019-2024) & (\$ Millions)
- Table 36. Americas Refrigerated Display Cases Revenue Market Share by Country (2019-2024)
- Table 37. Americas Refrigerated Display Cases Sales by Type (2019-2024) & (K Units)
- Table 38. Americas Refrigerated Display Cases Sales by Application (2019-2024) & (K Units)
- Table 39. APAC Refrigerated Display Cases Sales by Region (2019-2024) & (K Units)
- Table 40. APAC Refrigerated Display Cases Sales Market Share by Region (2019-2024)
- Table 41. APAC Refrigerated Display Cases Revenue by Region (2019-2024) & (\$ Millions)
- Table 42. APAC Refrigerated Display Cases Revenue Market Share by Region (2019-2024)
- Table 43. APAC Refrigerated Display Cases Sales by Type (2019-2024) & (K Units)



- Table 44. APAC Refrigerated Display Cases Sales by Application (2019-2024) & (K Units)
- Table 45. Europe Refrigerated Display Cases Sales by Country (2019-2024) & (K Units)
- Table 46. Europe Refrigerated Display Cases Sales Market Share by Country (2019-2024)
- Table 47. Europe Refrigerated Display Cases Revenue by Country (2019-2024) & (\$ Millions)
- Table 48. Europe Refrigerated Display Cases Revenue Market Share by Country (2019-2024)
- Table 49. Europe Refrigerated Display Cases Sales by Type (2019-2024) & (K Units)
- Table 50. Europe Refrigerated Display Cases Sales by Application (2019-2024) & (K Units)
- Table 51. Middle East & Africa Refrigerated Display Cases Sales by Country (2019-2024) & (K Units)
- Table 52. Middle East & Africa Refrigerated Display Cases Sales Market Share by Country (2019-2024)
- Table 53. Middle East & Africa Refrigerated Display Cases Revenue by Country (2019-2024) & (\$ Millions)
- Table 54. Middle East & Africa Refrigerated Display Cases Revenue Market Share by Country (2019-2024)
- Table 55. Middle East & Africa Refrigerated Display Cases Sales by Type (2019-2024) & (K Units)
- Table 56. Middle East & Africa Refrigerated Display Cases Sales by Application (2019-2024) & (K Units)
- Table 57. Key Market Drivers & Growth Opportunities of Refrigerated Display Cases
- Table 58. Key Market Challenges & Risks of Refrigerated Display Cases
- Table 59. Key Industry Trends of Refrigerated Display Cases
- Table 60. Refrigerated Display Cases Raw Material
- Table 61. Key Suppliers of Raw Materials
- Table 62. Refrigerated Display Cases Distributors List
- Table 63. Refrigerated Display Cases Customer List
- Table 64. Global Refrigerated Display Cases Sales Forecast by Region (2025-2030) & (K Units)
- Table 65. Global Refrigerated Display Cases Revenue Forecast by Region (2025-2030) & (\$ millions)
- Table 66. Americas Refrigerated Display Cases Sales Forecast by Country (2025-2030) & (K Units)
- Table 67. Americas Refrigerated Display Cases Revenue Forecast by Country (2025-2030) & (\$ millions)



Table 68. APAC Refrigerated Display Cases Sales Forecast by Region (2025-2030) & (K Units)

Table 69. APAC Refrigerated Display Cases Revenue Forecast by Region (2025-2030) & (\$ millions)

Table 70. Europe Refrigerated Display Cases Sales Forecast by Country (2025-2030) & (K Units)

Table 71. Europe Refrigerated Display Cases Revenue Forecast by Country (2025-2030) & (\$ millions)

Table 72. Middle East & Africa Refrigerated Display Cases Sales Forecast by Country (2025-2030) & (K Units)

Table 73. Middle East & Africa Refrigerated Display Cases Revenue Forecast by Country (2025-2030) & (\$ millions)

Table 74. Global Refrigerated Display Cases Sales Forecast by Type (2025-2030) & (K Units)

Table 75. Global Refrigerated Display Cases Revenue Forecast by Type (2025-2030) & (\$ Millions)

Table 76. Global Refrigerated Display Cases Sales Forecast by Application (2025-2030) & (K Units)

Table 77. Global Refrigerated Display Cases Revenue Forecast by Application (2025-2030) & (\$ Millions)

Table 78. AHT Cooling Systems GmbH Basic Information, Refrigerated Display Cases Manufacturing Base, Sales Area and Its Competitors

Table 79. AHT Cooling Systems GmbH Refrigerated Display Cases Product Portfolios and Specifications

Table 80. AHT Cooling Systems GmbH Refrigerated Display Cases Sales (K Units),

Revenue (\$ Million), Price (USD/Unit) and Gross Margin (2019-2024)

Table 81. AHT Cooling Systems GmbH Main Business

Table 82. AHT Cooling Systems GmbH Latest Developments

Table 83. Epta SpA Basic Information, Refrigerated Display Cases Manufacturing Base, Sales Area and Its Competitors

Table 84. Epta SpA Refrigerated Display Cases Product Portfolios and Specifications

Table 85. Epta SpA Refrigerated Display Cases Sales (K Units), Revenue (\$ Million),

Price (USD/Unit) and Gross Margin (2019-2024)

Table 86. Epta SpA Main Business

Table 87. Epta SpA Latest Developments

Table 88. Liebherr Basic Information, Refrigerated Display Cases Manufacturing Base, Sales Area and Its Competitors

Table 89. Liebherr Refrigerated Display Cases Product Portfolios and Specifications

Table 90. Liebherr Refrigerated Display Cases Sales (K Units), Revenue (\$ Million),



Price (USD/Unit) and Gross Margin (2019-2024)

Table 91. Liebherr Main Business

Table 92. Liebherr Latest Developments

Table 93. Ugur Cooling Basic Information, Refrigerated Display Cases Manufacturing

Base, Sales Area and Its Competitors

Table 94. Ugur Cooling Refrigerated Display Cases Product Portfolios and Specifications

Table 95. Ugur Cooling Refrigerated Display Cases Sales (K Units), Revenue (\$

Million), Price (USD/Unit) and Gross Margin (2019-2024)

Table 96. Ugur Cooling Main Business

Table 97. Ugur Cooling Latest Developments

Table 98. Carrier Commercial Refrigeration Basic Information, Refrigerated Display

Cases Manufacturing Base, Sales Area and Its Competitors

Table 99. Carrier Commercial Refrigeration Refrigerated Display Cases Product

Portfolios and Specifications

Table 100. Carrier Commercial Refrigeration Refrigerated Display Cases Sales (K

Units), Revenue (\$ Million), Price (USD/Unit) and Gross Margin (2019-2024)

Table 101. Carrier Commercial Refrigeration Main Business

Table 102. Carrier Commercial Refrigeration Latest Developments

Table 103. Frigoglass Basic Information, Refrigerated Display Cases Manufacturing

Base, Sales Area and Its Competitors

Table 104. Frigoglass Refrigerated Display Cases Product Portfolios and Specifications

Table 105. Frigoglass Refrigerated Display Cases Sales (K Units), Revenue (\$ Million),

Price (USD/Unit) and Gross Margin (2019-2024)

Table 106. Frigoglass Main Business

Table 107. Frigoglass Latest Developments

Table 108. Arneg Basic Information, Refrigerated Display Cases Manufacturing Base,

Sales Area and Its Competitors

Table 109. Arneg Refrigerated Display Cases Product Portfolios and Specifications

Table 110. Arneg Refrigerated Display Cases Sales (K Units), Revenue (\$ Million),

Price (USD/Unit) and Gross Margin (2019-2024)

Table 111. Arneg Main Business

Table 112. Arneg Latest Developments

Table 113. Panasonic Basic Information, Refrigerated Display Cases Manufacturing

Base, Sales Area and Its Competitors

Table 114. Panasonic Refrigerated Display Cases Product Portfolios and Specifications

Table 115. Panasonic Refrigerated Display Cases Sales (K Units), Revenue (\$ Million),

Price (USD/Unit) and Gross Margin (2019-2024)

Table 116. Panasonic Main Business



Table 117. Panasonic Latest Developments

Table 118. Vestforst Basic Information, Refrigerated Display Cases Manufacturing

Base, Sales Area and Its Competitors

Table 119. Vestforst Refrigerated Display Cases Product Portfolios and Specifications

Table 120. Vestforst Refrigerated Display Cases Sales (K Units), Revenue (\$ Million),

Price (USD/Unit) and Gross Margin (2019-2024)

Table 121. Vestforst Main Business

Table 122. Vestforst Latest Developments

Table 123. Heatcraft Refrigeration Products Basic Information, Refrigerated Display

Cases Manufacturing Base, Sales Area and Its Competitors

Table 124. Heatcraft Refrigeration Products Refrigerated Display Cases Product

Portfolios and Specifications

Table 125. Heatcraft Refrigeration Products Refrigerated Display Cases Sales (K Units),

Revenue (\$ Million), Price (USD/Unit) and Gross Margin (2019-2024)

Table 126. Heatcraft Refrigeration Products Main Business

Table 127. Heatcraft Refrigeration Products Latest Developments

Table 128. Ahmet Yar Basic Information, Refrigerated Display Cases Manufacturing

Base, Sales Area and Its Competitors

Table 129. Ahmet Yar Refrigerated Display Cases Product Portfolios and Specifications

Table 130. Ahmet Yar Refrigerated Display Cases Sales (K Units), Revenue (\$ Million),

Price (USD/Unit) and Gross Margin (2019-2024)

Table 131. Ahmet Yar Main Business

Table 132. Ahmet Yar Latest Developments

Table 133. Afinox Basic Information, Refrigerated Display Cases Manufacturing Base,

Sales Area and Its Competitors

Table 134. Afinox Refrigerated Display Cases Product Portfolios and Specifications

Table 135. Afinox Refrigerated Display Cases Sales (K Units), Revenue (\$ Million),

Price (USD/Unit) and Gross Margin (2019-2024)

Table 136. Afinox Main Business

Table 137. Afinox Latest Developments

Table 138. Zero Zone Basic Information, Refrigerated Display Cases Manufacturing

Base, Sales Area and Its Competitors

Table 139. Zero Zone Refrigerated Display Cases Product Portfolios and Specifications

Table 140. Zero Zone Refrigerated Display Cases Sales (K Units), Revenue (\$ Million),

Price (USD/Unit) and Gross Margin (2019-2024)

Table 141. Zero Zone Main Business

Table 142. Zero Zone Latest Developments

Table 143. Orford Refrigeration Basic Information, Refrigerated Display Cases

Manufacturing Base, Sales Area and Its Competitors



Table 144. Orford Refrigeration Refrigerated Display Cases Product Portfolios and Specifications

Table 145. Orford Refrigeration Refrigerated Display Cases Sales (K Units), Revenue (\$ Million), Price (USD/Unit) and Gross Margin (2019-2024)

Table 146. Orford Refrigeration Main Business

Table 147. Orford Refrigeration Latest Developments

Table 148. Metalfrio Solutions Basic Information, Refrigerated Display Cases

Manufacturing Base, Sales Area and Its Competitors

Table 149. Metalfrio Solutions Refrigerated Display Cases Product Portfolios and Specifications

Table 150. Metalfrio Solutions Refrigerated Display Cases Sales (K Units), Revenue (\$ Million), Price (USD/Unit) and Gross Margin (2019-2024)

Table 151. Metalfrio Solutions Main Business

Table 152. Metalfrio Solutions Latest Developments

Table 153. USR (Marchia) Basic Information, Refrigerated Display Cases Manufacturing

Base, Sales Area and Its Competitors

Table 154. USR (Marchia) Refrigerated Display Cases Product Portfolios and Specifications

Table 155. USR (Marchia) Refrigerated Display Cases Sales (K Units), Revenue (\$

Million), Price (USD/Unit) and Gross Margin (2019-2024)

Table 156. USR (Marchia) Main Business

Table 157. USR (Marchia) Latest Developments

Table 158. Turbo Air Basic Information, Refrigerated Display Cases Manufacturing

Base, Sales Area and Its Competitors

Table 159. Turbo Air Refrigerated Display Cases Product Portfolios and Specifications

Table 160. Turbo Air Refrigerated Display Cases Sales (K Units), Revenue (\$ Million),

Price (USD/Unit) and Gross Margin (2019-2024)

Table 161. Turbo Air Main Business

Table 162. Turbo Air Latest Developments

Table 163. TRUE Basic Information, Refrigerated Display Cases Manufacturing Base,

Sales Area and Its Competitors

Table 164. TRUE Refrigerated Display Cases Product Portfolios and Specifications

Table 165. TRUE Refrigerated Display Cases Sales (K Units), Revenue (\$ Million),

Price (USD/Unit) and Gross Margin (2019-2024)

Table 166. TRUE Main Business

Table 167. TRUE Latest Developments

Table 168. Hoshizaki International Basic Information, Refrigerated Display Cases

Manufacturing Base, Sales Area and Its Competitors

Table 169. Hoshizaki International Refrigerated Display Cases Product Portfolios and



Specifications

Table 170. Hoshizaki International Refrigerated Display Cases Sales (K Units),

Revenue (\$ Million), Price (USD/Unit) and Gross Margin (2019-2024)

Table 171. Hoshizaki International Main Business

Table 172. Hoshizaki International Latest Developments

Table 173. ISA Basic Information, Refrigerated Display Cases Manufacturing Base,

Sales Area and Its Competitors

Table 174. ISA Refrigerated Display Cases Product Portfolios and Specifications

Table 175. ISA Refrigerated Display Cases Sales (K Units), Revenue (\$ Million), Price

(USD/Unit) and Gross Margin (2019-2024)

Table 176. ISA Main Business

Table 177. ISA Latest Developments

Table 178. Hillphoenix Basic Information, Refrigerated Display Cases Manufacturing

Base, Sales Area and Its Competitors

Table 179. Hillphoenix Refrigerated Display Cases Product Portfolios and Specifications

Table 180. Hillphoenix Refrigerated Display Cases Sales (K Units), Revenue (\$ Million),

Price (USD/Unit) and Gross Margin (2019-2024)

Table 181. Hillphoenix Main Business

Table 182. Hillphoenix Latest Developments

Table 183. Verco Limited Basic Information, Refrigerated Display Cases Manufacturing

Base, Sales Area and Its Competitors

Table 184. Verco Limited Refrigerated Display Cases Product Portfolios and

Specifications

Table 185. Verco Limited Refrigerated Display Cases Sales (K Units), Revenue (\$

Million), Price (USD/Unit) and Gross Margin (2019-2024)

Table 186. Verco Limited Main Business

Table 187. Verco Limited Latest Developments

Table 188. Qingdao Hiron Commercial Cold Chain Basic Information, Refrigerated

Display Cases Manufacturing Base, Sales Area and Its Competitors

Table 189. Qingdao Hiron Commercial Cold Chain Refrigerated Display Cases Product

Portfolios and Specifications

Table 190. Qingdao Hiron Commercial Cold Chain Refrigerated Display Cases Sales (K

Units), Revenue (\$ Million), Price (USD/Unit) and Gross Margin (2019-2024)

Table 191. Qingdao Hiron Commercial Cold Chain Main Business

Table 192. Qingdao Hiron Commercial Cold Chain Latest Developments

Table 193. Haier Basic Information, Refrigerated Display Cases Manufacturing Base,

Sales Area and Its Competitors

Table 194. Haier Refrigerated Display Cases Product Portfolios and Specifications

Table 195. Haier Refrigerated Display Cases Sales (K Units), Revenue (\$ Million), Price



(USD/Unit) and Gross Margin (2019-2024)

Table 196. Haier Main Business

Table 197. Haier Latest Developments

Table 198. Aucma Basic Information, Refrigerated Display Cases Manufacturing Base,

Sales Area and Its Competitors

Table 199. Aucma Refrigerated Display Cases Product Portfolios and Specifications

Table 200. Aucma Refrigerated Display Cases Sales (K Units), Revenue (\$ Million),

Price (USD/Unit) and Gross Margin (2019-2024)

Table 201. Aucma Main Business

Table 202. Aucma Latest Developments

Table 203. Zhejiang Xingxing Refrigeration Basic Information, Refrigerated Display

Cases Manufacturing Base, Sales Area and Its Competitors

Table 204. Zhejiang Xingxing Refrigeration Refrigerated Display Cases Product

Portfolios and Specifications

Table 205. Zhejiang Xingxing Refrigeration Refrigerated Display Cases Sales (K Units),

Revenue (\$ Million), Price (USD/Unit) and Gross Margin (2019-2024)

Table 206. Zhejiang Xingxing Refrigeration Main Business

Table 207. Zhejiang Xingxing Refrigeration Latest Developments



List Of Figures

LIST OF FIGURES

- Figure 1. Picture of Refrigerated Display Cases
- Figure 2. Refrigerated Display Cases Report Years Considered
- Figure 3. Research Objectives
- Figure 4. Research Methodology
- Figure 5. Research Process and Data Source
- Figure 6. Global Refrigerated Display Cases Sales Growth Rate 2019-2030 (K Units)
- Figure 7. Global Refrigerated Display Cases Revenue Growth Rate 2019-2030 (\$ Millions)
- Figure 8. Refrigerated Display Cases Sales by Region (2019, 2023 & 2030) & (\$ Millions)
- Figure 9. Product Picture of Chilled Type
- Figure 10. Product Picture of Frozen Type
- Figure 11. Global Refrigerated Display Cases Sales Market Share by Type in 2023
- Figure 12. Global Refrigerated Display Cases Revenue Market Share by Type (2019-2024)
- Figure 13. Refrigerated Display Cases Consumed in Beverages
- Figure 14. Global Refrigerated Display Cases Market: Beverages (2019-2024) & (K Units)
- Figure 15. Refrigerated Display Cases Consumed in Food
- Figure 16. Global Refrigerated Display Cases Market: Food (2019-2024) & (K Units)
- Figure 17. Refrigerated Display Cases Consumed in Medicine
- Figure 18. Global Refrigerated Display Cases Market: Medicine (2019-2024) & (K Units)
- Figure 19. Refrigerated Display Cases Consumed in Other (Flowers etc.)
- Figure 20. Global Refrigerated Display Cases Market: Other (Flowers etc.) (2019-2024) & (K Units)
- Figure 21. Global Refrigerated Display Cases Sales Market Share by Application (2023)
- Figure 22. Global Refrigerated Display Cases Revenue Market Share by Application in 2023
- Figure 23. Refrigerated Display Cases Sales Market by Company in 2023 (K Units)
- Figure 24. Global Refrigerated Display Cases Sales Market Share by Company in 2023
- Figure 25. Refrigerated Display Cases Revenue Market by Company in 2023 (\$ Million)
- Figure 26. Global Refrigerated Display Cases Revenue Market Share by Company in 2023
- Figure 27. Global Refrigerated Display Cases Sales Market Share by Geographic Region (2019-2024)



- Figure 28. Global Refrigerated Display Cases Revenue Market Share by Geographic Region in 2023
- Figure 29. Americas Refrigerated Display Cases Sales 2019-2024 (K Units)
- Figure 30. Americas Refrigerated Display Cases Revenue 2019-2024 (\$ Millions)
- Figure 31. APAC Refrigerated Display Cases Sales 2019-2024 (K Units)
- Figure 32. APAC Refrigerated Display Cases Revenue 2019-2024 (\$ Millions)
- Figure 33. Europe Refrigerated Display Cases Sales 2019-2024 (K Units)
- Figure 34. Europe Refrigerated Display Cases Revenue 2019-2024 (\$ Millions)
- Figure 35. Middle East & Africa Refrigerated Display Cases Sales 2019-2024 (K Units)
- Figure 36. Middle East & Africa Refrigerated Display Cases Revenue 2019-2024 (\$ Millions)
- Figure 37. Americas Refrigerated Display Cases Sales Market Share by Country in 2023
- Figure 38. Americas Refrigerated Display Cases Revenue Market Share by Country in 2023
- Figure 39. Americas Refrigerated Display Cases Sales Market Share by Type (2019-2024)
- Figure 40. Americas Refrigerated Display Cases Sales Market Share by Application (2019-2024)
- Figure 41. United States Refrigerated Display Cases Revenue Growth 2019-2024 (\$ Millions)
- Figure 42. Canada Refrigerated Display Cases Revenue Growth 2019-2024 (\$ Millions)
- Figure 43. Mexico Refrigerated Display Cases Revenue Growth 2019-2024 (\$ Millions)
- Figure 44. Brazil Refrigerated Display Cases Revenue Growth 2019-2024 (\$ Millions)
- Figure 45. APAC Refrigerated Display Cases Sales Market Share by Region in 2023
- Figure 46. APAC Refrigerated Display Cases Revenue Market Share by Regions in 2023
- Figure 47. APAC Refrigerated Display Cases Sales Market Share by Type (2019-2024)
- Figure 48. APAC Refrigerated Display Cases Sales Market Share by Application (2019-2024)
- Figure 49. China Refrigerated Display Cases Revenue Growth 2019-2024 (\$ Millions)
- Figure 50. Japan Refrigerated Display Cases Revenue Growth 2019-2024 (\$ Millions)
- Figure 51. South Korea Refrigerated Display Cases Revenue Growth 2019-2024 (\$ Millions)
- Figure 52. Southeast Asia Refrigerated Display Cases Revenue Growth 2019-2024 (\$ Millions)
- Figure 53. India Refrigerated Display Cases Revenue Growth 2019-2024 (\$ Millions)
- Figure 54. Australia Refrigerated Display Cases Revenue Growth 2019-2024 (\$ Millions)



- Figure 55. China Taiwan Refrigerated Display Cases Revenue Growth 2019-2024 (\$ Millions)
- Figure 56. Europe Refrigerated Display Cases Sales Market Share by Country in 2023
- Figure 57. Europe Refrigerated Display Cases Revenue Market Share by Country in 2023
- Figure 58. Europe Refrigerated Display Cases Sales Market Share by Type (2019-2024)
- Figure 59. Europe Refrigerated Display Cases Sales Market Share by Application (2019-2024)
- Figure 60. Germany Refrigerated Display Cases Revenue Growth 2019-2024 (\$ Millions)
- Figure 61. France Refrigerated Display Cases Revenue Growth 2019-2024 (\$ Millions)
- Figure 62. UK Refrigerated Display Cases Revenue Growth 2019-2024 (\$ Millions)
- Figure 63. Italy Refrigerated Display Cases Revenue Growth 2019-2024 (\$ Millions)
- Figure 64. Russia Refrigerated Display Cases Revenue Growth 2019-2024 (\$ Millions)
- Figure 65. Middle East & Africa Refrigerated Display Cases Sales Market Share by Country in 2023
- Figure 66. Middle East & Africa Refrigerated Display Cases Revenue Market Share by Country in 2023
- Figure 67. Middle East & Africa Refrigerated Display Cases Sales Market Share by Type (2019-2024)
- Figure 68. Middle East & Africa Refrigerated Display Cases Sales Market Share by Application (2019-2024)
- Figure 69. Egypt Refrigerated Display Cases Revenue Growth 2019-2024 (\$ Millions)
- Figure 70. South Africa Refrigerated Display Cases Revenue Growth 2019-2024 (\$ Millions)
- Figure 71. Israel Refrigerated Display Cases Revenue Growth 2019-2024 (\$ Millions)
- Figure 72. Turkey Refrigerated Display Cases Revenue Growth 2019-2024 (\$ Millions)
- Figure 73. GCC Country Refrigerated Display Cases Revenue Growth 2019-2024 (\$ Millions)
- Figure 74. Manufacturing Cost Structure Analysis of Refrigerated Display Cases in 2023
- Figure 75. Manufacturing Process Analysis of Refrigerated Display Cases
- Figure 76. Industry Chain Structure of Refrigerated Display Cases
- Figure 77. Channels of Distribution
- Figure 78. Global Refrigerated Display Cases Sales Market Forecast by Region (2025-2030)
- Figure 79. Global Refrigerated Display Cases Revenue Market Share Forecast by Region (2025-2030)
- Figure 80. Global Refrigerated Display Cases Sales Market Share Forecast by Type



(2025-2030)

Figure 81. Global Refrigerated Display Cases Revenue Market Share Forecast by Type (2025-2030)

Figure 82. Global Refrigerated Display Cases Sales Market Share Forecast by Application (2025-2030)

Figure 83. Global Refrigerated Display Cases Revenue Market Share Forecast by Application (2025-2030)



I would like to order

Product name: Global Refrigerated Display Cases Market Growth 2024-2030

Product link: https://marketpublishers.com/r/GF456ED0330EN.html

Price: US\$ 3,660.00 (Single User License / Electronic Delivery)

If you want to order Corporate License or Hard Copy, please, contact our Customer

Service:

info@marketpublishers.com

Payment

First name: Last name:

To pay by Credit Card (Visa, MasterCard, American Express, PayPal), please, click button on product page https://marketpublishers.com/r/GF456ED0330EN.html

To pay by Wire Transfer, please, fill in your contact details in the form below:

Emaii:	
Company:	
Address:	
City:	
Zip code:	
Country:	
Tel:	
Fax:	
Your message:	
	**All fields are required
	Custumer signature

To place an order via fax simply print this form, fill in the information below and fax the completed form to +44 20 7900 3970

& Conditions at https://marketpublishers.com/docs/terms.html

Please, note that by ordering from marketpublishers.com you are agreeing to our Terms