

Global Refractory Brick Hydraulic Presses Market Growth 2024-2030

https://marketpublishers.com/r/G3951805E9C4EN.html

Date: July 2024

Pages: 158

Price: US\$ 3,660.00 (Single User License)

ID: G3951805E9C4EN

Abstracts

The report requires updating with new data and is sent in 48 hours after order is placed.

Refractory Brick Hydraulic Press is a forming equipment that presses bricks using pressure directly generated from a hydraulic cylinder through hydraulic transmission. The performance of the hydraulic brick press for pressing refractory products is becoming increasingly perfect. The entire process from quantitative mud filling to brick transfer realizes continuous automatic operation of the unit's controllable program, preselection of multiple molding processes, and monitoring and display of molding quality. The molding quality is stable and the operation is safe and reliable. It is the main equipment for molding high-grade refractory products.

The global Refractory Brick Hydraulic Presses market size is projected to grow from US\$ million in 2024 to US\$ million in 2030; it is expected to grow at a CAGR of %from 2024 to 2030.

LP Information, Inc. (LPI) 'newest research report, the "Refractory Brick Hydraulic Presses Industry Forecast" looks at past sales and reviews total world Refractory Brick Hydraulic Presses sales in 2023, providing a comprehensive analysis by region and market sector of projected Refractory Brick Hydraulic Presses sales for 2024 through 2030. With Refractory Brick Hydraulic Presses sales broken down by region, market sector and sub-sector, this report provides a detailed analysis in US\$ millions of the world Refractory Brick Hydraulic Presses industry.

This Insight Report provides a comprehensive analysis of the global Refractory Brick Hydraulic Presses landscape and highlights key trends related to product segmentation, company formation, revenue, and market share, latest development, and M&A activity.



This report also analyzes the strategies of leading global companies with a focus on Refractory Brick Hydraulic Presses portfolios and capabilities, market entry strategies, market positions, and geographic footprints, to better understand these firms' unique position in an accelerating global Refractory Brick Hydraulic Presses market.

This Insight Report evaluates the key market trends, drivers, and affecting factors shaping the global outlook for Refractory Brick Hydraulic Presses and breaks down the forecast by Type, by Application, geography, and market size to highlight emerging pockets of opportunity. With a transparent methodology based on hundreds of bottom-up qualitative and quantitative market inputs, this study forecast offers a highly nuanced view of the current state and future trajectory in the global Refractory Brick Hydraulic Presses.

United States market for Refractory Brick Hydraulic Presses is estimated to increase from US\$ million in 2023 to US\$ million by 2030, at a CAGR of % from 2024 through 2030.

China market for Refractory Brick Hydraulic Presses is estimated to increase from US\$ million in 2023 to US\$ million by 2030, at a CAGR of % from 2024 through 2030.

Europe market for Refractory Brick Hydraulic Presses is estimated to increase from US\$ million in 2023 to US\$ million by 2030, at a CAGR of % from 2024 through 2030.

Global key Refractory Brick Hydraulic Presses players cover Macrodyne, Lontto, Bharat Hydraulic Industries, Robust Machines and Automation, Pushp Hi-Tech Engineering, etc. In terms of revenue, the global two largest companies occupied for a share nearly

% in 2023.


This report presents a comprehensive overview, market shares, and growth opportunities of Refractory Brick Hydraulic Presses market by product type, application, key manufacturers and key regions and countries.

Segmentation by Type:

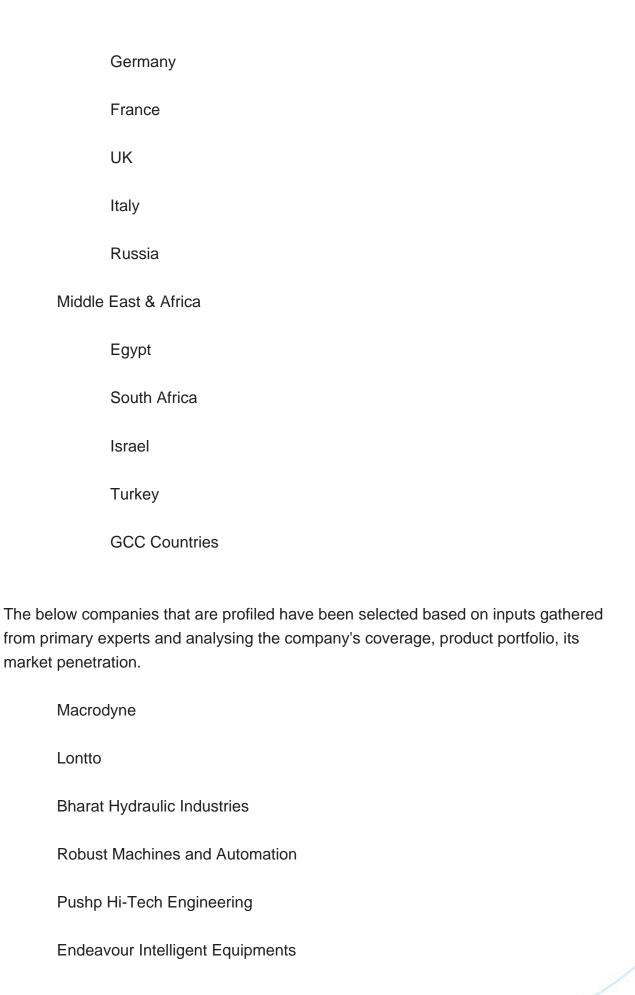
Automatic

Manual

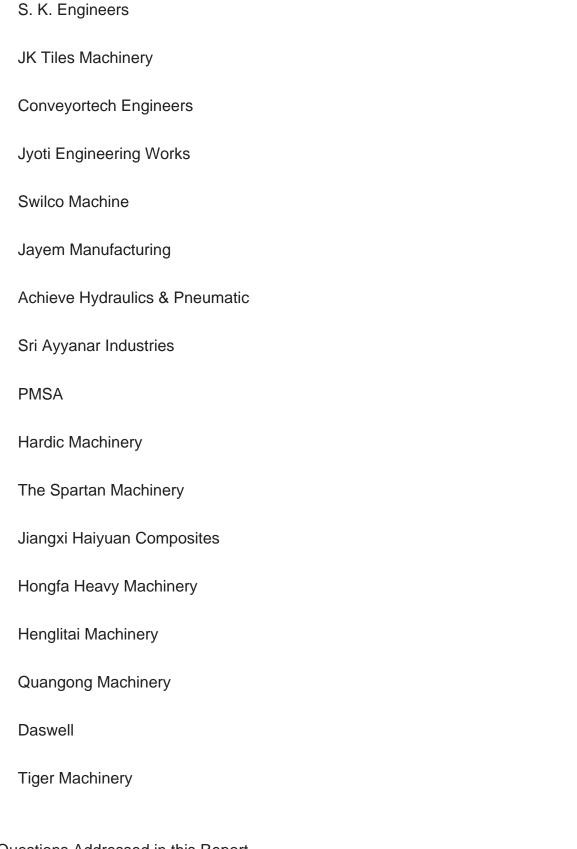












Key Questions Addressed in this Report

What is the 10-year outlook for the global Refractory Brick Hydraulic Presses market?



What factors are driving Refractory Brick Hydraulic Presses market growth, globally and by region?

Which technologies are poised for the fastest growth by market and region?

How do Refractory Brick Hydraulic Presses market opportunities vary by end market size?

How does Refractory Brick Hydraulic Presses break out by Type, by Application?



Contents

1 SCOPE OF THE REPORT

- 1.1 Market Introduction
- 1.2 Years Considered
- 1.3 Research Objectives
- 1.4 Market Research Methodology
- 1.5 Research Process and Data Source
- 1.6 Economic Indicators
- 1.7 Currency Considered
- 1.8 Market Estimation Caveats

2 EXECUTIVE SUMMARY

- 2.1 World Market Overview
 - 2.1.1 Global Refractory Brick Hydraulic Presses Annual Sales 2019-2030
- 2.1.2 World Current & Future Analysis for Refractory Brick Hydraulic Presses by Geographic Region, 2019, 2023 & 2030
- 2.1.3 World Current & Future Analysis for Refractory Brick Hydraulic Presses by Country/Region, 2019, 2023 & 2030
- 2.2 Refractory Brick Hydraulic Presses Segment by Type
 - 2.2.1 Automatic
 - 2.2.2 Manual
- 2.3 Refractory Brick Hydraulic Presses Sales by Type
- 2.3.1 Global Refractory Brick Hydraulic Presses Sales Market Share by Type (2019-2024)
- 2.3.2 Global Refractory Brick Hydraulic Presses Revenue and Market Share by Type (2019-2024)
- 2.3.3 Global Refractory Brick Hydraulic Presses Sale Price by Type (2019-2024)
- 2.4 Refractory Brick Hydraulic Presses Segment by Application
 - 2.4.1 Construction Project
 - 2.4.2 Roadworks
 - 2.4.3 Others
- 2.5 Refractory Brick Hydraulic Presses Sales by Application
- 2.5.1 Global Refractory Brick Hydraulic Presses Sale Market Share by Application (2019-2024)
- 2.5.2 Global Refractory Brick Hydraulic Presses Revenue and Market Share by Application (2019-2024)



2.5.3 Global Refractory Brick Hydraulic Presses Sale Price by Application (2019-2024)

3 GLOBAL BY COMPANY

- 3.1 Global Refractory Brick Hydraulic Presses Breakdown Data by Company
- 3.1.1 Global Refractory Brick Hydraulic Presses Annual Sales by Company (2019-2024)
- 3.1.2 Global Refractory Brick Hydraulic Presses Sales Market Share by Company (2019-2024)
- 3.2 Global Refractory Brick Hydraulic Presses Annual Revenue by Company (2019-2024)
 - 3.2.1 Global Refractory Brick Hydraulic Presses Revenue by Company (2019-2024)
- 3.2.2 Global Refractory Brick Hydraulic Presses Revenue Market Share by Company (2019-2024)
- 3.3 Global Refractory Brick Hydraulic Presses Sale Price by Company
- 3.4 Key Manufacturers Refractory Brick Hydraulic Presses Producing Area Distribution, Sales Area, Product Type
- 3.4.1 Key Manufacturers Refractory Brick Hydraulic Presses Product Location Distribution
- 3.4.2 Players Refractory Brick Hydraulic Presses Products Offered
- 3.5 Market Concentration Rate Analysis
 - 3.5.1 Competition Landscape Analysis
 - 3.5.2 Concentration Ratio (CR3, CR5 and CR10) & (2019-2024)
- 3.6 New Products and Potential Entrants
- 3.7 Market M&A Activity & Strategy

4 WORLD HISTORIC REVIEW FOR REFRACTORY BRICK HYDRAULIC PRESSES BY GEOGRAPHIC REGION

- 4.1 World Historic Refractory Brick Hydraulic Presses Market Size by Geographic Region (2019-2024)
- 4.1.1 Global Refractory Brick Hydraulic Presses Annual Sales by Geographic Region (2019-2024)
- 4.1.2 Global Refractory Brick Hydraulic Presses Annual Revenue by Geographic Region (2019-2024)
- 4.2 World Historic Refractory Brick Hydraulic Presses Market Size by Country/Region (2019-2024)
- 4.2.1 Global Refractory Brick Hydraulic Presses Annual Sales by Country/Region (2019-2024)



- 4.2.2 Global Refractory Brick Hydraulic Presses Annual Revenue by Country/Region (2019-2024)
- 4.3 Americas Refractory Brick Hydraulic Presses Sales Growth
- 4.4 APAC Refractory Brick Hydraulic Presses Sales Growth
- 4.5 Europe Refractory Brick Hydraulic Presses Sales Growth
- 4.6 Middle East & Africa Refractory Brick Hydraulic Presses Sales Growth

5 AMERICAS

- 5.1 Americas Refractory Brick Hydraulic Presses Sales by Country
- 5.1.1 Americas Refractory Brick Hydraulic Presses Sales by Country (2019-2024)
- 5.1.2 Americas Refractory Brick Hydraulic Presses Revenue by Country (2019-2024)
- 5.2 Americas Refractory Brick Hydraulic Presses Sales by Type (2019-2024)
- 5.3 Americas Refractory Brick Hydraulic Presses Sales by Application (2019-2024)
- 5.4 United States
- 5.5 Canada
- 5.6 Mexico
- 5.7 Brazil

6 APAC

- 6.1 APAC Refractory Brick Hydraulic Presses Sales by Region
 - 6.1.1 APAC Refractory Brick Hydraulic Presses Sales by Region (2019-2024)
- 6.1.2 APAC Refractory Brick Hydraulic Presses Revenue by Region (2019-2024)
- 6.2 APAC Refractory Brick Hydraulic Presses Sales by Type (2019-2024)
- 6.3 APAC Refractory Brick Hydraulic Presses Sales by Application (2019-2024)
- 6.4 China
- 6.5 Japan
- 6.6 South Korea
- 6.7 Southeast Asia
- 6.8 India
- 6.9 Australia
- 6.10 China Taiwan

7 EUROPE

- 7.1 Europe Refractory Brick Hydraulic Presses by Country
- 7.1.1 Europe Refractory Brick Hydraulic Presses Sales by Country (2019-2024)
- 7.1.2 Europe Refractory Brick Hydraulic Presses Revenue by Country (2019-2024)



- 7.2 Europe Refractory Brick Hydraulic Presses Sales by Type (2019-2024)
- 7.3 Europe Refractory Brick Hydraulic Presses Sales by Application (2019-2024)
- 7.4 Germany
- 7.5 France
- 7.6 UK
- 7.7 Italy
- 7.8 Russia

8 MIDDLE EAST & AFRICA

- 8.1 Middle East & Africa Refractory Brick Hydraulic Presses by Country
- 8.1.1 Middle East & Africa Refractory Brick Hydraulic Presses Sales by Country (2019-2024)
- 8.1.2 Middle East & Africa Refractory Brick Hydraulic Presses Revenue by Country (2019-2024)
- 8.2 Middle East & Africa Refractory Brick Hydraulic Presses Sales by Type (2019-2024)
- 8.3 Middle East & Africa Refractory Brick Hydraulic Presses Sales by Application (2019-2024)
- 8.4 Egypt
- 8.5 South Africa
- 8.6 Israel
- 8.7 Turkey
- 8.8 GCC Countries

9 MARKET DRIVERS, CHALLENGES AND TRENDS

- 9.1 Market Drivers & Growth Opportunities
- 9.2 Market Challenges & Risks
- 9.3 Industry Trends

10 MANUFACTURING COST STRUCTURE ANALYSIS

- 10.1 Raw Material and Suppliers
- 10.2 Manufacturing Cost Structure Analysis of Refractory Brick Hydraulic Presses
- 10.3 Manufacturing Process Analysis of Refractory Brick Hydraulic Presses
- 10.4 Industry Chain Structure of Refractory Brick Hydraulic Presses

11 MARKETING, DISTRIBUTORS AND CUSTOMER



- 11.1 Sales Channel
 - 11.1.1 Direct Channels
 - 11.1.2 Indirect Channels
- 11.2 Refractory Brick Hydraulic Presses Distributors
- 11.3 Refractory Brick Hydraulic Presses Customer

12 WORLD FORECAST REVIEW FOR REFRACTORY BRICK HYDRAULIC PRESSES BY GEOGRAPHIC REGION

- 12.1 Global Refractory Brick Hydraulic Presses Market Size Forecast by Region
 - 12.1.1 Global Refractory Brick Hydraulic Presses Forecast by Region (2025-2030)
- 12.1.2 Global Refractory Brick Hydraulic Presses Annual Revenue Forecast by Region (2025-2030)
- 12.2 Americas Forecast by Country (2025-2030)
- 12.3 APAC Forecast by Region (2025-2030)
- 12.4 Europe Forecast by Country (2025-2030)
- 12.5 Middle East & Africa Forecast by Country (2025-2030)
- 12.6 Global Refractory Brick Hydraulic Presses Forecast by Type (2025-2030)
- 12.7 Global Refractory Brick Hydraulic Presses Forecast by Application (2025-2030)

13 KEY PLAYERS ANALYSIS

- 13.1 Macrodyne
 - 13.1.1 Macrodyne Company Information
- 13.1.2 Macrodyne Refractory Brick Hydraulic Presses Product Portfolios and Specifications
- 13.1.3 Macrodyne Refractory Brick Hydraulic Presses Sales, Revenue, Price and Gross Margin (2019-2024)
 - 13.1.4 Macrodyne Main Business Overview
 - 13.1.5 Macrodyne Latest Developments
- 13.2 Lontto
 - 13.2.1 Lontto Company Information
 - 13.2.2 Lontto Refractory Brick Hydraulic Presses Product Portfolios and Specifications
- 13.2.3 Lontto Refractory Brick Hydraulic Presses Sales, Revenue, Price and Gross Margin (2019-2024)
 - 13.2.4 Lontto Main Business Overview
 - 13.2.5 Lontto Latest Developments
- 13.3 Bharat Hydraulic Industries
 - 13.3.1 Bharat Hydraulic Industries Company Information



- 13.3.2 Bharat Hydraulic Industries Refractory Brick Hydraulic Presses Product Portfolios and Specifications
- 13.3.3 Bharat Hydraulic Industries Refractory Brick Hydraulic Presses Sales, Revenue, Price and Gross Margin (2019-2024)
 - 13.3.4 Bharat Hydraulic Industries Main Business Overview
 - 13.3.5 Bharat Hydraulic Industries Latest Developments
- 13.4 Robust Machines and Automation
 - 13.4.1 Robust Machines and Automation Company Information
- 13.4.2 Robust Machines and Automation Refractory Brick Hydraulic Presses Product Portfolios and Specifications
- 13.4.3 Robust Machines and Automation Refractory Brick Hydraulic Presses Sales, Revenue, Price and Gross Margin (2019-2024)
 - 13.4.4 Robust Machines and Automation Main Business Overview
- 13.4.5 Robust Machines and Automation Latest Developments
- 13.5 Pushp Hi-Tech Engineering
 - 13.5.1 Pushp Hi-Tech Engineering Company Information
- 13.5.2 Pushp Hi-Tech Engineering Refractory Brick Hydraulic Presses Product Portfolios and Specifications
- 13.5.3 Pushp Hi-Tech Engineering Refractory Brick Hydraulic Presses Sales, Revenue, Price and Gross Margin (2019-2024)
 - 13.5.4 Pushp Hi-Tech Engineering Main Business Overview
 - 13.5.5 Pushp Hi-Tech Engineering Latest Developments
- 13.6 Endeavour Intelligent Equipments
 - 13.6.1 Endeavour Intelligent Equipments Company Information
- 13.6.2 Endeavour Intelligent Equipments Refractory Brick Hydraulic Presses Product Portfolios and Specifications
- 13.6.3 Endeavour Intelligent Equipments Refractory Brick Hydraulic Presses Sales, Revenue, Price and Gross Margin (2019-2024)
 - 13.6.4 Endeavour Intelligent Equipments Main Business Overview
 - 13.6.5 Endeavour Intelligent Equipments Latest Developments
- 13.7 S. K. Engineers
 - 13.7.1 S. K. Engineers Company Information
- 13.7.2 S. K. Engineers Refractory Brick Hydraulic Presses Product Portfolios and Specifications
- 13.7.3 S. K. Engineers Refractory Brick Hydraulic Presses Sales, Revenue, Price and Gross Margin (2019-2024)
 - 13.7.4 S. K. Engineers Main Business Overview
 - 13.7.5 S. K. Engineers Latest Developments
- 13.8 JK Tiles Machinery



- 13.8.1 JK Tiles Machinery Company Information
- 13.8.2 JK Tiles Machinery Refractory Brick Hydraulic Presses Product Portfolios and Specifications
- 13.8.3 JK Tiles Machinery Refractory Brick Hydraulic Presses Sales, Revenue, Price and Gross Margin (2019-2024)
 - 13.8.4 JK Tiles Machinery Main Business Overview
 - 13.8.5 JK Tiles Machinery Latest Developments
- 13.9 Conveyortech Engineers
 - 13.9.1 Conveyortech Engineers Company Information
- 13.9.2 Conveyortech Engineers Refractory Brick Hydraulic Presses Product Portfolios and Specifications
- 13.9.3 Conveyortech Engineers Refractory Brick Hydraulic Presses Sales, Revenue, Price and Gross Margin (2019-2024)
 - 13.9.4 Conveyortech Engineers Main Business Overview
 - 13.9.5 Conveyortech Engineers Latest Developments
- 13.10 Jyoti Engineering Works
 - 13.10.1 Jyoti Engineering Works Company Information
- 13.10.2 Jyoti Engineering Works Refractory Brick Hydraulic Presses Product Portfolios and Specifications
- 13.10.3 Jyoti Engineering Works Refractory Brick Hydraulic Presses Sales, Revenue, Price and Gross Margin (2019-2024)
 - 13.10.4 Jyoti Engineering Works Main Business Overview
 - 13.10.5 Jyoti Engineering Works Latest Developments
- 13.11 Swilco Machine
 - 13.11.1 Swilco Machine Company Information
- 13.11.2 Swilco Machine Refractory Brick Hydraulic Presses Product Portfolios and Specifications
- 13.11.3 Swilco Machine Refractory Brick Hydraulic Presses Sales, Revenue, Price and Gross Margin (2019-2024)
 - 13.11.4 Swilco Machine Main Business Overview
 - 13.11.5 Swilco Machine Latest Developments
- 13.12 Jayem Manufacturing
 - 13.12.1 Jayem Manufacturing Company Information
- 13.12.2 Jayem Manufacturing Refractory Brick Hydraulic Presses Product Portfolios and Specifications
- 13.12.3 Jayem Manufacturing Refractory Brick Hydraulic Presses Sales, Revenue, Price and Gross Margin (2019-2024)
 - 13.12.4 Jayem Manufacturing Main Business Overview
 - 13.12.5 Jayem Manufacturing Latest Developments



- 13.13 Achieve Hydraulics & Pneumatic
 - 13.13.1 Achieve Hydraulics & Pneumatic Company Information
- 13.13.2 Achieve Hydraulics & Pneumatic Refractory Brick Hydraulic Presses Product Portfolios and Specifications
- 13.13.3 Achieve Hydraulics & Pneumatic Refractory Brick Hydraulic Presses Sales, Revenue, Price and Gross Margin (2019-2024)
 - 13.13.4 Achieve Hydraulics & Pneumatic Main Business Overview
- 13.13.5 Achieve Hydraulics & Pneumatic Latest Developments
- 13.14 Sri Ayyanar Industries
- 13.14.1 Sri Ayyanar Industries Company Information
- 13.14.2 Sri Ayyanar Industries Refractory Brick Hydraulic Presses Product Portfolios and Specifications
- 13.14.3 Sri Ayyanar Industries Refractory Brick Hydraulic Presses Sales, Revenue, Price and Gross Margin (2019-2024)
 - 13.14.4 Sri Ayyanar Industries Main Business Overview
 - 13.14.5 Sri Ayyanar Industries Latest Developments
- 13.15 PMSA
 - 13.15.1 PMSA Company Information
- 13.15.2 PMSA Refractory Brick Hydraulic Presses Product Portfolios and Specifications
- 13.15.3 PMSA Refractory Brick Hydraulic Presses Sales, Revenue, Price and Gross Margin (2019-2024)
 - 13.15.4 PMSA Main Business Overview
 - 13.15.5 PMSA Latest Developments
- 13.16 Hardic Machinery
 - 13.16.1 Hardic Machinery Company Information
- 13.16.2 Hardic Machinery Refractory Brick Hydraulic Presses Product Portfolios and Specifications
- 13.16.3 Hardic Machinery Refractory Brick Hydraulic Presses Sales, Revenue, Price and Gross Margin (2019-2024)
 - 13.16.4 Hardic Machinery Main Business Overview
 - 13.16.5 Hardic Machinery Latest Developments
- 13.17 The Spartan Machinery
 - 13.17.1 The Spartan Machinery Company Information
- 13.17.2 The Spartan Machinery Refractory Brick Hydraulic Presses Product Portfolios and Specifications
- 13.17.3 The Spartan Machinery Refractory Brick Hydraulic Presses Sales, Revenue, Price and Gross Margin (2019-2024)
 - 13.17.4 The Spartan Machinery Main Business Overview



- 13.17.5 The Spartan Machinery Latest Developments
- 13.18 Jiangxi Haiyuan Composites
 - 13.18.1 Jiangxi Haiyuan Composites Company Information
- 13.18.2 Jiangxi Haiyuan Composites Refractory Brick Hydraulic Presses Product Portfolios and Specifications
- 13.18.3 Jiangxi Haiyuan Composites Refractory Brick Hydraulic Presses Sales,

Revenue, Price and Gross Margin (2019-2024)

- 13.18.4 Jiangxi Haiyuan Composites Main Business Overview
- 13.18.5 Jiangxi Haiyuan Composites Latest Developments
- 13.19 Hongfa Heavy Machinery
- 13.19.1 Hongfa Heavy Machinery Company Information
- 13.19.2 Hongfa Heavy Machinery Refractory Brick Hydraulic Presses Product

Portfolios and Specifications

- 13.19.3 Hongfa Heavy Machinery Refractory Brick Hydraulic Presses Sales, Revenue, Price and Gross Margin (2019-2024)
 - 13.19.4 Hongfa Heavy Machinery Main Business Overview
 - 13.19.5 Hongfa Heavy Machinery Latest Developments
- 13.20 Henglitai Machinery
 - 13.20.1 Henglitai Machinery Company Information
- 13.20.2 Henglitai Machinery Refractory Brick Hydraulic Presses Product Portfolios and Specifications
- 13.20.3 Henglitai Machinery Refractory Brick Hydraulic Presses Sales, Revenue, Price and Gross Margin (2019-2024)
 - 13.20.4 Henglitai Machinery Main Business Overview
 - 13.20.5 Henglitai Machinery Latest Developments
- 13.21 Quangong Machinery
- 13.21.1 Quangong Machinery Company Information
- 13.21.2 Quangong Machinery Refractory Brick Hydraulic Presses Product Portfolios and Specifications
- 13.21.3 Quangong Machinery Refractory Brick Hydraulic Presses Sales, Revenue,

Price and Gross Margin (2019-2024)

- 13.21.4 Quangong Machinery Main Business Overview
- 13.21.5 Quangong Machinery Latest Developments
- 13.22 Daswell
 - 13.22.1 Daswell Company Information
 - 13.22.2 Daswell Refractory Brick Hydraulic Presses Product Portfolios and

Specifications

13.22.3 Daswell Refractory Brick Hydraulic Presses Sales, Revenue, Price and Gross Margin (2019-2024)



- 13.22.4 Daswell Main Business Overview
- 13.22.5 Daswell Latest Developments
- 13.23 Tiger Machinery
 - 13.23.1 Tiger Machinery Company Information
- 13.23.2 Tiger Machinery Refractory Brick Hydraulic Presses Product Portfolios and Specifications
- 13.23.3 Tiger Machinery Refractory Brick Hydraulic Presses Sales, Revenue, Price and Gross Margin (2019-2024)
 - 13.23.4 Tiger Machinery Main Business Overview
 - 13.23.5 Tiger Machinery Latest Developments

14 RESEARCH FINDINGS AND CONCLUSION



List Of Tables

LIST OF TABLES

Table 1. Refractory Brick Hydraulic Presses Annual Sales CAGR by Geographic Region (2019, 2023 & 2030) & (\$ millions)

Table 2. Refractory Brick Hydraulic Presses Annual Sales CAGR by Country/Region (2019, 2023 & 2030) & (\$ millions)

Table 3. Major Players of Automatic

Table 4. Major Players of Manual

Table 5. Global Refractory Brick Hydraulic Presses Sales by Type (2019-2024) & (K Units)

Table 6. Global Refractory Brick Hydraulic Presses Sales Market Share by Type (2019-2024)

Table 7. Global Refractory Brick Hydraulic Presses Revenue by Type (2019-2024) & (\$ million)

Table 8. Global Refractory Brick Hydraulic Presses Revenue Market Share by Type (2019-2024)

Table 9. Global Refractory Brick Hydraulic Presses Sale Price by Type (2019-2024) & (US\$/Unit)

Table 10. Global Refractory Brick Hydraulic Presses Sale by Application (2019-2024) & (K Units)

Table 11. Global Refractory Brick Hydraulic Presses Sale Market Share by Application (2019-2024)

Table 12. Global Refractory Brick Hydraulic Presses Revenue by Application (2019-2024) & (\$ million)

Table 13. Global Refractory Brick Hydraulic Presses Revenue Market Share by Application (2019-2024)

Table 14. Global Refractory Brick Hydraulic Presses Sale Price by Application (2019-2024) & (US\$/Unit)

Table 15. Global Refractory Brick Hydraulic Presses Sales by Company (2019-2024) & (K Units)

Table 16. Global Refractory Brick Hydraulic Presses Sales Market Share by Company (2019-2024)

Table 17. Global Refractory Brick Hydraulic Presses Revenue by Company (2019-2024) & (\$ millions)

Table 18. Global Refractory Brick Hydraulic Presses Revenue Market Share by Company (2019-2024)

Table 19. Global Refractory Brick Hydraulic Presses Sale Price by Company



(2019-2024) & (US\$/Unit)

Table 20. Key Manufacturers Refractory Brick Hydraulic Presses Producing Area Distribution and Sales Area

Table 21. Players Refractory Brick Hydraulic Presses Products Offered

Table 22. Refractory Brick Hydraulic Presses Concentration Ratio (CR3, CR5 and CR10) & (2019-2024)

Table 23. New Products and Potential Entrants

Table 24. Market M&A Activity & Strategy

Table 25. Global Refractory Brick Hydraulic Presses Sales by Geographic Region (2019-2024) & (K Units)

Table 26. Global Refractory Brick Hydraulic Presses Sales Market Share Geographic Region (2019-2024)

Table 27. Global Refractory Brick Hydraulic Presses Revenue by Geographic Region (2019-2024) & (\$ millions)

Table 28. Global Refractory Brick Hydraulic Presses Revenue Market Share by Geographic Region (2019-2024)

Table 29. Global Refractory Brick Hydraulic Presses Sales by Country/Region (2019-2024) & (K Units)

Table 30. Global Refractory Brick Hydraulic Presses Sales Market Share by Country/Region (2019-2024)

Table 31. Global Refractory Brick Hydraulic Presses Revenue by Country/Region (2019-2024) & (\$ millions)

Table 32. Global Refractory Brick Hydraulic Presses Revenue Market Share by Country/Region (2019-2024)

Table 33. Americas Refractory Brick Hydraulic Presses Sales by Country (2019-2024) & (K Units)

Table 34. Americas Refractory Brick Hydraulic Presses Sales Market Share by Country (2019-2024)

Table 35. Americas Refractory Brick Hydraulic Presses Revenue by Country (2019-2024) & (\$ millions)

Table 36. Americas Refractory Brick Hydraulic Presses Sales by Type (2019-2024) & (K Units)

Table 37. Americas Refractory Brick Hydraulic Presses Sales by Application (2019-2024) & (K Units)

Table 38. APAC Refractory Brick Hydraulic Presses Sales by Region (2019-2024) & (K Units)

Table 39. APAC Refractory Brick Hydraulic Presses Sales Market Share by Region (2019-2024)

Table 40. APAC Refractory Brick Hydraulic Presses Revenue by Region (2019-2024) &



(\$ millions)

- Table 41. APAC Refractory Brick Hydraulic Presses Sales by Type (2019-2024) & (K Units)
- Table 42. APAC Refractory Brick Hydraulic Presses Sales by Application (2019-2024) & (K Units)
- Table 43. Europe Refractory Brick Hydraulic Presses Sales by Country (2019-2024) & (K Units)
- Table 44. Europe Refractory Brick Hydraulic Presses Revenue by Country (2019-2024) & (\$ millions)
- Table 45. Europe Refractory Brick Hydraulic Presses Sales by Type (2019-2024) & (K Units)
- Table 46. Europe Refractory Brick Hydraulic Presses Sales by Application (2019-2024) & (K Units)
- Table 47. Middle East & Africa Refractory Brick Hydraulic Presses Sales by Country (2019-2024) & (K Units)
- Table 48. Middle East & Africa Refractory Brick Hydraulic Presses Revenue Market Share by Country (2019-2024)
- Table 49. Middle East & Africa Refractory Brick Hydraulic Presses Sales by Type (2019-2024) & (K Units)
- Table 50. Middle East & Africa Refractory Brick Hydraulic Presses Sales by Application (2019-2024) & (K Units)
- Table 51. Key Market Drivers & Growth Opportunities of Refractory Brick Hydraulic Presses
- Table 52. Key Market Challenges & Risks of Refractory Brick Hydraulic Presses
- Table 53. Key Industry Trends of Refractory Brick Hydraulic Presses
- Table 54. Refractory Brick Hydraulic Presses Raw Material
- Table 55. Key Suppliers of Raw Materials
- Table 56. Refractory Brick Hydraulic Presses Distributors List
- Table 57. Refractory Brick Hydraulic Presses Customer List
- Table 58. Global Refractory Brick Hydraulic Presses Sales Forecast by Region (2025-2030) & (K Units)
- Table 59. Global Refractory Brick Hydraulic Presses Revenue Forecast by Region (2025-2030) & (\$ millions)
- Table 60. Americas Refractory Brick Hydraulic Presses Sales Forecast by Country (2025-2030) & (K Units)
- Table 61. Americas Refractory Brick Hydraulic Presses Annual Revenue Forecast by Country (2025-2030) & (\$ millions)
- Table 62. APAC Refractory Brick Hydraulic Presses Sales Forecast by Region (2025-2030) & (K Units)



Table 63. APAC Refractory Brick Hydraulic Presses Annual Revenue Forecast by Region (2025-2030) & (\$ millions)

Table 64. Europe Refractory Brick Hydraulic Presses Sales Forecast by Country (2025-2030) & (K Units)

Table 65. Europe Refractory Brick Hydraulic Presses Revenue Forecast by Country (2025-2030) & (\$ millions)

Table 66. Middle East & Africa Refractory Brick Hydraulic Presses Sales Forecast by Country (2025-2030) & (K Units)

Table 67. Middle East & Africa Refractory Brick Hydraulic Presses Revenue Forecast by Country (2025-2030) & (\$ millions)

Table 68. Global Refractory Brick Hydraulic Presses Sales Forecast by Type (2025-2030) & (K Units)

Table 69. Global Refractory Brick Hydraulic Presses Revenue Forecast by Type (2025-2030) & (\$ millions)

Table 70. Global Refractory Brick Hydraulic Presses Sales Forecast by Application (2025-2030) & (K Units)

Table 71. Global Refractory Brick Hydraulic Presses Revenue Forecast by Application (2025-2030) & (\$ millions)

Table 72. Macrodyne Basic Information, Refractory Brick Hydraulic Presses Manufacturing Base, Sales Area and Its Competitors

Table 73. Macrodyne Refractory Brick Hydraulic Presses Product Portfolios and Specifications

Table 74. Macrodyne Refractory Brick Hydraulic Presses Sales (K Units), Revenue (\$ Million), Price (US\$/Unit) and Gross Margin (2019-2024)

Table 75. Macrodyne Main Business

Table 76. Macrodyne Latest Developments

Table 77. Lontto Basic Information, Refractory Brick Hydraulic Presses Manufacturing Base, Sales Area and Its Competitors

Table 78. Lontto Refractory Brick Hydraulic Presses Product Portfolios and Specifications

Table 79. Lontto Refractory Brick Hydraulic Presses Sales (K Units), Revenue (\$ Million), Price (US\$/Unit) and Gross Margin (2019-2024)

Table 80. Lontto Main Business

Table 81. Lontto Latest Developments

Table 82. Bharat Hydraulic Industries Basic Information, Refractory Brick Hydraulic Presses Manufacturing Base, Sales Area and Its Competitors

Table 83. Bharat Hydraulic Industries Refractory Brick Hydraulic Presses Product Portfolios and Specifications

Table 84. Bharat Hydraulic Industries Refractory Brick Hydraulic Presses Sales (K



Units), Revenue (\$ Million), Price (US\$/Unit) and Gross Margin (2019-2024)

Table 85. Bharat Hydraulic Industries Main Business

Table 86. Bharat Hydraulic Industries Latest Developments

Table 87. Robust Machines and Automation Basic Information, Refractory Brick

Hydraulic Presses Manufacturing Base, Sales Area and Its Competitors

Table 88. Robust Machines and Automation Refractory Brick Hydraulic Presses Product Portfolios and Specifications

Table 89. Robust Machines and Automation Refractory Brick Hydraulic Presses Sales

(K Units), Revenue (\$ Million), Price (US\$/Unit) and Gross Margin (2019-2024)

Table 90. Robust Machines and Automation Main Business

Table 91. Robust Machines and Automation Latest Developments

Table 92. Pushp Hi-Tech Engineering Basic Information, Refractory Brick Hydraulic

Presses Manufacturing Base, Sales Area and Its Competitors

Table 93. Pushp Hi-Tech Engineering Refractory Brick Hydraulic Presses Product Portfolios and Specifications

Table 94. Pushp Hi-Tech Engineering Refractory Brick Hydraulic Presses Sales (K

Units), Revenue (\$ Million), Price (US\$/Unit) and Gross Margin (2019-2024)

Table 95. Pushp Hi-Tech Engineering Main Business

Table 96. Pushp Hi-Tech Engineering Latest Developments

Table 97. Endeavour Intelligent Equipments Basic Information, Refractory Brick

Hydraulic Presses Manufacturing Base, Sales Area and Its Competitors

Table 98. Endeavour Intelligent Equipments Refractory Brick Hydraulic Presses Product Portfolios and Specifications

Table 99. Endeavour Intelligent Equipments Refractory Brick Hydraulic Presses Sales

(K Units), Revenue (\$ Million), Price (US\$/Unit) and Gross Margin (2019-2024)

Table 100. Endeavour Intelligent Equipments Main Business

Table 101. Endeavour Intelligent Equipments Latest Developments

Table 102. S. K. Engineers Basic Information, Refractory Brick Hydraulic Presses

Manufacturing Base, Sales Area and Its Competitors

Table 103. S. K. Engineers Refractory Brick Hydraulic Presses Product Portfolios and Specifications

Table 104. S. K. Engineers Refractory Brick Hydraulic Presses Sales (K Units),

Revenue (\$ Million), Price (US\$/Unit) and Gross Margin (2019-2024)

Table 105. S. K. Engineers Main Business

Table 106. S. K. Engineers Latest Developments

Table 107. JK Tiles Machinery Basic Information, Refractory Brick Hydraulic Presses

Manufacturing Base, Sales Area and Its Competitors

Table 108. JK Tiles Machinery Refractory Brick Hydraulic Presses Product Portfolios and Specifications



Table 109. JK Tiles Machinery Refractory Brick Hydraulic Presses Sales (K Units),

Revenue (\$ Million), Price (US\$/Unit) and Gross Margin (2019-2024)

Table 110. JK Tiles Machinery Main Business

Table 111. JK Tiles Machinery Latest Developments

Table 112. Conveyortech Engineers Basic Information, Refractory Brick Hydraulic

Presses Manufacturing Base, Sales Area and Its Competitors

Table 113. Conveyortech Engineers Refractory Brick Hydraulic Presses Product

Portfolios and Specifications

Table 114. Conveyortech Engineers Refractory Brick Hydraulic Presses Sales (K Units),

Revenue (\$ Million), Price (US\$/Unit) and Gross Margin (2019-2024)

Table 115. Conveyortech Engineers Main Business

Table 116. Conveyortech Engineers Latest Developments

Table 117. Jyoti Engineering Works Basic Information, Refractory Brick Hydraulic

Presses Manufacturing Base, Sales Area and Its Competitors

Table 118. Jyoti Engineering Works Refractory Brick Hydraulic Presses Product

Portfolios and Specifications

Table 119. Jyoti Engineering Works Refractory Brick Hydraulic Presses Sales (K Units),

Revenue (\$ Million), Price (US\$/Unit) and Gross Margin (2019-2024)

Table 120. Jyoti Engineering Works Main Business

Table 121. Jyoti Engineering Works Latest Developments

Table 122. Swilco Machine Basic Information, Refractory Brick Hydraulic Presses

Manufacturing Base, Sales Area and Its Competitors

Table 123. Swilco Machine Refractory Brick Hydraulic Presses Product Portfolios and

Specifications

Table 124. Swilco Machine Refractory Brick Hydraulic Presses Sales (K Units),

Revenue (\$ Million), Price (US\$/Unit) and Gross Margin (2019-2024)

Table 125. Swilco Machine Main Business

Table 126. Swilco Machine Latest Developments

Table 127. Jayem Manufacturing Basic Information, Refractory Brick Hydraulic Presses

Manufacturing Base, Sales Area and Its Competitors

Table 128. Jayem Manufacturing Refractory Brick Hydraulic Presses Product Portfolios

and Specifications

Table 129. Jayem Manufacturing Refractory Brick Hydraulic Presses Sales (K Units),

Revenue (\$ Million), Price (US\$/Unit) and Gross Margin (2019-2024)

Table 130. Jayem Manufacturing Main Business

Table 131. Jayem Manufacturing Latest Developments

Table 132. Achieve Hydraulics & Pneumatic Basic Information, Refractory Brick

Hydraulic Presses Manufacturing Base, Sales Area and Its Competitors

Table 133. Achieve Hydraulics & Pneumatic Refractory Brick Hydraulic Presses Product



Portfolios and Specifications

Table 134. Achieve Hydraulics & Pneumatic Refractory Brick Hydraulic Presses Sales (K Units), Revenue (\$ Million), Price (US\$/Unit) and Gross Margin (2019-2024)

Table 135. Achieve Hydraulics & Pneumatic Main Business

Table 136. Achieve Hydraulics & Pneumatic Latest Developments

Table 137. Sri Ayyanar Industries Basic Information, Refractory Brick Hydraulic Presses Manufacturing Base, Sales Area and Its Competitors

Table 138. Sri Ayyanar Industries Refractory Brick Hydraulic Presses Product Portfolios and Specifications

Table 139. Sri Ayyanar Industries Refractory Brick Hydraulic Presses Sales (K Units),

Revenue (\$ Million), Price (US\$/Unit) and Gross Margin (2019-2024)

Table 140. Sri Ayyanar Industries Main Business

Table 141. Sri Ayyanar Industries Latest Developments

Table 142. PMSA Basic Information, Refractory Brick Hydraulic Presses Manufacturing Base, Sales Area and Its Competitors

Table 143. PMSA Refractory Brick Hydraulic Presses Product Portfolios and Specifications

Table 144. PMSA Refractory Brick Hydraulic Presses Sales (K Units), Revenue (\$ Million), Price (US\$/Unit) and Gross Margin (2019-2024)

Table 145. PMSA Main Business

Table 146. PMSA Latest Developments

Table 147. Hardic Machinery Basic Information, Refractory Brick Hydraulic Presses Manufacturing Base, Sales Area and Its Competitors

Table 148. Hardic Machinery Refractory Brick Hydraulic Presses Product Portfolios and Specifications

Table 149. Hardic Machinery Refractory Brick Hydraulic Presses Sales (K Units),

Revenue (\$ Million), Price (US\$/Unit) and Gross Margin (2019-2024)

Table 150. Hardic Machinery Main Business

Table 151. Hardic Machinery Latest Developments

Table 152. The Spartan Machinery Basic Information, Refractory Brick Hydraulic

Presses Manufacturing Base, Sales Area and Its Competitors

Table 153. The Spartan Machinery Refractory Brick Hydraulic Presses Product Portfolios and Specifications

Table 154. The Spartan Machinery Refractory Brick Hydraulic Presses Sales (K Units),

Revenue (\$ Million), Price (US\$/Unit) and Gross Margin (2019-2024)

Table 155. The Spartan Machinery Main Business

Table 156. The Spartan Machinery Latest Developments

Table 157. Jiangxi Haiyuan Composites Basic Information, Refractory Brick Hydraulic

Presses Manufacturing Base, Sales Area and Its Competitors



Table 158. Jiangxi Haiyuan Composites Refractory Brick Hydraulic Presses Product Portfolios and Specifications

Table 159. Jiangxi Haiyuan Composites Refractory Brick Hydraulic Presses Sales (K

Units), Revenue (\$ Million), Price (US\$/Unit) and Gross Margin (2019-2024)

Table 160. Jiangxi Haiyuan Composites Main Business

Table 161. Jiangxi Haiyuan Composites Latest Developments

Table 162. Hongfa Heavy Machinery Basic Information, Refractory Brick Hydraulic

Presses Manufacturing Base, Sales Area and Its Competitors

Table 163. Hongfa Heavy Machinery Refractory Brick Hydraulic Presses Product Portfolios and Specifications

Table 164. Hongfa Heavy Machinery Refractory Brick Hydraulic Presses Sales (K

Units), Revenue (\$ Million), Price (US\$/Unit) and Gross Margin (2019-2024)

Table 165. Hongfa Heavy Machinery Main Business

Table 166. Hongfa Heavy Machinery Latest Developments

Table 167. Henglitai Machinery Basic Information, Refractory Brick Hydraulic Presses Manufacturing Base, Sales Area and Its Competitors

Table 168. Henglitai Machinery Refractory Brick Hydraulic Presses Product Portfolios and Specifications

Table 169. Henglitai Machinery Refractory Brick Hydraulic Presses Sales (K Units),

Revenue (\$ Million), Price (US\$/Unit) and Gross Margin (2019-2024)

Table 170. Henglitai Machinery Main Business

Table 171. Henglitai Machinery Latest Developments

Table 172. Quangong Machinery Basic Information, Refractory Brick Hydraulic Presses Manufacturing Base, Sales Area and Its Competitors

Table 173. Quangong Machinery Refractory Brick Hydraulic Presses Product Portfolios and Specifications

Table 174. Quangong Machinery Refractory Brick Hydraulic Presses Sales (K Units),

Revenue (\$ Million), Price (US\$/Unit) and Gross Margin (2019-2024)

Table 175. Quangong Machinery Main Business

Table 176. Quangong Machinery Latest Developments

Table 177. Daswell Basic Information, Refractory Brick Hydraulic Presses

Manufacturing Base, Sales Area and Its Competitors

Table 178. Daswell Refractory Brick Hydraulic Presses Product Portfolios and Specifications

Table 179. Daswell Refractory Brick Hydraulic Presses Sales (K Units), Revenue (\$

Million), Price (US\$/Unit) and Gross Margin (2019-2024)

Table 180. Daswell Main Business

Table 181. Daswell Latest Developments

Table 182. Tiger Machinery Basic Information, Refractory Brick Hydraulic Presses



Manufacturing Base, Sales Area and Its Competitors

Table 183. Tiger Machinery Refractory Brick Hydraulic Presses Product Portfolios and Specifications

Table 184. Tiger Machinery Refractory Brick Hydraulic Presses Sales (K Units),

Revenue (\$ Million), Price (US\$/Unit) and Gross Margin (2019-2024)

Table 185. Tiger Machinery Main Business

Table 186. Tiger Machinery Latest Developments



List Of Figures

LIST OF FIGURES

- Figure 1. Picture of Refractory Brick Hydraulic Presses
- Figure 2. Refractory Brick Hydraulic Presses Report Years Considered
- Figure 3. Research Objectives
- Figure 4. Research Methodology
- Figure 5. Research Process and Data Source
- Figure 6. Global Refractory Brick Hydraulic Presses Sales Growth Rate 2019-2030 (K Units)
- Figure 7. Global Refractory Brick Hydraulic Presses Revenue Growth Rate 2019-2030 (\$ millions)
- Figure 8. Refractory Brick Hydraulic Presses Sales by Geographic Region (2019, 2023 & 2030) & (\$ millions)
- Figure 9. Refractory Brick Hydraulic Presses Sales Market Share by Country/Region (2023)
- Figure 10. Refractory Brick Hydraulic Presses Sales Market Share by Country/Region (2019, 2023 & 2030)
- Figure 11. Product Picture of Automatic
- Figure 12. Product Picture of Manual
- Figure 13. Global Refractory Brick Hydraulic Presses Sales Market Share by Type in 2023
- Figure 14. Global Refractory Brick Hydraulic Presses Revenue Market Share by Type (2019-2024)
- Figure 15. Refractory Brick Hydraulic Presses Consumed in Construction Project
- Figure 16. Global Refractory Brick Hydraulic Presses Market: Construction Project (2019-2024) & (K Units)
- Figure 17. Refractory Brick Hydraulic Presses Consumed in Roadworks
- Figure 18. Global Refractory Brick Hydraulic Presses Market: Roadworks (2019-2024) & (K Units)
- Figure 19. Refractory Brick Hydraulic Presses Consumed in Others
- Figure 20. Global Refractory Brick Hydraulic Presses Market: Others (2019-2024) & (K Units)
- Figure 21. Global Refractory Brick Hydraulic Presses Sale Market Share by Application (2023)
- Figure 22. Global Refractory Brick Hydraulic Presses Revenue Market Share by Application in 2023
- Figure 23. Refractory Brick Hydraulic Presses Sales by Company in 2023 (K Units)



- Figure 24. Global Refractory Brick Hydraulic Presses Sales Market Share by Company in 2023
- Figure 25. Refractory Brick Hydraulic Presses Revenue by Company in 2023 (\$ millions)
- Figure 26. Global Refractory Brick Hydraulic Presses Revenue Market Share by Company in 2023
- Figure 27. Global Refractory Brick Hydraulic Presses Sales Market Share by Geographic Region (2019-2024)
- Figure 28. Global Refractory Brick Hydraulic Presses Revenue Market Share by Geographic Region in 2023
- Figure 29. Americas Refractory Brick Hydraulic Presses Sales 2019-2024 (K Units)
- Figure 30. Americas Refractory Brick Hydraulic Presses Revenue 2019-2024 (\$ millions)
- Figure 31. APAC Refractory Brick Hydraulic Presses Sales 2019-2024 (K Units)
- Figure 32. APAC Refractory Brick Hydraulic Presses Revenue 2019-2024 (\$ millions)
- Figure 33. Europe Refractory Brick Hydraulic Presses Sales 2019-2024 (K Units)
- Figure 34. Europe Refractory Brick Hydraulic Presses Revenue 2019-2024 (\$ millions)
- Figure 35. Middle East & Africa Refractory Brick Hydraulic Presses Sales 2019-2024 (K Units)
- Figure 36. Middle East & Africa Refractory Brick Hydraulic Presses Revenue 2019-2024 (\$ millions)
- Figure 37. Americas Refractory Brick Hydraulic Presses Sales Market Share by Country in 2023
- Figure 38. Americas Refractory Brick Hydraulic Presses Revenue Market Share by Country (2019-2024)
- Figure 39. Americas Refractory Brick Hydraulic Presses Sales Market Share by Type (2019-2024)
- Figure 40. Americas Refractory Brick Hydraulic Presses Sales Market Share by Application (2019-2024)
- Figure 41. United States Refractory Brick Hydraulic Presses Revenue Growth 2019-2024 (\$ millions)
- Figure 42. Canada Refractory Brick Hydraulic Presses Revenue Growth 2019-2024 (\$ millions)
- Figure 43. Mexico Refractory Brick Hydraulic Presses Revenue Growth 2019-2024 (\$ millions)
- Figure 44. Brazil Refractory Brick Hydraulic Presses Revenue Growth 2019-2024 (\$ millions)
- Figure 45. APAC Refractory Brick Hydraulic Presses Sales Market Share by Region in 2023



- Figure 46. APAC Refractory Brick Hydraulic Presses Revenue Market Share by Region (2019-2024)
- Figure 47. APAC Refractory Brick Hydraulic Presses Sales Market Share by Type (2019-2024)
- Figure 48. APAC Refractory Brick Hydraulic Presses Sales Market Share by Application (2019-2024)
- Figure 49. China Refractory Brick Hydraulic Presses Revenue Growth 2019-2024 (\$ millions)
- Figure 50. Japan Refractory Brick Hydraulic Presses Revenue Growth 2019-2024 (\$ millions)
- Figure 51. South Korea Refractory Brick Hydraulic Presses Revenue Growth 2019-2024 (\$ millions)
- Figure 52. Southeast Asia Refractory Brick Hydraulic Presses Revenue Growth 2019-2024 (\$ millions)
- Figure 53. India Refractory Brick Hydraulic Presses Revenue Growth 2019-2024 (\$ millions)
- Figure 54. Australia Refractory Brick Hydraulic Presses Revenue Growth 2019-2024 (\$ millions)
- Figure 55. China Taiwan Refractory Brick Hydraulic Presses Revenue Growth 2019-2024 (\$ millions)
- Figure 56. Europe Refractory Brick Hydraulic Presses Sales Market Share by Country in 2023
- Figure 57. Europe Refractory Brick Hydraulic Presses Revenue Market Share by Country (2019-2024)
- Figure 58. Europe Refractory Brick Hydraulic Presses Sales Market Share by Type (2019-2024)
- Figure 59. Europe Refractory Brick Hydraulic Presses Sales Market Share by Application (2019-2024)
- Figure 60. Germany Refractory Brick Hydraulic Presses Revenue Growth 2019-2024 (\$ millions)
- Figure 61. France Refractory Brick Hydraulic Presses Revenue Growth 2019-2024 (\$ millions)
- Figure 62. UK Refractory Brick Hydraulic Presses Revenue Growth 2019-2024 (\$ millions)
- Figure 63. Italy Refractory Brick Hydraulic Presses Revenue Growth 2019-2024 (\$ millions)
- Figure 64. Russia Refractory Brick Hydraulic Presses Revenue Growth 2019-2024 (\$ millions)
- Figure 65. Middle East & Africa Refractory Brick Hydraulic Presses Sales Market Share



by Country (2019-2024)

Figure 66. Middle East & Africa Refractory Brick Hydraulic Presses Sales Market Share by Type (2019-2024)

Figure 67. Middle East & Africa Refractory Brick Hydraulic Presses Sales Market Share by Application (2019-2024)

Figure 68. Egypt Refractory Brick Hydraulic Presses Revenue Growth 2019-2024 (\$ millions)

Figure 69. South Africa Refractory Brick Hydraulic Presses Revenue Growth 2019-2024 (\$ millions)

Figure 70. Israel Refractory Brick Hydraulic Presses Revenue Growth 2019-2024 (\$ millions)

Figure 71. Turkey Refractory Brick Hydraulic Presses Revenue Growth 2019-2024 (\$ millions)

Figure 72. GCC Countries Refractory Brick Hydraulic Presses Revenue Growth 2019-2024 (\$ millions)

Figure 73. Manufacturing Cost Structure Analysis of Refractory Brick Hydraulic Presses in 2023

Figure 74. Manufacturing Process Analysis of Refractory Brick Hydraulic Presses

Figure 75. Industry Chain Structure of Refractory Brick Hydraulic Presses

Figure 76. Channels of Distribution

Figure 77. Global Refractory Brick Hydraulic Presses Sales Market Forecast by Region (2025-2030)

Figure 78. Global Refractory Brick Hydraulic Presses Revenue Market Share Forecast by Region (2025-2030)

Figure 79. Global Refractory Brick Hydraulic Presses Sales Market Share Forecast by Type (2025-2030)

Figure 80. Global Refractory Brick Hydraulic Presses Revenue Market Share Forecast by Type (2025-2030)

Figure 81. Global Refractory Brick Hydraulic Presses Sales Market Share Forecast by Application (2025-2030)

Figure 82. Global Refractory Brick Hydraulic Presses Revenue Market Share Forecast by Application (2025-2030)



I would like to order

Product name: Global Refractory Brick Hydraulic Presses Market Growth 2024-2030

Product link: https://marketpublishers.com/r/G3951805E9C4EN.html

Price: US\$ 3,660.00 (Single User License / Electronic Delivery)

If you want to order Corporate License or Hard Copy, please, contact our Customer

Service:

info@marketpublishers.com

Payment

First name: Last name:

To pay by Credit Card (Visa, MasterCard, American Express, PayPal), please, click button on product page https://marketpublishers.com/r/G3951805E9C4EN.html

To pay by Wire Transfer, please, fill in your contact details in the form below:

Email:	
Company:	
Address:	
City:	
Zip code:	
Country:	
Tel:	
Fax:	
Your message:	
	**All fields are required
	Custumer signature

Please, note that by ordering from marketpublishers.com you are agreeing to our Terms & Conditions at https://marketpublishers.com/docs/terms.html

To place an order via fax simply print this form, fill in the information below and fax the completed form to +44 20 7900 3970