

# Global Redemption Amusement Machine Market Growth 2024-2030

https://marketpublishers.com/r/GCFD159E7D5EEN.html

Date: January 2024

Pages: 135

Price: US\$ 3,660.00 (Single User License)

ID: GCFD159E7D5EEN

#### **Abstracts**

The report requires updating with new data and is sent in 48 hours after order is placed.

According to our LPI (LP Information) latest study, the global Redemption Amusement Machine market size was valued at US\$ 751.9 million in 2023. With growing demand in downstream market, the Redemption Amusement Machine is forecast to a readjusted size of US\$ 886.8 million by 2030 with a CAGR of 2.4% during review period.

The research report highlights the growth potential of the global Redemption Amusement Machine market. Redemption Amusement Machine are expected to show stable growth in the future market. However, product differentiation, reducing costs, and supply chain optimization remain crucial for the widespread adoption of Redemption Amusement Machine. Market players need to invest in research and development, forge strategic partnerships, and align their offerings with evolving consumer preferences to capitalize on the immense opportunities presented by the Redemption Amusement Machine market.

Redemption amusement machine is built for redemption games which are typically arcade games of skill that reward the player proportionally to their score in the game.

USA is the largest consumption region of redemption amusement machine in the world in the past few years and it will keep increasing in the next few years.

#### Key Features:

The report on Redemption Amusement Machine market reflects various aspects and provide valuable insights into the industry.



Market Size and Growth: The research report provide an overview of the current size and growth of the Redemption Amusement Machine market. It may include historical data, market segmentation by Type (e.g., Ticket Redemption, Prize Redemption), and regional breakdowns.

Market Drivers and Challenges: The report can identify and analyse the factors driving the growth of the Redemption Amusement Machine market, such as government regulations, environmental concerns, technological advancements, and changing consumer preferences. It can also highlight the challenges faced by the industry, including infrastructure limitations, range anxiety, and high upfront costs.

Competitive Landscape: The research report provides analysis of the competitive landscape within the Redemption Amusement Machine market. It includes profiles of key players, their market share, strategies, and product offerings. The report can also highlight emerging players and their potential impact on the market.

Technological Developments: The research report can delve into the latest technological developments in the Redemption Amusement Machine industry. This include advancements in Redemption Amusement Machine technology, Redemption Amusement Machine new entrants, Redemption Amusement Machine new investment, and other innovations that are shaping the future of Redemption Amusement Machine.

Downstream Procumbent Preference: The report can shed light on customer procumbent behaviour and adoption trends in the Redemption Amusement Machine market. It includes factors influencing customer ' purchasing decisions, preferences for Redemption Amusement Machine product.

Government Policies and Incentives: The research report analyse the impact of government policies and incentives on the Redemption Amusement Machine market. This may include an assessment of regulatory frameworks, subsidies, tax incentives, and other measures aimed at promoting Redemption Amusement Machine market. The report also evaluates the effectiveness of these policies in driving market growth.

Environmental Impact and Sustainability: The research report assess the environmental impact and sustainability aspects of the Redemption Amusement Machine market.

Market Forecasts and Future Outlook: Based on the analysis conducted, the research report provide market forecasts and outlook for the Redemption Amusement Machine

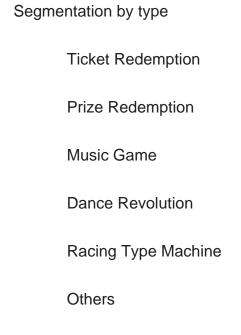


industry. This includes projections of market size, growth rates, regional trends, and predictions on technological advancements and policy developments.

Recommendations and Opportunities: The report conclude with recommendations for industry stakeholders, policymakers, and investors. It highlights potential opportunities for market players to capitalize on emerging trends, overcome challenges, and contribute to the growth and development of the Redemption Amusement Machine market.

#### Market Segmentation:

Redemption Amusement Machine market is split by Type and by Application. For the period 2019-2030, the growth among segments provides accurate calculations and forecasts for consumption value by Type, and by Application in terms of volume and value.



Segmentation by application

Amusement Parks

Game Centers

Bars

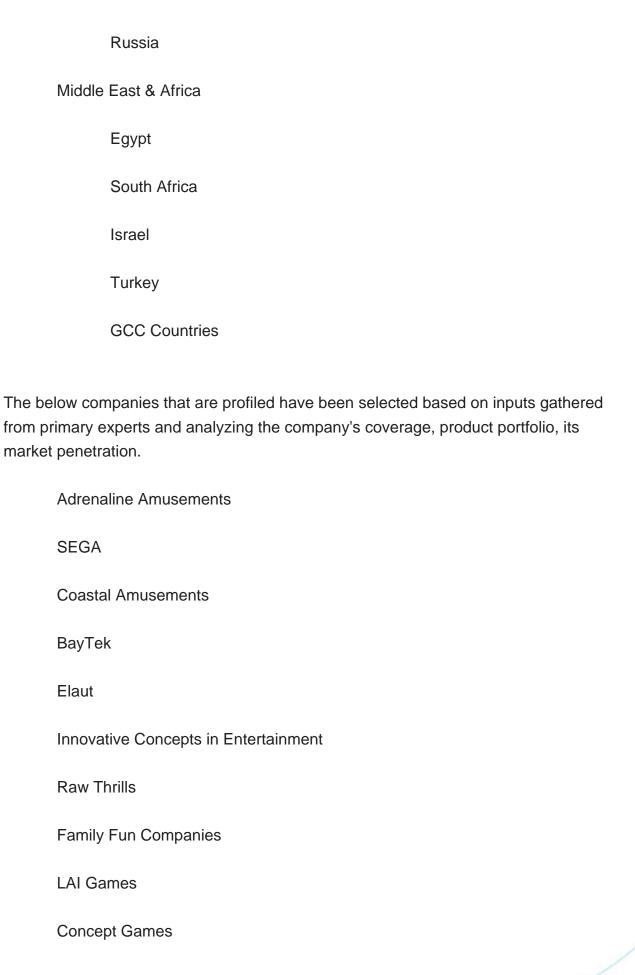


#### Others

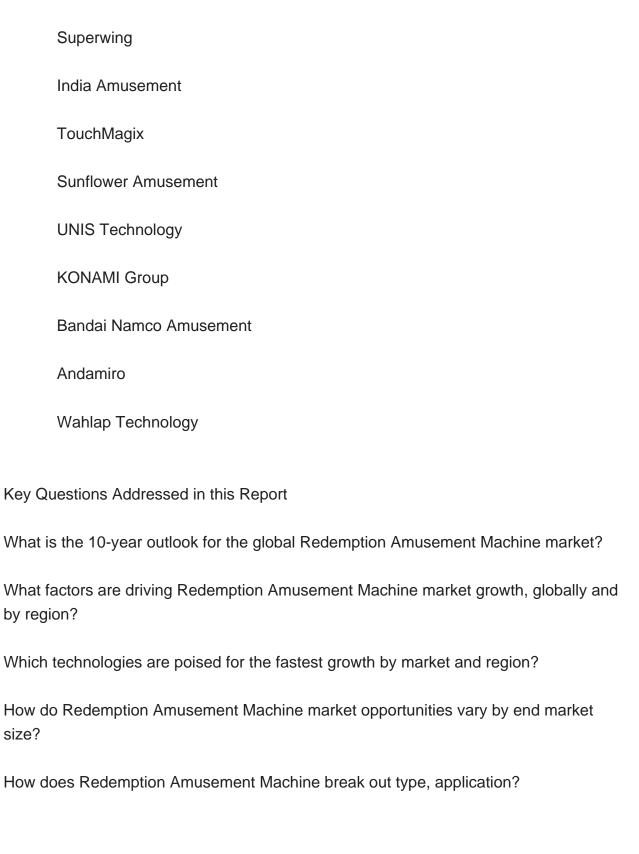
This report also splits the market by region:	This report	also	splits th	ne market	t by region:
---	-------------	------	-----------	-----------	--------------

nis report also splits the market by region:				
Americas				
	United States			
	Canada			
	Mexico			
	Brazil			
APAC				
	China			
	Japan			
	Korea			
	Southeast Asia			
	India			
	Australia			
Europe				
	Germany			
	France			
	UK			
	Italy			











#### **Contents**

#### 1 SCOPE OF THE REPORT

- 1.1 Market Introduction
- 1.2 Years Considered
- 1.3 Research Objectives
- 1.4 Market Research Methodology
- 1.5 Research Process and Data Source
- 1.6 Economic Indicators
- 1.7 Currency Considered
- 1.8 Market Estimation Caveats

#### **2 EXECUTIVE SUMMARY**

- 2.1 World Market Overview
  - 2.1.1 Global Redemption Amusement Machine Annual Sales 2019-2030
- 2.1.2 World Current & Future Analysis for Redemption Amusement Machine by Geographic Region, 2019, 2023 & 2030
- 2.1.3 World Current & Future Analysis for Redemption Amusement Machine by Country/Region, 2019, 2023 & 2030
- 2.2 Redemption Amusement Machine Segment by Type
  - 2.2.1 Ticket Redemption
  - 2.2.2 Prize Redemption
  - 2.2.3 Music Game
  - 2.2.4 Dance Revolution
  - 2.2.5 Racing Type Machine
  - 2.2.6 Others
- 2.3 Redemption Amusement Machine Sales by Type
- 2.3.1 Global Redemption Amusement Machine Sales Market Share by Type (2019-2024)
- 2.3.2 Global Redemption Amusement Machine Revenue and Market Share by Type (2019-2024)
- 2.3.3 Global Redemption Amusement Machine Sale Price by Type (2019-2024)
- 2.4 Redemption Amusement Machine Segment by Application
  - 2.4.1 Amusement Parks
  - 2.4.2 Game Centers
  - 2.4.3 Bars
  - 2.4.4 Others



- 2.5 Redemption Amusement Machine Sales by Application
- 2.5.1 Global Redemption Amusement Machine Sale Market Share by Application (2019-2024)
- 2.5.2 Global Redemption Amusement Machine Revenue and Market Share by Application (2019-2024)
  - 2.5.3 Global Redemption Amusement Machine Sale Price by Application (2019-2024)

#### **3 GLOBAL REDEMPTION AMUSEMENT MACHINE BY COMPANY**

- 3.1 Global Redemption Amusement Machine Breakdown Data by Company
- 3.1.1 Global Redemption Amusement Machine Annual Sales by Company (2019-2024)
- 3.1.2 Global Redemption Amusement Machine Sales Market Share by Company (2019-2024)
- 3.2 Global Redemption Amusement Machine Annual Revenue by Company (2019-2024)
  - 3.2.1 Global Redemption Amusement Machine Revenue by Company (2019-2024)
- 3.2.2 Global Redemption Amusement Machine Revenue Market Share by Company (2019-2024)
- 3.3 Global Redemption Amusement Machine Sale Price by Company
- 3.4 Key Manufacturers Redemption Amusement Machine Producing Area Distribution, Sales Area, Product Type
- 3.4.1 Key Manufacturers Redemption Amusement Machine Product Location Distribution
- 3.4.2 Players Redemption Amusement Machine Products Offered
- 3.5 Market Concentration Rate Analysis
  - 3.5.1 Competition Landscape Analysis
  - 3.5.2 Concentration Ratio (CR3, CR5 and CR10) & (2019-2024)
- 3.6 New Products and Potential Entrants
- 3.7 Mergers & Acquisitions, Expansion

## 4 WORLD HISTORIC REVIEW FOR REDEMPTION AMUSEMENT MACHINE BY GEOGRAPHIC REGION

- 4.1 World Historic Redemption Amusement Machine Market Size by Geographic Region (2019-2024)
- 4.1.1 Global Redemption Amusement Machine Annual Sales by Geographic Region (2019-2024)
- 4.1.2 Global Redemption Amusement Machine Annual Revenue by Geographic



#### Region (2019-2024)

- 4.2 World Historic Redemption Amusement Machine Market Size by Country/Region (2019-2024)
- 4.2.1 Global Redemption Amusement Machine Annual Sales by Country/Region (2019-2024)
- 4.2.2 Global Redemption Amusement Machine Annual Revenue by Country/Region (2019-2024)
- 4.3 Americas Redemption Amusement Machine Sales Growth
- 4.4 APAC Redemption Amusement Machine Sales Growth
- 4.5 Europe Redemption Amusement Machine Sales Growth
- 4.6 Middle East & Africa Redemption Amusement Machine Sales Growth

#### **5 AMERICAS**

- 5.1 Americas Redemption Amusement Machine Sales by Country
- 5.1.1 Americas Redemption Amusement Machine Sales by Country (2019-2024)
- 5.1.2 Americas Redemption Amusement Machine Revenue by Country (2019-2024)
- 5.2 Americas Redemption Amusement Machine Sales by Type
- 5.3 Americas Redemption Amusement Machine Sales by Application
- 5.4 United States
- 5.5 Canada
- 5.6 Mexico
- 5.7 Brazil

#### 6 APAC

- 6.1 APAC Redemption Amusement Machine Sales by Region
  - 6.1.1 APAC Redemption Amusement Machine Sales by Region (2019-2024)
  - 6.1.2 APAC Redemption Amusement Machine Revenue by Region (2019-2024)
- 6.2 APAC Redemption Amusement Machine Sales by Type
- 6.3 APAC Redemption Amusement Machine Sales by Application
- 6.4 China
- 6.5 Japan
- 6.6 South Korea
- 6.7 Southeast Asia
- 6.8 India
- 6.9 Australia
- 6.10 China Taiwan



#### **7 EUROPE**

- 7.1 Europe Redemption Amusement Machine by Country
  - 7.1.1 Europe Redemption Amusement Machine Sales by Country (2019-2024)
  - 7.1.2 Europe Redemption Amusement Machine Revenue by Country (2019-2024)
- 7.2 Europe Redemption Amusement Machine Sales by Type
- 7.3 Europe Redemption Amusement Machine Sales by Application
- 7.4 Germany
- 7.5 France
- 7.6 UK
- 7.7 Italy
- 7.8 Russia

#### **8 MIDDLE EAST & AFRICA**

- 8.1 Middle East & Africa Redemption Amusement Machine by Country
- 8.1.1 Middle East & Africa Redemption Amusement Machine Sales by Country (2019-2024)
- 8.1.2 Middle East & Africa Redemption Amusement Machine Revenue by Country (2019-2024)
- 8.2 Middle East & Africa Redemption Amusement Machine Sales by Type
- 8.3 Middle East & Africa Redemption Amusement Machine Sales by Application
- 8.4 Egypt
- 8.5 South Africa
- 8.6 Israel
- 8.7 Turkey
- 8.8 GCC Countries

#### 9 MARKET DRIVERS, CHALLENGES AND TRENDS

- 9.1 Market Drivers & Growth Opportunities
- 9.2 Market Challenges & Risks
- 9.3 Industry Trends

#### 10 MANUFACTURING COST STRUCTURE ANALYSIS

- 10.1 Raw Material and Suppliers
- 10.2 Manufacturing Cost Structure Analysis of Redemption Amusement Machine
- 10.3 Manufacturing Process Analysis of Redemption Amusement Machine



#### 10.4 Industry Chain Structure of Redemption Amusement Machine

#### 11 MARKETING, DISTRIBUTORS AND CUSTOMER

- 11.1 Sales Channel
  - 11.1.1 Direct Channels
  - 11.1.2 Indirect Channels
- 11.2 Redemption Amusement Machine Distributors
- 11.3 Redemption Amusement Machine Customer

# 12 WORLD FORECAST REVIEW FOR REDEMPTION AMUSEMENT MACHINE BY GEOGRAPHIC REGION

- 12.1 Global Redemption Amusement Machine Market Size Forecast by Region
  - 12.1.1 Global Redemption Amusement Machine Forecast by Region (2025-2030)
- 12.1.2 Global Redemption Amusement Machine Annual Revenue Forecast by Region (2025-2030)
- 12.2 Americas Forecast by Country
- 12.3 APAC Forecast by Region
- 12.4 Europe Forecast by Country
- 12.5 Middle East & Africa Forecast by Country
- 12.6 Global Redemption Amusement Machine Forecast by Type
- 12.7 Global Redemption Amusement Machine Forecast by Application

#### 13 KEY PLAYERS ANALYSIS

- 13.1 Adrenaline Amusements
  - 13.1.1 Adrenaline Amusements Company Information
- 13.1.2 Adrenaline Amusements Redemption Amusement Machine Product Portfolios and Specifications
- 13.1.3 Adrenaline Amusements Redemption Amusement Machine Sales, Revenue, Price and Gross Margin (2019-2024)
  - 13.1.4 Adrenaline Amusements Main Business Overview
  - 13.1.5 Adrenaline Amusements Latest Developments
- 13.2 SEGA
  - 13.2.1 SEGA Company Information
  - 13.2.2 SEGA Redemption Amusement Machine Product Portfolios and Specifications
- 13.2.3 SEGA Redemption Amusement Machine Sales, Revenue, Price and Gross Margin (2019-2024)



- 13.2.4 SEGA Main Business Overview
- 13.2.5 SEGA Latest Developments
- 13.3 Coastal Amusements
  - 13.3.1 Coastal Amusements Company Information
- 13.3.2 Coastal Amusements Redemption Amusement Machine Product Portfolios and Specifications
- 13.3.3 Coastal Amusements Redemption Amusement Machine Sales, Revenue, Price and Gross Margin (2019-2024)
  - 13.3.4 Coastal Amusements Main Business Overview
  - 13.3.5 Coastal Amusements Latest Developments
- 13.4 BayTek
  - 13.4.1 BayTek Company Information
  - 13.4.2 BayTek Redemption Amusement Machine Product Portfolios and Specifications
- 13.4.3 BayTek Redemption Amusement Machine Sales, Revenue, Price and Gross Margin (2019-2024)
  - 13.4.4 BayTek Main Business Overview
  - 13.4.5 BayTek Latest Developments
- 13.5 Elaut
  - 13.5.1 Elaut Company Information
  - 13.5.2 Elaut Redemption Amusement Machine Product Portfolios and Specifications
- 13.5.3 Elaut Redemption Amusement Machine Sales, Revenue, Price and Gross Margin (2019-2024)
  - 13.5.4 Elaut Main Business Overview
  - 13.5.5 Elaut Latest Developments
- 13.6 Innovative Concepts in Entertainment
  - 13.6.1 Innovative Concepts in Entertainment Company Information
  - 13.6.2 Innovative Concepts in Entertainment Redemption Amusement Machine
- **Product Portfolios and Specifications**
- 13.6.3 Innovative Concepts in Entertainment Redemption Amusement Machine Sales, Revenue, Price and Gross Margin (2019-2024)
  - 13.6.4 Innovative Concepts in Entertainment Main Business Overview
  - 13.6.5 Innovative Concepts in Entertainment Latest Developments
- 13.7 Raw Thrills
  - 13.7.1 Raw Thrills Company Information
- 13.7.2 Raw Thrills Redemption Amusement Machine Product Portfolios and
- **Specifications**
- 13.7.3 Raw Thrills Redemption Amusement Machine Sales, Revenue, Price and Gross Margin (2019-2024)
  - 13.7.4 Raw Thrills Main Business Overview



- 13.7.5 Raw Thrills Latest Developments
- 13.8 Family Fun Companies
  - 13.8.1 Family Fun Companies Company Information
- 13.8.2 Family Fun Companies Redemption Amusement Machine Product Portfolios and Specifications
- 13.8.3 Family Fun Companies Redemption Amusement Machine Sales, Revenue, Price and Gross Margin (2019-2024)
  - 13.8.4 Family Fun Companies Main Business Overview
- 13.8.5 Family Fun Companies Latest Developments
- 13.9 LAI Games
  - 13.9.1 LAI Games Company Information
- 13.9.2 LAI Games Redemption Amusement Machine Product Portfolios and Specifications
- 13.9.3 LAI Games Redemption Amusement Machine Sales, Revenue, Price and Gross Margin (2019-2024)
  - 13.9.4 LAI Games Main Business Overview
  - 13.9.5 LAI Games Latest Developments
- 13.10 Concept Games
  - 13.10.1 Concept Games Company Information
- 13.10.2 Concept Games Redemption Amusement Machine Product Portfolios and Specifications
- 13.10.3 Concept Games Redemption Amusement Machine Sales, Revenue, Price and Gross Margin (2019-2024)
  - 13.10.4 Concept Games Main Business Overview
  - 13.10.5 Concept Games Latest Developments
- 13.11 Superwing
  - 13.11.1 Superwing Company Information
- 13.11.2 Superwing Redemption Amusement Machine Product Portfolios and Specifications
- 13.11.3 Superwing Redemption Amusement Machine Sales, Revenue, Price and Gross Margin (2019-2024)
  - 13.11.4 Superwing Main Business Overview
  - 13.11.5 Superwing Latest Developments
- 13.12 India Amusement
  - 13.12.1 India Amusement Company Information
- 13.12.2 India Amusement Redemption Amusement Machine Product Portfolios and Specifications
- 13.12.3 India Amusement Redemption Amusement Machine Sales, Revenue, Price and Gross Margin (2019-2024)



- 13.12.4 India Amusement Main Business Overview
- 13.12.5 India Amusement Latest Developments
- 13.13 TouchMagix
- 13.13.1 TouchMagix Company Information
- 13.13.2 TouchMagix Redemption Amusement Machine Product Portfolios and Specifications
- 13.13.3 TouchMagix Redemption Amusement Machine Sales, Revenue, Price and Gross Margin (2019-2024)
  - 13.13.4 TouchMagix Main Business Overview
  - 13.13.5 TouchMagix Latest Developments
- 13.14 Sunflower Amusement
  - 13.14.1 Sunflower Amusement Company Information
- 13.14.2 Sunflower Amusement Redemption Amusement Machine Product Portfolios and Specifications
- 13.14.3 Sunflower Amusement Redemption Amusement Machine Sales, Revenue, Price and Gross Margin (2019-2024)
  - 13.14.4 Sunflower Amusement Main Business Overview
  - 13.14.5 Sunflower Amusement Latest Developments
- 13.15 UNIS Technology
  - 13.15.1 UNIS Technology Company Information
- 13.15.2 UNIS Technology Redemption Amusement Machine Product Portfolios and Specifications
- 13.15.3 UNIS Technology Redemption Amusement Machine Sales, Revenue, Price and Gross Margin (2019-2024)
  - 13.15.4 UNIS Technology Main Business Overview
  - 13.15.5 UNIS Technology Latest Developments
- 13.16 KONAMI Group
  - 13.16.1 KONAMI Group Company Information
- 13.16.2 KONAMI Group Redemption Amusement Machine Product Portfolios and Specifications
- 13.16.3 KONAMI Group Redemption Amusement Machine Sales, Revenue, Price and Gross Margin (2019-2024)
  - 13.16.4 KONAMI Group Main Business Overview
  - 13.16.5 KONAMI Group Latest Developments
- 13.17 Bandai Namco Amusement
  - 13.17.1 Bandai Namco Amusement Company Information
- 13.17.2 Bandai Namco Amusement Redemption Amusement Machine Product Portfolios and Specifications
  - 13.17.3 Bandai Namco Amusement Redemption Amusement Machine Sales,



Revenue, Price and Gross Margin (2019-2024)

- 13.17.4 Bandai Namco Amusement Main Business Overview
- 13.17.5 Bandai Namco Amusement Latest Developments
- 13.18 Andamiro
- 13.18.1 Andamiro Company Information
- 13.18.2 Andamiro Redemption Amusement Machine Product Portfolios and Specifications
- 13.18.3 Andamiro Redemption Amusement Machine Sales, Revenue, Price and Gross Margin (2019-2024)
  - 13.18.4 Andamiro Main Business Overview
  - 13.18.5 Andamiro Latest Developments
- 13.19 Wahlap Technology
  - 13.19.1 Wahlap Technology Company Information
- 13.19.2 Wahlap Technology Redemption Amusement Machine Product Portfolios and Specifications
- 13.19.3 Wahlap Technology Redemption Amusement Machine Sales, Revenue, Price and Gross Margin (2019-2024)
  - 13.19.4 Wahlap Technology Main Business Overview
  - 13.19.5 Wahlap Technology Latest Developments

#### 14 RESEARCH FINDINGS AND CONCLUSION



#### **List Of Tables**

#### LIST OF TABLES

- Table 1. Redemption Amusement Machine Annual Sales CAGR by Geographic Region (2019, 2023 & 2030) & (\$ millions)
- Table 2. Redemption Amusement Machine Annual Sales CAGR by Country/Region (2019, 2023 & 2030) & (\$ millions)
- Table 3. Major Players of Ticket Redemption
- Table 4. Major Players of Prize Redemption
- Table 5. Major Players of Music Game
- Table 6. Major Players of Dance Revolution
- Table 7. Major Players of Racing Type Machine
- Table 8. Major Players of Others
- Table 9. Global Redemption Amusement Machine Sales by Type (2019-2024) & (K Units)
- Table 10. Global Redemption Amusement Machine Sales Market Share by Type (2019-2024)
- Table 11. Global Redemption Amusement Machine Revenue by Type (2019-2024) & (\$ million)
- Table 12. Global Redemption Amusement Machine Revenue Market Share by Type (2019-2024)
- Table 13. Global Redemption Amusement Machine Sale Price by Type (2019-2024) & (USD/Unit)
- Table 14. Global Redemption Amusement Machine Sales by Application (2019-2024) & (K Units)
- Table 15. Global Redemption Amusement Machine Sales Market Share by Application (2019-2024)
- Table 16. Global Redemption Amusement Machine Revenue by Application (2019-2024)
- Table 17. Global Redemption Amusement Machine Revenue Market Share by Application (2019-2024)
- Table 18. Global Redemption Amusement Machine Sale Price by Application (2019-2024) & (USD/Unit)
- Table 19. Global Redemption Amusement Machine Sales by Company (2019-2024) & (K Units)
- Table 20. Global Redemption Amusement Machine Sales Market Share by Company (2019-2024)
- Table 21. Global Redemption Amusement Machine Revenue by Company (2019-2024)



(\$ Millions)

Table 22. Global Redemption Amusement Machine Revenue Market Share by Company (2019-2024)

Table 23. Global Redemption Amusement Machine Sale Price by Company (2019-2024) & (USD/Unit)

Table 24. Key Manufacturers Redemption Amusement Machine Producing Area Distribution and Sales Area

Table 25. Players Redemption Amusement Machine Products Offered

Table 26. Redemption Amusement Machine Concentration Ratio (CR3, CR5 and CR10) & (2019-2024)

Table 27. New Products and Potential Entrants

Table 28. Mergers & Acquisitions, Expansion

Table 29. Global Redemption Amusement Machine Sales by Geographic Region (2019-2024) & (K Units)

Table 30. Global Redemption Amusement Machine Sales Market Share Geographic Region (2019-2024)

Table 31. Global Redemption Amusement Machine Revenue by Geographic Region (2019-2024) & (\$ millions)

Table 32. Global Redemption Amusement Machine Revenue Market Share by Geographic Region (2019-2024)

Table 33. Global Redemption Amusement Machine Sales by Country/Region (2019-2024) & (K Units)

Table 34. Global Redemption Amusement Machine Sales Market Share by Country/Region (2019-2024)

Table 35. Global Redemption Amusement Machine Revenue by Country/Region (2019-2024) & (\$ millions)

Table 36. Global Redemption Amusement Machine Revenue Market Share by Country/Region (2019-2024)

Table 37. Americas Redemption Amusement Machine Sales by Country (2019-2024) & (K Units)

Table 38. Americas Redemption Amusement Machine Sales Market Share by Country (2019-2024)

Table 39. Americas Redemption Amusement Machine Revenue by Country (2019-2024) & (\$ Millions)

Table 40. Americas Redemption Amusement Machine Revenue Market Share by Country (2019-2024)

Table 41. Americas Redemption Amusement Machine Sales by Type (2019-2024) & (K Units)

Table 42. Americas Redemption Amusement Machine Sales by Application (2019-2024)



& (K Units)

Table 43. APAC Redemption Amusement Machine Sales by Region (2019-2024) & (K Units)

Table 44. APAC Redemption Amusement Machine Sales Market Share by Region (2019-2024)

Table 45. APAC Redemption Amusement Machine Revenue by Region (2019-2024) & (\$ Millions)

Table 46. APAC Redemption Amusement Machine Revenue Market Share by Region (2019-2024)

Table 47. APAC Redemption Amusement Machine Sales by Type (2019-2024) & (K Units)

Table 48. APAC Redemption Amusement Machine Sales by Application (2019-2024) & (K Units)

Table 49. Europe Redemption Amusement Machine Sales by Country (2019-2024) & (K Units)

Table 50. Europe Redemption Amusement Machine Sales Market Share by Country (2019-2024)

Table 51. Europe Redemption Amusement Machine Revenue by Country (2019-2024) & (\$ Millions)

Table 52. Europe Redemption Amusement Machine Revenue Market Share by Country (2019-2024)

Table 53. Europe Redemption Amusement Machine Sales by Type (2019-2024) & (K Units)

Table 54. Europe Redemption Amusement Machine Sales by Application (2019-2024) & (K Units)

Table 55. Middle East & Africa Redemption Amusement Machine Sales by Country (2019-2024) & (K Units)

Table 56. Middle East & Africa Redemption Amusement Machine Sales Market Share by Country (2019-2024)

Table 57. Middle East & Africa Redemption Amusement Machine Revenue by Country (2019-2024) & (\$ Millions)

Table 58. Middle East & Africa Redemption Amusement Machine Revenue Market Share by Country (2019-2024)

Table 59. Middle East & Africa Redemption Amusement Machine Sales by Type (2019-2024) & (K Units)

Table 60. Middle East & Africa Redemption Amusement Machine Sales by Application (2019-2024) & (K Units)

Table 61. Key Market Drivers & Growth Opportunities of Redemption Amusement Machine



- Table 62. Key Market Challenges & Risks of Redemption Amusement Machine
- Table 63. Key Industry Trends of Redemption Amusement Machine
- Table 64. Redemption Amusement Machine Raw Material
- Table 65. Key Suppliers of Raw Materials
- Table 66. Redemption Amusement Machine Distributors List
- Table 67. Redemption Amusement Machine Customer List
- Table 68. Global Redemption Amusement Machine Sales Forecast by Region (2025-2030) & (K Units)
- Table 69. Global Redemption Amusement Machine Revenue Forecast by Region (2025-2030) & (\$ millions)
- Table 70. Americas Redemption Amusement Machine Sales Forecast by Country (2025-2030) & (K Units)
- Table 71. Americas Redemption Amusement Machine Revenue Forecast by Country (2025-2030) & (\$ millions)
- Table 72. APAC Redemption Amusement Machine Sales Forecast by Region (2025-2030) & (K Units)
- Table 73. APAC Redemption Amusement Machine Revenue Forecast by Region (2025-2030) & (\$ millions)
- Table 74. Europe Redemption Amusement Machine Sales Forecast by Country (2025-2030) & (K Units)
- Table 75. Europe Redemption Amusement Machine Revenue Forecast by Country (2025-2030) & (\$ millions)
- Table 76. Middle East & Africa Redemption Amusement Machine Sales Forecast by Country (2025-2030) & (K Units)
- Table 77. Middle East & Africa Redemption Amusement Machine Revenue Forecast by Country (2025-2030) & (\$ millions)
- Table 78. Global Redemption Amusement Machine Sales Forecast by Type (2025-2030) & (K Units)
- Table 79. Global Redemption Amusement Machine Revenue Forecast by Type (2025-2030) & (\$ Millions)
- Table 80. Global Redemption Amusement Machine Sales Forecast by Application (2025-2030) & (K Units)
- Table 81. Global Redemption Amusement Machine Revenue Forecast by Application (2025-2030) & (\$ Millions)
- Table 82. Adrenaline Amusements Basic Information, Redemption Amusement Machine Manufacturing Base, Sales Area and Its Competitors
- Table 83. Adrenaline Amusements Redemption Amusement Machine Product Portfolios and Specifications
- Table 84. Adrenaline Amusements Redemption Amusement Machine Sales (K Units),



Revenue (\$ Million), Price (USD/Unit) and Gross Margin (2019-2024)

Table 85. Adrenaline Amusements Main Business

Table 86. Adrenaline Amusements Latest Developments

Table 87. SEGA Basic Information, Redemption Amusement Machine Manufacturing

Base, Sales Area and Its Competitors

Table 88. SEGA Redemption Amusement Machine Product Portfolios and **Specifications** 

Table 89. SEGA Redemption Amusement Machine Sales (K Units), Revenue (\$ Million),

Price (USD/Unit) and Gross Margin (2019-2024)

Table 90. SEGA Main Business

Table 91. SEGA Latest Developments

Table 92. Coastal Amusements Basic Information, Redemption Amusement Machine

Manufacturing Base, Sales Area and Its Competitors

Table 93. Coastal Amusements Redemption Amusement Machine Product Portfolios and Specifications

Table 94. Coastal Amusements Redemption Amusement Machine Sales (K Units),

Revenue (\$ Million), Price (USD/Unit) and Gross Margin (2019-2024)

Table 95. Coastal Amusements Main Business

Table 96. Coastal Amusements Latest Developments

Table 97. BayTek Basic Information, Redemption Amusement Machine Manufacturing

Base, Sales Area and Its Competitors

Table 98. BayTek Redemption Amusement Machine Product Portfolios and Specifications

Table 99. BayTek Redemption Amusement Machine Sales (K Units), Revenue (\$

Million), Price (USD/Unit) and Gross Margin (2019-2024)

Table 100. BayTek Main Business

Table 101. BayTek Latest Developments

Table 102. Elaut Basic Information, Redemption Amusement Machine Manufacturing

Base, Sales Area and Its Competitors

Table 103. Elaut Redemption Amusement Machine Product Portfolios and

**Specifications** 

Table 104. Elaut Redemption Amusement Machine Sales (K Units), Revenue (\$

Million), Price (USD/Unit) and Gross Margin (2019-2024)

Table 105. Elaut Main Business

Table 106. Elaut Latest Developments

Table 107. Innovative Concepts in Entertainment Basic Information, Redemption

Amusement Machine Manufacturing Base, Sales Area and Its Competitors

Table 108. Innovative Concepts in Entertainment Redemption Amusement Machine

Product Portfolios and Specifications



Table 109. Innovative Concepts in Entertainment Redemption Amusement Machine

Sales (K Units), Revenue (\$ Million), Price (USD/Unit) and Gross Margin (2019-2024)

Table 110. Innovative Concepts in Entertainment Main Business

Table 111. Innovative Concepts in Entertainment Latest Developments

Table 112. Raw Thrills Basic Information, Redemption Amusement Machine

Manufacturing Base, Sales Area and Its Competitors

Table 113. Raw Thrills Redemption Amusement Machine Product Portfolios and Specifications

Table 114. Raw Thrills Redemption Amusement Machine Sales (K Units), Revenue (\$ Million), Price (USD/Unit) and Gross Margin (2019-2024)

Table 115. Raw Thrills Main Business

Table 116. Raw Thrills Latest Developments

Table 117. Family Fun Companies Basic Information, Redemption Amusement Machine Manufacturing Base, Sales Area and Its Competitors

Table 118. Family Fun Companies Redemption Amusement Machine Product Portfolios and Specifications

Table 119. Family Fun Companies Redemption Amusement Machine Sales (K Units),

Revenue (\$ Million), Price (USD/Unit) and Gross Margin (2019-2024)

Table 120. Family Fun Companies Main Business

Table 121. Family Fun Companies Latest Developments

Table 122. LAI Games Basic Information, Redemption Amusement Machine

Manufacturing Base, Sales Area and Its Competitors

Table 123. LAI Games Redemption Amusement Machine Product Portfolios and Specifications

Table 124. LAI Games Redemption Amusement Machine Sales (K Units), Revenue (\$ Million), Price (USD/Unit) and Gross Margin (2019-2024)

Table 125. LAI Games Main Business

Table 126. LAI Games Latest Developments

Table 127. Concept Games Basic Information, Redemption Amusement Machine Manufacturing Base, Sales Area and Its Competitors

Table 128. Concept Games Redemption Amusement Machine Product Portfolios and Specifications

Table 129. Concept Games Redemption Amusement Machine Sales (K Units),

Revenue (\$ Million), Price (USD/Unit) and Gross Margin (2019-2024)

Table 130. Concept Games Main Business

Table 131. Concept Games Latest Developments

Table 132. Superwing Basic Information, Redemption Amusement Machine

Manufacturing Base, Sales Area and Its Competitors

Table 133. Superwing Redemption Amusement Machine Product Portfolios and



#### Specifications

Table 134. Superwing Redemption Amusement Machine Sales (K Units), Revenue (\$ Million), Price (USD/Unit) and Gross Margin (2019-2024)

Table 135. Superwing Main Business

Table 136. Superwing Latest Developments

Table 137. India Amusement Basic Information, Redemption Amusement Machine Manufacturing Base, Sales Area and Its Competitors

Table 138. India Amusement Redemption Amusement Machine Product Portfolios and Specifications

Table 139. India Amusement Redemption Amusement Machine Sales (K Units),

Revenue (\$ Million), Price (USD/Unit) and Gross Margin (2019-2024)

Table 140. India Amusement Main Business

Table 141. India Amusement Latest Developments

Table 142. TouchMagix Basic Information, Redemption Amusement Machine

Manufacturing Base, Sales Area and Its Competitors

Table 143. TouchMagix Redemption Amusement Machine Product Portfolios and Specifications

Table 144. TouchMagix Redemption Amusement Machine Sales (K Units), Revenue (\$ Million), Price (USD/Unit) and Gross Margin (2019-2024)

Table 145. TouchMagix Main Business

Table 146. TouchMagix Latest Developments

Table 147. Sunflower Amusement Basic Information, Redemption Amusement Machine Manufacturing Base, Sales Area and Its Competitors

Table 148. Sunflower Amusement Redemption Amusement Machine Product Portfolios and Specifications

Table 149. Sunflower Amusement Redemption Amusement Machine Sales (K Units),

Revenue (\$ Million), Price (USD/Unit) and Gross Margin (2019-2024)

Table 150. Sunflower Amusement Main Business

Table 151. Sunflower Amusement Latest Developments

Table 152. UNIS Technology Basic Information, Redemption Amusement Machine Manufacturing Base, Sales Area and Its Competitors

Table 153. UNIS Technology Redemption Amusement Machine Product Portfolios and Specifications

Table 154. UNIS Technology Redemption Amusement Machine Sales (K Units),

Revenue (\$ Million), Price (USD/Unit) and Gross Margin (2019-2024)

Table 155. UNIS Technology Main Business

Table 156. UNIS Technology Latest Developments

Table 157. KONAMI Group Basic Information, Redemption Amusement Machine Manufacturing Base, Sales Area and Its Competitors



Table 158. KONAMI Group Redemption Amusement Machine Product Portfolios and Specifications

Table 159. KONAMI Group Redemption Amusement Machine Sales (K Units), Revenue (\$ Million), Price (USD/Unit) and Gross Margin (2019-2024)

Table 160. KONAMI Group Main Business

Table 161. KONAMI Group Latest Developments

Table 162. Bandai Namco Amusement Basic Information, Redemption Amusement Machine Manufacturing Base, Sales Area and Its Competitors

Table 163. Bandai Namco Amusement Redemption Amusement Machine Product Portfolios and Specifications

Table 164. Bandai Namco Amusement Redemption Amusement Machine Sales (K

Units), Revenue (\$ Million), Price (USD/Unit) and Gross Margin (2019-2024)

Table 165. Bandai Namco Amusement Main Business

Table 166. Bandai Namco Amusement Latest Developments

Table 167. Andamiro Basic Information, Redemption Amusement Machine

Manufacturing Base, Sales Area and Its Competitors

Table 168. Andamiro Redemption Amusement Machine Product Portfolios and Specifications

Table 169. Andamiro Redemption Amusement Machine Sales (K Units), Revenue (\$ Million), Price (USD/Unit) and Gross Margin (2019-2024)

Table 170. Andamiro Main Business

Table 171. Andamiro Latest Developments

Table 172. Wahlap Technology Basic Information, Redemption Amusement Machine Manufacturing Base, Sales Area and Its Competitors

Table 173. Wahlap Technology Redemption Amusement Machine Product Portfolios and Specifications

Table 174. Wahlap Technology Redemption Amusement Machine Sales (K Units),

Revenue (\$ Million), Price (USD/Unit) and Gross Margin (2019-2024)

Table 175. Wahlap Technology Main Business

Table 176. Wahlap Technology Latest Developments



### **List Of Figures**

#### LIST OF FIGURES

- Figure 1. Picture of Redemption Amusement Machine
- Figure 2. Redemption Amusement Machine Report Years Considered
- Figure 3. Research Objectives
- Figure 4. Research Methodology
- Figure 5. Research Process and Data Source
- Figure 6. Global Redemption Amusement Machine Sales Growth Rate 2019-2030 (K Units)
- Figure 7. Global Redemption Amusement Machine Revenue Growth Rate 2019-2030 (\$ Millions)
- Figure 8. Redemption Amusement Machine Sales by Region (2019, 2023 & 2030) & (\$ Millions)
- Figure 9. Product Picture of Ticket Redemption
- Figure 10. Product Picture of Prize Redemption
- Figure 11. Product Picture of Music Game
- Figure 12. Product Picture of Dance Revolution
- Figure 13. Product Picture of Racing Type Machine
- Figure 14. Product Picture of Others
- Figure 15. Global Redemption Amusement Machine Sales Market Share by Type in 2023
- Figure 16. Global Redemption Amusement Machine Revenue Market Share by Type (2019-2024)
- Figure 17. Redemption Amusement Machine Consumed in Amusement Parks
- Figure 18. Global Redemption Amusement Machine Market: Amusement Parks (2019-2024) & (K Units)
- Figure 19. Redemption Amusement Machine Consumed in Game Centers
- Figure 20. Global Redemption Amusement Machine Market: Game Centers (2019-2024) & (K Units)
- Figure 21. Redemption Amusement Machine Consumed in Bars
- Figure 22. Global Redemption Amusement Machine Market: Bars (2019-2024) & (K Units)
- Figure 23. Redemption Amusement Machine Consumed in Others
- Figure 24. Global Redemption Amusement Machine Market: Others (2019-2024) & (K Units)
- Figure 25. Global Redemption Amusement Machine Sales Market Share by Application (2023)



- Figure 26. Global Redemption Amusement Machine Revenue Market Share by Application in 2023
- Figure 27. Redemption Amusement Machine Sales Market by Company in 2023 (K Units)
- Figure 28. Global Redemption Amusement Machine Sales Market Share by Company in 2023
- Figure 29. Redemption Amusement Machine Revenue Market by Company in 2023 (\$ Million)
- Figure 30. Global Redemption Amusement Machine Revenue Market Share by Company in 2023
- Figure 31. Global Redemption Amusement Machine Sales Market Share by Geographic Region (2019-2024)
- Figure 32. Global Redemption Amusement Machine Revenue Market Share by Geographic Region in 2023
- Figure 33. Americas Redemption Amusement Machine Sales 2019-2024 (K Units)
- Figure 34. Americas Redemption Amusement Machine Revenue 2019-2024 (\$ Millions)
- Figure 35. APAC Redemption Amusement Machine Sales 2019-2024 (K Units)
- Figure 36. APAC Redemption Amusement Machine Revenue 2019-2024 (\$ Millions)
- Figure 37. Europe Redemption Amusement Machine Sales 2019-2024 (K Units)
- Figure 38. Europe Redemption Amusement Machine Revenue 2019-2024 (\$ Millions)
- Figure 39. Middle East & Africa Redemption Amusement Machine Sales 2019-2024 (K Units)
- Figure 40. Middle East & Africa Redemption Amusement Machine Revenue 2019-2024 (\$ Millions)
- Figure 41. Americas Redemption Amusement Machine Sales Market Share by Country in 2023
- Figure 42. Americas Redemption Amusement Machine Revenue Market Share by Country in 2023
- Figure 43. Americas Redemption Amusement Machine Sales Market Share by Type (2019-2024)
- Figure 44. Americas Redemption Amusement Machine Sales Market Share by Application (2019-2024)
- Figure 45. United States Redemption Amusement Machine Revenue Growth 2019-2024 (\$ Millions)
- Figure 46. Canada Redemption Amusement Machine Revenue Growth 2019-2024 (\$ Millions)
- Figure 47. Mexico Redemption Amusement Machine Revenue Growth 2019-2024 (\$ Millions)
- Figure 48. Brazil Redemption Amusement Machine Revenue Growth 2019-2024 (\$



Millions)

Figure 49. APAC Redemption Amusement Machine Sales Market Share by Region in 2023

Figure 50. APAC Redemption Amusement Machine Revenue Market Share by Regions in 2023

Figure 51. APAC Redemption Amusement Machine Sales Market Share by Type (2019-2024)

Figure 52. APAC Redemption Amusement Machine Sales Market Share by Application (2019-2024)

Figure 53. China Redemption Amusement Machine Revenue Growth 2019-2024 (\$ Millions)

Figure 54. Japan Redemption Amusement Machine Revenue Growth 2019-2024 (\$ Millions)

Figure 55. South Korea Redemption Amusement Machine Revenue Growth 2019-2024 (\$ Millions)

Figure 56. Southeast Asia Redemption Amusement Machine Revenue Growth 2019-2024 (\$ Millions)

Figure 57. India Redemption Amusement Machine Revenue Growth 2019-2024 (\$ Millions)

Figure 58. Australia Redemption Amusement Machine Revenue Growth 2019-2024 (\$ Millions)

Figure 59. China Taiwan Redemption Amusement Machine Revenue Growth 2019-2024 (\$ Millions)

Figure 60. Europe Redemption Amusement Machine Sales Market Share by Country in 2023

Figure 61. Europe Redemption Amusement Machine Revenue Market Share by Country in 2023

Figure 62. Europe Redemption Amusement Machine Sales Market Share by Type (2019-2024)

Figure 63. Europe Redemption Amusement Machine Sales Market Share by Application (2019-2024)

Figure 64. Germany Redemption Amusement Machine Revenue Growth 2019-2024 (\$ Millions)

Figure 65. France Redemption Amusement Machine Revenue Growth 2019-2024 (\$ Millions)

Figure 66. UK Redemption Amusement Machine Revenue Growth 2019-2024 (\$ Millions)

Figure 67. Italy Redemption Amusement Machine Revenue Growth 2019-2024 (\$ Millions)



- Figure 68. Russia Redemption Amusement Machine Revenue Growth 2019-2024 (\$ Millions)
- Figure 69. Middle East & Africa Redemption Amusement Machine Sales Market Share by Country in 2023
- Figure 70. Middle East & Africa Redemption Amusement Machine Revenue Market Share by Country in 2023
- Figure 71. Middle East & Africa Redemption Amusement Machine Sales Market Share by Type (2019-2024)
- Figure 72. Middle East & Africa Redemption Amusement Machine Sales Market Share by Application (2019-2024)
- Figure 73. Egypt Redemption Amusement Machine Revenue Growth 2019-2024 (\$ Millions)
- Figure 74. South Africa Redemption Amusement Machine Revenue Growth 2019-2024 (\$ Millions)
- Figure 75. Israel Redemption Amusement Machine Revenue Growth 2019-2024 (\$ Millions)
- Figure 76. Turkey Redemption Amusement Machine Revenue Growth 2019-2024 (\$ Millions)
- Figure 77. GCC Country Redemption Amusement Machine Revenue Growth 2019-2024 (\$ Millions)
- Figure 78. Manufacturing Cost Structure Analysis of Redemption Amusement Machine in 2023
- Figure 79. Manufacturing Process Analysis of Redemption Amusement Machine
- Figure 80. Industry Chain Structure of Redemption Amusement Machine
- Figure 81. Channels of Distribution
- Figure 82. Global Redemption Amusement Machine Sales Market Forecast by Region (2025-2030)
- Figure 83. Global Redemption Amusement Machine Revenue Market Share Forecast by Region (2025-2030)
- Figure 84. Global Redemption Amusement Machine Sales Market Share Forecast by Type (2025-2030)
- Figure 85. Global Redemption Amusement Machine Revenue Market Share Forecast by Type (2025-2030)
- Figure 86. Global Redemption Amusement Machine Sales Market Share Forecast by Application (2025-2030)
- Figure 87. Global Redemption Amusement Machine Revenue Market Share Forecast by Application (2025-2030)



#### I would like to order

Product name: Global Redemption Amusement Machine Market Growth 2024-2030

Product link: https://marketpublishers.com/r/GCFD159E7D5EEN.html

Price: US\$ 3,660.00 (Single User License / Electronic Delivery)

If you want to order Corporate License or Hard Copy, please, contact our Customer

Service:

info@marketpublishers.com

### **Payment**

First name:

To pay by Credit Card (Visa, MasterCard, American Express, PayPal), please, click button on product page <a href="https://marketpublishers.com/r/GCFD159E7D5EEN.html">https://marketpublishers.com/r/GCFD159E7D5EEN.html</a>

To pay by Wire Transfer, please, fill in your contact details in the form below:

Last name:	
Email:	
Company:	
Address:	
City:	
Zip code:	
Country:	
Tel:	
Fax:	
Your message:	
	**All fields are required
	Custumer signature

Please, note that by ordering from marketpublishers.com you are agreeing to our Terms & Conditions at <a href="https://marketpublishers.com/docs/terms.html">https://marketpublishers.com/docs/terms.html</a>

To place an order via fax simply print this form, fill in the information below and fax the completed form to +44 20 7900 3970