

# Global Recycled Packaging Paper Market Growth 2024-2030

https://marketpublishers.com/r/GB6890531230EN.html

Date: July 2024

Pages: 140

Price: US\$ 3,660.00 (Single User License)

ID: GB6890531230EN

#### **Abstracts**

The report requires updating with new data and is sent in 48 hours after order is placed.

Recycled packaging paper is an environmentally friendly packaging material made from recycled fibers, designed to reduce the demand for virgin wood and the consumption of forest resources. It recycles waste paper, old newspapers, cartons and other paper products, and then processes them into new packaging paper through cleaning, beating, bleaching and other processing processes. Recycled packaging paper looks and performs like regular packaging paper, but its manufacturing process requires less energy and water and has lower carbon emissions, helping to reduce negative impacts on the environment. This kind of paper is widely used in various packaging needs, including food packaging, gift packaging, industrial packaging, etc., which can not only protect goods but also promote the company's environmentally friendly image. Due to the cost-effectiveness and environmental benefits of recycled packaging paper, more and more companies and consumers choose to use it to replace traditional packaging materials, promoting sustainable development and the realization of a circular economy. Recycled packaging paper not only helps reduce waste generation, but also effectively reduces greenhouse gas emissions. It is an important part of the modern packaging industry's transformation to green environmental protection.

The global Recycled Packaging Paper market size is projected to grow from US\$ million in 2024 to US\$ million in 2030; it is expected to grow at a CAGR of %from 2024 to 2030.

LP Information, Inc. (LPI) 'newest research report, the "Recycled Packaging Paper Industry Forecast" looks at past sales and reviews total world Recycled Packaging Paper sales in 2023, providing a comprehensive analysis by region and market sector



of projected Recycled Packaging Paper sales for 2024 through 2030. With Recycled Packaging Paper sales broken down by region, market sector and sub-sector, this report provides a detailed analysis in US\$ millions of the world Recycled Packaging Paper industry.

This Insight Report provides a comprehensive analysis of the global Recycled Packaging Paper landscape and highlights key trends related to product segmentation, company formation, revenue, and market share, latest development, and M&A activity. This report also analyzes the strategies of leading global companies with a focus on Recycled Packaging Paper portfolios and capabilities, market entry strategies, market positions, and geographic footprints, to better understand these firms' unique position in an accelerating global Recycled Packaging Paper market.

This Insight Report evaluates the key market trends, drivers, and affecting factors shaping the global outlook for Recycled Packaging Paper and breaks down the forecast by Type, by Application, geography, and market size to highlight emerging pockets of opportunity. With a transparent methodology based on hundreds of bottom-up qualitative and quantitative market inputs, this study forecast offers a highly nuanced view of the current state and future trajectory in the global Recycled Packaging Paper.

United States market for Recycled Packaging Paper is estimated to increase from US\$ million in 2023 to US\$ million by 2030, at a CAGR of % from 2024 through 2030.

China market for Recycled Packaging Paper is estimated to increase from US\$ million in 2023 to US\$ million by 2030, at a CAGR of % from 2024 through 2030.

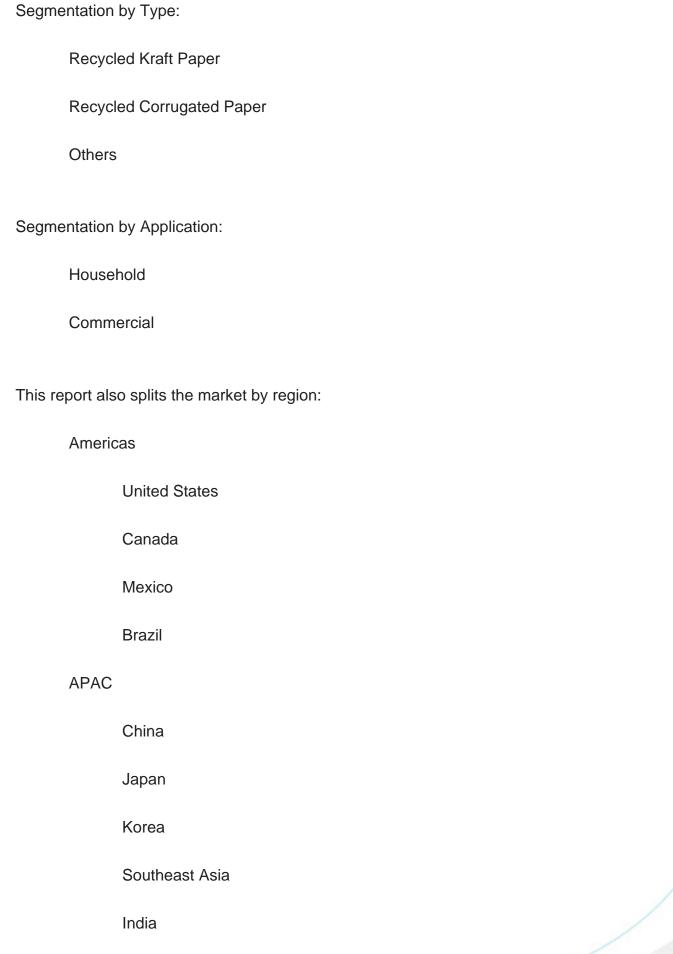
Europe market for Recycled Packaging Paper is estimated to increase from US\$ million in 2023 to US\$ million by 2030, at a CAGR of % from 2024 through 2030.

Global key Recycled Packaging Paper players cover International Paper, Procter & Gamble, WestRock, Oji Holdings, UPM, etc. In terms of revenue, the global two largest companies occupied for a share nearly

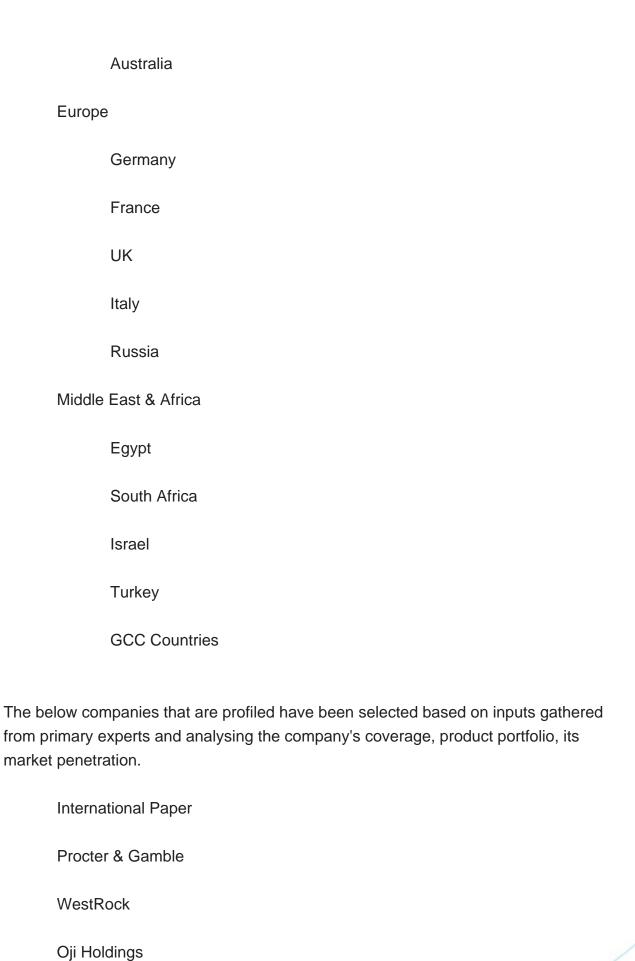
% in 2023.

This report presents a comprehensive overview, market shares, and growth opportunities of Recycled Packaging Paper market by product type, application, key manufacturers and key regions and countries.

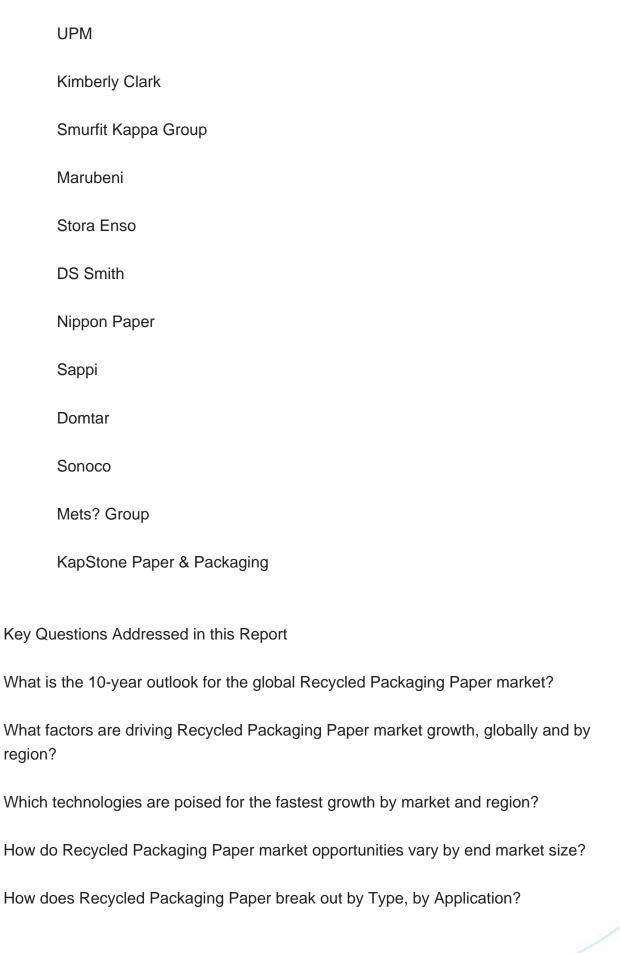














#### **Contents**

#### 1 SCOPE OF THE REPORT

- 1.1 Market Introduction
- 1.2 Years Considered
- 1.3 Research Objectives
- 1.4 Market Research Methodology
- 1.5 Research Process and Data Source
- 1.6 Economic Indicators
- 1.7 Currency Considered
- 1.8 Market Estimation Caveats

#### 2 EXECUTIVE SUMMARY

- 2.1 World Market Overview
  - 2.1.1 Global Recycled Packaging Paper Annual Sales 2019-2030
- 2.1.2 World Current & Future Analysis for Recycled Packaging Paper by Geographic Region, 2019, 2023 & 2030
- 2.1.3 World Current & Future Analysis for Recycled Packaging Paper by Country/Region, 2019, 2023 & 2030
- 2.2 Recycled Packaging Paper Segment by Type
  - 2.2.1 Recycled Kraft Paper
  - 2.2.2 Recycled Corrugated Paper
  - 2.2.3 Others
- 2.3 Recycled Packaging Paper Sales by Type
  - 2.3.1 Global Recycled Packaging Paper Sales Market Share by Type (2019-2024)
- 2.3.2 Global Recycled Packaging Paper Revenue and Market Share by Type (2019-2024)
  - 2.3.3 Global Recycled Packaging Paper Sale Price by Type (2019-2024)
- 2.4 Recycled Packaging Paper Segment by Application
  - 2.4.1 Household
  - 2.4.2 Commercial
- 2.5 Recycled Packaging Paper Sales by Application
- 2.5.1 Global Recycled Packaging Paper Sale Market Share by Application (2019-2024)
- 2.5.2 Global Recycled Packaging Paper Revenue and Market Share by Application (2019-2024)
- 2.5.3 Global Recycled Packaging Paper Sale Price by Application (2019-2024)



#### **3 GLOBAL BY COMPANY**

- 3.1 Global Recycled Packaging Paper Breakdown Data by Company
  - 3.1.1 Global Recycled Packaging Paper Annual Sales by Company (2019-2024)
  - 3.1.2 Global Recycled Packaging Paper Sales Market Share by Company (2019-2024)
- 3.2 Global Recycled Packaging Paper Annual Revenue by Company (2019-2024)
  - 3.2.1 Global Recycled Packaging Paper Revenue by Company (2019-2024)
- 3.2.2 Global Recycled Packaging Paper Revenue Market Share by Company (2019-2024)
- 3.3 Global Recycled Packaging Paper Sale Price by Company
- 3.4 Key Manufacturers Recycled Packaging Paper Producing Area Distribution, Sales Area, Product Type
  - 3.4.1 Key Manufacturers Recycled Packaging Paper Product Location Distribution
  - 3.4.2 Players Recycled Packaging Paper Products Offered
- 3.5 Market Concentration Rate Analysis
  - 3.5.1 Competition Landscape Analysis
  - 3.5.2 Concentration Ratio (CR3, CR5 and CR10) & (2019-2024)
- 3.6 New Products and Potential Entrants
- 3.7 Market M&A Activity & Strategy

# 4 WORLD HISTORIC REVIEW FOR RECYCLED PACKAGING PAPER BY GEOGRAPHIC REGION

- 4.1 World Historic Recycled Packaging Paper Market Size by Geographic Region (2019-2024)
- 4.1.1 Global Recycled Packaging Paper Annual Sales by Geographic Region (2019-2024)
- 4.1.2 Global Recycled Packaging Paper Annual Revenue by Geographic Region (2019-2024)
- 4.2 World Historic Recycled Packaging Paper Market Size by Country/Region (2019-2024)
  - 4.2.1 Global Recycled Packaging Paper Annual Sales by Country/Region (2019-2024)
- 4.2.2 Global Recycled Packaging Paper Annual Revenue by Country/Region (2019-2024)
- 4.3 Americas Recycled Packaging Paper Sales Growth
- 4.4 APAC Recycled Packaging Paper Sales Growth
- 4.5 Europe Recycled Packaging Paper Sales Growth
- 4.6 Middle East & Africa Recycled Packaging Paper Sales Growth



#### **5 AMERICAS**

- 5.1 Americas Recycled Packaging Paper Sales by Country
  - 5.1.1 Americas Recycled Packaging Paper Sales by Country (2019-2024)
  - 5.1.2 Americas Recycled Packaging Paper Revenue by Country (2019-2024)
- 5.2 Americas Recycled Packaging Paper Sales by Type (2019-2024)
- 5.3 Americas Recycled Packaging Paper Sales by Application (2019-2024)
- 5.4 United States
- 5.5 Canada
- 5.6 Mexico
- 5.7 Brazil

#### 6 APAC

- 6.1 APAC Recycled Packaging Paper Sales by Region
  - 6.1.1 APAC Recycled Packaging Paper Sales by Region (2019-2024)
  - 6.1.2 APAC Recycled Packaging Paper Revenue by Region (2019-2024)
- 6.2 APAC Recycled Packaging Paper Sales by Type (2019-2024)
- 6.3 APAC Recycled Packaging Paper Sales by Application (2019-2024)
- 6.4 China
- 6.5 Japan
- 6.6 South Korea
- 6.7 Southeast Asia
- 6.8 India
- 6.9 Australia
- 6.10 China Taiwan

#### **7 EUROPE**

- 7.1 Europe Recycled Packaging Paper by Country
  - 7.1.1 Europe Recycled Packaging Paper Sales by Country (2019-2024)
  - 7.1.2 Europe Recycled Packaging Paper Revenue by Country (2019-2024)
- 7.2 Europe Recycled Packaging Paper Sales by Type (2019-2024)
- 7.3 Europe Recycled Packaging Paper Sales by Application (2019-2024)
- 7.4 Germany
- 7.5 France
- 7.6 UK
- 7.7 Italy



#### 7.8 Russia

#### **8 MIDDLE EAST & AFRICA**

- 8.1 Middle East & Africa Recycled Packaging Paper by Country
  - 8.1.1 Middle East & Africa Recycled Packaging Paper Sales by Country (2019-2024)
- 8.1.2 Middle East & Africa Recycled Packaging Paper Revenue by Country (2019-2024)
- 8.2 Middle East & Africa Recycled Packaging Paper Sales by Type (2019-2024)
- 8.3 Middle East & Africa Recycled Packaging Paper Sales by Application (2019-2024)
- 8.4 Egypt
- 8.5 South Africa
- 8.6 Israel
- 8.7 Turkey
- 8.8 GCC Countries

#### 9 MARKET DRIVERS, CHALLENGES AND TRENDS

- 9.1 Market Drivers & Growth Opportunities
- 9.2 Market Challenges & Risks
- 9.3 Industry Trends

#### 10 MANUFACTURING COST STRUCTURE ANALYSIS

- 10.1 Raw Material and Suppliers
- 10.2 Manufacturing Cost Structure Analysis of Recycled Packaging Paper
- 10.3 Manufacturing Process Analysis of Recycled Packaging Paper
- 10.4 Industry Chain Structure of Recycled Packaging Paper

#### 11 MARKETING, DISTRIBUTORS AND CUSTOMER

- 11.1 Sales Channel
  - 11.1.1 Direct Channels
  - 11.1.2 Indirect Channels
- 11.2 Recycled Packaging Paper Distributors
- 11.3 Recycled Packaging Paper Customer

# 12 WORLD FORECAST REVIEW FOR RECYCLED PACKAGING PAPER BY GEOGRAPHIC REGION



- 12.1 Global Recycled Packaging Paper Market Size Forecast by Region
  - 12.1.1 Global Recycled Packaging Paper Forecast by Region (2025-2030)
- 12.1.2 Global Recycled Packaging Paper Annual Revenue Forecast by Region (2025-2030)
- 12.2 Americas Forecast by Country (2025-2030)
- 12.3 APAC Forecast by Region (2025-2030)
- 12.4 Europe Forecast by Country (2025-2030)
- 12.5 Middle East & Africa Forecast by Country (2025-2030)
- 12.6 Global Recycled Packaging Paper Forecast by Type (2025-2030)
- 12.7 Global Recycled Packaging Paper Forecast by Application (2025-2030)

#### 13 KEY PLAYERS ANALYSIS

- 13.1 International Paper
  - 13.1.1 International Paper Company Information
- 13.1.2 International Paper Recycled Packaging Paper Product Portfolios and Specifications
- 13.1.3 International Paper Recycled Packaging Paper Sales, Revenue, Price and Gross Margin (2019-2024)
  - 13.1.4 International Paper Main Business Overview
  - 13.1.5 International Paper Latest Developments
- 13.2 Procter & Gamble
  - 13.2.1 Procter & Gamble Company Information
- 13.2.2 Procter & Gamble Recycled Packaging Paper Product Portfolios and Specifications
- 13.2.3 Procter & Gamble Recycled Packaging Paper Sales, Revenue, Price and Gross Margin (2019-2024)
  - 13.2.4 Procter & Gamble Main Business Overview
  - 13.2.5 Procter & Gamble Latest Developments
- 13.3 WestRock
  - 13.3.1 WestRock Company Information
  - 13.3.2 WestRock Recycled Packaging Paper Product Portfolios and Specifications
- 13.3.3 WestRock Recycled Packaging Paper Sales, Revenue, Price and Gross Margin (2019-2024)
  - 13.3.4 WestRock Main Business Overview
  - 13.3.5 WestRock Latest Developments
- 13.4 Oji Holdings
- 13.4.1 Oji Holdings Company Information



- 13.4.2 Oji Holdings Recycled Packaging Paper Product Portfolios and Specifications
- 13.4.3 Oji Holdings Recycled Packaging Paper Sales, Revenue, Price and Gross Margin (2019-2024)
  - 13.4.4 Oji Holdings Main Business Overview
  - 13.4.5 Oji Holdings Latest Developments
- 13.5 UPM
- 13.5.1 UPM Company Information
- 13.5.2 UPM Recycled Packaging Paper Product Portfolios and Specifications
- 13.5.3 UPM Recycled Packaging Paper Sales, Revenue, Price and Gross Margin (2019-2024)
  - 13.5.4 UPM Main Business Overview
  - 13.5.5 UPM Latest Developments
- 13.6 Kimberly Clark
  - 13.6.1 Kimberly Clark Company Information
  - 13.6.2 Kimberly Clark Recycled Packaging Paper Product Portfolios and Specifications
- 13.6.3 Kimberly Clark Recycled Packaging Paper Sales, Revenue, Price and Gross Margin (2019-2024)
  - 13.6.4 Kimberly Clark Main Business Overview
  - 13.6.5 Kimberly Clark Latest Developments
- 13.7 Smurfit Kappa Group
  - 13.7.1 Smurfit Kappa Group Company Information
- 13.7.2 Smurfit Kappa Group Recycled Packaging Paper Product Portfolios and Specifications
- 13.7.3 Smurfit Kappa Group Recycled Packaging Paper Sales, Revenue, Price and Gross Margin (2019-2024)
  - 13.7.4 Smurfit Kappa Group Main Business Overview
  - 13.7.5 Smurfit Kappa Group Latest Developments
- 13.8 Marubeni
  - 13.8.1 Marubeni Company Information
  - 13.8.2 Marubeni Recycled Packaging Paper Product Portfolios and Specifications
- 13.8.3 Marubeni Recycled Packaging Paper Sales, Revenue, Price and Gross Margin (2019-2024)
  - 13.8.4 Marubeni Main Business Overview
  - 13.8.5 Marubeni Latest Developments
- 13.9 Stora Enso
  - 13.9.1 Stora Enso Company Information
  - 13.9.2 Stora Enso Recycled Packaging Paper Product Portfolios and Specifications
- 13.9.3 Stora Enso Recycled Packaging Paper Sales, Revenue, Price and Gross Margin (2019-2024)



- 13.9.4 Stora Enso Main Business Overview
- 13.9.5 Stora Enso Latest Developments
- 13.10 DS Smith
  - 13.10.1 DS Smith Company Information
  - 13.10.2 DS Smith Recycled Packaging Paper Product Portfolios and Specifications
- 13.10.3 DS Smith Recycled Packaging Paper Sales, Revenue, Price and Gross Margin (2019-2024)
  - 13.10.4 DS Smith Main Business Overview
  - 13.10.5 DS Smith Latest Developments
- 13.11 Nippon Paper
  - 13.11.1 Nippon Paper Company Information
- 13.11.2 Nippon Paper Recycled Packaging Paper Product Portfolios and Specifications
- 13.11.3 Nippon Paper Recycled Packaging Paper Sales, Revenue, Price and Gross Margin (2019-2024)
  - 13.11.4 Nippon Paper Main Business Overview
  - 13.11.5 Nippon Paper Latest Developments
- 13.12 Sappi
  - 13.12.1 Sappi Company Information
  - 13.12.2 Sappi Recycled Packaging Paper Product Portfolios and Specifications
- 13.12.3 Sappi Recycled Packaging Paper Sales, Revenue, Price and Gross Margin (2019-2024)
  - 13.12.4 Sappi Main Business Overview
  - 13.12.5 Sappi Latest Developments
- 13.13 Domtar
- 13.13.1 Domtar Company Information
- 13.13.2 Domtar Recycled Packaging Paper Product Portfolios and Specifications
- 13.13.3 Domtar Recycled Packaging Paper Sales, Revenue, Price and Gross Margin (2019-2024)
  - 13.13.4 Domtar Main Business Overview
  - 13.13.5 Domtar Latest Developments
- 13.14 Sonoco
  - 13.14.1 Sonoco Company Information
  - 13.14.2 Sonoco Recycled Packaging Paper Product Portfolios and Specifications
- 13.14.3 Sonoco Recycled Packaging Paper Sales, Revenue, Price and Gross Margin (2019-2024)
  - 13.14.4 Sonoco Main Business Overview
  - 13.14.5 Sonoco Latest Developments
- 13.15 Mets? Group



- 13.15.1 Mets? Group Company Information
- 13.15.2 Mets? Group Recycled Packaging Paper Product Portfolios and Specifications
- 13.15.3 Mets? Group Recycled Packaging Paper Sales, Revenue, Price and Gross Margin (2019-2024)
  - 13.15.4 Mets? Group Main Business Overview
  - 13.15.5 Mets? Group Latest Developments
- 13.16 KapStone Paper & Packaging
  - 13.16.1 KapStone Paper & Packaging Company Information
- 13.16.2 KapStone Paper & Packaging Recycled Packaging Paper Product Portfolios and Specifications
- 13.16.3 KapStone Paper & Packaging Recycled Packaging Paper Sales, Revenue, Price and Gross Margin (2019-2024)
  - 13.16.4 KapStone Paper & Packaging Main Business Overview
  - 13.16.5 KapStone Paper & Packaging Latest Developments

#### 14 RESEARCH FINDINGS AND CONCLUSION



#### **List Of Tables**

#### LIST OF TABLES

- Table 1. Recycled Packaging Paper Annual Sales CAGR by Geographic Region (2019, 2023 & 2030) & (\$ millions)
- Table 2. Recycled Packaging Paper Annual Sales CAGR by Country/Region (2019, 2023 & 2030) & (\$ millions)
- Table 3. Major Players of Recycled Kraft Paper
- Table 4. Major Players of Recycled Corrugated Paper
- Table 5. Major Players of Others
- Table 6. Global Recycled Packaging Paper Sales by Type (2019-2024) & (Units)
- Table 7. Global Recycled Packaging Paper Sales Market Share by Type (2019-2024)
- Table 8. Global Recycled Packaging Paper Revenue by Type (2019-2024) & (\$ million)
- Table 9. Global Recycled Packaging Paper Revenue Market Share by Type (2019-2024)
- Table 10. Global Recycled Packaging Paper Sale Price by Type (2019-2024) & (US\$/Unit)
- Table 11. Global Recycled Packaging Paper Sale by Application (2019-2024) & (Units)
- Table 12. Global Recycled Packaging Paper Sale Market Share by Application (2019-2024)
- Table 13. Global Recycled Packaging Paper Revenue by Application (2019-2024) & (\$ million)
- Table 14. Global Recycled Packaging Paper Revenue Market Share by Application (2019-2024)
- Table 15. Global Recycled Packaging Paper Sale Price by Application (2019-2024) & (US\$/Unit)
- Table 16. Global Recycled Packaging Paper Sales by Company (2019-2024) & (Units)
- Table 17. Global Recycled Packaging Paper Sales Market Share by Company (2019-2024)
- Table 18. Global Recycled Packaging Paper Revenue by Company (2019-2024) & (\$ millions)
- Table 19. Global Recycled Packaging Paper Revenue Market Share by Company (2019-2024)
- Table 20. Global Recycled Packaging Paper Sale Price by Company (2019-2024) & (US\$/Unit)
- Table 21. Key Manufacturers Recycled Packaging Paper Producing Area Distribution and Sales Area
- Table 22. Players Recycled Packaging Paper Products Offered



- Table 23. Recycled Packaging Paper Concentration Ratio (CR3, CR5 and CR10) & (2019-2024)
- Table 24. New Products and Potential Entrants
- Table 25. Market M&A Activity & Strategy
- Table 26. Global Recycled Packaging Paper Sales by Geographic Region (2019-2024) & (Units)
- Table 27. Global Recycled Packaging Paper Sales Market Share Geographic Region (2019-2024)
- Table 28. Global Recycled Packaging Paper Revenue by Geographic Region (2019-2024) & (\$ millions)
- Table 29. Global Recycled Packaging Paper Revenue Market Share by Geographic Region (2019-2024)
- Table 30. Global Recycled Packaging Paper Sales by Country/Region (2019-2024) & (Units)
- Table 31. Global Recycled Packaging Paper Sales Market Share by Country/Region (2019-2024)
- Table 32. Global Recycled Packaging Paper Revenue by Country/Region (2019-2024) & (\$ millions)
- Table 33. Global Recycled Packaging Paper Revenue Market Share by Country/Region (2019-2024)
- Table 34. Americas Recycled Packaging Paper Sales by Country (2019-2024) & (Units)
- Table 35. Americas Recycled Packaging Paper Sales Market Share by Country (2019-2024)
- Table 36. Americas Recycled Packaging Paper Revenue by Country (2019-2024) & (\$ millions)
- Table 37. Americas Recycled Packaging Paper Sales by Type (2019-2024) & (Units)
- Table 38. Americas Recycled Packaging Paper Sales by Application (2019-2024) & (Units)
- Table 39. APAC Recycled Packaging Paper Sales by Region (2019-2024) & (Units)
- Table 40. APAC Recycled Packaging Paper Sales Market Share by Region (2019-2024)
- Table 41. APAC Recycled Packaging Paper Revenue by Region (2019-2024) & (\$ millions)
- Table 42. APAC Recycled Packaging Paper Sales by Type (2019-2024) & (Units)
- Table 43. APAC Recycled Packaging Paper Sales by Application (2019-2024) & (Units)
- Table 44. Europe Recycled Packaging Paper Sales by Country (2019-2024) & (Units)
- Table 45. Europe Recycled Packaging Paper Revenue by Country (2019-2024) & (\$ millions)
- Table 46. Europe Recycled Packaging Paper Sales by Type (2019-2024) & (Units)



Table 47. Europe Recycled Packaging Paper Sales by Application (2019-2024) & (Units)

Table 48. Middle East & Africa Recycled Packaging Paper Sales by Country (2019-2024) & (Units)

Table 49. Middle East & Africa Recycled Packaging Paper Revenue Market Share by Country (2019-2024)

Table 50. Middle East & Africa Recycled Packaging Paper Sales by Type (2019-2024) & (Units)

Table 51. Middle East & Africa Recycled Packaging Paper Sales by Application (2019-2024) & (Units)

Table 52. Key Market Drivers & Growth Opportunities of Recycled Packaging Paper

Table 53. Key Market Challenges & Risks of Recycled Packaging Paper

Table 54. Key Industry Trends of Recycled Packaging Paper

Table 55. Recycled Packaging Paper Raw Material

Table 56. Key Suppliers of Raw Materials

Table 57. Recycled Packaging Paper Distributors List

Table 58. Recycled Packaging Paper Customer List

Table 59. Global Recycled Packaging Paper Sales Forecast by Region (2025-2030) & (Units)

Table 60. Global Recycled Packaging Paper Revenue Forecast by Region (2025-2030) & (\$ millions)

Table 61. Americas Recycled Packaging Paper Sales Forecast by Country (2025-2030) & (Units)

Table 62. Americas Recycled Packaging Paper Annual Revenue Forecast by Country (2025-2030) & (\$ millions)

Table 63. APAC Recycled Packaging Paper Sales Forecast by Region (2025-2030) & (Units)

Table 64. APAC Recycled Packaging Paper Annual Revenue Forecast by Region (2025-2030) & (\$ millions)

Table 65. Europe Recycled Packaging Paper Sales Forecast by Country (2025-2030) & (Units)

Table 66. Europe Recycled Packaging Paper Revenue Forecast by Country (2025-2030) & (\$ millions)

Table 67. Middle East & Africa Recycled Packaging Paper Sales Forecast by Country (2025-2030) & (Units)

Table 68. Middle East & Africa Recycled Packaging Paper Revenue Forecast by Country (2025-2030) & (\$ millions)

Table 69. Global Recycled Packaging Paper Sales Forecast by Type (2025-2030) & (Units)



Table 70. Global Recycled Packaging Paper Revenue Forecast by Type (2025-2030) & (\$ millions)

Table 71. Global Recycled Packaging Paper Sales Forecast by Application (2025-2030) & (Units)

Table 72. Global Recycled Packaging Paper Revenue Forecast by Application (2025-2030) & (\$ millions)

Table 73. International Paper Basic Information, Recycled Packaging Paper Manufacturing Base, Sales Area and Its Competitors

Table 74. International Paper Recycled Packaging Paper Product Portfolios and Specifications

Table 75. International Paper Recycled Packaging Paper Sales (Units), Revenue (\$ Million), Price (US\$/Unit) and Gross Margin (2019-2024)

Table 76. International Paper Main Business

Table 77. International Paper Latest Developments

Table 78. Procter & Gamble Basic Information, Recycled Packaging Paper

Manufacturing Base, Sales Area and Its Competitors

Table 79. Procter & Gamble Recycled Packaging Paper Product Portfolios and Specifications

Table 80. Procter & Gamble Recycled Packaging Paper Sales (Units), Revenue (\$ Million), Price (US\$/Unit) and Gross Margin (2019-2024)

Table 81. Procter & Gamble Main Business

Table 82. Procter & Gamble Latest Developments

Table 83. WestRock Basic Information, Recycled Packaging Paper Manufacturing

Base, Sales Area and Its Competitors

Table 84. WestRock Recycled Packaging Paper Product Portfolios and Specifications

Table 85. WestRock Recycled Packaging Paper Sales (Units), Revenue (\$ Million),

Price (US\$/Unit) and Gross Margin (2019-2024)

Table 86. WestRock Main Business

Table 87. WestRock Latest Developments

Table 88. Oji Holdings Basic Information, Recycled Packaging Paper Manufacturing

Base, Sales Area and Its Competitors

Table 89. Oji Holdings Recycled Packaging Paper Product Portfolios and Specifications

Table 90. Oji Holdings Recycled Packaging Paper Sales (Units), Revenue (\$ Million),

Price (US\$/Unit) and Gross Margin (2019-2024)

Table 91. Oji Holdings Main Business

Table 92. Oji Holdings Latest Developments

Table 93. UPM Basic Information, Recycled Packaging Paper Manufacturing Base,

Sales Area and Its Competitors

Table 94. UPM Recycled Packaging Paper Product Portfolios and Specifications



Table 95. UPM Recycled Packaging Paper Sales (Units), Revenue (\$ Million), Price (US\$/Unit) and Gross Margin (2019-2024)

Table 96. UPM Main Business

Table 97. UPM Latest Developments

Table 98. Kimberly Clark Basic Information, Recycled Packaging Paper Manufacturing

Base, Sales Area and Its Competitors

Table 99. Kimberly Clark Recycled Packaging Paper Product Portfolios and Specifications

Table 100. Kimberly Clark Recycled Packaging Paper Sales (Units), Revenue (\$ Million), Price (US\$/Unit) and Gross Margin (2019-2024)

Table 101. Kimberly Clark Main Business

Table 102. Kimberly Clark Latest Developments

Table 103. Smurfit Kappa Group Basic Information, Recycled Packaging Paper

Manufacturing Base, Sales Area and Its Competitors

Table 104. Smurfit Kappa Group Recycled Packaging Paper Product Portfolios and Specifications

Table 105. Smurfit Kappa Group Recycled Packaging Paper Sales (Units), Revenue (\$ Million), Price (US\$/Unit) and Gross Margin (2019-2024)

Table 106. Smurfit Kappa Group Main Business

Table 107. Smurfit Kappa Group Latest Developments

Table 108. Marubeni Basic Information, Recycled Packaging Paper Manufacturing

Base, Sales Area and Its Competitors

Table 109. Marubeni Recycled Packaging Paper Product Portfolios and Specifications

Table 110. Marubeni Recycled Packaging Paper Sales (Units), Revenue (\$ Million),

Price (US\$/Unit) and Gross Margin (2019-2024)

Table 111. Marubeni Main Business

Table 112. Marubeni Latest Developments

Table 113. Stora Enso Basic Information, Recycled Packaging Paper Manufacturing

Base, Sales Area and Its Competitors

Table 114. Stora Enso Recycled Packaging Paper Product Portfolios and Specifications

Table 115. Stora Enso Recycled Packaging Paper Sales (Units), Revenue (\$ Million),

Price (US\$/Unit) and Gross Margin (2019-2024)

Table 116. Stora Enso Main Business

Table 117. Stora Enso Latest Developments

Table 118. DS Smith Basic Information, Recycled Packaging Paper Manufacturing

Base, Sales Area and Its Competitors

Table 119. DS Smith Recycled Packaging Paper Product Portfolios and Specifications

Table 120. DS Smith Recycled Packaging Paper Sales (Units), Revenue (\$ Million),

Price (US\$/Unit) and Gross Margin (2019-2024)



Table 121. DS Smith Main Business

Table 122. DS Smith Latest Developments

Table 123. Nippon Paper Basic Information, Recycled Packaging Paper Manufacturing

Base, Sales Area and Its Competitors

Table 124. Nippon Paper Recycled Packaging Paper Product Portfolios and Specifications

Table 125. Nippon Paper Recycled Packaging Paper Sales (Units), Revenue (\$ Million),

Price (US\$/Unit) and Gross Margin (2019-2024)

Table 126. Nippon Paper Main Business

Table 127. Nippon Paper Latest Developments

Table 128. Sappi Basic Information, Recycled Packaging Paper Manufacturing Base,

Sales Area and Its Competitors

Table 129. Sappi Recycled Packaging Paper Product Portfolios and Specifications

Table 130. Sappi Recycled Packaging Paper Sales (Units), Revenue (\$ Million), Price

(US\$/Unit) and Gross Margin (2019-2024)

Table 131. Sappi Main Business

Table 132. Sappi Latest Developments

Table 133. Domtar Basic Information, Recycled Packaging Paper Manufacturing Base,

Sales Area and Its Competitors

Table 134. Domtar Recycled Packaging Paper Product Portfolios and Specifications

Table 135. Domtar Recycled Packaging Paper Sales (Units), Revenue (\$ Million), Price

(US\$/Unit) and Gross Margin (2019-2024)

Table 136. Domtar Main Business

Table 137. Domtar Latest Developments

Table 138. Sonoco Basic Information, Recycled Packaging Paper Manufacturing Base,

Sales Area and Its Competitors

Table 139. Sonoco Recycled Packaging Paper Product Portfolios and Specifications

Table 140. Sonoco Recycled Packaging Paper Sales (Units), Revenue (\$ Million), Price

(US\$/Unit) and Gross Margin (2019-2024)

Table 141. Sonoco Main Business

Table 142. Sonoco Latest Developments

Table 143. Mets? Group Basic Information, Recycled Packaging Paper Manufacturing

Base, Sales Area and Its Competitors

Table 144. Mets? Group Recycled Packaging Paper Product Portfolios and

**Specifications** 

Table 145. Mets? Group Recycled Packaging Paper Sales (Units), Revenue (\$ Million),

Price (US\$/Unit) and Gross Margin (2019-2024)

Table 146. Mets? Group Main Business

Table 147. Mets? Group Latest Developments



Table 148. KapStone Paper & Packaging Basic Information, Recycled Packaging Paper Manufacturing Base, Sales Area and Its Competitors

Table 149. KapStone Paper & Packaging Recycled Packaging Paper Product Portfolios and Specifications

Table 150. KapStone Paper & Packaging Recycled Packaging Paper Sales (Units),

Revenue (\$ Million), Price (US\$/Unit) and Gross Margin (2019-2024)

Table 151. KapStone Paper & Packaging Main Business

Table 152. KapStone Paper & Packaging Latest Developments



### **List Of Figures**

#### **LIST OF FIGURES**

- Figure 1. Picture of Recycled Packaging Paper
- Figure 2. Recycled Packaging Paper Report Years Considered
- Figure 3. Research Objectives
- Figure 4. Research Methodology
- Figure 5. Research Process and Data Source
- Figure 6. Global Recycled Packaging Paper Sales Growth Rate 2019-2030 (Units)
- Figure 7. Global Recycled Packaging Paper Revenue Growth Rate 2019-2030 (\$ millions)
- Figure 8. Recycled Packaging Paper Sales by Geographic Region (2019, 2023 & 2030) & (\$ millions)
- Figure 9. Recycled Packaging Paper Sales Market Share by Country/Region (2023)
- Figure 10. Recycled Packaging Paper Sales Market Share by Country/Region (2019, 2023 & 2030)
- Figure 11. Product Picture of Recycled Kraft Paper
- Figure 12. Product Picture of Recycled Corrugated Paper
- Figure 13. Product Picture of Others
- Figure 14. Global Recycled Packaging Paper Sales Market Share by Type in 2023
- Figure 15. Global Recycled Packaging Paper Revenue Market Share by Type (2019-2024)
- Figure 16. Recycled Packaging Paper Consumed in Household
- Figure 17. Global Recycled Packaging Paper Market: Household (2019-2024) & (Units)
- Figure 18. Recycled Packaging Paper Consumed in Commercial
- Figure 19. Global Recycled Packaging Paper Market: Commercial (2019-2024) & (Units)
- Figure 20. Global Recycled Packaging Paper Sale Market Share by Application (2023)
- Figure 21. Global Recycled Packaging Paper Revenue Market Share by Application in 2023
- Figure 22. Recycled Packaging Paper Sales by Company in 2023 (Units)
- Figure 23. Global Recycled Packaging Paper Sales Market Share by Company in 2023
- Figure 24. Recycled Packaging Paper Revenue by Company in 2023 (\$ millions)
- Figure 25. Global Recycled Packaging Paper Revenue Market Share by Company in 2023
- Figure 26. Global Recycled Packaging Paper Sales Market Share by Geographic Region (2019-2024)
- Figure 27. Global Recycled Packaging Paper Revenue Market Share by Geographic



- Region in 2023
- Figure 28. Americas Recycled Packaging Paper Sales 2019-2024 (Units)
- Figure 29. Americas Recycled Packaging Paper Revenue 2019-2024 (\$ millions)
- Figure 30. APAC Recycled Packaging Paper Sales 2019-2024 (Units)
- Figure 31. APAC Recycled Packaging Paper Revenue 2019-2024 (\$ millions)
- Figure 32. Europe Recycled Packaging Paper Sales 2019-2024 (Units)
- Figure 33. Europe Recycled Packaging Paper Revenue 2019-2024 (\$ millions)
- Figure 34. Middle East & Africa Recycled Packaging Paper Sales 2019-2024 (Units)
- Figure 35. Middle East & Africa Recycled Packaging Paper Revenue 2019-2024 (\$ millions)
- Figure 36. Americas Recycled Packaging Paper Sales Market Share by Country in 2023
- Figure 37. Americas Recycled Packaging Paper Revenue Market Share by Country (2019-2024)
- Figure 38. Americas Recycled Packaging Paper Sales Market Share by Type (2019-2024)
- Figure 39. Americas Recycled Packaging Paper Sales Market Share by Application (2019-2024)
- Figure 40. United States Recycled Packaging Paper Revenue Growth 2019-2024 (\$ millions)
- Figure 41. Canada Recycled Packaging Paper Revenue Growth 2019-2024 (\$ millions)
- Figure 42. Mexico Recycled Packaging Paper Revenue Growth 2019-2024 (\$ millions)
- Figure 43. Brazil Recycled Packaging Paper Revenue Growth 2019-2024 (\$ millions)
- Figure 44. APAC Recycled Packaging Paper Sales Market Share by Region in 2023
- Figure 45. APAC Recycled Packaging Paper Revenue Market Share by Region (2019-2024)
- Figure 46. APAC Recycled Packaging Paper Sales Market Share by Type (2019-2024)
- Figure 47. APAC Recycled Packaging Paper Sales Market Share by Application (2019-2024)
- Figure 48. China Recycled Packaging Paper Revenue Growth 2019-2024 (\$ millions)
- Figure 49. Japan Recycled Packaging Paper Revenue Growth 2019-2024 (\$ millions)
- Figure 50. South Korea Recycled Packaging Paper Revenue Growth 2019-2024 (\$ millions)
- Figure 51. Southeast Asia Recycled Packaging Paper Revenue Growth 2019-2024 (\$ millions)
- Figure 52. India Recycled Packaging Paper Revenue Growth 2019-2024 (\$ millions)
- Figure 53. Australia Recycled Packaging Paper Revenue Growth 2019-2024 (\$ millions)
- Figure 54. China Taiwan Recycled Packaging Paper Revenue Growth 2019-2024 (\$ millions)
- Figure 55. Europe Recycled Packaging Paper Sales Market Share by Country in 2023



- Figure 56. Europe Recycled Packaging Paper Revenue Market Share by Country (2019-2024)
- Figure 57. Europe Recycled Packaging Paper Sales Market Share by Type (2019-2024)
- Figure 58. Europe Recycled Packaging Paper Sales Market Share by Application (2019-2024)
- Figure 59. Germany Recycled Packaging Paper Revenue Growth 2019-2024 (\$ millions)
- Figure 60. France Recycled Packaging Paper Revenue Growth 2019-2024 (\$ millions)
- Figure 61. UK Recycled Packaging Paper Revenue Growth 2019-2024 (\$ millions)
- Figure 62. Italy Recycled Packaging Paper Revenue Growth 2019-2024 (\$ millions)
- Figure 63. Russia Recycled Packaging Paper Revenue Growth 2019-2024 (\$ millions)
- Figure 64. Middle East & Africa Recycled Packaging Paper Sales Market Share by Country (2019-2024)
- Figure 65. Middle East & Africa Recycled Packaging Paper Sales Market Share by Type (2019-2024)
- Figure 66. Middle East & Africa Recycled Packaging Paper Sales Market Share by Application (2019-2024)
- Figure 67. Egypt Recycled Packaging Paper Revenue Growth 2019-2024 (\$ millions)
- Figure 68. South Africa Recycled Packaging Paper Revenue Growth 2019-2024 (\$ millions)
- Figure 69. Israel Recycled Packaging Paper Revenue Growth 2019-2024 (\$ millions)
- Figure 70. Turkey Recycled Packaging Paper Revenue Growth 2019-2024 (\$ millions)
- Figure 71. GCC Countries Recycled Packaging Paper Revenue Growth 2019-2024 (\$ millions)
- Figure 72. Manufacturing Cost Structure Analysis of Recycled Packaging Paper in 2023
- Figure 73. Manufacturing Process Analysis of Recycled Packaging Paper
- Figure 74. Industry Chain Structure of Recycled Packaging Paper
- Figure 75. Channels of Distribution
- Figure 76. Global Recycled Packaging Paper Sales Market Forecast by Region (2025-2030)
- Figure 77. Global Recycled Packaging Paper Revenue Market Share Forecast by Region (2025-2030)
- Figure 78. Global Recycled Packaging Paper Sales Market Share Forecast by Type (2025-2030)
- Figure 79. Global Recycled Packaging Paper Revenue Market Share Forecast by Type (2025-2030)
- Figure 80. Global Recycled Packaging Paper Sales Market Share Forecast by Application (2025-2030)
- Figure 81. Global Recycled Packaging Paper Revenue Market Share Forecast by



Application (2025-2030)



#### I would like to order

Product name: Global Recycled Packaging Paper Market Growth 2024-2030

Product link: https://marketpublishers.com/r/GB6890531230EN.html

Price: US\$ 3,660.00 (Single User License / Electronic Delivery)

If you want to order Corporate License or Hard Copy, please, contact our Customer

Service:

info@marketpublishers.com

### **Payment**

To pay by Credit Card (Visa, MasterCard, American Express, PayPal), please, click button on product page <a href="https://marketpublishers.com/r/GB6890531230EN.html">https://marketpublishers.com/r/GB6890531230EN.html</a>

To pay by Wire Transfer, please, fill in your contact details in the form below:

First name:	
Last name:	
Email:	
Company:	
Address:	
City:	
Zip code:	
Country:	
Tel:	
Fax:	
Your message:	
	**All fields are required
	Custumer signature

Please, note that by ordering from marketpublishers.com you are agreeing to our Terms & Conditions at <a href="https://marketpublishers.com/docs/terms.html">https://marketpublishers.com/docs/terms.html</a>

To place an order via fax simply print this form, fill in the information below and fax the completed form to +44 20 7900 3970