

Global Recreational Vehicle (RV) Refrigerators Market Growth 2023-2029

https://marketpublishers.com/r/G65E12E25D8BEN.html

Date: March 2023

Pages: 119

Price: US\$ 3,660.00 (Single User License)

ID: G65E12E25D8BEN

Abstracts

The report requires updating with new data and is sent in 48 hours after order is placed.

A refrigerator is the most important appliance in a recreational vehicle (RV). RV Refrigerators is small in size and easy to use. It may differ from a residential fridge. It works on electricity or gas. It also has safety features that automatically switch over to using LP gas for power when there is no electricity. A recreational vehicle refrigerator is used to preserve food and beverages for a longer time.

LPI (LP Information)' newest research report, the "Recreational Vehicle (RV) Refrigerators Industry Forecast" looks at past sales and reviews total world Recreational Vehicle (RV) Refrigerators sales in 2022, providing a comprehensive analysis by region and market sector of projected Recreational Vehicle (RV) Refrigerators sales for 2023 through 2029. With Recreational Vehicle (RV) Refrigerators sales broken down by region, market sector and sub-sector, this report provides a detailed analysis in US\$ millions of the world Recreational Vehicle (RV) Refrigerators industry.

This Insight Report provides a comprehensive analysis of the global Recreational Vehicle (RV) Refrigerators landscape and highlights key trends related to product segmentation, company formation, revenue, and market share, latest development, and M&A activity. This report also analyzes the strategies of leading global companies with a focus on Recreational Vehicle (RV) Refrigerators portfolios and capabilities, market entry strategies, market positions, and geographic footprints, to better understand these firms' unique position in an accelerating global Recreational Vehicle (RV) Refrigerators market.



This Insight Report evaluates the key market trends, drivers, and affecting factors shaping the global outlook for Recreational Vehicle (RV) Refrigerators and breaks down the forecast by type, by application, geography, and market size to highlight emerging pockets of opportunity. With a transparent methodology based on hundreds of bottom-up qualitative and quantitative market inputs, this study forecast offers a highly nuanced view of the current state and future trajectory in the global Recreational Vehicle (RV) Refrigerators.

The global Recreational Vehicle (RV) Refrigerators market size is projected to grow from US\$ million in 2022 to US\$ million in 2029; it is expected to grow at a CAGR of % from 2023 to 2029.

United States market for Recreational Vehicle (RV) Refrigerators is estimated to increase from US\$ million in 2022 to US\$ million by 2029, at a CAGR of % from 2023 through 2029.

China market for Recreational Vehicle (RV) Refrigerators is estimated to increase from US\$ million in 2022 to US\$ million by 2029, at a CAGR of % from 2023 through 2029.

Europe market for Recreational Vehicle (RV) Refrigerators is estimated to increase from US\$ million in 2022 to US\$ million by 2029, at a CAGR of % from 2023 through 2029.

Global key Recreational Vehicle (RV) Refrigerators players cover Dometic Group AB, Norcold, Whynter LLC, Avanti Products, Intirion Corporation, Felix Storch, Nova Kool Manufacturing ULC, JC Refrigeration and ICECO, etc. In terms of revenue, the global two largest companies occupied for a share nearly % in 2022.

This report presents a comprehensive overview, market shares, and growth opportunities of Recreational Vehicle (RV) Refrigerators market by product type, application, key manufacturers and key regions and countries.

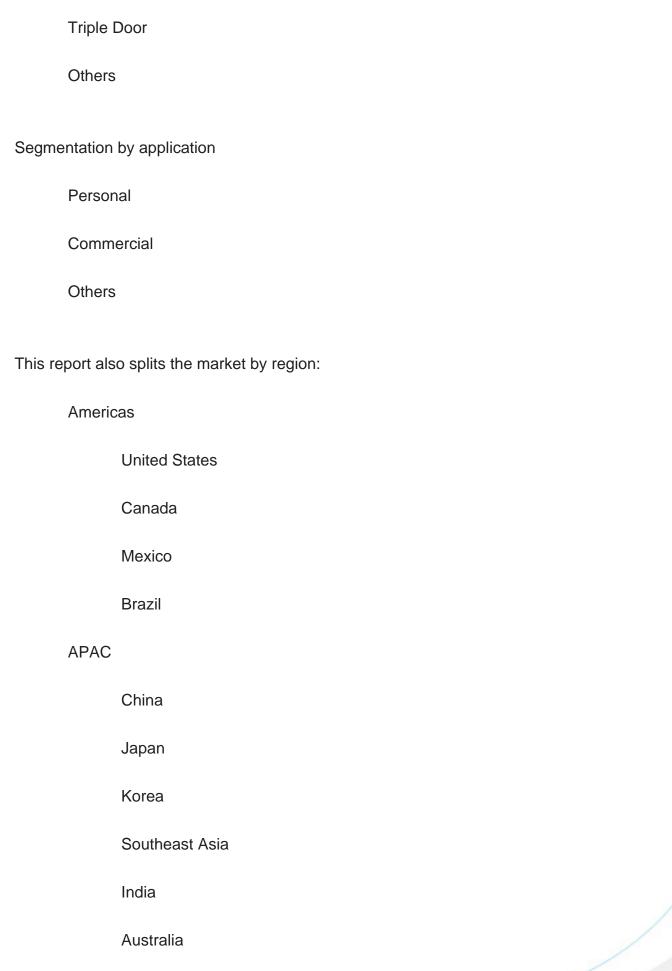
Market Segmentation:

Segmentation by type

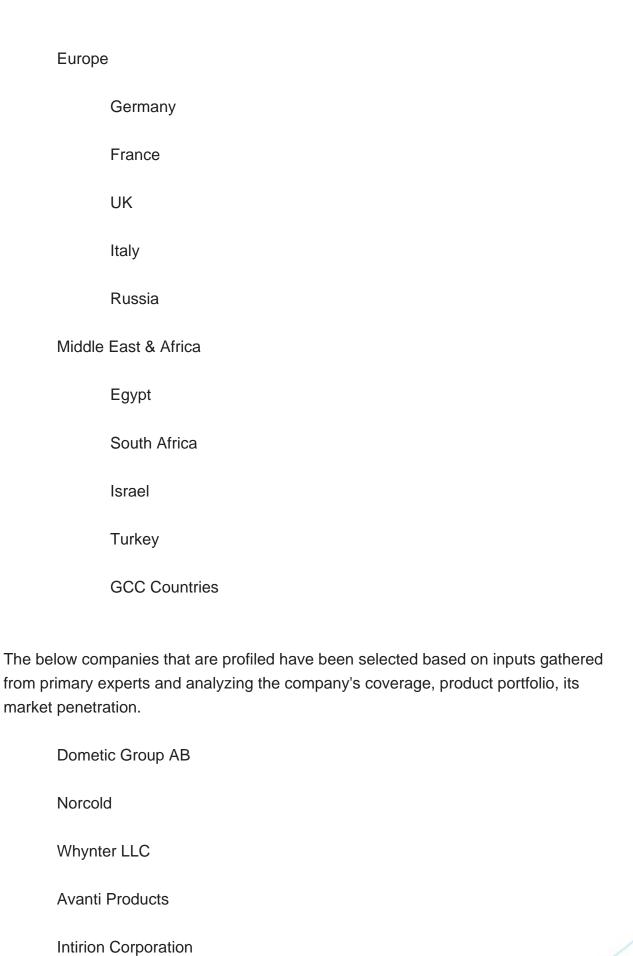
Single Door

Double Door

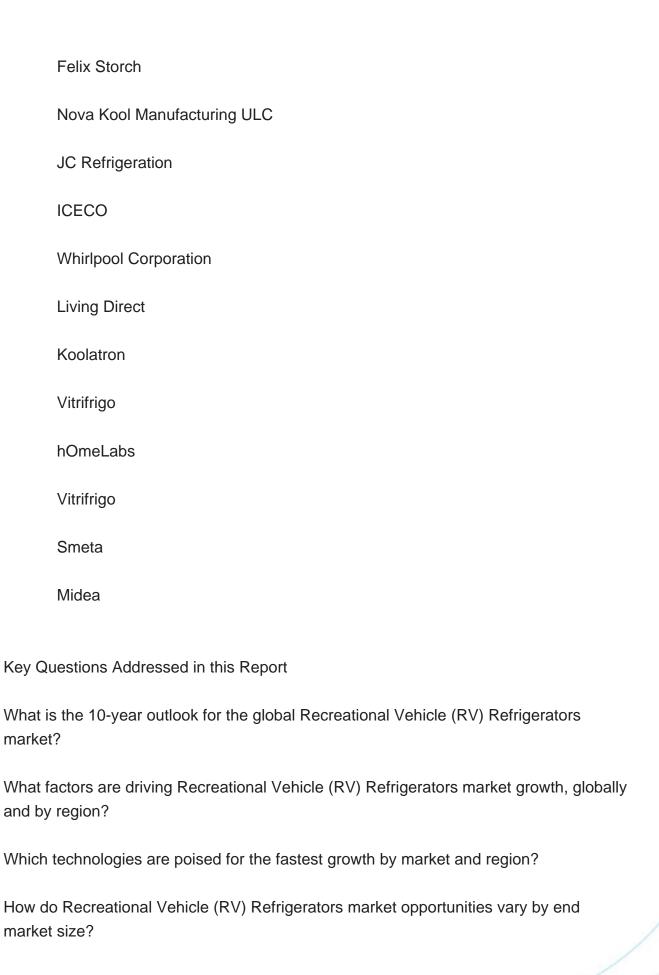














How does Recreational Vehicle (RV) Refrigerators break out type, application?

What are the influences of COVID-19 and Russia-Ukraine war?



Contents

1 SCOPE OF THE REPORT

- 1.1 Market Introduction
- 1.2 Years Considered
- 1.3 Research Objectives
- 1.4 Market Research Methodology
- 1.5 Research Process and Data Source
- 1.6 Economic Indicators
- 1.7 Currency Considered
- 1.8 Market Estimation Caveats

2 EXECUTIVE SUMMARY

- 2.1 World Market Overview
 - 2.1.1 Global Recreational Vehicle (RV) Refrigerators Annual Sales 2018-2029
- 2.1.2 World Current & Future Analysis for Recreational Vehicle (RV) Refrigerators by Geographic Region, 2018, 2022 & 2029
- 2.1.3 World Current & Future Analysis for Recreational Vehicle (RV) Refrigerators by Country/Region, 2018, 2022 & 2029
- 2.2 Recreational Vehicle (RV) Refrigerators Segment by Type
 - 2.2.1 Single Door
 - 2.2.2 Double Door
 - 2.2.3 Triple Door
 - 2.2.4 Others
- 2.3 Recreational Vehicle (RV) Refrigerators Sales by Type
- 2.3.1 Global Recreational Vehicle (RV) Refrigerators Sales Market Share by Type (2018-2023)
- 2.3.2 Global Recreational Vehicle (RV) Refrigerators Revenue and Market Share by Type (2018-2023)
 - 2.3.3 Global Recreational Vehicle (RV) Refrigerators Sale Price by Type (2018-2023)
- 2.4 Recreational Vehicle (RV) Refrigerators Segment by Application
 - 2.4.1 Personal
 - 2.4.2 Commercial
 - 2.4.3 Others
- 2.5 Recreational Vehicle (RV) Refrigerators Sales by Application
- 2.5.1 Global Recreational Vehicle (RV) Refrigerators Sale Market Share by Application (2018-2023)



- 2.5.2 Global Recreational Vehicle (RV) Refrigerators Revenue and Market Share by Application (2018-2023)
- 2.5.3 Global Recreational Vehicle (RV) Refrigerators Sale Price by Application (2018-2023)

3 GLOBAL RECREATIONAL VEHICLE (RV) REFRIGERATORS BY COMPANY

- 3.1 Global Recreational Vehicle (RV) Refrigerators Breakdown Data by Company
- 3.1.1 Global Recreational Vehicle (RV) Refrigerators Annual Sales by Company (2018-2023)
- 3.1.2 Global Recreational Vehicle (RV) Refrigerators Sales Market Share by Company (2018-2023)
- 3.2 Global Recreational Vehicle (RV) Refrigerators Annual Revenue by Company (2018-2023)
- 3.2.1 Global Recreational Vehicle (RV) Refrigerators Revenue by Company (2018-2023)
- 3.2.2 Global Recreational Vehicle (RV) Refrigerators Revenue Market Share by Company (2018-2023)
- 3.3 Global Recreational Vehicle (RV) Refrigerators Sale Price by Company
- 3.4 Key Manufacturers Recreational Vehicle (RV) Refrigerators Producing Area Distribution, Sales Area, Product Type
- 3.4.1 Key Manufacturers Recreational Vehicle (RV) Refrigerators Product Location Distribution
 - 3.4.2 Players Recreational Vehicle (RV) Refrigerators Products Offered
- 3.5 Market Concentration Rate Analysis
 - 3.5.1 Competition Landscape Analysis
 - 3.5.2 Concentration Ratio (CR3, CR5 and CR10) & (2018-2023)
- 3.6 New Products and Potential Entrants
- 3.7 Mergers & Acquisitions, Expansion

4 WORLD HISTORIC REVIEW FOR RECREATIONAL VEHICLE (RV) REFRIGERATORS BY GEOGRAPHIC REGION

- 4.1 World Historic Recreational Vehicle (RV) Refrigerators Market Size by Geographic Region (2018-2023)
- 4.1.1 Global Recreational Vehicle (RV) Refrigerators Annual Sales by Geographic Region (2018-2023)
- 4.1.2 Global Recreational Vehicle (RV) Refrigerators Annual Revenue by Geographic Region (2018-2023)



- 4.2 World Historic Recreational Vehicle (RV) Refrigerators Market Size by Country/Region (2018-2023)
- 4.2.1 Global Recreational Vehicle (RV) Refrigerators Annual Sales by Country/Region (2018-2023)
- 4.2.2 Global Recreational Vehicle (RV) Refrigerators Annual Revenue by Country/Region (2018-2023)
- 4.3 Americas Recreational Vehicle (RV) Refrigerators Sales Growth
- 4.4 APAC Recreational Vehicle (RV) Refrigerators Sales Growth
- 4.5 Europe Recreational Vehicle (RV) Refrigerators Sales Growth
- 4.6 Middle East & Africa Recreational Vehicle (RV) Refrigerators Sales Growth

5 AMERICAS

- 5.1 Americas Recreational Vehicle (RV) Refrigerators Sales by Country
 - 5.1.1 Americas Recreational Vehicle (RV) Refrigerators Sales by Country (2018-2023)
- 5.1.2 Americas Recreational Vehicle (RV) Refrigerators Revenue by Country (2018-2023)
- 5.2 Americas Recreational Vehicle (RV) Refrigerators Sales by Type
- 5.3 Americas Recreational Vehicle (RV) Refrigerators Sales by Application
- 5.4 United States
- 5.5 Canada
- 5.6 Mexico
- 5.7 Brazil

6 APAC

- 6.1 APAC Recreational Vehicle (RV) Refrigerators Sales by Region
 - 6.1.1 APAC Recreational Vehicle (RV) Refrigerators Sales by Region (2018-2023)
- 6.1.2 APAC Recreational Vehicle (RV) Refrigerators Revenue by Region (2018-2023)
- 6.2 APAC Recreational Vehicle (RV) Refrigerators Sales by Type
- 6.3 APAC Recreational Vehicle (RV) Refrigerators Sales by Application
- 6.4 China
- 6.5 Japan
- 6.6 South Korea
- 6.7 Southeast Asia
- 6.8 India
- 6.9 Australia
- 6.10 China Taiwan



7 EUROPE

- 7.1 Europe Recreational Vehicle (RV) Refrigerators by Country
 - 7.1.1 Europe Recreational Vehicle (RV) Refrigerators Sales by Country (2018-2023)
- 7.1.2 Europe Recreational Vehicle (RV) Refrigerators Revenue by Country (2018-2023)
- 7.2 Europe Recreational Vehicle (RV) Refrigerators Sales by Type
- 7.3 Europe Recreational Vehicle (RV) Refrigerators Sales by Application
- 7.4 Germany
- 7.5 France
- 7.6 UK
- 7.7 Italy
- 7.8 Russia

8 MIDDLE EAST & AFRICA

- 8.1 Middle East & Africa Recreational Vehicle (RV) Refrigerators by Country
- 8.1.1 Middle East & Africa Recreational Vehicle (RV) Refrigerators Sales by Country (2018-2023)
- 8.1.2 Middle East & Africa Recreational Vehicle (RV) Refrigerators Revenue by Country (2018-2023)
- 8.2 Middle East & Africa Recreational Vehicle (RV) Refrigerators Sales by Type
- 8.3 Middle East & Africa Recreational Vehicle (RV) Refrigerators Sales by Application
- 8.4 Egypt
- 8.5 South Africa
- 8.6 Israel
- 8.7 Turkey
- 8.8 GCC Countries

9 MARKET DRIVERS, CHALLENGES AND TRENDS

- 9.1 Market Drivers & Growth Opportunities
- 9.2 Market Challenges & Risks
- 9.3 Industry Trends

10 MANUFACTURING COST STRUCTURE ANALYSIS

- 10.1 Raw Material and Suppliers
- 10.2 Manufacturing Cost Structure Analysis of Recreational Vehicle (RV) Refrigerators



- 10.3 Manufacturing Process Analysis of Recreational Vehicle (RV) Refrigerators
- 10.4 Industry Chain Structure of Recreational Vehicle (RV) Refrigerators

11 MARKETING, DISTRIBUTORS AND CUSTOMER

- 11.1 Sales Channel
 - 11.1.1 Direct Channels
 - 11.1.2 Indirect Channels
- 11.2 Recreational Vehicle (RV) Refrigerators Distributors
- 11.3 Recreational Vehicle (RV) Refrigerators Customer

12 WORLD FORECAST REVIEW FOR RECREATIONAL VEHICLE (RV) REFRIGERATORS BY GEOGRAPHIC REGION

- 12.1 Global Recreational Vehicle (RV) Refrigerators Market Size Forecast by Region
- 12.1.1 Global Recreational Vehicle (RV) Refrigerators Forecast by Region (2024-2029)
- 12.1.2 Global Recreational Vehicle (RV) Refrigerators Annual Revenue Forecast by Region (2024-2029)
- 12.2 Americas Forecast by Country
- 12.3 APAC Forecast by Region
- 12.4 Europe Forecast by Country
- 12.5 Middle East & Africa Forecast by Country
- 12.6 Global Recreational Vehicle (RV) Refrigerators Forecast by Type
- 12.7 Global Recreational Vehicle (RV) Refrigerators Forecast by Application

13 KEY PLAYERS ANALYSIS

- 13.1 Dometic Group AB
 - 13.1.1 Dometic Group AB Company Information
- 13.1.2 Dometic Group AB Recreational Vehicle (RV) Refrigerators Product Portfolios and Specifications
- 13.1.3 Dometic Group AB Recreational Vehicle (RV) Refrigerators Sales, Revenue, Price and Gross Margin (2018-2023)
 - 13.1.4 Dometic Group AB Main Business Overview
 - 13.1.5 Dometic Group AB Latest Developments
- 13.2 Norcold
- 13.2.1 Norcold Company Information
- 13.2.2 Norcold Recreational Vehicle (RV) Refrigerators Product Portfolios and



Specifications

- 13.2.3 Norcold Recreational Vehicle (RV) Refrigerators Sales, Revenue, Price and Gross Margin (2018-2023)
 - 13.2.4 Norcold Main Business Overview
 - 13.2.5 Norcold Latest Developments
- 13.3 Whynter LLC
 - 13.3.1 Whynter LLC Company Information
- 13.3.2 Whynter LLC Recreational Vehicle (RV) Refrigerators Product Portfolios and Specifications
- 13.3.3 Whynter LLC Recreational Vehicle (RV) Refrigerators Sales, Revenue, Price and Gross Margin (2018-2023)
 - 13.3.4 Whynter LLC Main Business Overview
 - 13.3.5 Whynter LLC Latest Developments
- 13.4 Avanti Products
 - 13.4.1 Avanti Products Company Information
- 13.4.2 Avanti Products Recreational Vehicle (RV) Refrigerators Product Portfolios and Specifications
- 13.4.3 Avanti Products Recreational Vehicle (RV) Refrigerators Sales, Revenue, Price and Gross Margin (2018-2023)
 - 13.4.4 Avanti Products Main Business Overview
 - 13.4.5 Avanti Products Latest Developments
- 13.5 Intirion Corporation
 - 13.5.1 Intirion Corporation Company Information
- 13.5.2 Intirion Corporation Recreational Vehicle (RV) Refrigerators Product Portfolios and Specifications
- 13.5.3 Intirion Corporation Recreational Vehicle (RV) Refrigerators Sales, Revenue, Price and Gross Margin (2018-2023)
 - 13.5.4 Intirion Corporation Main Business Overview
 - 13.5.5 Intirion Corporation Latest Developments
- 13.6 Felix Storch
 - 13.6.1 Felix Storch Company Information
- 13.6.2 Felix Storch Recreational Vehicle (RV) Refrigerators Product Portfolios and Specifications
- 13.6.3 Felix Storch Recreational Vehicle (RV) Refrigerators Sales, Revenue, Price and Gross Margin (2018-2023)
 - 13.6.4 Felix Storch Main Business Overview
 - 13.6.5 Felix Storch Latest Developments
- 13.7 Nova Kool Manufacturing ULC
- 13.7.1 Nova Kool Manufacturing ULC Company Information



- 13.7.2 Nova Kool Manufacturing ULC Recreational Vehicle (RV) Refrigerators Product Portfolios and Specifications
- 13.7.3 Nova Kool Manufacturing ULC Recreational Vehicle (RV) Refrigerators Sales, Revenue, Price and Gross Margin (2018-2023)
 - 13.7.4 Nova Kool Manufacturing ULC Main Business Overview
 - 13.7.5 Nova Kool Manufacturing ULC Latest Developments
- 13.8 JC Refrigeration
 - 13.8.1 JC Refrigeration Company Information
- 13.8.2 JC Refrigeration Recreational Vehicle (RV) Refrigerators Product Portfolios and Specifications
- 13.8.3 JC Refrigeration Recreational Vehicle (RV) Refrigerators Sales, Revenue, Price and Gross Margin (2018-2023)
 - 13.8.4 JC Refrigeration Main Business Overview
 - 13.8.5 JC Refrigeration Latest Developments
- 13.9 ICECO
 - 13.9.1 ICECO Company Information
- 13.9.2 ICECO Recreational Vehicle (RV) Refrigerators Product Portfolios and Specifications
- 13.9.3 ICECO Recreational Vehicle (RV) Refrigerators Sales, Revenue, Price and Gross Margin (2018-2023)
 - 13.9.4 ICECO Main Business Overview
 - 13.9.5 ICECO Latest Developments
- 13.10 Whirlpool Corporation
 - 13.10.1 Whirlpool Corporation Company Information
- 13.10.2 Whirlpool Corporation Recreational Vehicle (RV) Refrigerators Product Portfolios and Specifications
- 13.10.3 Whirlpool Corporation Recreational Vehicle (RV) Refrigerators Sales,

Revenue, Price and Gross Margin (2018-2023)

- 13.10.4 Whirlpool Corporation Main Business Overview
- 13.10.5 Whirlpool Corporation Latest Developments
- 13.11 Living Direct
 - 13.11.1 Living Direct Company Information
- 13.11.2 Living Direct Recreational Vehicle (RV) Refrigerators Product Portfolios and Specifications
- 13.11.3 Living Direct Recreational Vehicle (RV) Refrigerators Sales, Revenue, Price and Gross Margin (2018-2023)
 - 13.11.4 Living Direct Main Business Overview
 - 13.11.5 Living Direct Latest Developments
- 13.12 Koolatron



- 13.12.1 Koolatron Company Information
- 13.12.2 Koolatron Recreational Vehicle (RV) Refrigerators Product Portfolios and Specifications
- 13.12.3 Koolatron Recreational Vehicle (RV) Refrigerators Sales, Revenue, Price and Gross Margin (2018-2023)
 - 13.12.4 Koolatron Main Business Overview
 - 13.12.5 Koolatron Latest Developments
- 13.13 Vitrifrigo
 - 13.13.1 Vitrifrigo Company Information
- 13.13.2 Vitrifrigo Recreational Vehicle (RV) Refrigerators Product Portfolios and Specifications
- 13.13.3 Vitrifrigo Recreational Vehicle (RV) Refrigerators Sales, Revenue, Price and Gross Margin (2018-2023)
 - 13.13.4 Vitrifrigo Main Business Overview
 - 13.13.5 Vitrifrigo Latest Developments
- 13.14 hOmeLabs
 - 13.14.1 hOmeLabs Company Information
- 13.14.2 hOmeLabs Recreational Vehicle (RV) Refrigerators Product Portfolios and Specifications
- 13.14.3 hOmeLabs Recreational Vehicle (RV) Refrigerators Sales, Revenue, Price and Gross Margin (2018-2023)
 - 13.14.4 hOmeLabs Main Business Overview
 - 13.14.5 hOmeLabs Latest Developments
- 13.15 Vitrifrigo
 - 13.15.1 Vitrifrigo Company Information
- 13.15.2 Vitrifrigo Recreational Vehicle (RV) Refrigerators Product Portfolios and Specifications
- 13.15.3 Vitrifrigo Recreational Vehicle (RV) Refrigerators Sales, Revenue, Price and Gross Margin (2018-2023)
 - 13.15.4 Vitrifrigo Main Business Overview
 - 13.15.5 Vitrifrigo Latest Developments
- 13.16 Smeta
 - 13.16.1 Smeta Company Information
- 13.16.2 Smeta Recreational Vehicle (RV) Refrigerators Product Portfolios and Specifications
- 13.16.3 Smeta Recreational Vehicle (RV) Refrigerators Sales, Revenue, Price and Gross Margin (2018-2023)
 - 13.16.4 Smeta Main Business Overview
 - 13.16.5 Smeta Latest Developments



- 13.17 Midea
 - 13.17.1 Midea Company Information
- 13.17.2 Midea Recreational Vehicle (RV) Refrigerators Product Portfolios and Specifications
- 13.17.3 Midea Recreational Vehicle (RV) Refrigerators Sales, Revenue, Price and Gross Margin (2018-2023)
 - 13.17.4 Midea Main Business Overview
 - 13.17.5 Midea Latest Developments

14 RESEARCH FINDINGS AND CONCLUSION



List Of Tables

LIST OF TABLES

Table 1. Recreational Vehicle (RV) Refrigerators Annual Sales CAGR by Geographic Region (2018, 2022 & 2029) & (\$ millions)

Table 2. Recreational Vehicle (RV) Refrigerators Annual Sales CAGR by

Country/Region (2018, 2022 & 2029) & (\$ millions)

Table 3. Major Players of Single Door

Table 4. Major Players of Double Door

Table 5. Major Players of Triple Door

Table 6. Major Players of Others

Table 7. Global Recreational Vehicle (RV) Refrigerators Sales by Type (2018-2023) & (K Units)

Table 8. Global Recreational Vehicle (RV) Refrigerators Sales Market Share by Type (2018-2023)

Table 9. Global Recreational Vehicle (RV) Refrigerators Revenue by Type (2018-2023) & (\$ million)

Table 10. Global Recreational Vehicle (RV) Refrigerators Revenue Market Share by Type (2018-2023)

Table 11. Global Recreational Vehicle (RV) Refrigerators Sale Price by Type (2018-2023) & (US\$/Unit)

Table 12. Global Recreational Vehicle (RV) Refrigerators Sales by Application (2018-2023) & (K Units)

Table 13. Global Recreational Vehicle (RV) Refrigerators Sales Market Share by Application (2018-2023)

Table 14. Global Recreational Vehicle (RV) Refrigerators Revenue by Application (2018-2023)

Table 15. Global Recreational Vehicle (RV) Refrigerators Revenue Market Share by Application (2018-2023)

Table 16. Global Recreational Vehicle (RV) Refrigerators Sale Price by Application (2018-2023) & (US\$/Unit)

Table 17. Global Recreational Vehicle (RV) Refrigerators Sales by Company (2018-2023) & (K Units)

Table 18. Global Recreational Vehicle (RV) Refrigerators Sales Market Share by Company (2018-2023)

Table 19. Global Recreational Vehicle (RV) Refrigerators Revenue by Company (2018-2023) (\$ Millions)

Table 20. Global Recreational Vehicle (RV) Refrigerators Revenue Market Share by



Company (2018-2023)

Table 21. Global Recreational Vehicle (RV) Refrigerators Sale Price by Company (2018-2023) & (US\$/Unit)

Table 22. Key Manufacturers Recreational Vehicle (RV) Refrigerators Producing Area Distribution and Sales Area

Table 23. Players Recreational Vehicle (RV) Refrigerators Products Offered

Table 24. Recreational Vehicle (RV) Refrigerators Concentration Ratio (CR3, CR5 and CR10) & (2018-2023)

Table 25. New Products and Potential Entrants

Table 26. Mergers & Acquisitions, Expansion

Table 27. Global Recreational Vehicle (RV) Refrigerators Sales by Geographic Region (2018-2023) & (K Units)

Table 28. Global Recreational Vehicle (RV) Refrigerators Sales Market Share Geographic Region (2018-2023)

Table 29. Global Recreational Vehicle (RV) Refrigerators Revenue by Geographic Region (2018-2023) & (\$ millions)

Table 30. Global Recreational Vehicle (RV) Refrigerators Revenue Market Share by Geographic Region (2018-2023)

Table 31. Global Recreational Vehicle (RV) Refrigerators Sales by Country/Region (2018-2023) & (K Units)

Table 32. Global Recreational Vehicle (RV) Refrigerators Sales Market Share by Country/Region (2018-2023)

Table 33. Global Recreational Vehicle (RV) Refrigerators Revenue by Country/Region (2018-2023) & (\$ millions)

Table 34. Global Recreational Vehicle (RV) Refrigerators Revenue Market Share by Country/Region (2018-2023)

Table 35. Americas Recreational Vehicle (RV) Refrigerators Sales by Country (2018-2023) & (K Units)

Table 36. Americas Recreational Vehicle (RV) Refrigerators Sales Market Share by Country (2018-2023)

Table 37. Americas Recreational Vehicle (RV) Refrigerators Revenue by Country (2018-2023) & (\$ Millions)

Table 38. Americas Recreational Vehicle (RV) Refrigerators Revenue Market Share by Country (2018-2023)

Table 39. Americas Recreational Vehicle (RV) Refrigerators Sales by Type (2018-2023) & (K Units)

Table 40. Americas Recreational Vehicle (RV) Refrigerators Sales by Application (2018-2023) & (K Units)

Table 41. APAC Recreational Vehicle (RV) Refrigerators Sales by Region (2018-2023)



& (K Units)

Table 42. APAC Recreational Vehicle (RV) Refrigerators Sales Market Share by Region (2018-2023)

Table 43. APAC Recreational Vehicle (RV) Refrigerators Revenue by Region (2018-2023) & (\$ Millions)

Table 44. APAC Recreational Vehicle (RV) Refrigerators Revenue Market Share by Region (2018-2023)

Table 45. APAC Recreational Vehicle (RV) Refrigerators Sales by Type (2018-2023) & (K Units)

Table 46. APAC Recreational Vehicle (RV) Refrigerators Sales by Application (2018-2023) & (K Units)

Table 47. Europe Recreational Vehicle (RV) Refrigerators Sales by Country (2018-2023) & (K Units)

Table 48. Europe Recreational Vehicle (RV) Refrigerators Sales Market Share by Country (2018-2023)

Table 49. Europe Recreational Vehicle (RV) Refrigerators Revenue by Country (2018-2023) & (\$ Millions)

Table 50. Europe Recreational Vehicle (RV) Refrigerators Revenue Market Share by Country (2018-2023)

Table 51. Europe Recreational Vehicle (RV) Refrigerators Sales by Type (2018-2023) & (K Units)

Table 52. Europe Recreational Vehicle (RV) Refrigerators Sales by Application (2018-2023) & (K Units)

Table 53. Middle East & Africa Recreational Vehicle (RV) Refrigerators Sales by Country (2018-2023) & (K Units)

Table 54. Middle East & Africa Recreational Vehicle (RV) Refrigerators Sales Market Share by Country (2018-2023)

Table 55. Middle East & Africa Recreational Vehicle (RV) Refrigerators Revenue by Country (2018-2023) & (\$ Millions)

Table 56. Middle East & Africa Recreational Vehicle (RV) Refrigerators Revenue Market Share by Country (2018-2023)

Table 57. Middle East & Africa Recreational Vehicle (RV) Refrigerators Sales by Type (2018-2023) & (K Units)

Table 58. Middle East & Africa Recreational Vehicle (RV) Refrigerators Sales by Application (2018-2023) & (K Units)

Table 59. Key Market Drivers & Growth Opportunities of Recreational Vehicle (RV) Refrigerators

Table 60. Key Market Challenges & Risks of Recreational Vehicle (RV) Refrigerators

Table 61. Key Industry Trends of Recreational Vehicle (RV) Refrigerators



- Table 62. Recreational Vehicle (RV) Refrigerators Raw Material
- Table 63. Key Suppliers of Raw Materials
- Table 64. Recreational Vehicle (RV) Refrigerators Distributors List
- Table 65. Recreational Vehicle (RV) Refrigerators Customer List
- Table 66. Global Recreational Vehicle (RV) Refrigerators Sales Forecast by Region (2024-2029) & (K Units)
- Table 67. Global Recreational Vehicle (RV) Refrigerators Revenue Forecast by Region (2024-2029) & (\$ millions)
- Table 68. Americas Recreational Vehicle (RV) Refrigerators Sales Forecast by Country (2024-2029) & (K Units)
- Table 69. Americas Recreational Vehicle (RV) Refrigerators Revenue Forecast by Country (2024-2029) & (\$ millions)
- Table 70. APAC Recreational Vehicle (RV) Refrigerators Sales Forecast by Region (2024-2029) & (K Units)
- Table 71. APAC Recreational Vehicle (RV) Refrigerators Revenue Forecast by Region (2024-2029) & (\$ millions)
- Table 72. Europe Recreational Vehicle (RV) Refrigerators Sales Forecast by Country (2024-2029) & (K Units)
- Table 73. Europe Recreational Vehicle (RV) Refrigerators Revenue Forecast by Country (2024-2029) & (\$ millions)
- Table 74. Middle East & Africa Recreational Vehicle (RV) Refrigerators Sales Forecast by Country (2024-2029) & (K Units)
- Table 75. Middle East & Africa Recreational Vehicle (RV) Refrigerators Revenue Forecast by Country (2024-2029) & (\$ millions)
- Table 76. Global Recreational Vehicle (RV) Refrigerators Sales Forecast by Type (2024-2029) & (K Units)
- Table 77. Global Recreational Vehicle (RV) Refrigerators Revenue Forecast by Type (2024-2029) & (\$ Millions)
- Table 78. Global Recreational Vehicle (RV) Refrigerators Sales Forecast by Application (2024-2029) & (K Units)
- Table 79. Global Recreational Vehicle (RV) Refrigerators Revenue Forecast by Application (2024-2029) & (\$ Millions)
- Table 80. Dometic Group AB Basic Information, Recreational Vehicle (RV) Refrigerators Manufacturing Base, Sales Area and Its Competitors
- Table 81. Dometic Group AB Recreational Vehicle (RV) Refrigerators Product Portfolios and Specifications
- Table 82. Dometic Group AB Recreational Vehicle (RV) Refrigerators Sales (K Units),
- Revenue (\$ Million), Price (US\$/Unit) and Gross Margin (2018-2023)
- Table 83. Dometic Group AB Main Business



Table 84. Dometic Group AB Latest Developments

Table 85. Norcold Basic Information, Recreational Vehicle (RV) Refrigerators

Manufacturing Base, Sales Area and Its Competitors

Table 86. Norcold Recreational Vehicle (RV) Refrigerators Product Portfolios and Specifications

Table 87. Norcold Recreational Vehicle (RV) Refrigerators Sales (K Units), Revenue (\$ Million), Price (US\$/Unit) and Gross Margin (2018-2023)

Table 88. Norcold Main Business

Table 89. Norcold Latest Developments

Table 90. Whynter LLC Basic Information, Recreational Vehicle (RV) Refrigerators

Manufacturing Base, Sales Area and Its Competitors

Table 91. Whynter LLC Recreational Vehicle (RV) Refrigerators Product Portfolios and Specifications

Table 92. Whynter LLC Recreational Vehicle (RV) Refrigerators Sales (K Units),

Revenue (\$ Million), Price (US\$/Unit) and Gross Margin (2018-2023)

Table 93. Whynter LLC Main Business

Table 94. Whynter LLC Latest Developments

Table 95. Avanti Products Basic Information, Recreational Vehicle (RV) Refrigerators Manufacturing Base, Sales Area and Its Competitors

Table 96. Avanti Products Recreational Vehicle (RV) Refrigerators Product Portfolios and Specifications

Table 97. Avanti Products Recreational Vehicle (RV) Refrigerators Sales (K Units),

Revenue (\$ Million), Price (US\$/Unit) and Gross Margin (2018-2023)

Table 98. Avanti Products Main Business

Table 99. Avanti Products Latest Developments

Table 100. Intirion Corporation Basic Information, Recreational Vehicle (RV)

Refrigerators Manufacturing Base, Sales Area and Its Competitors

Table 101. Intirion Corporation Recreational Vehicle (RV) Refrigerators Product

Portfolios and Specifications

Table 102. Intirion Corporation Recreational Vehicle (RV) Refrigerators Sales (K Units),

Revenue (\$ Million), Price (US\$/Unit) and Gross Margin (2018-2023)

Table 103. Intirion Corporation Main Business

Table 104. Intirion Corporation Latest Developments

Table 105. Felix Storch Basic Information, Recreational Vehicle (RV) Refrigerators

Manufacturing Base, Sales Area and Its Competitors

Table 106. Felix Storch Recreational Vehicle (RV) Refrigerators Product Portfolios and Specifications

Table 107. Felix Storch Recreational Vehicle (RV) Refrigerators Sales (K Units).

Revenue (\$ Million), Price (US\$/Unit) and Gross Margin (2018-2023)



Table 108. Felix Storch Main Business

Table 109. Felix Storch Latest Developments

Table 110. Nova Kool Manufacturing ULC Basic Information, Recreational Vehicle (RV)

Refrigerators Manufacturing Base, Sales Area and Its Competitors

Table 111. Nova Kool Manufacturing ULC Recreational Vehicle (RV) Refrigerators

Product Portfolios and Specifications

Table 112. Nova Kool Manufacturing ULC Recreational Vehicle (RV) Refrigerators

Sales (K Units), Revenue (\$ Million), Price (US\$/Unit) and Gross Margin (2018-2023)

Table 113. Nova Kool Manufacturing ULC Main Business

Table 114. Nova Kool Manufacturing ULC Latest Developments

Table 115. JC Refrigeration Basic Information, Recreational Vehicle (RV) Refrigerators

Manufacturing Base, Sales Area and Its Competitors

Table 116. JC Refrigeration Recreational Vehicle (RV) Refrigerators Product Portfolios and Specifications

Table 117. JC Refrigeration Recreational Vehicle (RV) Refrigerators Sales (K Units),

Revenue (\$ Million), Price (US\$/Unit) and Gross Margin (2018-2023)

Table 118. JC Refrigeration Main Business

Table 119. JC Refrigeration Latest Developments

Table 120. ICECO Basic Information, Recreational Vehicle (RV) Refrigerators

Manufacturing Base, Sales Area and Its Competitors

Table 121. ICECO Recreational Vehicle (RV) Refrigerators Product Portfolios and Specifications

Table 122. ICECO Recreational Vehicle (RV) Refrigerators Sales (K Units), Revenue (\$

Million), Price (US\$/Unit) and Gross Margin (2018-2023)

Table 123. ICECO Main Business

Table 124. ICECO Latest Developments

Table 125. Whirlpool Corporation Basic Information, Recreational Vehicle (RV)

Refrigerators Manufacturing Base, Sales Area and Its Competitors

Table 126. Whirlpool Corporation Recreational Vehicle (RV) Refrigerators Product

Portfolios and Specifications

Table 127. Whirlpool Corporation Recreational Vehicle (RV) Refrigerators Sales (K

Units), Revenue (\$ Million), Price (US\$/Unit) and Gross Margin (2018-2023)

Table 128. Whirlpool Corporation Main Business

Table 129. Whirlpool Corporation Latest Developments

Table 130. Living Direct Basic Information, Recreational Vehicle (RV) Refrigerators

Manufacturing Base, Sales Area and Its Competitors

Table 131. Living Direct Recreational Vehicle (RV) Refrigerators Product Portfolios and

Specifications

Table 132. Living Direct Recreational Vehicle (RV) Refrigerators Sales (K Units),



Revenue (\$ Million), Price (US\$/Unit) and Gross Margin (2018-2023)

Table 133. Living Direct Main Business

Table 134. Living Direct Latest Developments

Table 135. Koolatron Basic Information, Recreational Vehicle (RV) Refrigerators

Manufacturing Base, Sales Area and Its Competitors

Table 136. Koolatron Recreational Vehicle (RV) Refrigerators Product Portfolios and Specifications

Table 137. Koolatron Recreational Vehicle (RV) Refrigerators Sales (K Units), Revenue

(\$ Million), Price (US\$/Unit) and Gross Margin (2018-2023)

Table 138. Koolatron Main Business

Table 139. Koolatron Latest Developments

Table 140. Vitrifrigo Basic Information, Recreational Vehicle (RV) Refrigerators

Manufacturing Base, Sales Area and Its Competitors

Table 141. Vitrifrigo Recreational Vehicle (RV) Refrigerators Product Portfolios and Specifications

Table 142. Vitrifrigo Recreational Vehicle (RV) Refrigerators Sales (K Units), Revenue

(\$ Million), Price (US\$/Unit) and Gross Margin (2018-2023)

Table 143. Vitrifrigo Main Business

Table 144. Vitrifrigo Latest Developments

Table 145. hOmeLabs Basic Information, Recreational Vehicle (RV) Refrigerators

Manufacturing Base, Sales Area and Its Competitors

Table 146. hOmeLabs Recreational Vehicle (RV) Refrigerators Product Portfolios and Specifications

Table 147. hOmeLabs Recreational Vehicle (RV) Refrigerators Sales (K Units),

Revenue (\$ Million), Price (US\$/Unit) and Gross Margin (2018-2023)

Table 148. hOmeLabs Main Business

Table 149. hOmeLabs Latest Developments

Table 150. Vitrifrigo Basic Information, Recreational Vehicle (RV) Refrigerators

Manufacturing Base, Sales Area and Its Competitors

Table 151. Vitrifrigo Recreational Vehicle (RV) Refrigerators Product Portfolios and Specifications

Table 152. Vitrifrigo Recreational Vehicle (RV) Refrigerators Sales (K Units), Revenue

(\$ Million), Price (US\$/Unit) and Gross Margin (2018-2023)

Table 153. Vitrifrigo Main Business

Table 154. Vitrifrigo Latest Developments

Table 155. Smeta Basic Information, Recreational Vehicle (RV) Refrigerators

Manufacturing Base, Sales Area and Its Competitors

Table 156. Smeta Recreational Vehicle (RV) Refrigerators Product Portfolios and Specifications



Table 157. Smeta Recreational Vehicle (RV) Refrigerators Sales (K Units), Revenue (\$ Million), Price (US\$/Unit) and Gross Margin (2018-2023)

Table 158. Smeta Main Business

Table 159. Smeta Latest Developments

Table 160. Midea Basic Information, Recreational Vehicle (RV) Refrigerators

Manufacturing Base, Sales Area and Its Competitors

Table 161. Midea Recreational Vehicle (RV) Refrigerators Product Portfolios and Specifications

Table 162. Midea Recreational Vehicle (RV) Refrigerators Sales (K Units), Revenue (\$ Million), Price (US\$/Unit) and Gross Margin (2018-2023)

Table 163. Midea Main Business

Table 164. Midea Latest Developments



List Of Figures

LIST OF FIGURES

- Figure 1. Picture of Recreational Vehicle (RV) Refrigerators
- Figure 2. Recreational Vehicle (RV) Refrigerators Report Years Considered
- Figure 3. Research Objectives
- Figure 4. Research Methodology
- Figure 5. Research Process and Data Source
- Figure 6. Global Recreational Vehicle (RV) Refrigerators Sales Growth Rate 2018-2029 (K Units)
- Figure 7. Global Recreational Vehicle (RV) Refrigerators Revenue Growth Rate 2018-2029 (\$ Millions)
- Figure 8. Recreational Vehicle (RV) Refrigerators Sales by Region (2018, 2022 & 2029) & (\$ Millions)
- Figure 9. Product Picture of Single Door
- Figure 10. Product Picture of Double Door
- Figure 11. Product Picture of Triple Door
- Figure 12. Product Picture of Others
- Figure 13. Global Recreational Vehicle (RV) Refrigerators Sales Market Share by Type in 2022
- Figure 14. Global Recreational Vehicle (RV) Refrigerators Revenue Market Share by Type (2018-2023)
- Figure 15. Recreational Vehicle (RV) Refrigerators Consumed in Personal
- Figure 16. Global Recreational Vehicle (RV) Refrigerators Market: Personal (2018-2023) & (K Units)
- Figure 17. Recreational Vehicle (RV) Refrigerators Consumed in Commercial
- Figure 18. Global Recreational Vehicle (RV) Refrigerators Market: Commercial (2018-2023) & (K Units)
- Figure 19. Recreational Vehicle (RV) Refrigerators Consumed in Others
- Figure 20. Global Recreational Vehicle (RV) Refrigerators Market: Others (2018-2023) & (K Units)
- Figure 21. Global Recreational Vehicle (RV) Refrigerators Sales Market Share by Application (2022)
- Figure 22. Global Recreational Vehicle (RV) Refrigerators Revenue Market Share by Application in 2022
- Figure 23. Recreational Vehicle (RV) Refrigerators Sales Market by Company in 2022 (K Units)
- Figure 24. Global Recreational Vehicle (RV) Refrigerators Sales Market Share by



Company in 2022

Figure 25. Recreational Vehicle (RV) Refrigerators Revenue Market by Company in 2022 (\$ Million)

Figure 26. Global Recreational Vehicle (RV) Refrigerators Revenue Market Share by Company in 2022

Figure 27. Global Recreational Vehicle (RV) Refrigerators Sales Market Share by Geographic Region (2018-2023)

Figure 28. Global Recreational Vehicle (RV) Refrigerators Revenue Market Share by Geographic Region in 2022

Figure 29. Americas Recreational Vehicle (RV) Refrigerators Sales 2018-2023 (K Units)

Figure 30. Americas Recreational Vehicle (RV) Refrigerators Revenue 2018-2023 (\$ Millions)

Figure 31. APAC Recreational Vehicle (RV) Refrigerators Sales 2018-2023 (K Units)

Figure 32. APAC Recreational Vehicle (RV) Refrigerators Revenue 2018-2023 (\$ Millions)

Figure 33. Europe Recreational Vehicle (RV) Refrigerators Sales 2018-2023 (K Units)

Figure 34. Europe Recreational Vehicle (RV) Refrigerators Revenue 2018-2023 (\$ Millions)

Figure 35. Middle East & Africa Recreational Vehicle (RV) Refrigerators Sales 2018-2023 (K Units)

Figure 36. Middle East & Africa Recreational Vehicle (RV) Refrigerators Revenue 2018-2023 (\$ Millions)

Figure 37. Americas Recreational Vehicle (RV) Refrigerators Sales Market Share by Country in 2022

Figure 38. Americas Recreational Vehicle (RV) Refrigerators Revenue Market Share by Country in 2022

Figure 39. Americas Recreational Vehicle (RV) Refrigerators Sales Market Share by Type (2018-2023)

Figure 40. Americas Recreational Vehicle (RV) Refrigerators Sales Market Share by Application (2018-2023)

Figure 41. United States Recreational Vehicle (RV) Refrigerators Revenue Growth 2018-2023 (\$ Millions)

Figure 42. Canada Recreational Vehicle (RV) Refrigerators Revenue Growth 2018-2023 (\$ Millions)

Figure 43. Mexico Recreational Vehicle (RV) Refrigerators Revenue Growth 2018-2023 (\$ Millions)

Figure 44. Brazil Recreational Vehicle (RV) Refrigerators Revenue Growth 2018-2023 (\$ Millions)

Figure 45. APAC Recreational Vehicle (RV) Refrigerators Sales Market Share by



Region in 2022

Figure 46. APAC Recreational Vehicle (RV) Refrigerators Revenue Market Share by Regions in 2022

Figure 47. APAC Recreational Vehicle (RV) Refrigerators Sales Market Share by Type (2018-2023)

Figure 48. APAC Recreational Vehicle (RV) Refrigerators Sales Market Share by Application (2018-2023)

Figure 49. China Recreational Vehicle (RV) Refrigerators Revenue Growth 2018-2023 (\$ Millions)

Figure 50. Japan Recreational Vehicle (RV) Refrigerators Revenue Growth 2018-2023 (\$ Millions)

Figure 51. South Korea Recreational Vehicle (RV) Refrigerators Revenue Growth 2018-2023 (\$ Millions)

Figure 52. Southeast Asia Recreational Vehicle (RV) Refrigerators Revenue Growth 2018-2023 (\$ Millions)

Figure 53. India Recreational Vehicle (RV) Refrigerators Revenue Growth 2018-2023 (\$ Millions)

Figure 54. Australia Recreational Vehicle (RV) Refrigerators Revenue Growth 2018-2023 (\$ Millions)

Figure 55. China Taiwan Recreational Vehicle (RV) Refrigerators Revenue Growth 2018-2023 (\$ Millions)

Figure 56. Europe Recreational Vehicle (RV) Refrigerators Sales Market Share by Country in 2022

Figure 57. Europe Recreational Vehicle (RV) Refrigerators Revenue Market Share by Country in 2022

Figure 58. Europe Recreational Vehicle (RV) Refrigerators Sales Market Share by Type (2018-2023)

Figure 59. Europe Recreational Vehicle (RV) Refrigerators Sales Market Share by Application (2018-2023)

Figure 60. Germany Recreational Vehicle (RV) Refrigerators Revenue Growth 2018-2023 (\$ Millions)

Figure 61. France Recreational Vehicle (RV) Refrigerators Revenue Growth 2018-2023 (\$ Millions)

Figure 62. UK Recreational Vehicle (RV) Refrigerators Revenue Growth 2018-2023 (\$ Millions)

Figure 63. Italy Recreational Vehicle (RV) Refrigerators Revenue Growth 2018-2023 (\$ Millions)

Figure 64. Russia Recreational Vehicle (RV) Refrigerators Revenue Growth 2018-2023 (\$ Millions)



Figure 65. Middle East & Africa Recreational Vehicle (RV) Refrigerators Sales Market Share by Country in 2022

Figure 66. Middle East & Africa Recreational Vehicle (RV) Refrigerators Revenue Market Share by Country in 2022

Figure 67. Middle East & Africa Recreational Vehicle (RV) Refrigerators Sales Market Share by Type (2018-2023)

Figure 68. Middle East & Africa Recreational Vehicle (RV) Refrigerators Sales Market Share by Application (2018-2023)

Figure 69. Egypt Recreational Vehicle (RV) Refrigerators Revenue Growth 2018-2023 (\$ Millions)

Figure 70. South Africa Recreational Vehicle (RV) Refrigerators Revenue Growth 2018-2023 (\$ Millions)

Figure 71. Israel Recreational Vehicle (RV) Refrigerators Revenue Growth 2018-2023 (\$ Millions)

Figure 72. Turkey Recreational Vehicle (RV) Refrigerators Revenue Growth 2018-2023 (\$ Millions)

Figure 73. GCC Country Recreational Vehicle (RV) Refrigerators Revenue Growth 2018-2023 (\$ Millions)

Figure 74. Manufacturing Cost Structure Analysis of Recreational Vehicle (RV) Refrigerators in 2022

Figure 75. Manufacturing Process Analysis of Recreational Vehicle (RV) Refrigerators

Figure 76. Industry Chain Structure of Recreational Vehicle (RV) Refrigerators

Figure 77. Channels of Distribution

Figure 78. Global Recreational Vehicle (RV) Refrigerators Sales Market Forecast by Region (2024-2029)

Figure 79. Global Recreational Vehicle (RV) Refrigerators Revenue Market Share Forecast by Region (2024-2029)

Figure 80. Global Recreational Vehicle (RV) Refrigerators Sales Market Share Forecast by Type (2024-2029)

Figure 81. Global Recreational Vehicle (RV) Refrigerators Revenue Market Share Forecast by Type (2024-2029)

Figure 82. Global Recreational Vehicle (RV) Refrigerators Sales Market Share Forecast by Application (2024-2029)

Figure 83. Global Recreational Vehicle (RV) Refrigerators Revenue Market Share Forecast by Application (2024-2029)



I would like to order

Product name: Global Recreational Vehicle (RV) Refrigerators Market Growth 2023-2029

Product link: https://marketpublishers.com/r/G65E12E25D8BEN.html

Price: US\$ 3,660.00 (Single User License / Electronic Delivery)

If you want to order Corporate License or Hard Copy, please, contact our Customer

Service:

info@marketpublishers.com

Payment

First name:

To pay by Credit Card (Visa, MasterCard, American Express, PayPal), please, click button on product page https://marketpublishers.com/r/G65E12E25D8BEN.html

To pay by Wire Transfer, please, fill in your contact details in the form below:

Last name:	
Email:	
Company:	
Address:	
City:	
Zip code:	
Country:	
Tel:	
Fax:	
Your message:	
	**All fields are required
	Custumer signature

Please, note that by ordering from marketpublishers.com you are agreeing to our Terms & Conditions at https://marketpublishers.com/docs/terms.html

To place an order via fax simply print this form, fill in the information below and fax the completed form to +44 20 7900 3970