

# **Global Rebar Cutting Tools Market Growth 2019-2024**

https://marketpublishers.com/r/G0A4793F3AAEN.html

Date: March 2019

Pages: 165

Price: US\$ 3,660.00 (Single User License)

ID: G0A4793F3AAEN

# **Abstracts**

The report requires updating with new data and is sent in 48 hours after order is placed.

Rebar Cutting Tool is a tool used to cut steel bars. There are generally automatic steel bar cutting machines and semi-automatic steel cutting machines. It is one of the indispensable equipments for steel bar processing. It is mainly used for the fixed length cutting of steel bars in buildings, bridges, tunnels, power stations, large water conservancy projects, etc. Compared with other cutting equipment, the steel bar cutting machine has the characteristics of light weight, low energy consumption, reliable operation and high efficiency. Therefore, it has been gradually adopted by mechanical processing and small rolling mills in recent years.

According to this study, over the next five years the Rebar Cutting Tools market will register a xx% CAGR in terms of revenue, the global market size will reach US\$ xx million by 2024, from US\$ xx million in 2019. In particular, this report presents the global market share (sales and revenue) of key companies in Rebar Cutting Tools business, shared in Chapter 3.

This report presents a comprehensive overview, market shares, and growth opportunities of Rebar Cutting Tools market by product type, application, key manufacturers and key regions and countries.

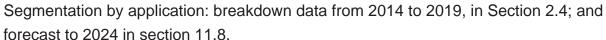
This study considers the Rebar Cutting Tools value and volume generated from the sales of the following segments:

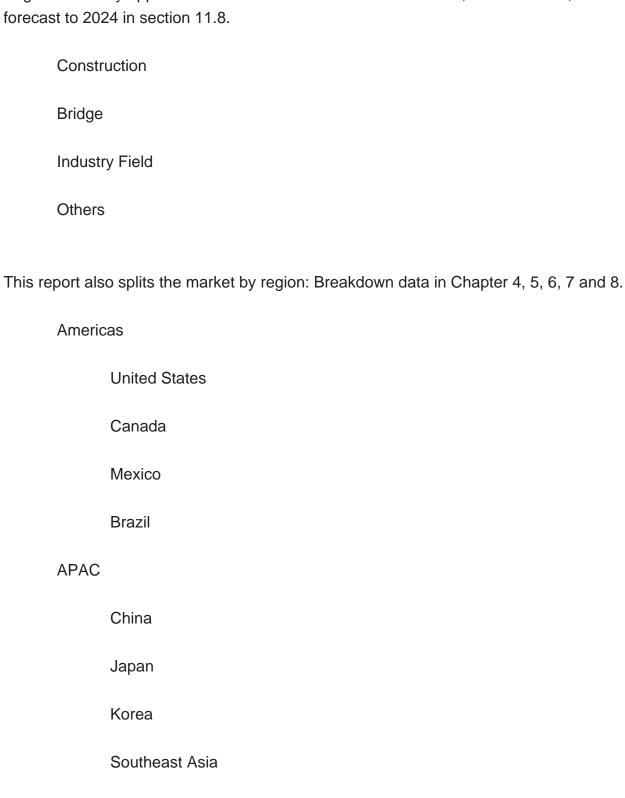
Segmentation by product type: breakdown data from 2014 to 2019, in Section 2.3; and forecast to 2024 in section 11.7.

Electric



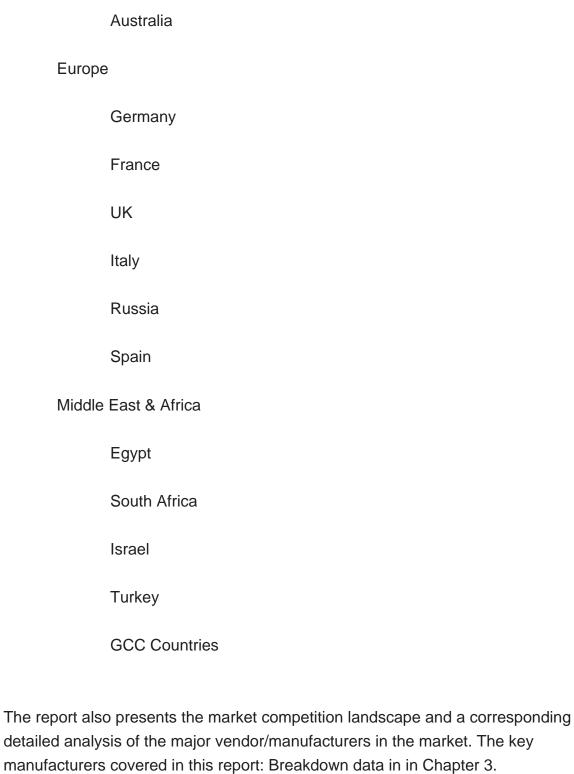
# Hydraulic





India





Bosch

Hitachi

MCC USA Inc





Research objectives



To study and analyze the global Rebar Cutting Tools consumption (value & volume) by key regions/countries, product type and application, history data from 2014 to 2018, and forecast to 2024.

To understand the structure of Rebar Cutting Tools market by identifying its various subsegments.

Focuses on the key global Rebar Cutting Tools manufacturers, to define, describe and analyze the sales volume, value, market share, market competition landscape, SWOT analysis and development plans in next few years.

To analyze the Rebar Cutting Tools with respect to individual growth trends, future prospects, and their contribution to the total market.

To share detailed information about the key factors influencing the growth of the market (growth potential, opportunities, drivers, industry-specific challenges and risks).

To project the consumption of Rebar Cutting Tools submarkets, with respect to key regions (along with their respective key countries).

To analyze competitive developments such as expansions, agreements, new product launches, and acquisitions in the market.

To strategically profile the key players and comprehensively analyze their growth strategies.



# **Contents**

### 2019-2024 GLOBAL REBAR CUTTING TOOLS CONSUMPTION MARKET REPORT

### 1 SCOPE OF THE REPORT

- 1.1 Market Introduction
- 1.2 Research Objectives
- 1.3 Years Considered
- 1.4 Market Research Methodology
- 1.5 Economic Indicators
- 1.6 Currency Considered

# **2 EXECUTIVE SUMMARY**

- 2.1 World Market Overview
- 2.1.1 Global Rebar Cutting Tools Consumption 2014-2024
- 2.1.2 Rebar Cutting Tools Consumption CAGR by Region
- 2.2 Rebar Cutting Tools Segment by Type
  - 2.2.1 Electric
  - 2.2.2 Hydraulic
- 2.3 Rebar Cutting Tools Consumption by Type
  - 2.3.1 Global Rebar Cutting Tools Consumption Market Share by Type (2014-2019)
  - 2.3.2 Global Rebar Cutting Tools Revenue and Market Share by Type (2014-2019)
  - 2.3.3 Global Rebar Cutting Tools Sale Price by Type (2014-2019)
- 2.4 Rebar Cutting Tools Segment by Application
  - 2.4.1 Construction
  - 2.4.2 Bridge
  - 2.4.3 Industry Field
  - 2.4.4 Others
- 2.5 Rebar Cutting Tools Consumption by Application
- 2.5.1 Global Rebar Cutting Tools Consumption Market Share by Application (2014-2019)
  - 2.5.2 Global Rebar Cutting Tools Value and Market Share by Application (2014-2019)
  - 2.5.3 Global Rebar Cutting Tools Sale Price by Application (2014-2019)

# **3 GLOBAL REBAR CUTTING TOOLS BY PLAYERS**

3.1 Global Rebar Cutting Tools Sales Market Share by Players



- 3.1.1 Global Rebar Cutting Tools Sales by Players (2017-2019)
- 3.1.2 Global Rebar Cutting Tools Sales Market Share by Players (2017-2019)
- 3.2 Global Rebar Cutting Tools Revenue Market Share by Players
  - 3.2.1 Global Rebar Cutting Tools Revenue by Players (2017-2019)
  - 3.2.2 Global Rebar Cutting Tools Revenue Market Share by Players (2017-2019)
- 3.3 Global Rebar Cutting Tools Sale Price by Players
- 3.4 Global Rebar Cutting Tools Manufacturing Base Distribution, Sales Area, Product Types by Players
- 3.4.1 Global Rebar Cutting Tools Manufacturing Base Distribution and Sales Area by Players
  - 3.4.2 Players Rebar Cutting Tools Products Offered
- 3.5 Market Concentration Rate Analysis
  - 3.5.1 Competition Landscape Analysis
  - 3.5.2 Concentration Ratio (CR3, CR5 and CR10) (2017-2019)
- 3.6 New Products and Potential Entrants
- 3.7 Mergers & Acquisitions, Expansion

#### **4 REBAR CUTTING TOOLS BY REGIONS**

- 4.1 Rebar Cutting Tools by Regions
  - 4.1.1 Global Rebar Cutting Tools Consumption by Regions
  - 4.1.2 Global Rebar Cutting Tools Value by Regions
- 4.2 Americas Rebar Cutting Tools Consumption Growth
- 4.3 APAC Rebar Cutting Tools Consumption Growth
- 4.4 Europe Rebar Cutting Tools Consumption Growth
- 4.5 Middle East & Africa Rebar Cutting Tools Consumption Growth

### **5 AMERICAS**

- 5.1 Americas Rebar Cutting Tools Consumption by Countries
  - 5.1.1 Americas Rebar Cutting Tools Consumption by Countries (2014-2019)
- 5.1.2 Americas Rebar Cutting Tools Value by Countries (2014-2019)
- 5.2 Americas Rebar Cutting Tools Consumption by Type
- 5.3 Americas Rebar Cutting Tools Consumption by Application
- 5.4 United States
- 5.5 Canada
- 5.6 Mexico
- 5.7 Key Economic Indicators of Few Americas Countries



### 6 APAC

- 6.1 APAC Rebar Cutting Tools Consumption by Countries
  - 6.1.1 APAC Rebar Cutting Tools Consumption by Countries (2014-2019)
  - 6.1.2 APAC Rebar Cutting Tools Value by Countries (2014-2019)
- 6.2 APAC Rebar Cutting Tools Consumption by Type
- 6.3 APAC Rebar Cutting Tools Consumption by Application
- 6.4 China
- 6.5 Japan
- 6.6 Korea
- 6.7 Southeast Asia
- 6.8 India
- 6.9 Australia
- 6.10 Key Economic Indicators of Few APAC Countries

#### **7 EUROPE**

- 7.1 Europe Rebar Cutting Tools by Countries
  - 7.1.1 Europe Rebar Cutting Tools Consumption by Countries (2014-2019)
  - 7.1.2 Europe Rebar Cutting Tools Value by Countries (2014-2019)
- 7.2 Europe Rebar Cutting Tools Consumption by Type
- 7.3 Europe Rebar Cutting Tools Consumption by Application
- 7.4 Germany
- 7.5 France
- 7.6 UK
- 7.7 Italy
- 7.8 Russia
- 7.9 Spain
- 7.10 Key Economic Indicators of Few Europe Countries

# **8 MIDDLE EAST & AFRICA**

- 8.1 Middle East & Africa Rebar Cutting Tools by Countries
- 8.1.1 Middle East & Africa Rebar Cutting Tools Consumption by Countries (2014-2019)
- 8.1.2 Middle East & Africa Rebar Cutting Tools Value by Countries (2014-2019)
- 8.2 Middle East & Africa Rebar Cutting Tools Consumption by Type
- 8.3 Middle East & Africa Rebar Cutting Tools Consumption by Application
- 8.4 Egypt



- 8.5 South Africa
- 8.6 Israel
- 8.7 Turkey
- 8.8 GCC Countries

# 9 MARKET DRIVERS, CHALLENGES AND TRENDS

- 9.1 Market Drivers and Impact
  - 9.1.1 Growing Demand from Key Regions
  - 9.1.2 Growing Demand from Key Applications and Potential Industries
- 9.2 Market Challenges and Impact
- 9.3 Market Trends

# 10 MARKETING, DISTRIBUTORS AND CUSTOMER

- 10.1 Sales Channel
  - 10.1.1 Direct Channels
  - 10.1.2 Indirect Channels
- 10.2 Rebar Cutting Tools Distributors
- 10.3 Rebar Cutting Tools Customer

# 11 GLOBAL REBAR CUTTING TOOLS MARKET FORECAST

- 11.1 Global Rebar Cutting Tools Consumption Forecast (2019-2024)
- 11.2 Global Rebar Cutting Tools Forecast by Regions
  - 11.2.1 Global Rebar Cutting Tools Forecast by Regions (2019-2024)
  - 11.2.2 Global Rebar Cutting Tools Value Forecast by Regions (2019-2024)
  - 11.2.3 Americas Consumption Forecast
  - 11.2.4 APAC Consumption Forecast
  - 11.2.5 Europe Consumption Forecast
  - 11.2.6 Middle East & Africa Consumption Forecast
- 11.3 Americas Forecast by Countries
  - 11.3.1 United States Market Forecast
  - 11.3.2 Canada Market Forecast
  - 11.3.3 Mexico Market Forecast
  - 11.3.4 Brazil Market Forecast
- 11.4 APAC Forecast by Countries
- 11.4.1 China Market Forecast
- 11.4.2 Japan Market Forecast



- 11.4.3 Korea Market Forecast
- 11.4.4 Southeast Asia Market Forecast
- 11.4.5 India Market Forecast
- 11.4.6 Australia Market Forecast
- 11.5 Europe Forecast by Countries
  - 11.5.1 Germany Market Forecast
  - 11.5.2 France Market Forecast
  - 11.5.3 UK Market Forecast
  - 11.5.4 Italy Market Forecast
  - 11.5.5 Russia Market Forecast
  - 11.5.6 Spain Market Forecast
- 11.6 Middle East & Africa Forecast by Countries
  - 11.6.1 Egypt Market Forecast
  - 11.6.2 South Africa Market Forecast
  - 11.6.3 Israel Market Forecast
  - 11.6.4 Turkey Market Forecast
- 11.6.5 GCC Countries Market Forecast
- 11.7 Global Rebar Cutting Tools Forecast by Type
- 11.8 Global Rebar Cutting Tools Forecast by Application

# 12 KEY PLAYERS ANALYSIS

- 12.1 Bosch
  - 12.1.1 Company Details
  - 12.1.2 Rebar Cutting Tools Product Offered
  - 12.1.3 Bosch Rebar Cutting Tools Sales, Revenue, Price and Gross Margin
- (2017-2019)
  - 12.1.4 Main Business Overview
  - 12.1.5 Bosch News
- 12.2 Hitachi
  - 12.2.1 Company Details
  - 12.2.2 Rebar Cutting Tools Product Offered
- 12.2.3 Hitachi Rebar Cutting Tools Sales, Revenue, Price and Gross Margin
- (2017-2019)
  - 12.2.4 Main Business Overview
  - 12.2.5 Hitachi News
- 12.3 MCC USA Inc
  - 12.3.1 Company Details
  - 12.3.2 Rebar Cutting Tools Product Offered



- 12.3.3 MCC USA Inc Rebar Cutting Tools Sales, Revenue, Price and Gross Margin (2017-2019)
  - 12.3.4 Main Business Overview
  - 12.3.5 MCC USA Inc News
- 12.4 Diamond Products
  - 12.4.1 Company Details
  - 12.4.2 Rebar Cutting Tools Product Offered
- 12.4.3 Diamond Products Rebar Cutting Tools Sales, Revenue, Price and Gross

Margin (2017-2019)

- 12.4.4 Main Business Overview
- 12.4.5 Diamond Products News
- 12.5 TOYO KENSETSU KOHKI CO
  - 12.5.1 Company Details
  - 12.5.2 Rebar Cutting Tools Product Offered
- 12.5.3 TOYO KENSETSU KOHKI CO Rebar Cutting Tools Sales, Revenue, Price and Gross Margin (2017-2019)
  - 12.5.4 Main Business Overview
  - 12.5.5 TOYO KENSETSU KOHKI CO News
- 12.6 Fascut
  - 12.6.1 Company Details
  - 12.6.2 Rebar Cutting Tools Product Offered
  - 12.6.3 Fascut Rebar Cutting Tools Sales, Revenue, Price and Gross Margin
- (2017-2019)
  - 12.6.4 Main Business Overview
  - 12.6.5 Fascut News
- **12.7 Iwiss** 
  - 12.7.1 Company Details
  - 12.7.2 Rebar Cutting Tools Product Offered
  - 12.7.3 Iwiss Rebar Cutting Tools Sales, Revenue, Price and Gross Margin
- (2017-2019)
  - 12.7.4 Main Business Overview
  - 12.7.5 Iwiss News
- 12.8 Rothenberger
  - 12.8.1 Company Details
  - 12.8.2 Rebar Cutting Tools Product Offered
- 12.8.3 Rothenberger Rebar Cutting Tools Sales, Revenue, Price and Gross Margin (2017-2019)
  - 12.8.4 Main Business Overview
  - 12.8.5 Rothenberger News



- 12.9 BN Products
  - 12.9.1 Company Details
  - 12.9.2 Rebar Cutting Tools Product Offered
- 12.9.3 BN Products Rebar Cutting Tools Sales, Revenue, Price and Gross Margin (2017-2019)
  - 12.9.4 Main Business Overview
  - 12.9.5 BN Products News
- 12.10 JET Tools
  - 12.10.1 Company Details
  - 12.10.2 Rebar Cutting Tools Product Offered
- 12.10.3 JET Tools Rebar Cutting Tools Sales, Revenue, Price and Gross Margin (2017-2019)
  - 12.10.4 Main Business Overview
  - 12.10.5 JET Tools News
- 12.11 ICS Cutting Tools
- 12.12 Ma'anshan Chende Machinery Technology
- 12.13 KW-hydraulic
- 12.14 Innovative Cutting Tool Solutions
- **12.15 GENSCO**
- 12.16 Zhongshen Construction Engineering Machinery Co., Ltd.
- 12.17 Tianjin Yinfneg Machinery Co., Ltd
- 12.18 China Coal

# 13 RESEARCH FINDINGS AND CONCLUSION



# **List Of Tables**

#### LIST OF TABLES AND FIGURES

Figure Picture of Rebar Cutting Tools

Table Product Specifications of Rebar Cutting Tools

Figure Rebar Cutting Tools Report Years Considered

Figure Market Research Methodology

Figure Global Rebar Cutting Tools Consumption Growth Rate 2014-2024 (K Units)

Figure Global Rebar Cutting Tools Value Growth Rate 2014-2024 (\$ Millions)

Table Rebar Cutting Tools Consumption CAGR by Region 2014-2024 (\$ Millions)

Figure Product Picture of Electric

Table Major Players of Electric

Figure Product Picture of Hydraulic

Table Major Players of Hydraulic

Table Global Consumption Sales by Type (2014-2019)

Table Global Rebar Cutting Tools Consumption Market Share by Type (2014-2019)

Figure Global Rebar Cutting Tools Consumption Market Share by Type (2014-2019)

Table Global Rebar Cutting Tools Revenue by Type (2014-2019) (\$ million)

Table Global Rebar Cutting Tools Value Market Share by Type (2014-2019) (\$ Millions)

Figure Global Rebar Cutting Tools Value Market Share by Type (2014-2019)

Table Global Rebar Cutting Tools Sale Price by Type (2014-2019)

Figure Rebar Cutting Tools Consumed in Construction

Figure Global Rebar Cutting Tools Market: Construction (2014-2019) (K Units)

Figure Global Rebar Cutting Tools Market: Construction (2014-2019) (\$ Millions)

Figure Global Construction YoY Growth (\$ Millions)

Figure Rebar Cutting Tools Consumed in Bridge

Figure Global Rebar Cutting Tools Market: Bridge (2014-2019) (K Units)

Figure Global Rebar Cutting Tools Market: Bridge (2014-2019) (\$ Millions)

Figure Global Bridge YoY Growth (\$ Millions)

Figure Rebar Cutting Tools Consumed in Industry Field

Figure Global Rebar Cutting Tools Market: Industry Field (2014-2019) (K Units)

Figure Global Rebar Cutting Tools Market: Industry Field (2014-2019) (\$ Millions)

Figure Global Industry Field YoY Growth (\$ Millions)

Figure Rebar Cutting Tools Consumed in Others

Figure Global Rebar Cutting Tools Market: Others (2014-2019) (K Units)

Figure Global Rebar Cutting Tools Market: Others (2014-2019) (\$ Millions)

Figure Global Others YoY Growth (\$ Millions)

Table Global Consumption Sales by Application (2014-2019)



Table Global Rebar Cutting Tools Consumption Market Share by Application (2014-2019)

Figure Global Rebar Cutting Tools Consumption Market Share by Application (2014-2019)

Table Global Rebar Cutting Tools Value by Application (2014-2019)

Table Global Rebar Cutting Tools Value Market Share by Application (2014-2019)

Figure Global Rebar Cutting Tools Value Market Share by Application (2014-2019)

Table Global Rebar Cutting Tools Sale Price by Application (2014-2019)

Table Global Rebar Cutting Tools Sales by Players (2017-2019) (K Units)

Table Global Rebar Cutting Tools Sales Market Share by Players (2017-2019)

Figure Global Rebar Cutting Tools Sales Market Share by Players in 2017

Figure Global Rebar Cutting Tools Sales Market Share by Players in 2018

Table Global Rebar Cutting Tools Revenue by Players (2017-2019) (\$ Millions)

Table Global Rebar Cutting Tools Revenue Market Share by Players (2017-2019)

Figure Global Rebar Cutting Tools Revenue Market Share by Players in 2017

Figure Global Rebar Cutting Tools Revenue Market Share by Players in 2018

Table Global Rebar Cutting Tools Sale Price by Players (2017-2019)

Figure Global Rebar Cutting Tools Sale Price by Players in 2018

Table Global Rebar Cutting Tools Manufacturing Base Distribution and Sales Area by Players

Table Players Rebar Cutting Tools Products Offered

Table Rebar Cutting Tools Concentration Ratio (CR3, CR5 and CR10) (2017-2019)

Table Global Rebar Cutting Tools Consumption by Regions 2014-2019 (K Units)

Table Global Rebar Cutting Tools Consumption Market Share by Regions 2014-2019

Figure Global Rebar Cutting Tools Consumption Market Share by Regions 2014-2019

Table Global Rebar Cutting Tools Value by Regions 2014-2019 (\$ Millions)

Table Global Rebar Cutting Tools Value Market Share by Regions 2014-2019

Figure Global Rebar Cutting Tools Value Market Share by Regions 2014-2019

Figure Americas Rebar Cutting Tools Consumption 2014-2019 (K Units)

Figure Americas Rebar Cutting Tools Value 2014-2019 (\$ Millions)

Figure APAC Rebar Cutting Tools Consumption 2014-2019 (K Units)

Figure APAC Rebar Cutting Tools Value 2014-2019 (\$ Millions)

Figure Europe Rebar Cutting Tools Consumption 2014-2019 (K Units)

Figure Europe Rebar Cutting Tools Value 2014-2019 (\$ Millions)

Figure Middle East & Africa Rebar Cutting Tools Consumption 2014-2019 (K Units)

Figure Middle East & Africa Rebar Cutting Tools Value 2014-2019 (\$ Millions)

Table Americas Rebar Cutting Tools Consumption by Countries (2014-2019) (K Units)

Table Americas Rebar Cutting Tools Consumption Market Share by Countries (2014-2019)



Figure Americas Rebar Cutting Tools Consumption Market Share by Countries in 2018
Table Americas Rebar Cutting Tools Value by Countries (2014-2019) (\$ Millions)
Table Americas Rebar Cutting Tools Value Market Share by Countries (2014-2019)
Figure Americas Rebar Cutting Tools Value Market Share by Countries in 2018
Table Americas Rebar Cutting Tools Consumption by Type (2014-2019) (K Units)
Table Americas Rebar Cutting Tools Consumption Market Share by Type (2014-2019)
Figure Americas Rebar Cutting Tools Consumption Market Share by Type in 2018
Table Americas Rebar Cutting Tools Consumption by Application (2014-2019) (K Units)
Table Americas Rebar Cutting Tools Consumption Market Share by Application (2014-2019)

Figure Americas Rebar Cutting Tools Consumption Market Share by Application in 2018 Figure United States Rebar Cutting Tools Consumption Growth 2014-2019 (K Units) Figure United States Rebar Cutting Tools Value Growth 2014-2019 (\$ Millions) Figure Canada Rebar Cutting Tools Consumption Growth 2014-2019 (K Units) Figure Canada Rebar Cutting Tools Value Growth 2014-2019 (\$ Millions) Figure Mexico Rebar Cutting Tools Consumption Growth 2014-2019 (K Units) Figure Mexico Rebar Cutting Tools Value Growth 2014-2019 (\$ Millions) Table APAC Rebar Cutting Tools Consumption by Countries (2014-2019) (K Units) Table APAC Rebar Cutting Tools Consumption Market Share by Countries (2014-2019) Figure APAC Rebar Cutting Tools Consumption Market Share by Countries in 2018 Table APAC Rebar Cutting Tools Value by Countries (2014-2019) (\$ Millions) Table APAC Rebar Cutting Tools Value Market Share by Countries (2014-2019) Figure APAC Rebar Cutting Tools Value Market Share by Countries in 2018 Table APAC Rebar Cutting Tools Consumption by Type (2014-2019) (K Units) Table APAC Rebar Cutting Tools Consumption Market Share by Type (2014-2019) Figure APAC Rebar Cutting Tools Consumption Market Share by Type in 2018 Table APAC Rebar Cutting Tools Consumption by Application (2014-2019) (K Units) Table APAC Rebar Cutting Tools Consumption Market Share by Application (2014-2019)

Figure APAC Rebar Cutting Tools Consumption Market Share by Application in 2018

Figure China Rebar Cutting Tools Consumption Growth 2014-2019 (K Units)

Figure China Rebar Cutting Tools Value Growth 2014-2019 (\$ Millions)

Figure Japan Rebar Cutting Tools Consumption Growth 2014-2019 (K Units)

Figure Japan Rebar Cutting Tools Value Growth 2014-2019 (\$ Millions)

Figure Korea Rebar Cutting Tools Consumption Growth 2014-2019 (K Units)

Figure Korea Rebar Cutting Tools Value Growth 2014-2019 (\$ Millions)

Figure Southeast Asia Rebar Cutting Tools Consumption Growth 2014-2019 (K Units)

Figure Southeast Asia Rebar Cutting Tools Value Growth 2014-2019 (\$ Millions)

Figure India Rebar Cutting Tools Consumption Growth 2014-2019 (K Units)



Figure India Rebar Cutting Tools Value Growth 2014-2019 (\$ Millions)

Figure Australia Rebar Cutting Tools Consumption Growth 2014-2019 (K Units)

Figure Australia Rebar Cutting Tools Value Growth 2014-2019 (\$ Millions)

Table Europe Rebar Cutting Tools Consumption by Countries (2014-2019) (K Units)

Table Europe Rebar Cutting Tools Consumption Market Share by Countries (2014-2019)

Figure Europe Rebar Cutting Tools Consumption Market Share by Countries in 2018

Table Europe Rebar Cutting Tools Value by Countries (2014-2019) (\$ Millions)

Table Europe Rebar Cutting Tools Value Market Share by Countries (2014-2019)

Figure Europe Rebar Cutting Tools Value Market Share by Countries in 2018

Table Europe Rebar Cutting Tools Consumption by Type (2014-2019) (K Units)

Table Europe Rebar Cutting Tools Consumption Market Share by Type (2014-2019)

Figure Europe Rebar Cutting Tools Consumption Market Share by Type in 2018

Table Europe Rebar Cutting Tools Consumption by Application (2014-2019) (K Units)

Table Europe Rebar Cutting Tools Consumption Market Share by Application (2014-2019)

Figure Europe Rebar Cutting Tools Consumption Market Share by Application in 2018

Figure Germany Rebar Cutting Tools Consumption Growth 2014-2019 (K Units)

Figure Germany Rebar Cutting Tools Value Growth 2014-2019 (\$ Millions)

Figure France Rebar Cutting Tools Consumption Growth 2014-2019 (K Units)

Figure France Rebar Cutting Tools Value Growth 2014-2019 (\$ Millions)

Figure UK Rebar Cutting Tools Consumption Growth 2014-2019 (K Units)

Figure UK Rebar Cutting Tools Value Growth 2014-2019 (\$ Millions)

Figure Italy Rebar Cutting Tools Consumption Growth 2014-2019 (K Units)

Figure Italy Rebar Cutting Tools Value Growth 2014-2019 (\$ Millions)

Figure Russia Rebar Cutting Tools Consumption Growth 2014-2019 (K Units)

Figure Russia Rebar Cutting Tools Value Growth 2014-2019 (\$ Millions)

Figure Spain Rebar Cutting Tools Consumption Growth 2014-2019 (K Units)

Figure Spain Rebar Cutting Tools Value Growth 2014-2019 (\$ Millions)

Table Middle East & Africa Rebar Cutting Tools Consumption by Countries (2014-2019) (K Units)

Table Middle East & Africa Rebar Cutting Tools Consumption Market Share by Countries (2014-2019)

Figure Middle East & Africa Rebar Cutting Tools Consumption Market Share by Countries in 2018

Table Middle East & Africa Rebar Cutting Tools Value by Countries (2014-2019) (\$ Millions)

Table Middle East & Africa Rebar Cutting Tools Value Market Share by Countries (2014-2019)



Figure Middle East & Africa Rebar Cutting Tools Value Market Share by Countries in 2018

Table Middle East & Africa Rebar Cutting Tools Consumption by Type (2014-2019) (K Units)

Table Middle East & Africa Rebar Cutting Tools Consumption Market Share by Type (2014-2019)

Figure Middle East & Africa Rebar Cutting Tools Consumption Market Share by Type in 2018

Table Middle East & Africa Rebar Cutting Tools Consumption by Application (2014-2019) (K Units)

Table Middle East & Africa Rebar Cutting Tools Consumption Market Share by Application (2014-2019)

Figure Middle East & Africa Rebar Cutting Tools Consumption Market Share by Application in 2018

Figure Egypt Rebar Cutting Tools Consumption Growth 2014-2019 (K Units)

Figure Egypt Rebar Cutting Tools Value Growth 2014-2019 (\$ Millions)

Figure South Africa Rebar Cutting Tools Consumption Growth 2014-2019 (K Units)

Figure South Africa Rebar Cutting Tools Value Growth 2014-2019 (\$ Millions)

Figure Israel Rebar Cutting Tools Consumption Growth 2014-2019 (K Units)

Figure Israel Rebar Cutting Tools Value Growth 2014-2019 (\$ Millions)

Figure Turkey Rebar Cutting Tools Consumption Growth 2014-2019 (K Units)

Figure Turkey Rebar Cutting Tools Value Growth 2014-2019 (\$ Millions)

Figure GCC Countries Rebar Cutting Tools Consumption Growth 2014-2019 (K Units)

Figure GCC Countries Rebar Cutting Tools Value Growth 2014-2019 (\$ Millions)

Table Rebar Cutting Tools Distributors List

Table Rebar Cutting Tools Customer List

Figure Global Rebar Cutting Tools Consumption Growth Rate Forecast (2019-2024) (K Units)

Figure Global Rebar Cutting Tools Value Growth Rate Forecast (2019-2024) (\$ Millions) Table Global Rebar Cutting Tools Consumption Forecast by Countries (2019-2024) (K Units)

Table Global Rebar Cutting Tools Consumption Market Forecast by Regions

Table Global Rebar Cutting Tools Value Forecast by Countries (2019-2024) (\$ Millions)

Table Global Rebar Cutting Tools Value Market Share Forecast by Regions

Figure Americas Rebar Cutting Tools Consumption 2019-2024 (K Units)

Figure Americas Rebar Cutting Tools Value 2019-2024 (\$ Millions)

Figure APAC Rebar Cutting Tools Consumption 2019-2024 (K Units)

Figure APAC Rebar Cutting Tools Value 2019-2024 (\$ Millions)

Figure Europe Rebar Cutting Tools Consumption 2019-2024 (K Units)



Figure Europe Rebar Cutting Tools Value 2019-2024 (\$ Millions)

Figure Middle East & Africa Rebar Cutting Tools Consumption 2019-2024 (K Units)

Figure Middle East & Africa Rebar Cutting Tools Value 2019-2024 (\$ Millions)

Figure United States Rebar Cutting Tools Consumption 2019-2024 (K Units)

Figure United States Rebar Cutting Tools Value 2019-2024 (\$ Millions)

Figure Canada Rebar Cutting Tools Consumption 2019-2024 (K Units)

Figure Canada Rebar Cutting Tools Value 2019-2024 (\$ Millions)

Figure Mexico Rebar Cutting Tools Consumption 2019-2024 (K Units)

Figure Mexico Rebar Cutting Tools Value 2019-2024 (\$ Millions)

Figure Brazil Rebar Cutting Tools Consumption 2019-2024 (K Units)

Figure Brazil Rebar Cutting Tools Value 2019-2024 (\$ Millions)

Figure China Rebar Cutting Tools Consumption 2019-2024 (K Units)

Figure China Rebar Cutting Tools Value 2019-2024 (\$ Millions)

Figure Japan Rebar Cutting Tools Consumption 2019-2024 (K Units)

Figure Japan Rebar Cutting Tools Value 2019-2024 (\$ Millions)

Figure Korea Rebar Cutting Tools Consumption 2019-2024 (K Units)

Figure Korea Rebar Cutting Tools Value 2019-2024 (\$ Millions)

Figure Southeast Asia Rebar Cutting Tools Consumption 2019-2024 (K Units)

Figure Southeast Asia Rebar Cutting Tools Value 2019-2024 (\$ Millions)

Figure India Rebar Cutting Tools Consumption 2019-2024 (K Units)

Figure India Rebar Cutting Tools Value 2019-2024 (\$ Millions)

Figure Australia Rebar Cutting Tools Consumption 2019-2024 (K Units)

Figure Australia Rebar Cutting Tools Value 2019-2024 (\$ Millions)

Figure Germany Rebar Cutting Tools Consumption 2019-2024 (K Units)

Figure Germany Rebar Cutting Tools Value 2019-2024 (\$ Millions)

Figure France Rebar Cutting Tools Consumption 2019-2024 (K Units)

Figure France Rebar Cutting Tools Value 2019-2024 (\$ Millions)

Figure UK Rebar Cutting Tools Consumption 2019-2024 (K Units)

Figure UK Rebar Cutting Tools Value 2019-2024 (\$ Millions)

Figure Italy Rebar Cutting Tools Consumption 2019-2024 (K Units)

Figure Italy Rebar Cutting Tools Value 2019-2024 (\$ Millions)

Figure Russia Rebar Cutting Tools Consumption 2019-2024 (K Units)

Figure Russia Rebar Cutting Tools Value 2019-2024 (\$ Millions)

Figure Spain Rebar Cutting Tools Consumption 2019-2024 (K Units)

Figure Spain Rebar Cutting Tools Value 2019-2024 (\$ Millions)

Figure Egypt Rebar Cutting Tools Consumption 2019-2024 (K Units)

Figure Egypt Rebar Cutting Tools Value 2019-2024 (\$ Millions)

Figure South Africa Rebar Cutting Tools Consumption 2019-2024 (K Units)

Figure South Africa Rebar Cutting Tools Value 2019-2024 (\$ Millions)



Figure Israel Rebar Cutting Tools Consumption 2019-2024 (K Units)

Figure Israel Rebar Cutting Tools Value 2019-2024 (\$ Millions)

Figure Turkey Rebar Cutting Tools Consumption 2019-2024 (K Units)

Figure Turkey Rebar Cutting Tools Value 2019-2024 (\$ Millions)

Figure GCC Countries Rebar Cutting Tools Consumption 2019-2024 (K Units)

Figure GCC Countries Rebar Cutting Tools Value 2019-2024 (\$ Millions)

Table Global Rebar Cutting Tools Consumption Forecast by Type (2019-2024) (K Units)

Table Global Rebar Cutting Tools Consumption Market Share Forecast by Type (2019-2024)

Table Global Rebar Cutting Tools Value Forecast by Type (2019-2024) (\$ Millions)

Table Global Rebar Cutting Tools Value Market Share Forecast by Type (2019-2024)

Table Global Rebar Cutting Tools Consumption Forecast by Application (2019-2024) (K Units)

Table Global Rebar Cutting Tools Consumption Market Share Forecast by Application (2019-2024)

Table Global Rebar Cutting Tools Value Forecast by Application (2019-2024) (\$ Millions)

Table Global Rebar Cutting Tools Value Market Share Forecast by Application (2019-2024)

Table Bosch Basic Information, Manufacturing Base, Sales Area and Its Competitors Table Bosch Rebar Cutting Tools Sales, Revenue, Price and Gross Margin (2017-2019) Figure Bosch Rebar Cutting Tools Market Share (2017-2019)

Table Hitachi Basic Information, Manufacturing Base, Sales Area and Its Competitors Table Hitachi Rebar Cutting Tools Sales, Revenue, Price and Gross Margin (2017-2019)

Figure Hitachi Rebar Cutting Tools Market Share (2017-2019)

Table MCC USA Inc Basic Information, Manufacturing Base, Sales Area and Its Competitors

Table MCC USA Inc Rebar Cutting Tools Sales, Revenue, Price and Gross Margin (2017-2019)

Figure MCC USA Inc Rebar Cutting Tools Market Share (2017-2019)

Table Diamond Products Basic Information, Manufacturing Base, Sales Area and Its Competitors

Table Diamond Products Rebar Cutting Tools Sales, Revenue, Price and Gross Margin (2017-2019)

Figure Diamond Products Rebar Cutting Tools Market Share (2017-2019)

Table TOYO KENSETSU KOHKI CO Basic Information, Manufacturing Base, Sales Area and Its Competitors

Table TOYO KENSETSU KOHKI CO Rebar Cutting Tools Sales, Revenue, Price and



Gross Margin (2017-2019)

Figure TOYO KENSETSU KOHKI CO Rebar Cutting Tools Market Share (2017-2019) Table Fascut Basic Information, Manufacturing Base, Sales Area and Its Competitors

Table Fascut Rebar Cutting Tools Sales, Revenue, Price and Gross Margin (2017-2019)

Figure Fascut Rebar Cutting Tools Market Share (2017-2019)

Table Iwiss Basic Information, Manufacturing Base, Sales Area and Its Competitors Table Iwiss Rebar Cutting Tools Sales, Revenue, Price and Gross Margin (2017-2019) Figure Iwiss Rebar Cutting Tools Market Share (2017-2019)

Table Rothenberger Basic Information, Manufacturing Base, Sales Area and Its Competitors

Table Rothenberger Rebar Cutting Tools Sales, Revenue, Price and Gross Margin (2017-2019)

Figure Rothenberger Rebar Cutting Tools Market Share (2017-2019)

Table BN Products Basic Information, Manufacturing Base, Sales Area and Its Competitors

Table BN Products Rebar Cutting Tools Sales, Revenue, Price and Gross Margin (2017-2019)

Figure BN Products Rebar Cutting Tools Market Share (2017-2019)

Table JET Tools Basic Information, Manufacturing Base, Sales Area and Its Competitors

Table JET Tools Rebar Cutting Tools Sales, Revenue, Price and Gross Margin (2017-2019)

Figure JET Tools Rebar Cutting Tools Market Share (2017-2019)

Table ICS Cutting Tools Basic Information, Manufacturing Base, Sales Area and Its Competitors

Table Ma'anshan Chende Machinery Technology Basic Information, Manufacturing Base, Sales Area and Its Competitors

Table KW-hydraulic Basic Information, Manufacturing Base, Sales Area and Its Competitors

Table Innovative Cutting Tool Solutions Basic Information, Manufacturing Base, Sales Area and Its Competitors

Table GENSCO Basic Information, Manufacturing Base, Sales Area and Its Competitors Table Zhongshen Construction Engineering Machinery Co., Ltd. Basic Information, Manufacturing Base, Sales Area and Its Competitors

Table Tianjin Yinfneg Machinery Co.,Ltd Basic Information, Manufacturing Base, Sales Area and Its Competitors

Table China Coal Basic Information, Manufacturing Base, Sales Area and Its Competitors



# I would like to order

Product name: Global Rebar Cutting Tools Market Growth 2019-2024

Product link: <a href="https://marketpublishers.com/r/G0A4793F3AAEN.html">https://marketpublishers.com/r/G0A4793F3AAEN.html</a>

Price: US\$ 3,660.00 (Single User License / Electronic Delivery)

If you want to order Corporate License or Hard Copy, please, contact our Customer

Service:

info@marketpublishers.com

# **Payment**

To pay by Credit Card (Visa, MasterCard, American Express, PayPal), please, click button on product page <a href="https://marketpublishers.com/r/G0A4793F3AAEN.html">https://marketpublishers.com/r/G0A4793F3AAEN.html</a>

To pay by Wire Transfer, please, fill in your contact details in the form below:

First name:	
Last name:	
Email:	
Company:	
Address:	
City:	
Zip code:	
Country:	
Tel:	
Fax:	
Your message:	
	**All fields are required
	Custumer signature

Please, note that by ordering from marketpublishers.com you are agreeing to our Terms & Conditions at <a href="https://marketpublishers.com/docs/terms.html">https://marketpublishers.com/docs/terms.html</a>

To place an order via fax simply print this form, fill in the information below and fax the completed form to +44 20 7900 3970