

Global Real-time Location System (RTLS) (Real Time Location Systems) Market Growth (Status and Outlook) 2019-2024

https://marketpublishers.com/r/G4B899EDA8BEN.html

Date: February 2019

Pages: 157

Price: US\$ 3,660.00 (Single User License)

ID: G4B899EDA8BEN

Abstracts

The report requires updating with new data and is sent in 48 hours after order is placed.

Real-time location system (RTLS) is one of many techniques for detecting the current geographic location of a target, possibly from the vehicle to the manufacturing plant. The use of RTLS products for more and more industries, including supply chain management (SCM), health care, military, retail, entertainment and postal and courier services.

The top five companies in the RTLS market are Stanley Healthcare, Zebra Technologies, TeleTracking, Ubisense Group and IBM. These companies held a combined RTLS revenue market share of around 36% in 2016. Stanley Healthcare dominated with 11.98 percent revenue share, followed by Zebra Technologies with 7.63 percent revenue share and TeleTracking with 6.19 percent revenue share. In terms of revenue generation, the healthcare market for Real-Time Location Systems contributes maximum market share and is estimated to be the major revenue pocket for the global RTLS market. However, the future potential market for real-time location-based solutions includes industrial manufacturing such as automotive manufacturing, aerospace manufacturing & others, and process industries such as mining and oil & gas. These two industry verticals are estimated to be the emerging markets with a promising future and tremendous growth rate over the forecasted period from 2017 to 2022.

According to this study, over the next five years the Real-time Location System (RTLS) (Real Time Location Systems) market will register a 25.2% CAGR in terms of revenue, the global market size will reach US\$ 7340 million by 2024, from US\$ 1900 million in 2019. In particular, this report presents the global revenue market share of key

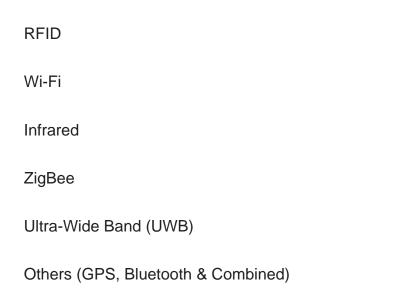


companies in Real-time Location System (RTLS) (Real Time Location Systems) business, shared in Chapter 3.

This report presents a comprehensive overview, market shares and growth opportunities of Real-time Location System (RTLS) (Real Time Location Systems) market by product type, application, key companies and key regions.

This study considers the Real-time Location System (RTLS) (Real Time Location Systems) value generated from the sales of the following segments:

Segmentation by product type: breakdown data from 2014 to 2019 in Section 2.3; and forecast to 2024 in section 10.7.



Segmentation by application: breakdown data from 2014 to 2019, in Section 2.4; and forecast to 2024 in section 10.8.

Healthcare

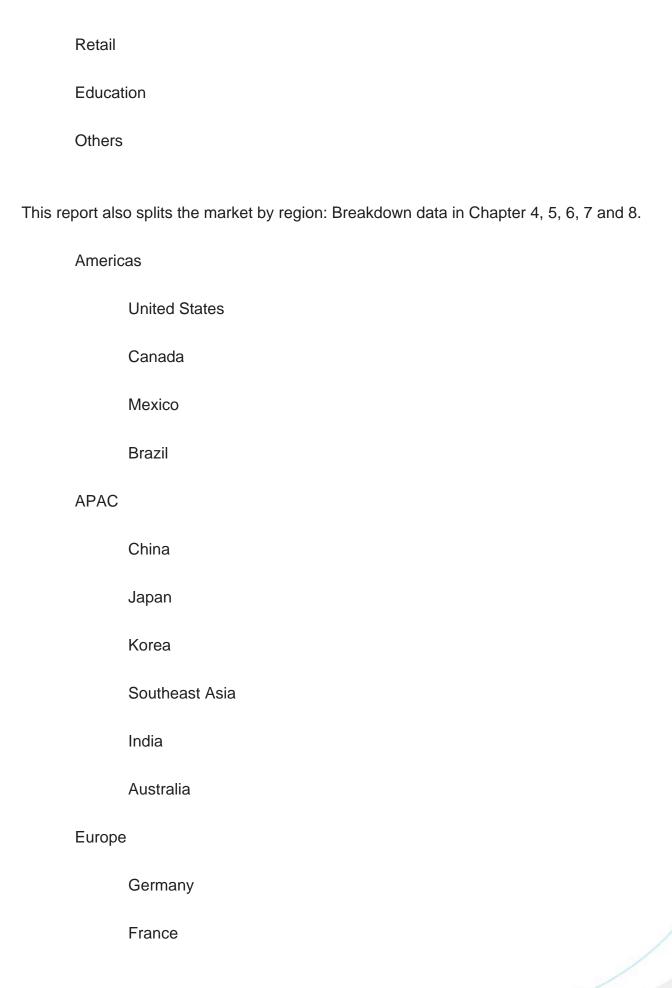
Transportation and Logistics

Industrial Manufacturing

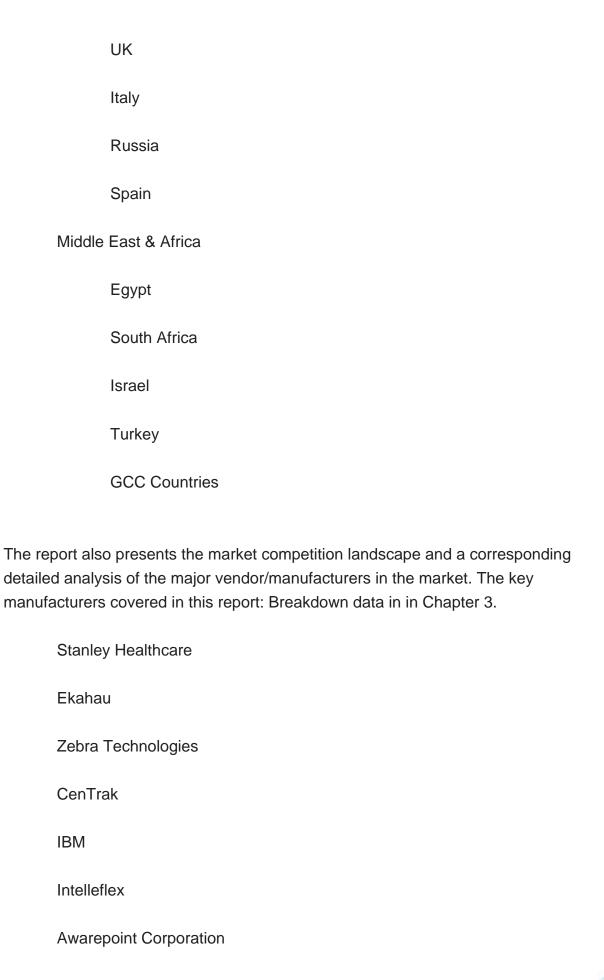
Process Industries

Government and Defense











Versus Technology
TeleTracking
Ubisense Group
Savi Technology
Identec Solutions
AiRISTA
Sonitor Technologies
Elpas
Axcess International
Essensium
GE Healthcare
TimeDomain
BeSpoon
Intelligent Insites
Mojix
PINC Solutions
Plus Location Systems
Radianse
RF Technologies
ThingMagic



Locaris

SCHMIDT

KINGDOES

In addition, this report discusses the key drivers influencing market growth, opportunities, the challenges and the risks faced by key players and the market as a whole. It also analyzes key emerging trends and their impact on present and future development.

RESEARCH OBJECTIVES

To study and analyze the global Real-time Location System (RTLS) (Real Time Location Systems) market size by key regions/countries, product type and application, history data from 2014 to 2018, and forecast to 2024.

To understand the structure of Real-time Location System (RTLS) (Real Time Location Systems) market by identifying its various subsegments.

Focuses on the key global Real-time Location System (RTLS) (Real Time Location Systems) players, to define, describe and analyze the value, market share, market competition landscape, SWOT analysis and development plans in next few years.

To analyze the Real-time Location System (RTLS) (Real Time Location Systems) with respect to individual growth trends, future prospects, and their contribution to the total market.

To share detailed information about the key factors influencing the growth of the market (growth potential, opportunities, drivers, industry-specific challenges and risks).

To project the size of Real-time Location System (RTLS) (Real Time Location Systems) submarkets, with respect to key regions (along with their respective key countries).



To analyze competitive developments such as expansions, agreements, new product launches and acquisitions in the market.

To strategically profile the key players and comprehensively analyze their growth strategies.



Contents

2019-2024 GLOBAL REAL-TIME LOCATION SYSTEM (RTLS) (REAL TIME LOCATION SYSTEMS) MARKET REPORT (STATUS AND OUTLOOK)

1 SCOPE OF THE REPORT

- 1.1 Market Introduction
- 1.2 Research Objectives
- 1.3 Years Considered
- 1.4 Market Research Methodology
- 1.5 Economic Indicators
- 1.6 Currency Considered

2 EXECUTIVE SUMMARY

- 2.1 World Market Overview
- 2.1.1 Global Real-time Location System (RTLS) (Real Time Location Systems) Market Size 2014-2024
- 2.1.2 Real-time Location System (RTLS) (Real Time Location Systems) Market Size CAGR by Region
- 2.2 Real-time Location System (RTLS) (Real Time Location Systems) Segment by Type
 - 2.2.1 RFID
 - 2.2.2 Wi-Fi
 - 2.2.3 Ultrasound
 - 2.2.4 Infrared
 - 2.2.5 ZigBee
 - 2.2.6 Ultra-Wide Band (UWB)
 - 2.2.7 Others (GPS, Bluetooth & Combined)
- 2.3 Real-time Location System (RTLS) (Real Time Location Systems) Market Size by Type
- 2.3.1 Global Real-time Location System (RTLS) (Real Time Location Systems) Market Size Market Share by Type (2014-2019)
- 2.3.2 Global Real-time Location System (RTLS) (Real Time Location Systems) Market Size Growth Rate by Type (2014-2019)
- 2.4 Real-time Location System (RTLS) (Real Time Location Systems) Segment by Application
 - 2.4.1 Healthcare
 - 2.4.2 Transportation and Logistics



- 2.4.3 Industrial Manufacturing
- 2.4.4 Process Industries
- 2.4.5 Government and Defense
- 2.4.6 Retail
- 2.4.7 Education
- 2.4.8 Others
- 2.5 Real-time Location System (RTLS) (Real Time Location Systems) Market Size by Application
- 2.5.1 Global Real-time Location System (RTLS) (Real Time Location Systems) Market Size Market Share by Application (2014-2019)
- 2.5.2 Global Real-time Location System (RTLS) (Real Time Location Systems) Market Size Growth Rate by Application (2014-2019)

3 GLOBAL REAL-TIME LOCATION SYSTEM (RTLS) (REAL TIME LOCATION SYSTEMS) BY PLAYERS

- 3.1 Global Real-time Location System (RTLS) (Real Time Location Systems) Market Size Market Share by Players
- 3.1.1 Global Real-time Location System (RTLS) (Real Time Location Systems) Market Size by Players (2017-2019)
- 3.1.2 Global Real-time Location System (RTLS) (Real Time Location Systems) Market Size Market Share by Players (2017-2019)
- 3.2 Global Real-time Location System (RTLS) (Real Time Location Systems) Key Players Head office and Products Offered
- 3.3 Market Concentration Rate Analysis
 - 3.3.1 Competition Landscape Analysis
 - 3.3.2 Concentration Ratio (CR3, CR5 and CR10) (2017-2019)
- 3.4 New Products and Potential Entrants
- 3.5 Mergers & Acquisitions, Expansion

4 REAL-TIME LOCATION SYSTEM (RTLS) (REAL TIME LOCATION SYSTEMS) BY REGIONS

- 4.1 Real-time Location System (RTLS) (Real Time Location Systems) Market Size by Regions
- 4.2 Americas Real-time Location System (RTLS) (Real Time Location Systems) Market Size Growth
- 4.3 APAC Real-time Location System (RTLS) (Real Time Location Systems) Market Size Growth



- 4.4 Europe Real-time Location System (RTLS) (Real Time Location Systems) Market Size Growth
- 4.5 Middle East & Africa Real-time Location System (RTLS) (Real Time Location Systems) Market Size Growth

5 AMERICAS

- 5.1 Americas Real-time Location System (RTLS) (Real Time Location Systems) Market Size by Countries
- 5.2 Americas Real-time Location System (RTLS) (Real Time Location Systems) Market Size by Type
- 5.3 Americas Real-time Location System (RTLS) (Real Time Location Systems) Market Size by Application
- 5.4 United States
- 5.5 Canada
- 5.6 Mexico
- 5.7 Key Economic Indicators of Few Americas Countries

6 APAC

- 6.1 APAC Real-time Location System (RTLS) (Real Time Location Systems) Market Size by Countries
- 6.2 APAC Real-time Location System (RTLS) (Real Time Location Systems) Market Size by Type
- 6.3 APAC Real-time Location System (RTLS) (Real Time Location Systems) Market Size by Application
- 6.4 China
- 6.5 Japan
- 6.6 Korea
- 6.7 Southeast Asia
- 6.8 India
- 6.9 Australia
- 6.10 Key Economic Indicators of Few APAC Countries

7 EUROPE

- 7.1 Europe Real-time Location System (RTLS) (Real Time Location Systems) by Countries
- 7.2 Europe Real-time Location System (RTLS) (Real Time Location Systems) Market



Size by Type

- 7.3 Europe Real-time Location System (RTLS) (Real Time Location Systems) Market Size by Application
- 7.4 Germany
- 7.5 France
- 7.6 UK
- 7.7 Italy
- 7.8 Russia
- 7.9 Spain
- 7.10 Key Economic Indicators of Few Europe Countries

8 MIDDLE EAST & AFRICA

- 8.1 Middle East & Africa Real-time Location System (RTLS) (Real Time Location Systems) by Countries
- 8.2 Middle East & Africa Real-time Location System (RTLS) (Real Time Location Systems) Market Size by Type
- 8.3 Middle East & Africa Real-time Location System (RTLS) (Real Time Location Systems) Market Size by Application
- 8.4 Egypt
- 8.5 South Africa
- 8.6 Israel
- 8.7 Turkey
- 8.8 GCC Countries

9 MARKET DRIVERS, CHALLENGES AND TRENDS

- 9.1 Market Drivers and Impact
 - 9.1.1 Growing Demand from Key Regions
- 9.1.2 Growing Demand from Key Applications and Potential Industries
- 9.2 Market Challenges and Impact
- 9.3 Market Trends

10 GLOBAL REAL-TIME LOCATION SYSTEM (RTLS) (REAL TIME LOCATION SYSTEMS) MARKET FORECAST

- 10.1 Global Real-time Location System (RTLS) (Real Time Location Systems) Market Size Forecast (2019-2024)
- 10.2 Global Real-time Location System (RTLS) (Real Time Location Systems) Forecast



by Regions

10.2.1 Global Real-time Location System (RTLS) (Real Time Location Systems)

Forecast by Regions (2019-2024)

- 10.2.2 Americas Market Forecast
- 10.2.3 APAC Market Forecast
- 10.2.4 Europe Market Forecast
- 10.2.5 Middle East & Africa Market Forecast
- 10.3 Americas Forecast by Countries
 - 10.3.1 United States Market Forecast
 - 10.3.2 Canada Market Forecast
 - 10.3.3 Mexico Market Forecast
 - 10.3.4 Brazil Market Forecast
- 10.4 APAC Forecast by Countries
 - 10.4.1 China Market Forecast
 - 10.4.2 Japan Market Forecast
 - 10.4.3 Korea Market Forecast
 - 10.4.4 Southeast Asia Market Forecast
 - 10.4.5 India Market Forecast
 - 10.4.6 Australia Market Forecast
- 10.5 Europe Forecast by Countries
 - 10.5.1 Germany Market Forecast
 - 10.5.2 France Market Forecast
 - 10.5.3 UK Market Forecast
 - 10.5.4 Italy Market Forecast
 - 10.5.5 Russia Market Forecast
 - 10.5.6 Spain Market Forecast
- 10.6 Middle East & Africa Forecast by Countries
 - 10.6.1 Egypt Market Forecast
 - 10.6.2 South Africa Market Forecast
 - 10.6.3 Israel Market Forecast
 - 10.6.4 Turkey Market Forecast
 - 10.6.5 GCC Countries Market Forecast
- 10.7 Global Real-time Location System (RTLS) (Real Time Location Systems) Forecast by Type
- 10.8 Global Real-time Location System (RTLS) (Real Time Location Systems) Forecast by Application

11 KEY PLAYERS ANALYSIS



- 11.1 Stanley Healthcare
 - 11.1.1 Company Details
- 11.1.2 Real-time Location System (RTLS) (Real Time Location Systems) Product Offered
- 11.1.3 Stanley Healthcare Real-time Location System (RTLS) (Real Time Location Systems) Revenue, Gross Margin and Market Share (2017-2019)
 - 11.1.4 Main Business Overview
 - 11.1.5 Stanley Healthcare News
- 11.2 Ekahau
 - 11.2.1 Company Details
- 11.2.2 Real-time Location System (RTLS) (Real Time Location Systems) Product Offered
- 11.2.3 Ekahau Real-time Location System (RTLS) (Real Time Location Systems) Revenue, Gross Margin and Market Share (2017-2019)
 - 11.2.4 Main Business Overview
 - 11.2.5 Ekahau News
- 11.3 Zebra Technologies
 - 11.3.1 Company Details
- 11.3.2 Real-time Location System (RTLS) (Real Time Location Systems) Product Offered
- 11.3.3 Zebra Technologies Real-time Location System (RTLS) (Real Time Location Systems) Revenue, Gross Margin and Market Share (2017-2019)
 - 11.3.4 Main Business Overview
 - 11.3.5 Zebra Technologies News
- 11.4 CenTrak
 - 11.4.1 Company Details
- 11.4.2 Real-time Location System (RTLS) (Real Time Location Systems) Product Offered
- 11.4.3 CenTrak Real-time Location System (RTLS) (Real Time Location Systems) Revenue, Gross Margin and Market Share (2017-2019)
 - 11.4.4 Main Business Overview
 - 11.4.5 CenTrak News
- 11.5 IBM
 - 11.5.1 Company Details
- 11.5.2 Real-time Location System (RTLS) (Real Time Location Systems) Product Offered
- 11.5.3 IBM Real-time Location System (RTLS) (Real Time Location Systems) Revenue, Gross Margin and Market Share (2017-2019)
 - 11.5.4 Main Business Overview



- 11.5.5 IBM News
- 11.6 Intelleflex
 - 11.6.1 Company Details
- 11.6.2 Real-time Location System (RTLS) (Real Time Location Systems) Product Offered
- 11.6.3 Intelleflex Real-time Location System (RTLS) (Real Time Location Systems) Revenue, Gross Margin and Market Share (2017-2019)
 - 11.6.4 Main Business Overview
 - 11.6.5 Intelleflex News
- 11.7 Awarepoint Corporation
 - 11.7.1 Company Details
- 11.7.2 Real-time Location System (RTLS) (Real Time Location Systems) Product Offered
- 11.7.3 Awarepoint Corporation Real-time Location System (RTLS) (Real Time Location Systems) Revenue, Gross Margin and Market Share (2017-2019)
 - 11.7.4 Main Business Overview
 - 11.7.5 Awarepoint Corporation News
- 11.8 Versus Technology
 - 11.8.1 Company Details
- 11.8.2 Real-time Location System (RTLS) (Real Time Location Systems) Product Offered
- 11.8.3 Versus Technology Real-time Location System (RTLS) (Real Time Location Systems) Revenue, Gross Margin and Market Share (2017-2019)
 - 11.8.4 Main Business Overview
 - 11.8.5 Versus Technology News
- 11.9 TeleTracking
 - 11.9.1 Company Details
- 11.9.2 Real-time Location System (RTLS) (Real Time Location Systems) Product Offered
- 11.9.3 TeleTracking Real-time Location System (RTLS) (Real Time Location Systems) Revenue, Gross Margin and Market Share (2017-2019)
 - 11.9.4 Main Business Overview
 - 11.9.5 TeleTracking News
- 11.10 Ubisense Group
 - 11.10.1 Company Details
- 11.10.2 Real-time Location System (RTLS) (Real Time Location Systems) Product Offered
- 11.10.3 Ubisense Group Real-time Location System (RTLS) (Real Time Location Systems) Revenue, Gross Margin and Market Share (2017-2019)



- 11.10.4 Main Business Overview
- 11.10.5 Ubisense Group News
- 11.11 Savi Technology
- 11.12 Identec Solutions
- 11.13 AiRISTA
- 11.14 Sonitor Technologies
- 11.15 Elpas
- 11.16 Axcess International
- 11.17 Essensium
- 11.18 GE Healthcare
- 11.19 TimeDomain
- 11.20 BeSpoon
- 11.21 Intelligent Insites
- 11.22 Mojix
- 11.23 PINC Solutions
- 11.24 Plus Location Systems
- 11.25 Radianse
- 11.26 RF Technologies
- 11.27 ThingMagic
- 11.28 Locaris
- 11.29 SCHMIDT
- 11.30 KINGDOES

12 RESEARCH FINDINGS AND CONCLUSION



List Of Tables

LIST OF TABLES AND FIGURES

Table Product Specifications of Real-time Location System (RTLS) (Real Time Location Systems)

Figure Real-time Location System (RTLS) (Real Time Location Systems) Report Years Considered

Figure Market Research Methodology

Figure Global Real-time Location System (RTLS) (Real Time Location Systems) Market Size Growth Rate 2014-2024 (\$ Millions)

Table Real-time Location System (RTLS) (Real Time Location Systems) Market Size CAGR by Region 2014-2024 (\$ Millions)

Table Major Players of RFID

Table Major Players of Wi-Fi

Table Major Players of Ultrasound

Table Major Players of Infrared

Table Major Players of ZigBee

Table Major Players of Ultra-Wide Band (UWB)

Table Major Players of Others (GPS, Bluetooth & Combined)

Table Market Size by Type (2014-2019) (\$ Millions)

Table Global Real-time Location System (RTLS) (Real Time Location Systems) Market Size Market Share by Type (2014-2019)

Figure Global Real-time Location System (RTLS) (Real Time Location Systems) Market Size Market Share by Type (2014-2019)

Figure Global RFID Market Size Growth Rate

Figure Global Wi-Fi Market Size Growth Rate

Figure Global Ultrasound Market Size Growth Rate

Figure Global Infrared Market Size Growth Rate

Figure Global ZigBee Market Size Growth Rate

Figure Global Ultra-Wide Band (UWB) Market Size Growth Rate

Figure Global Others (GPS, Bluetooth & Combined) Market Size Growth Rate

Figure Real-time Location System (RTLS) (Real Time Location Systems) Consumed in Healthcare

Figure Global Real-time Location System (RTLS) (Real Time Location Systems)

Market: Healthcare (2014-2019) (\$ Millions)

Figure Global Healthcare YoY Growth (\$ Millions)

Figure Real-time Location System (RTLS) (Real Time Location Systems) Consumed in Transportation and Logistics



Figure Global Real-time Location System (RTLS) (Real Time Location Systems)

Market: Transportation and Logistics (2014-2019) (\$ Millions)

Figure Global Transportation and Logistics YoY Growth (\$ Millions)

Figure Real-time Location System (RTLS) (Real Time Location Systems) Consumed in Industrial Manufacturing

Figure Global Real-time Location System (RTLS) (Real Time Location Systems)

Market: Industrial Manufacturing (2014-2019) (\$ Millions)

Figure Global Industrial Manufacturing YoY Growth (\$ Millions)

Figure Real-time Location System (RTLS) (Real Time Location Systems) Consumed in Process Industries

Figure Global Real-time Location System (RTLS) (Real Time Location Systems)

Market: Process Industries (2014-2019) (\$ Millions)

Figure Global Process Industries YoY Growth (\$ Millions)

Figure Real-time Location System (RTLS) (Real Time Location Systems) Consumed in Government and Defense

Figure Global Real-time Location System (RTLS) (Real Time Location Systems)

Market: Government and Defense (2014-2019) (\$ Millions)

Figure Global Government and Defense YoY Growth (\$ Millions)

Table Global Real-time Location System (RTLS) (Real Time Location Systems) Market Size by Application (2014-2019) (\$ Millions)

Table Global Real-time Location System (RTLS) (Real Time Location Systems) Market Size Market Share by Application (2014-2019)

Figure Global Real-time Location System (RTLS) (Real Time Location Systems) Market Size Market Share by Application (2014-2019)

Figure Global Real-time Location System (RTLS) (Real Time Location Systems) Market Size in Healthcare Growth Rate

Figure Global Real-time Location System (RTLS) (Real Time Location Systems) Market Size in Transportation and Logistics Growth Rate

Figure Global Real-time Location System (RTLS) (Real Time Location Systems) Market Size in Industrial Manufacturing Growth Rate

Figure Global Real-time Location System (RTLS) (Real Time Location Systems) Market Size in Process Industries Growth Rate

Figure Global Real-time Location System (RTLS) (Real Time Location Systems) Market Size in Government and Defense Growth Rate

Figure Global Real-time Location System (RTLS) (Real Time Location Systems) Market Size in Retail Growth Rate

Figure Global Real-time Location System (RTLS) (Real Time Location Systems) Market Size in Education Growth Rate

Figure Global Real-time Location System (RTLS) (Real Time Location Systems) Market



Size in Others Growth Rate

Table Global Real-time Location System (RTLS) (Real Time Location Systems)

Revenue by Players (2017-2019) (\$ Millions)

Table Global Real-time Location System (RTLS) (Real Time Location Systems)

Revenue Market Share by Players (2017-2019)

Figure Global Real-time Location System (RTLS) (Real Time Location Systems)

Revenue Market Share by Players in 2018

Table Global Real-time Location System (RTLS) (Real Time Location Systems) Key

Players Head office and Products Offered

Table Real-time Location System (RTLS) (Real Time Location Systems) Concentration

Ratio (CR3, CR5 and CR10) (2017-2019)

Table Global Real-time Location System (RTLS) (Real Time Location Systems) Market

Size by Regions 2014-2019 (\$ Millions)

Table Global Real-time Location System (RTLS) (Real Time Location Systems) Market

Size Market Share by Regions 2014-2019

Figure Global Real-time Location System (RTLS) (Real Time Location Systems) Market

Size Market Share by Regions 2014-2019

Figure Americas Real-time Location System (RTLS) (Real Time Location Systems)

Market Size 2014-2019 (\$ Millions)

Figure APAC Real-time Location System (RTLS) (Real Time Location Systems) Market

Size 2014-2019 (\$ Millions)

Figure Europe Real-time Location System (RTLS) (Real Time Location Systems)

Market Size 2014-2019 (\$ Millions)

Figure Middle East & Africa Real-time Location System (RTLS) (Real Time Location

Systems) Market Size 2014-2019 (\$ Millions)

Table Americas Real-time Location System (RTLS) (Real Time Location Systems)

Market Size by Countries (2014-2019) (\$ Millions)

Table Americas Real-time Location System (RTLS) (Real Time Location Systems)

Market Size Market Share by Countries (2014-2019)

Figure Americas Real-time Location System (RTLS) (Real Time Location Systems)

Market Size Market Share by Countries in 2018

Table Americas Real-time Location System (RTLS) (Real Time Location Systems)

Market Size by Type (2014-2019) (\$ Millions)

Table Americas Real-time Location System (RTLS) (Real Time Location Systems)

Market Size Market Share by Type (2014-2019)

Figure Americas Real-time Location System (RTLS) (Real Time Location Systems)

Market Size Market Share by Type in 2018

Table Americas Real-time Location System (RTLS) (Real Time Location Systems)

Market Size by Application (2014-2019) (\$ Millions)



Table Americas Real-time Location System (RTLS) (Real Time Location Systems)
Market Size Market Share by Application (2014-2019)

Figure Americas Real-time Location System (RTLS) (Real Time Location Systems)

Market Size Market Share by Application in 2018

Figure United States Real-time Location System (RTLS) (Real Time Location Systems)

Market Size Growth 2014-2019 (\$ Millions)

Figure Canada Real-time Location System (RTLS) (Real Time Location Systems)

Market Size Growth 2014-2019 (\$ Millions)

Figure Mexico Real-time Location System (RTLS) (Real Time Location Systems)

Market Size Growth 2014-2019 (\$ Millions)

Table APAC Real-time Location System (RTLS) (Real Time Location Systems) Market Size by Countries (2014-2019) (\$ Millions)

Table APAC Real-time Location System (RTLS) (Real Time Location Systems) Market Size Market Share by Countries (2014-2019)

Figure APAC Real-time Location System (RTLS) (Real Time Location Systems) Market Size Market Share by Countries in 2018

Table APAC Real-time Location System (RTLS) (Real Time Location Systems) Market Size by Type (2014-2019) (\$ Millions)

Table APAC Real-time Location System (RTLS) (Real Time Location Systems) Market Size Market Share by Type (2014-2019)

Figure APAC Real-time Location System (RTLS) (Real Time Location Systems) Market Size Market Share by Type in 2018

Table APAC Real-time Location System (RTLS) (Real Time Location Systems) Market Size by Application (2014-2019) (\$ Millions)

Table APAC Real-time Location System (RTLS) (Real Time Location Systems) Market Size Market Share by Application (2014-2019)

Figure APAC Real-time Location System (RTLS) (Real Time Location Systems) Market Size Market Share by Application in 2018

Figure China Real-time Location System (RTLS) (Real Time Location Systems) Market Size Growth 2014-2019 (\$ Millions)

Figure Japan Real-time Location System (RTLS) (Real Time Location Systems) Market Size Growth 2014-2019 (\$ Millions)

Figure Korea Real-time Location System (RTLS) (Real Time Location Systems) Market Size Growth 2014-2019 (\$ Millions)

Figure Southeast Asia Real-time Location System (RTLS) (Real Time Location Systems) Market Size Growth 2014-2019 (\$ Millions)

Figure India Real-time Location System (RTLS) (Real Time Location Systems) Market Size Growth 2014-2019 (\$ Millions)

Figure Australia Real-time Location System (RTLS) (Real Time Location Systems)



Market Size Growth 2014-2019 (\$ Millions)

Table Europe Real-time Location System (RTLS) (Real Time Location Systems) Market Size by Countries (2014-2019) (\$ Millions)

Table Europe Real-time Location System (RTLS) (Real Time Location Systems) Market Size Market Share by Countries (2014-2019)

Figure Europe Real-time Location System (RTLS) (Real Time Location Systems)

Market Size Market Share by Countries in 2018

Table Europe Real-time Location System (RTLS) (Real Time Location Systems) Market Size by Type (2014-2019) (\$ Millions)

Table Europe Real-time Location System (RTLS) (Real Time Location Systems) Market Size Market Share by Type (2014-2019)

Figure Europe Real-time Location System (RTLS) (Real Time Location Systems)

Market Size Market Share by Type in 2018

Table Europe Real-time Location System (RTLS) (Real Time Location Systems) Market Size by Application (2014-2019) (\$ Millions)

Table Europe Real-time Location System (RTLS) (Real Time Location Systems) Market Size Market Share by Application (2014-2019)

Figure Europe Real-time Location System (RTLS) (Real Time Location Systems)

Market Size Market Share by Application in 2018

Figure Germany Real-time Location System (RTLS) (Real Time Location Systems)

Market Size Growth 2014-2019 (\$ Millions)

Figure France Real-time Location System (RTLS) (Real Time Location Systems) Market Size Growth 2014-2019 (\$ Millions)

Figure UK Real-time Location System (RTLS) (Real Time Location Systems) Market Size Growth 2014-2019 (\$ Millions)

Figure Italy Real-time Location System (RTLS) (Real Time Location Systems) Market Size Growth 2014-2019 (\$ Millions)

Figure Russia Real-time Location System (RTLS) (Real Time Location Systems) Market Size Growth 2014-2019 (\$ Millions)

Figure Spain Real-time Location System (RTLS) (Real Time Location Systems) Market Size Growth 2014-2019 (\$ Millions)

Table Middle East & Africa Real-time Location System (RTLS) (Real Time Location Systems) Market Size by Countries (2014-2019) (\$ Millions)

Table Middle East & Africa Real-time Location System (RTLS) (Real Time Location Systems) Market Size Market Share by Countries (2014-2019)

Figure Middle East & Africa Real-time Location System (RTLS) (Real Time Location Systems) Market Size Market Share by Countries in 2018

Table Middle East & Africa Real-time Location System (RTLS) (Real Time Location Systems) Market Size by Type (2014-2019) (\$ Millions)



Table Middle East & Africa Real-time Location System (RTLS) (Real Time Location Systems) Market Size Market Share by Type (2014-2019)

Figure Middle East & Africa Real-time Location System (RTLS) (Real Time Location Systems) Market Size Market Share by Type in 2018

Table Middle East & Africa Real-time Location System (RTLS) (Real Time Location Systems) Market Size by Application (2014-2019) (\$ Millions)

Table Middle East & Africa Real-time Location System (RTLS) (Real Time Location Systems) Market Size Market Share by Application (2014-2019)

Figure Middle East & Africa Real-time Location System (RTLS) (Real Time Location Systems) Market Size Market Share by Application in 2018

Figure Egypt Real-time Location System (RTLS) (Real Time Location Systems) Market Size Growth 2014-2019 (\$ Millions)

Figure South Africa Real-time Location System (RTLS) (Real Time Location Systems)
Market Size Growth 2014-2019 (\$ Millions)

Figure Israel Real-time Location System (RTLS) (Real Time Location Systems) Market Size Growth 2014-2019 (\$ Millions)

Figure Turkey Real-time Location System (RTLS) (Real Time Location Systems) Market Size Growth 2014-2019 (\$ Millions)

Figure GCC Countries Real-time Location System (RTLS) (Real Time Location Systems) Market Size Growth 2014-2019 (\$ Millions)

Figure Global Real-time Location System (RTLS) (Real Time Location Systems) arket Size Forecast (2019-2024) (\$ Millions)

Table Global Real-time Location System (RTLS) (Real Time Location Systems) Market Size Forecast by Regions (2019-2024) (\$ Millions)

Table Global Real-time Location System (RTLS) (Real Time Location Systems) Market Size Market Share Forecast by Regions

Figure Americas Real-time Location System (RTLS) (Real Time Location Systems) Market Size 2019-2024 (\$ Millions)

Figure APAC Real-time Location System (RTLS) (Real Time Location Systems) Market Size 2019-2024 (\$ Millions)

Figure Europe Real-time Location System (RTLS) (Real Time Location Systems) Market Size 2019-2024 (\$ Millions)

Figure Middle East & Africa Real-time Location System (RTLS) (Real Time Location Systems) Market Size 2019-2024 (\$ Millions)

Figure United States Real-time Location System (RTLS) (Real Time Location Systems)
Market Size 2019-2024 (\$ Millions)

Figure Canada Real-time Location System (RTLS) (Real Time Location Systems) Market Size 2019-2024 (\$ Millions)

Figure Mexico Real-time Location System (RTLS) (Real Time Location Systems)



Market Size 2019-2024 (\$ Millions)

Figure Brazil Real-time Location System (RTLS) (Real Time Location Systems) Market Size 2019-2024 (\$ Millions)

Figure China Real-time Location System (RTLS) (Real Time Location Systems) Market Size 2019-2024 (\$ Millions)

Figure Japan Real-time Location System (RTLS) (Real Time Location Systems) Market Size 2019-2024 (\$ Millions)

Figure Korea Real-time Location System (RTLS) (Real Time Location Systems) Market Size 2019-2024 (\$ Millions)

Figure Southeast Asia Real-time Location System (RTLS) (Real Time Location Systems) Market Size 2019-2024 (\$ Millions)

Figure India Real-time Location System (RTLS) (Real Time Location Systems) Market Size 2019-2024 (\$ Millions)

Figure Australia Real-time Location System (RTLS) (Real Time Location Systems)
Market Size 2019-2024 (\$ Millions)

Figure Germany Real-time Location System (RTLS) (Real Time Location Systems)
Market Size 2019-2024 (\$ Millions)

Figure France Real-time Location System (RTLS) (Real Time Location Systems) Market Size 2019-2024 (\$ Millions)

Figure UK Real-time Location System (RTLS) (Real Time Location Systems) Market Size 2019-2024 (\$ Millions)

Figure Italy Real-time Location System (RTLS) (Real Time Location Systems) Market Size 2019-2024 (\$ Millions)

Figure Russia Real-time Location System (RTLS) (Real Time Location Systems) Market Size 2019-2024 (\$ Millions)

Figure Spain Real-time Location System (RTLS) (Real Time Location Systems) Market Size 2019-2024 (\$ Millions)

Figure Egypt Real-time Location System (RTLS) (Real Time Location Systems) Market Size 2019-2024 (\$ Millions)

Figure South Africa Real-time Location System (RTLS) (Real Time Location Systems) Market Size 2019-2024 (\$ Millions)

Figure Israel Real-time Location System (RTLS) (Real Time Location Systems) Market Size 2019-2024 (\$ Millions)

Figure Turkey Real-time Location System (RTLS) (Real Time Location Systems) Market Size 2019-2024 (\$ Millions)

Figure GCC Countries Real-time Location System (RTLS) (Real Time Location Systems) Market Size 2019-2024 (\$ Millions)

Table Global Real-time Location System (RTLS) (Real Time Location Systems) Market Size Forecast by Type (2019-2024) (\$ Millions)



Table Global Real-time Location System (RTLS) (Real Time Location Systems) Market Size Market Share Forecast by Type (2019-2024)

Table Global Real-time Location System (RTLS) (Real Time Location Systems) Market Size Forecast by Application (2019-2024) (\$ Millions)

Table Global Real-time Location System (RTLS) (Real Time Location Systems) Market Size Market Share Forecast by Application (2019-2024)

Table Stanley Healthcare Basic Information, Head Office, Major Market Areas and Its Competitors

Table Stanley Healthcare Real-time Location System (RTLS) (Real Time Location Systems) Revenue and Gross Margin (2017-2019)

Figure Stanley Healthcare Real-time Location System (RTLS) (Real Time Location Systems) Market Share (2017-2019)

Table Ekahau Basic Information, Head Office, Major Market Areas and Its Competitors Table Ekahau Real-time Location System (RTLS) (Real Time Location Systems) Revenue and Gross Margin (2017-2019)

Figure Ekahau Real-time Location System (RTLS) (Real Time Location Systems) Market Share (2017-2019)

Table Zebra Technologies Basic Information, Head Office, Major Market Areas and Its Competitors

Table Zebra Technologies Real-time Location System (RTLS) (Real Time Location Systems) Revenue and Gross Margin (2017-2019)

Figure Zebra Technologies Real-time Location System (RTLS) (Real Time Location Systems) Market Share (2017-2019)

Table CenTrak Basic Information, Head Office, Major Market Areas and Its Competitors Table CenTrak Real-time Location System (RTLS) (Real Time Location Systems) Revenue and Gross Margin (2017-2019)

Figure CenTrak Real-time Location System (RTLS) (Real Time Location Systems) Market Share (2017-2019)

Table IBM Basic Information, Head Office, Major Market Areas and Its Competitors Table IBM Real-time Location System (RTLS) (Real Time Location Systems) Revenue and Gross Margin (2017-2019)

Figure IBM Real-time Location System (RTLS) (Real Time Location Systems) Market Share (2017-2019)

Table Intelleflex Basic Information, Head Office, Major Market Areas and Its Competitors

Table Intelleflex Real-time Location System (RTLS) (Real Time Location Systems) Revenue and Gross Margin (2017-2019)

Figure Intelleflex Real-time Location System (RTLS) (Real Time Location Systems) Market Share (2017-2019)



Table Awarepoint Corporation Basic Information, Head Office, Major Market Areas and Its Competitors

Table Awarepoint Corporation Real-time Location System (RTLS) (Real Time Location Systems) Revenue and Gross Margin (2017-2019)

Figure Awarepoint Corporation Real-time Location System (RTLS) (Real Time Location Systems) Market Share (2017-2019)

Table Versus Technology Basic Information, Head Office, Major Market Areas and Its Competitors

Table Versus Technology Real-time Location System (RTLS) (Real Time Location Systems) Revenue and Gross Margin (2017-2019)

Figure Versus Technology Real-time Location System (RTLS) (Real Time Location Systems) Market Share (2017-2019)

Table TeleTracking Basic Information, Head Office, Major Market Areas and Its Competitors

Table TeleTracking Real-time Location System (RTLS) (Real Time Location Systems) Revenue and Gross Margin (2017-2019)

Figure TeleTracking Real-time Location System (RTLS) (Real Time Location Systems) Market Share (2017-2019)

Table Ubisense Group Basic Information, Head Office, Major Market Areas and Its Competitors

Table Ubisense Group Real-time Location System (RTLS) (Real Time Location Systems) Revenue and Gross Margin (2017-2019)

Figure Ubisense Group Real-time Location System (RTLS) (Real Time Location Systems) Market Share (2017-2019)

Table Savi Technology Basic Information, Head Office, Major Market Areas and Its Competitors

Table Identec Solutions Basic Information, Head Office, Major Market Areas and Its Competitors

Table AiRISTA Basic Information, Head Office, Major Market Areas and Its Competitors Table Sonitor Technologies Basic Information, Head Office, Major Market Areas and Its Competitors

Table Elpas Basic Information, Head Office, Major Market Areas and Its Competitors
Table Axcess International Basic Information, Head Office, Major Market Areas and Its
Competitors

Table Essensium Basic Information, Head Office, Major Market Areas and Its Competitors

Table GE Healthcare Basic Information, Head Office, Major Market Areas and Its Competitors

Table TimeDomain Basic Information, Head Office, Major Market Areas and Its



Competitors

Table BeSpoon Basic Information, Head Office, Major Market Areas and Its Competitors Table Intelligent Insites Basic Information, Head Office, Major Market Areas and Its Competitors

Table Mojix Basic Information, Head Office, Major Market Areas and Its Competitors Table PINC Solutions Basic Information, Head Office, Major Market Areas and Its Competitors

Table Plus Location Systems Basic Information, Head Office, Major Market Areas and Its Competitors

Table Radianse Basic Information, Head Office, Major Market Areas and Its Competitors

Table RF Technologies Basic Information, Head Office, Major Market Areas and Its Competitors

Table ThingMagic Basic Information, Head Office, Major Market Areas and Its Competitors

Table Locaris Basic Information, Head Office, Major Market Areas and Its Competitors Table SCHMIDT Basic Information, Head Office, Major Market Areas and Its Competitors

Table KINGDOES Basic Information, Head Office, Major Market Areas and Its Competitors



I would like to order

Product name: Global Real-time Location System (RTLS) (Real Time Location Systems) Market Growth

(Status and Outlook) 2019-2024

Product link: https://marketpublishers.com/r/G4B899EDA8BEN.html

Price: US\$ 3,660.00 (Single User License / Electronic Delivery)

If you want to order Corporate License or Hard Copy, please, contact our Customer

Service:

info@marketpublishers.com

Payment

First name:

To pay by Credit Card (Visa, MasterCard, American Express, PayPal), please, click button on product page https://marketpublishers.com/r/G4B899EDA8BEN.html

To pay by Wire Transfer, please, fill in your contact details in the form below:

Email: Company: Address: City: Zip code: Country: Tel: Fax: Your message: **All fields are required Custumer signature	Last name:	
Address: City: Zip code: Country: Tel: Fax: Your message: **All fields are required	Email:	
City: Zip code: Country: Tel: Fax: Your message: **All fields are required	Company:	
Zip code: Country: Tel: Fax: Your message: **All fields are required	Address:	
Country: Tel: Fax: Your message: **All fields are required	City:	
Tel: Fax: Your message: **All fields are required	Zip code:	
Fax: Your message: **All fields are required	Country:	
Your message: **All fields are required	Tel:	
**All fields are required	Fax:	
	Your message:	
Custumer signature		**All fields are required
		Custumer signature

Please, note that by ordering from marketpublishers.com you are agreeing to our Terms & Conditions at https://marketpublishers.com/docs/terms.html

To place an order via fax simply print this form, fill in the information below and fax the completed form to +44 20 7900 3970



