

# Global Reagent Grade HEPPS Buffer Market Growth 2023-2029

https://marketpublishers.com/r/G2088DA3BBB6EN.html

Date: October 2023

Pages: 107

Price: US\$ 3,660.00 (Single User License)

ID: G2088DA3BBB6EN

#### **Abstracts**

The report requires updating with new data and is sent in 48 hours after order is placed.

According to our LPI (LP Information) latest study, the global Reagent Grade HEPPS Buffer market size was valued at US\$ million in 2022. With growing demand in downstream market, the Reagent Grade HEPPS Buffer is forecast to a readjusted size of US\$ million by 2029 with a CAGR of % during review period.

The research report highlights the growth potential of the global Reagent Grade HEPPS Buffer market. Reagent Grade HEPPS Buffer are expected to show stable growth in the future market. However, product differentiation, reducing costs, and supply chain optimization remain crucial for the widespread adoption of Reagent Grade HEPPS Buffer. Market players need to invest in research and development, forge strategic partnerships, and align their offerings with evolving consumer preferences to capitalize on the immense opportunities presented by the Reagent Grade HEPPS Buffer market.

#### Key Features:

The report on Reagent Grade HEPPS Buffer market reflects various aspects and provide valuable insights into the industry.

Market Size and Growth: The research report provide an overview of the current size and growth of the Reagent Grade HEPPS Buffer market. It may include historical data, market segmentation by Type (e.g., 25 g, 50 g), and regional breakdowns.

Market Drivers and Challenges: The report can identify and analyse the factors driving the growth of the Reagent Grade HEPPS Buffer market, such as government



regulations, environmental concerns, technological advancements, and changing consumer preferences. It can also highlight the challenges faced by the industry, including infrastructure limitations, range anxiety, and high upfront costs.

Competitive Landscape: The research report provides analysis of the competitive landscape within the Reagent Grade HEPPS Buffer market. It includes profiles of key players, their market share, strategies, and product offerings. The report can also highlight emerging players and their potential impact on the market.

Technological Developments: The research report can delve into the latest technological developments in the Reagent Grade HEPPS Buffer industry. This include advancements in Reagent Grade HEPPS Buffer technology, Reagent Grade HEPPS Buffer new entrants, Reagent Grade HEPPS Buffer new investment, and other innovations that are shaping the future of Reagent Grade HEPPS Buffer.

Downstream Procumbent Preference: The report can shed light on customer procumbent behaviour and adoption trends in the Reagent Grade HEPPS Buffer market. It includes factors influencing customer 'purchasing decisions, preferences for Reagent Grade HEPPS Buffer product.

Government Policies and Incentives: The research report analyse the impact of government policies and incentives on the Reagent Grade HEPPS Buffer market. This may include an assessment of regulatory frameworks, subsidies, tax incentives, and other measures aimed at promoting Reagent Grade HEPPS Buffer market. The report also evaluates the effectiveness of these policies in driving market growth.

Environmental Impact and Sustainability: The research report assess the environmental impact and sustainability aspects of the Reagent Grade HEPPS Buffer market.

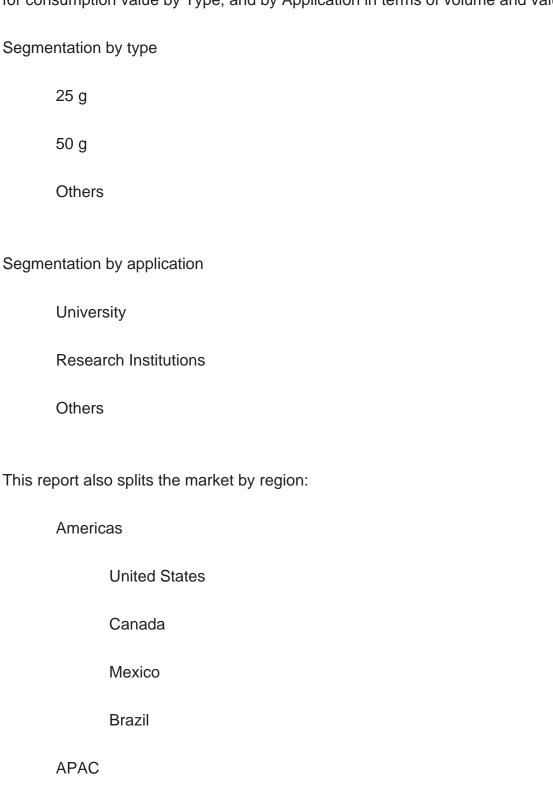
Market Forecasts and Future Outlook: Based on the analysis conducted, the research report provide market forecasts and outlook for the Reagent Grade HEPPS Buffer industry. This includes projections of market size, growth rates, regional trends, and predictions on technological advancements and policy developments.

Recommendations and Opportunities: The report conclude with recommendations for industry stakeholders, policymakers, and investors. It highlights potential opportunities for market players to capitalize on emerging trends, overcome challenges, and contribute to the growth and development of the Reagent Grade HEPPS Buffer market.



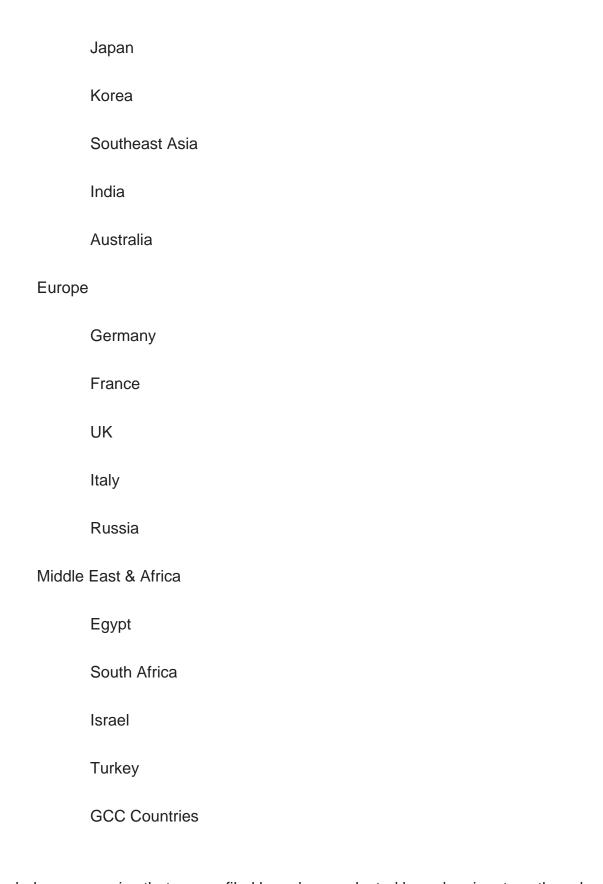
#### Market Segmentation:

Reagent Grade HEPPS Buffer market is split by Type and by Application. For the period 2018-2029, the growth among segments provides accurate calculations and forecasts for consumption value by Type, and by Application in terms of volume and value.



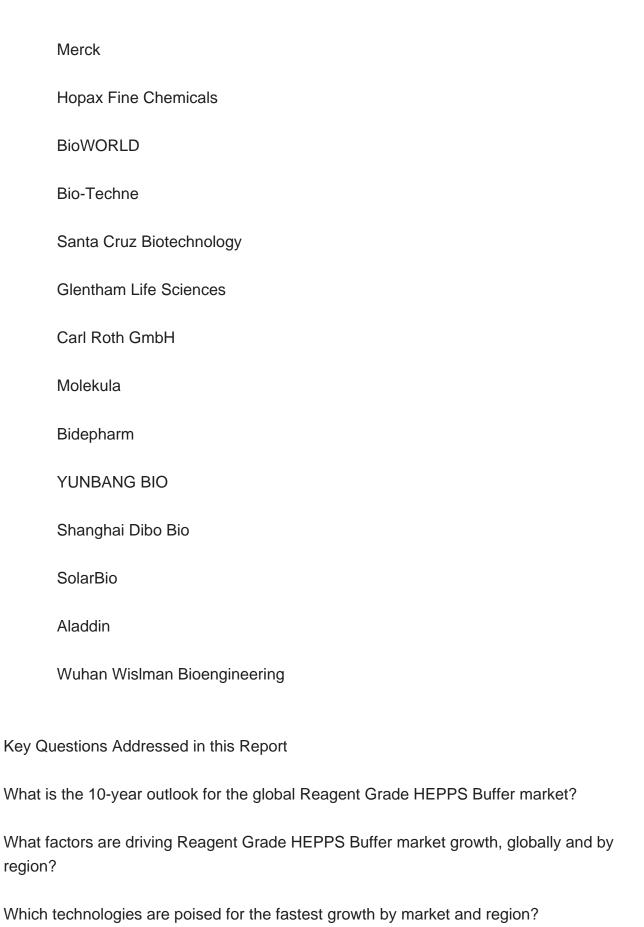
China





The below companies that are profiled have been selected based on inputs gathered from primary experts and analyzing the company's coverage, product portfolio, its market penetration.





How do Reagent Grade HEPPS Buffer market opportunities vary by end market size?

Global Reagent Grade HEPPS Buffer Market Growth 2023-2029



How does Reagent Grade HEPPS Buffer break out type, application?



#### **Contents**

#### 1 SCOPE OF THE REPORT

- 1.1 Market Introduction
- 1.2 Years Considered
- 1.3 Research Objectives
- 1.4 Market Research Methodology
- 1.5 Research Process and Data Source
- 1.6 Economic Indicators
- 1.7 Currency Considered
- 1.8 Market Estimation Caveats

#### **2 EXECUTIVE SUMMARY**

- 2.1 World Market Overview
  - 2.1.1 Global Reagent Grade HEPPS Buffer Annual Sales 2018-2029
- 2.1.2 World Current & Future Analysis for Reagent Grade HEPPS Buffer by Geographic Region, 2018, 2022 & 2029
- 2.1.3 World Current & Future Analysis for Reagent Grade HEPPS Buffer by Country/Region, 2018, 2022 & 2029
- 2.2 Reagent Grade HEPPS Buffer Segment by Type
  - 2.2.1 25 g
  - 2.2.2 50 g
  - 2.2.3 Others
- 2.3 Reagent Grade HEPPS Buffer Sales by Type
- 2.3.1 Global Reagent Grade HEPPS Buffer Sales Market Share by Type (2018-2023)
- 2.3.2 Global Reagent Grade HEPPS Buffer Revenue and Market Share by Type (2018-2023)
  - 2.3.3 Global Reagent Grade HEPPS Buffer Sale Price by Type (2018-2023)
- 2.4 Reagent Grade HEPPS Buffer Segment by Application
  - 2.4.1 University
  - 2.4.2 Research Institutions
  - 2.4.3 Others
- 2.5 Reagent Grade HEPPS Buffer Sales by Application
- 2.5.1 Global Reagent Grade HEPPS Buffer Sale Market Share by Application (2018-2023)
- 2.5.2 Global Reagent Grade HEPPS Buffer Revenue and Market Share by Application (2018-2023)



2.5.3 Global Reagent Grade HEPPS Buffer Sale Price by Application (2018-2023)

#### 3 GLOBAL REAGENT GRADE HEPPS BUFFER BY COMPANY

- 3.1 Global Reagent Grade HEPPS Buffer Breakdown Data by Company
  - 3.1.1 Global Reagent Grade HEPPS Buffer Annual Sales by Company (2018-2023)
- 3.1.2 Global Reagent Grade HEPPS Buffer Sales Market Share by Company (2018-2023)
- 3.2 Global Reagent Grade HEPPS Buffer Annual Revenue by Company (2018-2023)
  - 3.2.1 Global Reagent Grade HEPPS Buffer Revenue by Company (2018-2023)
- 3.2.2 Global Reagent Grade HEPPS Buffer Revenue Market Share by Company (2018-2023)
- 3.3 Global Reagent Grade HEPPS Buffer Sale Price by Company
- 3.4 Key Manufacturers Reagent Grade HEPPS Buffer Producing Area Distribution, Sales Area, Product Type
  - 3.4.1 Key Manufacturers Reagent Grade HEPPS Buffer Product Location Distribution
  - 3.4.2 Players Reagent Grade HEPPS Buffer Products Offered
- 3.5 Market Concentration Rate Analysis
  - 3.5.1 Competition Landscape Analysis
  - 3.5.2 Concentration Ratio (CR3, CR5 and CR10) & (2018-2023)
- 3.6 New Products and Potential Entrants
- 3.7 Mergers & Acquisitions, Expansion

## 4 WORLD HISTORIC REVIEW FOR REAGENT GRADE HEPPS BUFFER BY GEOGRAPHIC REGION

- 4.1 World Historic Reagent Grade HEPPS Buffer Market Size by Geographic Region (2018-2023)
- 4.1.1 Global Reagent Grade HEPPS Buffer Annual Sales by Geographic Region (2018-2023)
- 4.1.2 Global Reagent Grade HEPPS Buffer Annual Revenue by Geographic Region (2018-2023)
- 4.2 World Historic Reagent Grade HEPPS Buffer Market Size by Country/Region (2018-2023)
- 4.2.1 Global Reagent Grade HEPPS Buffer Annual Sales by Country/Region (2018-2023)
- 4.2.2 Global Reagent Grade HEPPS Buffer Annual Revenue by Country/Region (2018-2023)
- 4.3 Americas Reagent Grade HEPPS Buffer Sales Growth



- 4.4 APAC Reagent Grade HEPPS Buffer Sales Growth
- 4.5 Europe Reagent Grade HEPPS Buffer Sales Growth
- 4.6 Middle East & Africa Reagent Grade HEPPS Buffer Sales Growth

#### **5 AMERICAS**

- 5.1 Americas Reagent Grade HEPPS Buffer Sales by Country
  - 5.1.1 Americas Reagent Grade HEPPS Buffer Sales by Country (2018-2023)
  - 5.1.2 Americas Reagent Grade HEPPS Buffer Revenue by Country (2018-2023)
- 5.2 Americas Reagent Grade HEPPS Buffer Sales by Type
- 5.3 Americas Reagent Grade HEPPS Buffer Sales by Application
- 5.4 United States
- 5.5 Canada
- 5.6 Mexico
- 5.7 Brazil

#### 6 APAC

- 6.1 APAC Reagent Grade HEPPS Buffer Sales by Region
  - 6.1.1 APAC Reagent Grade HEPPS Buffer Sales by Region (2018-2023)
  - 6.1.2 APAC Reagent Grade HEPPS Buffer Revenue by Region (2018-2023)
- 6.2 APAC Reagent Grade HEPPS Buffer Sales by Type
- 6.3 APAC Reagent Grade HEPPS Buffer Sales by Application
- 6.4 China
- 6.5 Japan
- 6.6 South Korea
- 6.7 Southeast Asia
- 6.8 India
- 6.9 Australia
- 6.10 China Taiwan

#### **7 EUROPE**

- 7.1 Europe Reagent Grade HEPPS Buffer by Country
  - 7.1.1 Europe Reagent Grade HEPPS Buffer Sales by Country (2018-2023)
  - 7.1.2 Europe Reagent Grade HEPPS Buffer Revenue by Country (2018-2023)
- 7.2 Europe Reagent Grade HEPPS Buffer Sales by Type
- 7.3 Europe Reagent Grade HEPPS Buffer Sales by Application
- 7.4 Germany



- 7.5 France
- 7.6 UK
- 7.7 Italy
- 7.8 Russia

#### **8 MIDDLE EAST & AFRICA**

- 8.1 Middle East & Africa Reagent Grade HEPPS Buffer by Country
- 8.1.1 Middle East & Africa Reagent Grade HEPPS Buffer Sales by Country (2018-2023)
- 8.1.2 Middle East & Africa Reagent Grade HEPPS Buffer Revenue by Country (2018-2023)
- 8.2 Middle East & Africa Reagent Grade HEPPS Buffer Sales by Type
- 8.3 Middle East & Africa Reagent Grade HEPPS Buffer Sales by Application
- 8.4 Egypt
- 8.5 South Africa
- 8.6 Israel
- 8.7 Turkey
- 8.8 GCC Countries

#### 9 MARKET DRIVERS, CHALLENGES AND TRENDS

- 9.1 Market Drivers & Growth Opportunities
- 9.2 Market Challenges & Risks
- 9.3 Industry Trends

#### 10 MANUFACTURING COST STRUCTURE ANALYSIS

- 10.1 Raw Material and Suppliers
- 10.2 Manufacturing Cost Structure Analysis of Reagent Grade HEPPS Buffer
- 10.3 Manufacturing Process Analysis of Reagent Grade HEPPS Buffer
- 10.4 Industry Chain Structure of Reagent Grade HEPPS Buffer

#### 11 MARKETING, DISTRIBUTORS AND CUSTOMER

- 11.1 Sales Channel
  - 11.1.1 Direct Channels
  - 11.1.2 Indirect Channels
- 11.2 Reagent Grade HEPPS Buffer Distributors



#### 11.3 Reagent Grade HEPPS Buffer Customer

# 12 WORLD FORECAST REVIEW FOR REAGENT GRADE HEPPS BUFFER BY GEOGRAPHIC REGION

- 12.1 Global Reagent Grade HEPPS Buffer Market Size Forecast by Region
- 12.1.1 Global Reagent Grade HEPPS Buffer Forecast by Region (2024-2029)
- 12.1.2 Global Reagent Grade HEPPS Buffer Annual Revenue Forecast by Region (2024-2029)
- 12.2 Americas Forecast by Country
- 12.3 APAC Forecast by Region
- 12.4 Europe Forecast by Country
- 12.5 Middle East & Africa Forecast by Country
- 12.6 Global Reagent Grade HEPPS Buffer Forecast by Type
- 12.7 Global Reagent Grade HEPPS Buffer Forecast by Application

#### 13 KEY PLAYERS ANALYSIS

- 13.1 Merck
  - 13.1.1 Merck Company Information
  - 13.1.2 Merck Reagent Grade HEPPS Buffer Product Portfolios and Specifications
- 13.1.3 Merck Reagent Grade HEPPS Buffer Sales, Revenue, Price and Gross Margin (2018-2023)
  - 13.1.4 Merck Main Business Overview
  - 13.1.5 Merck Latest Developments
- 13.2 Hopax Fine Chemicals
  - 13.2.1 Hopax Fine Chemicals Company Information
- 13.2.2 Hopax Fine Chemicals Reagent Grade HEPPS Buffer Product Portfolios and Specifications
- 13.2.3 Hopax Fine Chemicals Reagent Grade HEPPS Buffer Sales, Revenue, Price and Gross Margin (2018-2023)
  - 13.2.4 Hopax Fine Chemicals Main Business Overview
  - 13.2.5 Hopax Fine Chemicals Latest Developments
- 13.3 BioWORLD
  - 13.3.1 BioWORLD Company Information
- 13.3.2 BioWORLD Reagent Grade HEPPS Buffer Product Portfolios and Specifications
- 13.3.3 BioWORLD Reagent Grade HEPPS Buffer Sales, Revenue, Price and Gross Margin (2018-2023)



- 13.3.4 BioWORLD Main Business Overview
- 13.3.5 BioWORLD Latest Developments
- 13.4 Bio-Techne
  - 13.4.1 Bio-Techne Company Information
- 13.4.2 Bio-Techne Reagent Grade HEPPS Buffer Product Portfolios and Specifications
- 13.4.3 Bio-Techne Reagent Grade HEPPS Buffer Sales, Revenue, Price and Gross Margin (2018-2023)
  - 13.4.4 Bio-Techne Main Business Overview
  - 13.4.5 Bio-Techne Latest Developments
- 13.5 Santa Cruz Biotechnology
  - 13.5.1 Santa Cruz Biotechnology Company Information
- 13.5.2 Santa Cruz Biotechnology Reagent Grade HEPPS Buffer Product Portfolios and Specifications
- 13.5.3 Santa Cruz Biotechnology Reagent Grade HEPPS Buffer Sales, Revenue, Price and Gross Margin (2018-2023)
  - 13.5.4 Santa Cruz Biotechnology Main Business Overview
  - 13.5.5 Santa Cruz Biotechnology Latest Developments
- 13.6 Glentham Life Sciences
  - 13.6.1 Glentham Life Sciences Company Information
- 13.6.2 Glentham Life Sciences Reagent Grade HEPPS Buffer Product Portfolios and Specifications
- 13.6.3 Glentham Life Sciences Reagent Grade HEPPS Buffer Sales, Revenue, Price and Gross Margin (2018-2023)
  - 13.6.4 Glentham Life Sciences Main Business Overview
  - 13.6.5 Glentham Life Sciences Latest Developments
- 13.7 Carl Roth GmbH
- 13.7.1 Carl Roth GmbH Company Information
- 13.7.2 Carl Roth GmbH Reagent Grade HEPPS Buffer Product Portfolios and Specifications
- 13.7.3 Carl Roth GmbH Reagent Grade HEPPS Buffer Sales, Revenue, Price and Gross Margin (2018-2023)
  - 13.7.4 Carl Roth GmbH Main Business Overview
  - 13.7.5 Carl Roth GmbH Latest Developments
- 13.8 Molekula
  - 13.8.1 Molekula Company Information
  - 13.8.2 Molekula Reagent Grade HEPPS Buffer Product Portfolios and Specifications
- 13.8.3 Molekula Reagent Grade HEPPS Buffer Sales, Revenue, Price and Gross Margin (2018-2023)



- 13.8.4 Molekula Main Business Overview
- 13.8.5 Molekula Latest Developments
- 13.9 Bidepharm
  - 13.9.1 Bidepharm Company Information
  - 13.9.2 Bidepharm Reagent Grade HEPPS Buffer Product Portfolios and Specifications
- 13.9.3 Bidepharm Reagent Grade HEPPS Buffer Sales, Revenue, Price and Gross Margin (2018-2023)
  - 13.9.4 Bidepharm Main Business Overview
  - 13.9.5 Bidepharm Latest Developments
- 13.10 YUNBANG BIO
  - 13.10.1 YUNBANG BIO Company Information
- 13.10.2 YUNBANG BIO Reagent Grade HEPPS Buffer Product Portfolios and Specifications
- 13.10.3 YUNBANG BIO Reagent Grade HEPPS Buffer Sales, Revenue, Price and Gross Margin (2018-2023)
  - 13.10.4 YUNBANG BIO Main Business Overview
  - 13.10.5 YUNBANG BIO Latest Developments
- 13.11 Shanghai Dibo Bio
  - 13.11.1 Shanghai Dibo Bio Company Information
- 13.11.2 Shanghai Dibo Bio Reagent Grade HEPPS Buffer Product Portfolios and Specifications
- 13.11.3 Shanghai Dibo Bio Reagent Grade HEPPS Buffer Sales, Revenue, Price and Gross Margin (2018-2023)
  - 13.11.4 Shanghai Dibo Bio Main Business Overview
  - 13.11.5 Shanghai Dibo Bio Latest Developments
- 13.12 SolarBio
  - 13.12.1 SolarBio Company Information
  - 13.12.2 SolarBio Reagent Grade HEPPS Buffer Product Portfolios and Specifications
- 13.12.3 SolarBio Reagent Grade HEPPS Buffer Sales, Revenue, Price and Gross Margin (2018-2023)
  - 13.12.4 SolarBio Main Business Overview
  - 13.12.5 SolarBio Latest Developments
- 13.13 Aladdin
  - 13.13.1 Aladdin Company Information
  - 13.13.2 Aladdin Reagent Grade HEPPS Buffer Product Portfolios and Specifications
- 13.13.3 Aladdin Reagent Grade HEPPS Buffer Sales, Revenue, Price and Gross Margin (2018-2023)
  - 13.13.4 Aladdin Main Business Overview
  - 13.13.5 Aladdin Latest Developments



- 13.14 Wuhan Wislman Bioengineering
  - 13.14.1 Wuhan Wislman Bioengineering Company Information
- 13.14.2 Wuhan Wislman Bioengineering Reagent Grade HEPPS Buffer Product Portfolios and Specifications
- 13.14.3 Wuhan Wislman Bioengineering Reagent Grade HEPPS Buffer Sales, Revenue, Price and Gross Margin (2018-2023)
  - 13.14.4 Wuhan Wislman Bioengineering Main Business Overview
  - 13.14.5 Wuhan Wislman Bioengineering Latest Developments

#### 14 RESEARCH FINDINGS AND CONCLUSION



#### **List Of Tables**

#### LIST OF TABLES

- Table 1. Reagent Grade HEPPS Buffer Annual Sales CAGR by Geographic Region (2018, 2022 & 2029) & (\$ millions)
- Table 2. Reagent Grade HEPPS Buffer Annual Sales CAGR by Country/Region (2018, 2022 & 2029) & (\$ millions)
- Table 3. Major Players of 25 g
- Table 4. Major Players of 50 g
- Table 5. Major Players of Others
- Table 6. Global Reagent Grade HEPPS Buffer Sales by Type (2018-2023) & (Kg)
- Table 7. Global Reagent Grade HEPPS Buffer Sales Market Share by Type (2018-2023)
- Table 8. Global Reagent Grade HEPPS Buffer Revenue by Type (2018-2023) & (\$ million)
- Table 9. Global Reagent Grade HEPPS Buffer Revenue Market Share by Type (2018-2023)
- Table 10. Global Reagent Grade HEPPS Buffer Sale Price by Type (2018-2023) & (US\$/Kg)
- Table 11. Global Reagent Grade HEPPS Buffer Sales by Application (2018-2023) & (Kg)
- Table 12. Global Reagent Grade HEPPS Buffer Sales Market Share by Application (2018-2023)
- Table 13. Global Reagent Grade HEPPS Buffer Revenue by Application (2018-2023)
- Table 14. Global Reagent Grade HEPPS Buffer Revenue Market Share by Application (2018-2023)
- Table 15. Global Reagent Grade HEPPS Buffer Sale Price by Application (2018-2023) & (US\$/Kg)
- Table 16. Global Reagent Grade HEPPS Buffer Sales by Company (2018-2023) & (Kg)
- Table 17. Global Reagent Grade HEPPS Buffer Sales Market Share by Company (2018-2023)
- Table 18. Global Reagent Grade HEPPS Buffer Revenue by Company (2018-2023) (\$ Millions)
- Table 19. Global Reagent Grade HEPPS Buffer Revenue Market Share by Company (2018-2023)
- Table 20. Global Reagent Grade HEPPS Buffer Sale Price by Company (2018-2023) & (US\$/Kg)
- Table 21. Key Manufacturers Reagent Grade HEPPS Buffer Producing Area



Distribution and Sales Area

Table 22. Players Reagent Grade HEPPS Buffer Products Offered

Table 23. Reagent Grade HEPPS Buffer Concentration Ratio (CR3, CR5 and CR10) & (2018-2023)

Table 24. New Products and Potential Entrants

Table 25. Mergers & Acquisitions, Expansion

Table 26. Global Reagent Grade HEPPS Buffer Sales by Geographic Region (2018-2023) & (Kg)

Table 27. Global Reagent Grade HEPPS Buffer Sales Market Share Geographic Region (2018-2023)

Table 28. Global Reagent Grade HEPPS Buffer Revenue by Geographic Region (2018-2023) & (\$ millions)

Table 29. Global Reagent Grade HEPPS Buffer Revenue Market Share by Geographic Region (2018-2023)

Table 30. Global Reagent Grade HEPPS Buffer Sales by Country/Region (2018-2023) & (Kg)

Table 31. Global Reagent Grade HEPPS Buffer Sales Market Share by Country/Region (2018-2023)

Table 32. Global Reagent Grade HEPPS Buffer Revenue by Country/Region (2018-2023) & (\$ millions)

Table 33. Global Reagent Grade HEPPS Buffer Revenue Market Share by Country/Region (2018-2023)

Table 34. Americas Reagent Grade HEPPS Buffer Sales by Country (2018-2023) & (Kg)

Table 35. Americas Reagent Grade HEPPS Buffer Sales Market Share by Country (2018-2023)

Table 36. Americas Reagent Grade HEPPS Buffer Revenue by Country (2018-2023) & (\$ Millions)

Table 37. Americas Reagent Grade HEPPS Buffer Revenue Market Share by Country (2018-2023)

Table 38. Americas Reagent Grade HEPPS Buffer Sales by Type (2018-2023) & (Kg)

Table 39. Americas Reagent Grade HEPPS Buffer Sales by Application (2018-2023) & (Kg)

Table 40. APAC Reagent Grade HEPPS Buffer Sales by Region (2018-2023) & (Kg)

Table 41. APAC Reagent Grade HEPPS Buffer Sales Market Share by Region (2018-2023)

Table 42. APAC Reagent Grade HEPPS Buffer Revenue by Region (2018-2023) & (\$ Millions)

Table 43. APAC Reagent Grade HEPPS Buffer Revenue Market Share by Region



(2018-2023)

Table 44. APAC Reagent Grade HEPPS Buffer Sales by Type (2018-2023) & (Kg)

Table 45. APAC Reagent Grade HEPPS Buffer Sales by Application (2018-2023) & (Kg)

Table 46. Europe Reagent Grade HEPPS Buffer Sales by Country (2018-2023) & (Kg)

Table 47. Europe Reagent Grade HEPPS Buffer Sales Market Share by Country (2018-2023)

Table 48. Europe Reagent Grade HEPPS Buffer Revenue by Country (2018-2023) & (\$ Millions)

Table 49. Europe Reagent Grade HEPPS Buffer Revenue Market Share by Country (2018-2023)

Table 50. Europe Reagent Grade HEPPS Buffer Sales by Type (2018-2023) & (Kg)

Table 51. Europe Reagent Grade HEPPS Buffer Sales by Application (2018-2023) & (Kg)

Table 52. Middle East & Africa Reagent Grade HEPPS Buffer Sales by Country (2018-2023) & (Kg)

Table 53. Middle East & Africa Reagent Grade HEPPS Buffer Sales Market Share by Country (2018-2023)

Table 54. Middle East & Africa Reagent Grade HEPPS Buffer Revenue by Country (2018-2023) & (\$ Millions)

Table 55. Middle East & Africa Reagent Grade HEPPS Buffer Revenue Market Share by Country (2018-2023)

Table 56. Middle East & Africa Reagent Grade HEPPS Buffer Sales by Type (2018-2023) & (Kg)

Table 57. Middle East & Africa Reagent Grade HEPPS Buffer Sales by Application (2018-2023) & (Kg)

Table 58. Key Market Drivers & Growth Opportunities of Reagent Grade HEPPS Buffer

Table 59. Key Market Challenges & Risks of Reagent Grade HEPPS Buffer

Table 60. Key Industry Trends of Reagent Grade HEPPS Buffer

Table 61. Reagent Grade HEPPS Buffer Raw Material

Table 62. Key Suppliers of Raw Materials

Table 63. Reagent Grade HEPPS Buffer Distributors List

Table 64. Reagent Grade HEPPS Buffer Customer List

Table 65. Global Reagent Grade HEPPS Buffer Sales Forecast by Region (2024-2029) & (Kg)

Table 66. Global Reagent Grade HEPPS Buffer Revenue Forecast by Region (2024-2029) & (\$ millions)

Table 67. Americas Reagent Grade HEPPS Buffer Sales Forecast by Country (2024-2029) & (Kg)



Table 68. Americas Reagent Grade HEPPS Buffer Revenue Forecast by Country (2024-2029) & (\$ millions)

Table 69. APAC Reagent Grade HEPPS Buffer Sales Forecast by Region (2024-2029) & (Kg)

Table 70. APAC Reagent Grade HEPPS Buffer Revenue Forecast by Region (2024-2029) & (\$ millions)

Table 71. Europe Reagent Grade HEPPS Buffer Sales Forecast by Country (2024-2029) & (Kg)

Table 72. Europe Reagent Grade HEPPS Buffer Revenue Forecast by Country (2024-2029) & (\$ millions)

Table 73. Middle East & Africa Reagent Grade HEPPS Buffer Sales Forecast by Country (2024-2029) & (Kg)

Table 74. Middle East & Africa Reagent Grade HEPPS Buffer Revenue Forecast by Country (2024-2029) & (\$ millions)

Table 75. Global Reagent Grade HEPPS Buffer Sales Forecast by Type (2024-2029) & (Kg)

Table 76. Global Reagent Grade HEPPS Buffer Revenue Forecast by Type (2024-2029) & (\$ Millions)

Table 77. Global Reagent Grade HEPPS Buffer Sales Forecast by Application (2024-2029) & (Kg)

Table 78. Global Reagent Grade HEPPS Buffer Revenue Forecast by Application (2024-2029) & (\$ Millions)

Table 79. Merck Basic Information, Reagent Grade HEPPS Buffer Manufacturing Base, Sales Area and Its Competitors

Table 80. Merck Reagent Grade HEPPS Buffer Product Portfolios and Specifications

Table 81. Merck Reagent Grade HEPPS Buffer Sales (Kg), Revenue (\$ Million), Price (US\$/Kg) and Gross Margin (2018-2023)

Table 82. Merck Main Business

Table 83. Merck Latest Developments

Table 84. Hopax Fine Chemicals Basic Information, Reagent Grade HEPPS Buffer Manufacturing Base, Sales Area and Its Competitors

Table 85. Hopax Fine Chemicals Reagent Grade HEPPS Buffer Product Portfolios and Specifications

Table 86. Hopax Fine Chemicals Reagent Grade HEPPS Buffer Sales (Kg), Revenue (\$ Million), Price (US\$/Kg) and Gross Margin (2018-2023)

Table 87. Hopax Fine Chemicals Main Business

Table 88. Hopax Fine Chemicals Latest Developments

Table 89. BioWORLD Basic Information, Reagent Grade HEPPS Buffer Manufacturing Base, Sales Area and Its Competitors



Table 90. BioWORLD Reagent Grade HEPPS Buffer Product Portfolios and Specifications

Table 91. BioWORLD Reagent Grade HEPPS Buffer Sales (Kg), Revenue (\$ Million),

Price (US\$/Kg) and Gross Margin (2018-2023)

Table 92. BioWORLD Main Business

Table 93. BioWORLD Latest Developments

Table 94. Bio-Techne Basic Information, Reagent Grade HEPPS Buffer Manufacturing

Base, Sales Area and Its Competitors

Table 95. Bio-Techne Reagent Grade HEPPS Buffer Product Portfolios and Specifications

Table 96. Bio-Techne Reagent Grade HEPPS Buffer Sales (Kg), Revenue (\$ Million),

Price (US\$/Kg) and Gross Margin (2018-2023)

Table 97. Bio-Techne Main Business

Table 98. Bio-Techne Latest Developments

Table 99. Santa Cruz Biotechnology Basic Information, Reagent Grade HEPPS Buffer Manufacturing Base, Sales Area and Its Competitors

Table 100. Santa Cruz Biotechnology Reagent Grade HEPPS Buffer Product Portfolios and Specifications

Table 101. Santa Cruz Biotechnology Reagent Grade HEPPS Buffer Sales (Kg),

Revenue (\$ Million), Price (US\$/Kg) and Gross Margin (2018-2023)

Table 102. Santa Cruz Biotechnology Main Business

Table 103. Santa Cruz Biotechnology Latest Developments

Table 104. Glentham Life Sciences Basic Information, Reagent Grade HEPPS Buffer Manufacturing Base, Sales Area and Its Competitors

Table 105. Glentham Life Sciences Reagent Grade HEPPS Buffer Product Portfolios and Specifications

Table 106. Glentham Life Sciences Reagent Grade HEPPS Buffer Sales (Kg), Revenue (\$ Million), Price (US\$/Kg) and Gross Margin (2018-2023)

Table 107. Glentham Life Sciences Main Business

Table 108. Glentham Life Sciences Latest Developments

Table 109. Carl Roth GmbH Basic Information, Reagent Grade HEPPS Buffer

Manufacturing Base, Sales Area and Its Competitors

Table 110. Carl Roth GmbH Reagent Grade HEPPS Buffer Product Portfolios and Specifications

Table 111. Carl Roth GmbH Reagent Grade HEPPS Buffer Sales (Kg), Revenue (\$

Million), Price (US\$/Kg) and Gross Margin (2018-2023)

Table 112. Carl Roth GmbH Main Business

Table 113. Carl Roth GmbH Latest Developments

Table 114. Molekula Basic Information, Reagent Grade HEPPS Buffer Manufacturing



Base, Sales Area and Its Competitors

Table 115. Molekula Reagent Grade HEPPS Buffer Product Portfolios and Specifications

Table 116. Molekula Reagent Grade HEPPS Buffer Sales (Kg), Revenue (\$ Million),

Price (US\$/Kg) and Gross Margin (2018-2023)

Table 117. Molekula Main Business

Table 118. Molekula Latest Developments

Table 119. Bidepharm Basic Information, Reagent Grade HEPPS Buffer Manufacturing

Base, Sales Area and Its Competitors

Table 120. Bidepharm Reagent Grade HEPPS Buffer Product Portfolios and Specifications

Table 121. Bidepharm Reagent Grade HEPPS Buffer Sales (Kg), Revenue (\$ Million),

Price (US\$/Kg) and Gross Margin (2018-2023)

Table 122. Bidepharm Main Business

Table 123. Bidepharm Latest Developments

Table 124. YUNBANG BIO Basic Information, Reagent Grade HEPPS Buffer

Manufacturing Base, Sales Area and Its Competitors

Table 125. YUNBANG BIO Reagent Grade HEPPS Buffer Product Portfolios and Specifications

Table 126. YUNBANG BIO Reagent Grade HEPPS Buffer Sales (Kg), Revenue (\$

Million), Price (US\$/Kg) and Gross Margin (2018-2023)

Table 127. YUNBANG BIO Main Business

Table 128. YUNBANG BIO Latest Developments

Table 129. Shanghai Dibo Bio Basic Information, Reagent Grade HEPPS Buffer

Manufacturing Base, Sales Area and Its Competitors

Table 130. Shanghai Dibo Bio Reagent Grade HEPPS Buffer Product Portfolios and Specifications

Table 131. Shanghai Dibo Bio Reagent Grade HEPPS Buffer Sales (Kg), Revenue (\$

Million), Price (US\$/Kg) and Gross Margin (2018-2023)

Table 132. Shanghai Dibo Bio Main Business

Table 133. Shanghai Dibo Bio Latest Developments

Table 134. SolarBio Basic Information, Reagent Grade HEPPS Buffer Manufacturing

Base, Sales Area and Its Competitors

Table 135. SolarBio Reagent Grade HEPPS Buffer Product Portfolios and

**Specifications** 

Table 136. SolarBio Reagent Grade HEPPS Buffer Sales (Kg), Revenue (\$ Million),

Price (US\$/Kg) and Gross Margin (2018-2023)

Table 137. SolarBio Main Business

Table 138. SolarBio Latest Developments



Table 139. Aladdin Basic Information, Reagent Grade HEPPS Buffer Manufacturing Base, Sales Area and Its Competitors

Table 140. Aladdin Reagent Grade HEPPS Buffer Product Portfolios and Specifications

Table 141. Aladdin Reagent Grade HEPPS Buffer Sales (Kg), Revenue (\$ Million),

Price (US\$/Kg) and Gross Margin (2018-2023)

Table 142. Aladdin Main Business

Table 143. Aladdin Latest Developments

Table 144. Wuhan Wislman Bioengineering Basic Information, Reagent Grade HEPPS Buffer Manufacturing Base, Sales Area and Its Competitors

Table 145. Wuhan Wislman Bioengineering Reagent Grade HEPPS Buffer Product Portfolios and Specifications

Table 146. Wuhan Wislman Bioengineering Reagent Grade HEPPS Buffer Sales (Kg), Revenue (\$ Million), Price (US\$/Kg) and Gross Margin (2018-2023)

Table 147. Wuhan Wislman Bioengineering Main Business

Table 148. Wuhan Wislman Bioengineering Latest Developments



### **List Of Figures**

#### LIST OF FIGURES

- Figure 1. Picture of Reagent Grade HEPPS Buffer
- Figure 2. Reagent Grade HEPPS Buffer Report Years Considered
- Figure 3. Research Objectives
- Figure 4. Research Methodology
- Figure 5. Research Process and Data Source
- Figure 6. Global Reagent Grade HEPPS Buffer Sales Growth Rate 2018-2029 (Kg)
- Figure 7. Global Reagent Grade HEPPS Buffer Revenue Growth Rate 2018-2029 (\$ Millions)
- Figure 8. Reagent Grade HEPPS Buffer Sales by Region (2018, 2022 & 2029) & (\$ Millions)
- Figure 9. Product Picture of 25 g
- Figure 10. Product Picture of 50 g
- Figure 11. Product Picture of Others
- Figure 12. Global Reagent Grade HEPPS Buffer Sales Market Share by Type in 2022
- Figure 13. Global Reagent Grade HEPPS Buffer Revenue Market Share by Type (2018-2023)
- Figure 14. Reagent Grade HEPPS Buffer Consumed in University
- Figure 15. Global Reagent Grade HEPPS Buffer Market: University (2018-2023) & (Kg)
- Figure 16. Reagent Grade HEPPS Buffer Consumed in Research Institutions
- Figure 17. Global Reagent Grade HEPPS Buffer Market: Research Institutions (2018-2023) & (Kg)
- Figure 18. Reagent Grade HEPPS Buffer Consumed in Others
- Figure 19. Global Reagent Grade HEPPS Buffer Market: Others (2018-2023) & (Kg)
- Figure 20. Global Reagent Grade HEPPS Buffer Sales Market Share by Application (2022)
- Figure 21. Global Reagent Grade HEPPS Buffer Revenue Market Share by Application in 2022
- Figure 22. Reagent Grade HEPPS Buffer Sales Market by Company in 2022 (Kg)
- Figure 23. Global Reagent Grade HEPPS Buffer Sales Market Share by Company in 2022
- Figure 24. Reagent Grade HEPPS Buffer Revenue Market by Company in 2022 (\$ Million)
- Figure 25. Global Reagent Grade HEPPS Buffer Revenue Market Share by Company in 2022
- Figure 26. Global Reagent Grade HEPPS Buffer Sales Market Share by Geographic



Region (2018-2023)

Figure 27. Global Reagent Grade HEPPS Buffer Revenue Market Share by Geographic Region in 2022

Figure 28. Americas Reagent Grade HEPPS Buffer Sales 2018-2023 (Kg)

Figure 29. Americas Reagent Grade HEPPS Buffer Revenue 2018-2023 (\$ Millions)

Figure 30. APAC Reagent Grade HEPPS Buffer Sales 2018-2023 (Kg)

Figure 31. APAC Reagent Grade HEPPS Buffer Revenue 2018-2023 (\$ Millions)

Figure 32. Europe Reagent Grade HEPPS Buffer Sales 2018-2023 (Kg)

Figure 33. Europe Reagent Grade HEPPS Buffer Revenue 2018-2023 (\$ Millions)

Figure 34. Middle East & Africa Reagent Grade HEPPS Buffer Sales 2018-2023 (Kg)

Figure 35. Middle East & Africa Reagent Grade HEPPS Buffer Revenue 2018-2023 (\$ Millions)

Figure 36. Americas Reagent Grade HEPPS Buffer Sales Market Share by Country in 2022

Figure 37. Americas Reagent Grade HEPPS Buffer Revenue Market Share by Country in 2022

Figure 38. Americas Reagent Grade HEPPS Buffer Sales Market Share by Type (2018-2023)

Figure 39. Americas Reagent Grade HEPPS Buffer Sales Market Share by Application (2018-2023)

Figure 40. United States Reagent Grade HEPPS Buffer Revenue Growth 2018-2023 (\$ Millions)

Figure 41. Canada Reagent Grade HEPPS Buffer Revenue Growth 2018-2023 (\$ Millions)

Figure 42. Mexico Reagent Grade HEPPS Buffer Revenue Growth 2018-2023 (\$ Millions)

Figure 43. Brazil Reagent Grade HEPPS Buffer Revenue Growth 2018-2023 (\$ Millions)

Figure 44. APAC Reagent Grade HEPPS Buffer Sales Market Share by Region in 2022

Figure 45. APAC Reagent Grade HEPPS Buffer Revenue Market Share by Regions in 2022

Figure 46. APAC Reagent Grade HEPPS Buffer Sales Market Share by Type (2018-2023)

Figure 47. APAC Reagent Grade HEPPS Buffer Sales Market Share by Application (2018-2023)

Figure 48. China Reagent Grade HEPPS Buffer Revenue Growth 2018-2023 (\$ Millions)

Figure 49. Japan Reagent Grade HEPPS Buffer Revenue Growth 2018-2023 (\$ Millions)

Figure 50. South Korea Reagent Grade HEPPS Buffer Revenue Growth 2018-2023 (\$



#### Millions)

- Figure 51. Southeast Asia Reagent Grade HEPPS Buffer Revenue Growth 2018-2023 (\$ Millions)
- Figure 52. India Reagent Grade HEPPS Buffer Revenue Growth 2018-2023 (\$ Millions)
- Figure 53. Australia Reagent Grade HEPPS Buffer Revenue Growth 2018-2023 (\$ Millions)
- Figure 54. China Taiwan Reagent Grade HEPPS Buffer Revenue Growth 2018-2023 (\$ Millions)
- Figure 55. Europe Reagent Grade HEPPS Buffer Sales Market Share by Country in 2022
- Figure 56. Europe Reagent Grade HEPPS Buffer Revenue Market Share by Country in 2022
- Figure 57. Europe Reagent Grade HEPPS Buffer Sales Market Share by Type (2018-2023)
- Figure 58. Europe Reagent Grade HEPPS Buffer Sales Market Share by Application (2018-2023)
- Figure 59. Germany Reagent Grade HEPPS Buffer Revenue Growth 2018-2023 (\$ Millions)
- Figure 60. France Reagent Grade HEPPS Buffer Revenue Growth 2018-2023 (\$ Millions)
- Figure 61. UK Reagent Grade HEPPS Buffer Revenue Growth 2018-2023 (\$ Millions)
- Figure 62. Italy Reagent Grade HEPPS Buffer Revenue Growth 2018-2023 (\$ Millions)
- Figure 63. Russia Reagent Grade HEPPS Buffer Revenue Growth 2018-2023 (\$ Millions)
- Figure 64. Middle East & Africa Reagent Grade HEPPS Buffer Sales Market Share by Country in 2022
- Figure 65. Middle East & Africa Reagent Grade HEPPS Buffer Revenue Market Share by Country in 2022
- Figure 66. Middle East & Africa Reagent Grade HEPPS Buffer Sales Market Share by Type (2018-2023)
- Figure 67. Middle East & Africa Reagent Grade HEPPS Buffer Sales Market Share by Application (2018-2023)
- Figure 68. Egypt Reagent Grade HEPPS Buffer Revenue Growth 2018-2023 (\$ Millions)
- Figure 69. South Africa Reagent Grade HEPPS Buffer Revenue Growth 2018-2023 (\$ Millions)
- Figure 70. Israel Reagent Grade HEPPS Buffer Revenue Growth 2018-2023 (\$ Millions)
- Figure 71. Turkey Reagent Grade HEPPS Buffer Revenue Growth 2018-2023 (\$ Millions)



Figure 72. GCC Country Reagent Grade HEPPS Buffer Revenue Growth 2018-2023 (\$ Millions)

Figure 73. Manufacturing Cost Structure Analysis of Reagent Grade HEPPS Buffer in 2022

Figure 74. Manufacturing Process Analysis of Reagent Grade HEPPS Buffer

Figure 75. Industry Chain Structure of Reagent Grade HEPPS Buffer

Figure 76. Channels of Distribution

Figure 77. Global Reagent Grade HEPPS Buffer Sales Market Forecast by Region (2024-2029)

Figure 78. Global Reagent Grade HEPPS Buffer Revenue Market Share Forecast by Region (2024-2029)

Figure 79. Global Reagent Grade HEPPS Buffer Sales Market Share Forecast by Type (2024-2029)

Figure 80. Global Reagent Grade HEPPS Buffer Revenue Market Share Forecast by Type (2024-2029)

Figure 81. Global Reagent Grade HEPPS Buffer Sales Market Share Forecast by Application (2024-2029)

Figure 82. Global Reagent Grade HEPPS Buffer Revenue Market Share Forecast by Application (2024-2029)



#### I would like to order

Product name: Global Reagent Grade HEPPS Buffer Market Growth 2023-2029

Product link: https://marketpublishers.com/r/G2088DA3BBB6EN.html

Price: US\$ 3,660.00 (Single User License / Electronic Delivery)

If you want to order Corporate License or Hard Copy, please, contact our Customer

Service:

info@marketpublishers.com

### **Payment**

To pay by Credit Card (Visa, MasterCard, American Express, PayPal), please, click button on product page <a href="https://marketpublishers.com/r/G2088DA3BB6EN.html">https://marketpublishers.com/r/G2088DA3BB6EN.html</a>

To pay by Wire Transfer, please, fill in your contact details in the form below:

First name:	
Last name:	
Email:	
Company:	
Address:	
City:	
Zip code:	
Country:	
Tel:	
Fax:	
Your message:	
	**All fields are required
	Custumer signature

Please, note that by ordering from marketpublishers.com you are agreeing to our Terms & Conditions at <a href="https://marketpublishers.com/docs/terms.html">https://marketpublishers.com/docs/terms.html</a>

To place an order via fax simply print this form, fill in the information below and fax the completed form to +44 20 7900 3970