

Global Ready to Use Skim Coating Market Growth 2024-2030

https://marketpublishers.com/r/G4448412A1B3EN.html

Date: June 2024

Pages: 114

Price: US\$ 3,660.00 (Single User License)

ID: G4448412A1B3EN

Abstracts

The report requires updating with new data and is sent in 48 hours after order is placed.

According to our LPI (LP Information) latest study, the global Ready to Use Skim Coating market size was valued at US\$ million in 2023. With growing demand in downstream market, the Ready to Use Skim Coating is forecast to a readjusted size of US\$ million by 2030 with a CAGR of % during review period.

The research report highlights the growth potential of the global Ready to Use Skim Coating market. Ready to Use Skim Coating are expected to show stable growth in the future market. However, product differentiation, reducing costs, and supply chain optimization remain crucial for the widespread adoption of Ready to Use Skim Coating. Market players need to invest in research and development, forge strategic partnerships, and align their offerings with evolving consumer preferences to capitalize on the immense opportunities presented by the Ready to Use Skim Coating market.

Key Features:

The report on Ready to Use Skim Coating market reflects various aspects and provide valuable insights into the industry.

Market Size and Growth: The research report provide an overview of the current size and growth of the Ready to Use Skim Coating market. It may include historical data, market segmentation by Type (e.g., 26%-28% Water Demand, 28%-30% Water Demand), and regional breakdowns.

Market Drivers and Challenges: The report can identify and analyse the factors driving



the growth of the Ready to Use Skim Coating market, such as government regulations, environmental concerns, technological advancements, and changing consumer preferences. It can also highlight the challenges faced by the industry, including infrastructure limitations, range anxiety, and high upfront costs.

Competitive Landscape: The research report provides analysis of the competitive landscape within the Ready to Use Skim Coating market. It includes profiles of key players, their market share, strategies, and product offerings. The report can also highlight emerging players and their potential impact on the market.

Technological Developments: The research report can delve into the latest technological developments in the Ready to Use Skim Coating industry. This include advancements in Ready to Use Skim Coating technology, Ready to Use Skim Coating new entrants, Ready to Use Skim Coating new investment, and other innovations that are shaping the future of Ready to Use Skim Coating.

Downstream Procumbent Preference: The report can shed light on customer procumbent behaviour and adoption trends in the Ready to Use Skim Coating market. It includes factors influencing customer 'purchasing decisions, preferences for Ready to Use Skim Coating product.

Government Policies and Incentives: The research report analyse the impact of government policies and incentives on the Ready to Use Skim Coating market. This may include an assessment of regulatory frameworks, subsidies, tax incentives, and other measures aimed at promoting Ready to Use Skim Coating market. The report also evaluates the effectiveness of these policies in driving market growth.

Environmental Impact and Sustainability: The research report assess the environmental impact and sustainability aspects of the Ready to Use Skim Coating market.

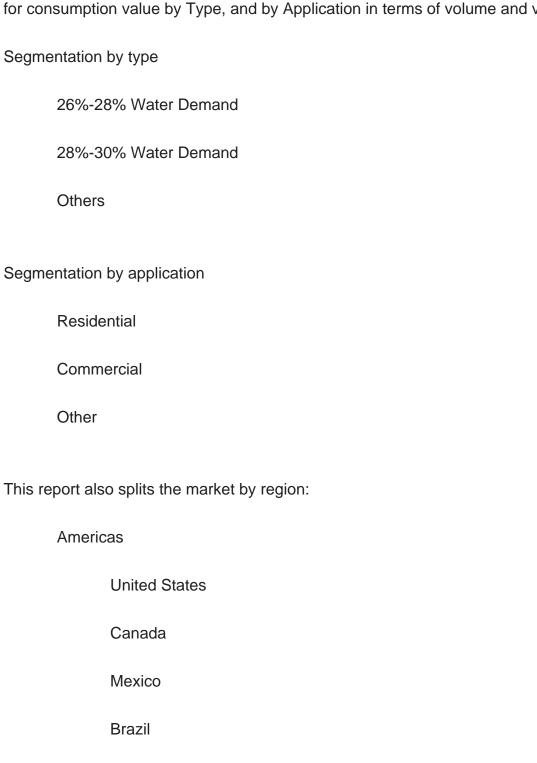
Market Forecasts and Future Outlook: Based on the analysis conducted, the research report provide market forecasts and outlook for the Ready to Use Skim Coating industry. This includes projections of market size, growth rates, regional trends, and predictions on technological advancements and policy developments.

Recommendations and Opportunities: The report conclude with recommendations for industry stakeholders, policymakers, and investors. It highlights potential opportunities for market players to capitalize on emerging trends, overcome challenges, and contribute to the growth and development of the Ready to Use Skim Coating market.



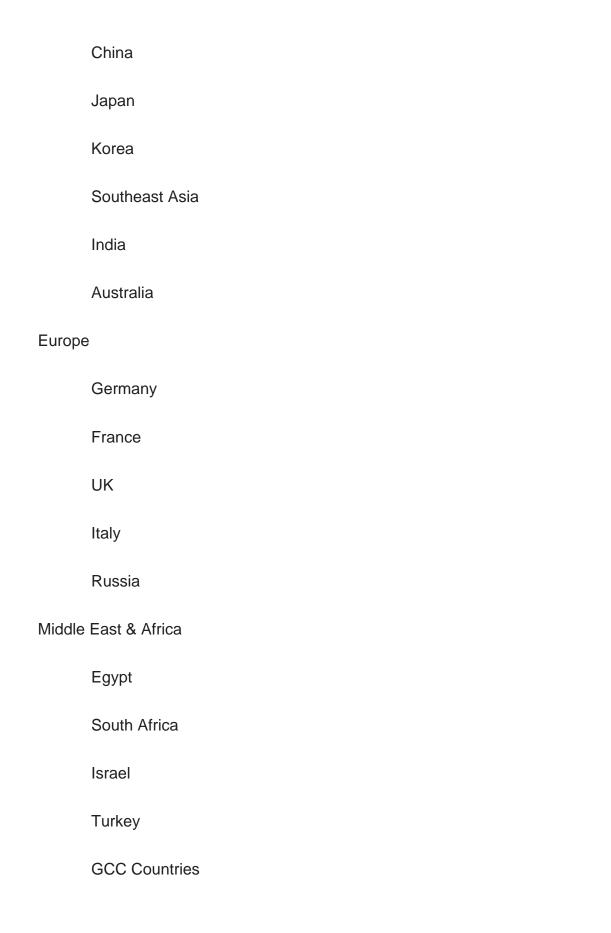
Market Segmentation:

Ready to Use Skim Coating market is split by Type and by Application. For the period 2019-2030, the growth among segments provides accurate calculations and forecasts for consumption value by Type, and by Application in terms of volume and value.



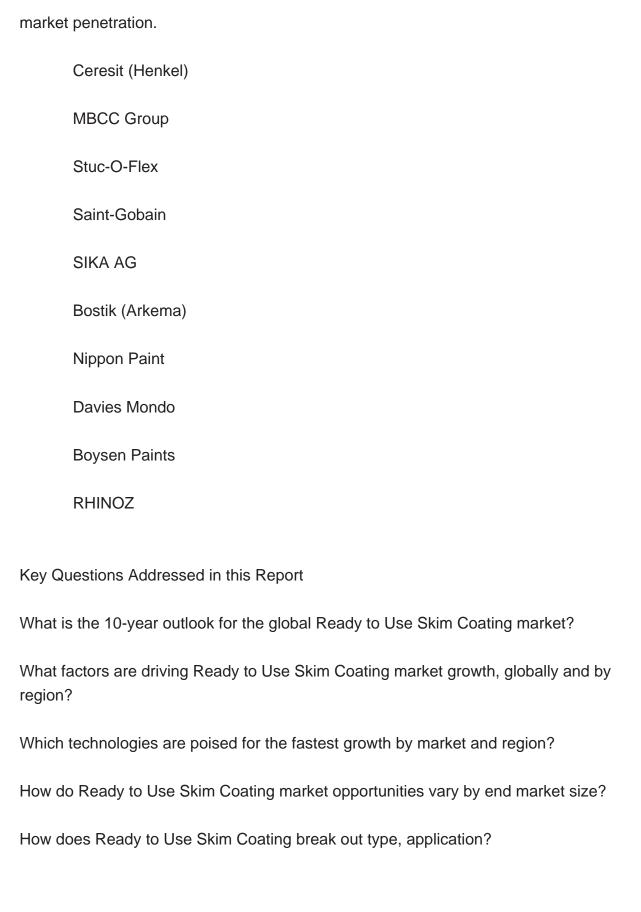
APAC





The below companies that are profiled have been selected based on inputs gathered from primary experts and analyzing the company's coverage, product portfolio, its







Contents

1 SCOPE OF THE REPORT

- 1.1 Market Introduction
- 1.2 Years Considered
- 1.3 Research Objectives
- 1.4 Market Research Methodology
- 1.5 Research Process and Data Source
- 1.6 Economic Indicators
- 1.7 Currency Considered
- 1.8 Market Estimation Caveats

2 EXECUTIVE SUMMARY

- 2.1 World Market Overview
 - 2.1.1 Global Ready to Use Skim Coating Annual Sales 2019-2030
- 2.1.2 World Current & Future Analysis for Ready to Use Skim Coating by Geographic Region, 2019, 2023 & 2030
- 2.1.3 World Current & Future Analysis for Ready to Use Skim Coating by Country/Region, 2019, 2023 & 2030
- 2.2 Ready to Use Skim Coating Segment by Type
 - 2.2.1 26%-28% Water Demand
 - 2.2.2 28%-30% Water Demand
 - 2.2.3 Others
- 2.3 Ready to Use Skim Coating Sales by Type
 - 2.3.1 Global Ready to Use Skim Coating Sales Market Share by Type (2019-2024)
- 2.3.2 Global Ready to Use Skim Coating Revenue and Market Share by Type (2019-2024)
- 2.3.3 Global Ready to Use Skim Coating Sale Price by Type (2019-2024)
- 2.4 Ready to Use Skim Coating Segment by Application
 - 2.4.1 Residential
 - 2.4.2 Commercial
 - 2.4.3 Other
- 2.5 Ready to Use Skim Coating Sales by Application
- 2.5.1 Global Ready to Use Skim Coating Sale Market Share by Application (2019-2024)
- 2.5.2 Global Ready to Use Skim Coating Revenue and Market Share by Application (2019-2024)



2.5.3 Global Ready to Use Skim Coating Sale Price by Application (2019-2024)

3 GLOBAL READY TO USE SKIM COATING BY COMPANY

- 3.1 Global Ready to Use Skim Coating Breakdown Data by Company
- 3.1.1 Global Ready to Use Skim Coating Annual Sales by Company (2019-2024)
- 3.1.2 Global Ready to Use Skim Coating Sales Market Share by Company (2019-2024)
- 3.2 Global Ready to Use Skim Coating Annual Revenue by Company (2019-2024)
 - 3.2.1 Global Ready to Use Skim Coating Revenue by Company (2019-2024)
- 3.2.2 Global Ready to Use Skim Coating Revenue Market Share by Company (2019-2024)
- 3.3 Global Ready to Use Skim Coating Sale Price by Company
- 3.4 Key Manufacturers Ready to Use Skim Coating Producing Area Distribution, Sales Area, Product Type
 - 3.4.1 Key Manufacturers Ready to Use Skim Coating Product Location Distribution
 - 3.4.2 Players Ready to Use Skim Coating Products Offered
- 3.5 Market Concentration Rate Analysis
 - 3.5.1 Competition Landscape Analysis
 - 3.5.2 Concentration Ratio (CR3, CR5 and CR10) & (2019-2024)
- 3.6 New Products and Potential Entrants
- 3.7 Mergers & Acquisitions, Expansion

4 WORLD HISTORIC REVIEW FOR READY TO USE SKIM COATING BY GEOGRAPHIC REGION

- 4.1 World Historic Ready to Use Skim Coating Market Size by Geographic Region (2019-2024)
- 4.1.1 Global Ready to Use Skim Coating Annual Sales by Geographic Region (2019-2024)
- 4.1.2 Global Ready to Use Skim Coating Annual Revenue by Geographic Region (2019-2024)
- 4.2 World Historic Ready to Use Skim Coating Market Size by Country/Region (2019-2024)
 - 4.2.1 Global Ready to Use Skim Coating Annual Sales by Country/Region (2019-2024)
- 4.2.2 Global Ready to Use Skim Coating Annual Revenue by Country/Region (2019-2024)
- 4.3 Americas Ready to Use Skim Coating Sales Growth
- 4.4 APAC Ready to Use Skim Coating Sales Growth



- 4.5 Europe Ready to Use Skim Coating Sales Growth
- 4.6 Middle East & Africa Ready to Use Skim Coating Sales Growth

5 AMERICAS

- 5.1 Americas Ready to Use Skim Coating Sales by Country
 - 5.1.1 Americas Ready to Use Skim Coating Sales by Country (2019-2024)
- 5.1.2 Americas Ready to Use Skim Coating Revenue by Country (2019-2024)
- 5.2 Americas Ready to Use Skim Coating Sales by Type
- 5.3 Americas Ready to Use Skim Coating Sales by Application
- 5.4 United States
- 5.5 Canada
- 5.6 Mexico
- 5.7 Brazil

6 APAC

- 6.1 APAC Ready to Use Skim Coating Sales by Region
 - 6.1.1 APAC Ready to Use Skim Coating Sales by Region (2019-2024)
 - 6.1.2 APAC Ready to Use Skim Coating Revenue by Region (2019-2024)
- 6.2 APAC Ready to Use Skim Coating Sales by Type
- 6.3 APAC Ready to Use Skim Coating Sales by Application
- 6.4 China
- 6.5 Japan
- 6.6 South Korea
- 6.7 Southeast Asia
- 6.8 India
- 6.9 Australia
- 6.10 China Taiwan

7 EUROPE

- 7.1 Europe Ready to Use Skim Coating by Country
- 7.1.1 Europe Ready to Use Skim Coating Sales by Country (2019-2024)
- 7.1.2 Europe Ready to Use Skim Coating Revenue by Country (2019-2024)
- 7.2 Europe Ready to Use Skim Coating Sales by Type
- 7.3 Europe Ready to Use Skim Coating Sales by Application
- 7.4 Germany
- 7.5 France



- 7.6 UK
- 7.7 Italy
- 7.8 Russia

8 MIDDLE EAST & AFRICA

- 8.1 Middle East & Africa Ready to Use Skim Coating by Country
 - 8.1.1 Middle East & Africa Ready to Use Skim Coating Sales by Country (2019-2024)
- 8.1.2 Middle East & Africa Ready to Use Skim Coating Revenue by Country (2019-2024)
- 8.2 Middle East & Africa Ready to Use Skim Coating Sales by Type
- 8.3 Middle East & Africa Ready to Use Skim Coating Sales by Application
- 8.4 Egypt
- 8.5 South Africa
- 8.6 Israel
- 8.7 Turkey
- 8.8 GCC Countries

9 MARKET DRIVERS, CHALLENGES AND TRENDS

- 9.1 Market Drivers & Growth Opportunities
- 9.2 Market Challenges & Risks
- 9.3 Industry Trends

10 MANUFACTURING COST STRUCTURE ANALYSIS

- 10.1 Raw Material and Suppliers
- 10.2 Manufacturing Cost Structure Analysis of Ready to Use Skim Coating
- 10.3 Manufacturing Process Analysis of Ready to Use Skim Coating
- 10.4 Industry Chain Structure of Ready to Use Skim Coating

11 MARKETING, DISTRIBUTORS AND CUSTOMER

- 11.1 Sales Channel
 - 11.1.1 Direct Channels
 - 11.1.2 Indirect Channels
- 11.2 Ready to Use Skim Coating Distributors
- 11.3 Ready to Use Skim Coating Customer



12 WORLD FORECAST REVIEW FOR READY TO USE SKIM COATING BY GEOGRAPHIC REGION

- 12.1 Global Ready to Use Skim Coating Market Size Forecast by Region
 - 12.1.1 Global Ready to Use Skim Coating Forecast by Region (2025-2030)
- 12.1.2 Global Ready to Use Skim Coating Annual Revenue Forecast by Region (2025-2030)
- 12.2 Americas Forecast by Country
- 12.3 APAC Forecast by Region
- 12.4 Europe Forecast by Country
- 12.5 Middle East & Africa Forecast by Country
- 12.6 Global Ready to Use Skim Coating Forecast by Type
- 12.7 Global Ready to Use Skim Coating Forecast by Application

13 KEY PLAYERS ANALYSIS

- 13.1 Ceresit (Henkel)
 - 13.1.1 Ceresit (Henkel) Company Information
- 13.1.2 Ceresit (Henkel) Ready to Use Skim Coating Product Portfolios and Specifications
- 13.1.3 Ceresit (Henkel) Ready to Use Skim Coating Sales, Revenue, Price and Gross Margin (2019-2024)
 - 13.1.4 Ceresit (Henkel) Main Business Overview
 - 13.1.5 Ceresit (Henkel) Latest Developments
- 13.2 MBCC Group
 - 13.2.1 MBCC Group Company Information
 - 13.2.2 MBCC Group Ready to Use Skim Coating Product Portfolios and Specifications
- 13.2.3 MBCC Group Ready to Use Skim Coating Sales, Revenue, Price and Gross Margin (2019-2024)
 - 13.2.4 MBCC Group Main Business Overview
 - 13.2.5 MBCC Group Latest Developments
- 13.3 Stuc-O-Flex
 - 13.3.1 Stuc-O-Flex Company Information
 - 13.3.2 Stuc-O-Flex Ready to Use Skim Coating Product Portfolios and Specifications
- 13.3.3 Stuc-O-Flex Ready to Use Skim Coating Sales, Revenue, Price and Gross
- Margin (2019-2024)
 - 13.3.4 Stuc-O-Flex Main Business Overview
 - 13.3.5 Stuc-O-Flex Latest Developments
- 13.4 Saint-Gobain



- 13.4.1 Saint-Gobain Company Information
- 13.4.2 Saint-Gobain Ready to Use Skim Coating Product Portfolios and Specifications
- 13.4.3 Saint-Gobain Ready to Use Skim Coating Sales, Revenue, Price and Gross Margin (2019-2024)
 - 13.4.4 Saint-Gobain Main Business Overview
 - 13.4.5 Saint-Gobain Latest Developments
- **13.5 SIKA AG**
 - 13.5.1 SIKA AG Company Information
 - 13.5.2 SIKA AG Ready to Use Skim Coating Product Portfolios and Specifications
- 13.5.3 SIKA AG Ready to Use Skim Coating Sales, Revenue, Price and Gross Margin (2019-2024)
 - 13.5.4 SIKA AG Main Business Overview
 - 13.5.5 SIKA AG Latest Developments
- 13.6 Bostik (Arkema)
 - 13.6.1 Bostik (Arkema) Company Information
- 13.6.2 Bostik (Arkema) Ready to Use Skim Coating Product Portfolios and Specifications
- 13.6.3 Bostik (Arkema) Ready to Use Skim Coating Sales, Revenue, Price and Gross Margin (2019-2024)
 - 13.6.4 Bostik (Arkema) Main Business Overview
 - 13.6.5 Bostik (Arkema) Latest Developments
- 13.7 Nippon Paint
 - 13.7.1 Nippon Paint Company Information
 - 13.7.2 Nippon Paint Ready to Use Skim Coating Product Portfolios and Specifications
- 13.7.3 Nippon Paint Ready to Use Skim Coating Sales, Revenue, Price and Gross Margin (2019-2024)
 - 13.7.4 Nippon Paint Main Business Overview
 - 13.7.5 Nippon Paint Latest Developments
- 13.8 Davies Mondo
 - 13.8.1 Davies Mondo Company Information
- 13.8.2 Davies Mondo Ready to Use Skim Coating Product Portfolios and

Specifications

- 13.8.3 Davies Mondo Ready to Use Skim Coating Sales, Revenue, Price and Gross Margin (2019-2024)
 - 13.8.4 Davies Mondo Main Business Overview
 - 13.8.5 Davies Mondo Latest Developments
- 13.9 Boysen Paints
 - 13.9.1 Boysen Paints Company Information
 - 13.9.2 Boysen Paints Ready to Use Skim Coating Product Portfolios and



Specifications

- 13.9.3 Boysen Paints Ready to Use Skim Coating Sales, Revenue, Price and Gross Margin (2019-2024)
 - 13.9.4 Boysen Paints Main Business Overview
 - 13.9.5 Boysen Paints Latest Developments
- **13.10 RHINOZ**
 - 13.10.1 RHINOZ Company Information
 - 13.10.2 RHINOZ Ready to Use Skim Coating Product Portfolios and Specifications
- 13.10.3 RHINOZ Ready to Use Skim Coating Sales, Revenue, Price and Gross Margin (2019-2024)
 - 13.10.4 RHINOZ Main Business Overview
 - 13.10.5 RHINOZ Latest Developments

14 RESEARCH FINDINGS AND CONCLUSION



List Of Tables

LIST OF TABLES

- Table 1. Ready to Use Skim Coating Annual Sales CAGR by Geographic Region (2019, 2023 & 2030) & (\$ millions)
- Table 2. Ready to Use Skim Coating Annual Sales CAGR by Country/Region (2019, 2023 & 2030) & (\$ millions)
- Table 3. Major Players of 26%-28% Water Demand
- Table 4. Major Players of 28%-30% Water Demand
- Table 5. Major Players of Others
- Table 6. Global Ready to Use Skim Coating Sales by Type (2019-2024) & (Kiloton)
- Table 7. Global Ready to Use Skim Coating Sales Market Share by Type (2019-2024)
- Table 8. Global Ready to Use Skim Coating Revenue by Type (2019-2024) & (\$ million)
- Table 9. Global Ready to Use Skim Coating Revenue Market Share by Type (2019-2024)
- Table 10. Global Ready to Use Skim Coating Sale Price by Type (2019-2024) & (US\$/Ton)
- Table 11. Global Ready to Use Skim Coating Sales by Application (2019-2024) & (Kiloton)
- Table 12. Global Ready to Use Skim Coating Sales Market Share by Application (2019-2024)
- Table 13. Global Ready to Use Skim Coating Revenue by Application (2019-2024)
- Table 14. Global Ready to Use Skim Coating Revenue Market Share by Application (2019-2024)
- Table 15. Global Ready to Use Skim Coating Sale Price by Application (2019-2024) & (US\$/Ton)
- Table 16. Global Ready to Use Skim Coating Sales by Company (2019-2024) & (Kiloton)
- Table 17. Global Ready to Use Skim Coating Sales Market Share by Company (2019-2024)
- Table 18. Global Ready to Use Skim Coating Revenue by Company (2019-2024) (\$ Millions)
- Table 19. Global Ready to Use Skim Coating Revenue Market Share by Company (2019-2024)
- Table 20. Global Ready to Use Skim Coating Sale Price by Company (2019-2024) & (US\$/Ton)
- Table 21. Key Manufacturers Ready to Use Skim Coating Producing Area Distribution and Sales Area



- Table 22. Players Ready to Use Skim Coating Products Offered
- Table 23. Ready to Use Skim Coating Concentration Ratio (CR3, CR5 and CR10) & (2019-2024)
- Table 24. New Products and Potential Entrants
- Table 25. Mergers & Acquisitions, Expansion
- Table 26. Global Ready to Use Skim Coating Sales by Geographic Region (2019-2024) & (Kiloton)
- Table 27. Global Ready to Use Skim Coating Sales Market Share Geographic Region (2019-2024)
- Table 28. Global Ready to Use Skim Coating Revenue by Geographic Region (2019-2024) & (\$ millions)
- Table 29. Global Ready to Use Skim Coating Revenue Market Share by Geographic Region (2019-2024)
- Table 30. Global Ready to Use Skim Coating Sales by Country/Region (2019-2024) & (Kiloton)
- Table 31. Global Ready to Use Skim Coating Sales Market Share by Country/Region (2019-2024)
- Table 32. Global Ready to Use Skim Coating Revenue by Country/Region (2019-2024) & (\$ millions)
- Table 33. Global Ready to Use Skim Coating Revenue Market Share by Country/Region (2019-2024)
- Table 34. Americas Ready to Use Skim Coating Sales by Country (2019-2024) & (Kiloton)
- Table 35. Americas Ready to Use Skim Coating Sales Market Share by Country (2019-2024)
- Table 36. Americas Ready to Use Skim Coating Revenue by Country (2019-2024) & (\$ Millions)
- Table 37. Americas Ready to Use Skim Coating Revenue Market Share by Country (2019-2024)
- Table 38. Americas Ready to Use Skim Coating Sales by Type (2019-2024) & (Kiloton)
- Table 39. Americas Ready to Use Skim Coating Sales by Application (2019-2024) & (Kiloton)
- Table 40. APAC Ready to Use Skim Coating Sales by Region (2019-2024) & (Kiloton)
- Table 41. APAC Ready to Use Skim Coating Sales Market Share by Region (2019-2024)
- Table 42. APAC Ready to Use Skim Coating Revenue by Region (2019-2024) & (\$ Millions)
- Table 43. APAC Ready to Use Skim Coating Revenue Market Share by Region (2019-2024)



- Table 44. APAC Ready to Use Skim Coating Sales by Type (2019-2024) & (Kiloton)
- Table 45. APAC Ready to Use Skim Coating Sales by Application (2019-2024) & (Kiloton)
- Table 46. Europe Ready to Use Skim Coating Sales by Country (2019-2024) & (Kiloton)
- Table 47. Europe Ready to Use Skim Coating Sales Market Share by Country (2019-2024)
- Table 48. Europe Ready to Use Skim Coating Revenue by Country (2019-2024) & (\$ Millions)
- Table 49. Europe Ready to Use Skim Coating Revenue Market Share by Country (2019-2024)
- Table 50. Europe Ready to Use Skim Coating Sales by Type (2019-2024) & (Kiloton)
- Table 51. Europe Ready to Use Skim Coating Sales by Application (2019-2024) & (Kiloton)
- Table 52. Middle East & Africa Ready to Use Skim Coating Sales by Country (2019-2024) & (Kiloton)
- Table 53. Middle East & Africa Ready to Use Skim Coating Sales Market Share by Country (2019-2024)
- Table 54. Middle East & Africa Ready to Use Skim Coating Revenue by Country (2019-2024) & (\$ Millions)
- Table 55. Middle East & Africa Ready to Use Skim Coating Revenue Market Share by Country (2019-2024)
- Table 56. Middle East & Africa Ready to Use Skim Coating Sales by Type (2019-2024) & (Kiloton)
- Table 57. Middle East & Africa Ready to Use Skim Coating Sales by Application (2019-2024) & (Kiloton)
- Table 58. Key Market Drivers & Growth Opportunities of Ready to Use Skim Coating
- Table 59. Key Market Challenges & Risks of Ready to Use Skim Coating
- Table 60. Key Industry Trends of Ready to Use Skim Coating
- Table 61. Ready to Use Skim Coating Raw Material
- Table 62. Key Suppliers of Raw Materials
- Table 63. Ready to Use Skim Coating Distributors List
- Table 64. Ready to Use Skim Coating Customer List
- Table 65. Global Ready to Use Skim Coating Sales Forecast by Region (2025-2030) & (Kiloton)
- Table 66. Global Ready to Use Skim Coating Revenue Forecast by Region (2025-2030) & (\$ millions)
- Table 67. Americas Ready to Use Skim Coating Sales Forecast by Country (2025-2030) & (Kiloton)
- Table 68. Americas Ready to Use Skim Coating Revenue Forecast by Country



(2025-2030) & (\$ millions)

Table 69. APAC Ready to Use Skim Coating Sales Forecast by Region (2025-2030) & (Kiloton)

Table 70. APAC Ready to Use Skim Coating Revenue Forecast by Region (2025-2030) & (\$ millions)

Table 71. Europe Ready to Use Skim Coating Sales Forecast by Country (2025-2030) & (Kiloton)

Table 72. Europe Ready to Use Skim Coating Revenue Forecast by Country (2025-2030) & (\$ millions)

Table 73. Middle East & Africa Ready to Use Skim Coating Sales Forecast by Country (2025-2030) & (Kiloton)

Table 74. Middle East & Africa Ready to Use Skim Coating Revenue Forecast by Country (2025-2030) & (\$ millions)

Table 75. Global Ready to Use Skim Coating Sales Forecast by Type (2025-2030) & (Kiloton)

Table 76. Global Ready to Use Skim Coating Revenue Forecast by Type (2025-2030) & (\$ Millions)

Table 77. Global Ready to Use Skim Coating Sales Forecast by Application (2025-2030) & (Kiloton)

Table 78. Global Ready to Use Skim Coating Revenue Forecast by Application (2025-2030) & (\$ Millions)

Table 79. Ceresit (Henkel) Basic Information, Ready to Use Skim Coating Manufacturing Base, Sales Area and Its Competitors

Table 80. Ceresit (Henkel) Ready to Use Skim Coating Product Portfolios and Specifications

Table 81. Ceresit (Henkel) Ready to Use Skim Coating Sales (Kiloton), Revenue (\$ Million), Price (US\$/Ton) and Gross Margin (2019-2024)

Table 82. Ceresit (Henkel) Main Business

Table 83. Ceresit (Henkel) Latest Developments

Table 84. MBCC Group Basic Information, Ready to Use Skim Coating Manufacturing Base, Sales Area and Its Competitors

Table 85. MBCC Group Ready to Use Skim Coating Product Portfolios and Specifications

Table 86. MBCC Group Ready to Use Skim Coating Sales (Kiloton), Revenue (\$ Million), Price (US\$/Ton) and Gross Margin (2019-2024)

Table 87. MBCC Group Main Business

Table 88. MBCC Group Latest Developments

Table 89. Stuc-O-Flex Basic Information, Ready to Use Skim Coating Manufacturing Base, Sales Area and Its Competitors



Table 90. Stuc-O-Flex Ready to Use Skim Coating Product Portfolios and Specifications

Table 91. Stuc-O-Flex Ready to Use Skim Coating Sales (Kiloton), Revenue (\$ Million),

Price (US\$/Ton) and Gross Margin (2019-2024)

Table 92. Stuc-O-Flex Main Business

Table 93. Stuc-O-Flex Latest Developments

Table 94. Saint-Gobain Basic Information, Ready to Use Skim Coating Manufacturing

Base, Sales Area and Its Competitors

Table 95. Saint-Gobain Ready to Use Skim Coating Product Portfolios and

Specifications

Table 96. Saint-Gobain Ready to Use Skim Coating Sales (Kiloton), Revenue (\$

Million), Price (US\$/Ton) and Gross Margin (2019-2024)

Table 97. Saint-Gobain Main Business

Table 98. Saint-Gobain Latest Developments

Table 99. SIKA AG Basic Information, Ready to Use Skim Coating Manufacturing Base,

Sales Area and Its Competitors

Table 100. SIKA AG Ready to Use Skim Coating Product Portfolios and Specifications

Table 101. SIKA AG Ready to Use Skim Coating Sales (Kiloton), Revenue (\$ Million),

Price (US\$/Ton) and Gross Margin (2019-2024)

Table 102. SIKA AG Main Business

Table 103. SIKA AG Latest Developments

Table 104. Bostik (Arkema) Basic Information, Ready to Use Skim Coating

Manufacturing Base, Sales Area and Its Competitors

Table 105. Bostik (Arkema) Ready to Use Skim Coating Product Portfolios and

Specifications

Table 106. Bostik (Arkema) Ready to Use Skim Coating Sales (Kiloton), Revenue (\$

Million), Price (US\$/Ton) and Gross Margin (2019-2024)

Table 107. Bostik (Arkema) Main Business

Table 108. Bostik (Arkema) Latest Developments

Table 109. Nippon Paint Basic Information, Ready to Use Skim Coating Manufacturing

Base, Sales Area and Its Competitors

Table 110. Nippon Paint Ready to Use Skim Coating Product Portfolios and

Specifications

Table 111. Nippon Paint Ready to Use Skim Coating Sales (Kiloton), Revenue (\$

Million), Price (US\$/Ton) and Gross Margin (2019-2024)

Table 112. Nippon Paint Main Business

Table 113. Nippon Paint Latest Developments

Table 114. Davies Mondo Basic Information, Ready to Use Skim Coating Manufacturing

Base, Sales Area and Its Competitors

Table 115. Davies Mondo Ready to Use Skim Coating Product Portfolios and



Specifications

Table 116. Davies Mondo Ready to Use Skim Coating Sales (Kiloton), Revenue (\$

Million), Price (US\$/Ton) and Gross Margin (2019-2024)

Table 117. Davies Mondo Main Business

Table 118. Davies Mondo Latest Developments

Table 119. Boysen Paints Basic Information, Ready to Use Skim Coating Manufacturing

Base, Sales Area and Its Competitors

Table 120. Boysen Paints Ready to Use Skim Coating Product Portfolios and

Specifications

Table 121. Boysen Paints Ready to Use Skim Coating Sales (Kiloton), Revenue (\$

Million), Price (US\$/Ton) and Gross Margin (2019-2024)

Table 122. Boysen Paints Main Business

Table 123. Boysen Paints Latest Developments

Table 124. RHINOZ Basic Information, Ready to Use Skim Coating Manufacturing

Base, Sales Area and Its Competitors

Table 125. RHINOZ Ready to Use Skim Coating Product Portfolios and Specifications

Table 126. RHINOZ Ready to Use Skim Coating Sales (Kiloton), Revenue (\$ Million),

Price (US\$/Ton) and Gross Margin (2019-2024)

Table 127. RHINOZ Main Business

Table 128. RHINOZ Latest Developments



List Of Figures

LIST OF FIGURES

- Figure 1. Picture of Ready to Use Skim Coating
- Figure 2. Ready to Use Skim Coating Report Years Considered
- Figure 3. Research Objectives
- Figure 4. Research Methodology
- Figure 5. Research Process and Data Source
- Figure 6. Global Ready to Use Skim Coating Sales Growth Rate 2019-2030 (Kiloton)
- Figure 7. Global Ready to Use Skim Coating Revenue Growth Rate 2019-2030 (\$ Millions)
- Figure 8. Ready to Use Skim Coating Sales by Region (2019, 2023 & 2030) & (\$ Millions)
- Figure 9. Product Picture of 26%-28% Water Demand
- Figure 10. Product Picture of 28%-30% Water Demand
- Figure 11. Product Picture of Others
- Figure 12. Global Ready to Use Skim Coating Sales Market Share by Type in 2023
- Figure 13. Global Ready to Use Skim Coating Revenue Market Share by Type (2019-2024)
- Figure 14. Ready to Use Skim Coating Consumed in Residential
- Figure 15. Global Ready to Use Skim Coating Market: Residential (2019-2024) & (Kiloton)
- Figure 16. Ready to Use Skim Coating Consumed in Commercial
- Figure 17. Global Ready to Use Skim Coating Market: Commercial (2019-2024) & (Kiloton)
- Figure 18. Ready to Use Skim Coating Consumed in Other
- Figure 19. Global Ready to Use Skim Coating Market: Other (2019-2024) & (Kiloton)
- Figure 20. Global Ready to Use Skim Coating Sales Market Share by Application (2023)
- Figure 21. Global Ready to Use Skim Coating Revenue Market Share by Application in 2023
- Figure 22. Ready to Use Skim Coating Sales Market by Company in 2023 (Kiloton)
- Figure 23. Global Ready to Use Skim Coating Sales Market Share by Company in 2023
- Figure 24. Ready to Use Skim Coating Revenue Market by Company in 2023 (\$ Million)
- Figure 25. Global Ready to Use Skim Coating Revenue Market Share by Company in 2023
- Figure 26. Global Ready to Use Skim Coating Sales Market Share by Geographic Region (2019-2024)
- Figure 27. Global Ready to Use Skim Coating Revenue Market Share by Geographic



- Region in 2023
- Figure 28. Americas Ready to Use Skim Coating Sales 2019-2024 (Kiloton)
- Figure 29. Americas Ready to Use Skim Coating Revenue 2019-2024 (\$ Millions)
- Figure 30. APAC Ready to Use Skim Coating Sales 2019-2024 (Kiloton)
- Figure 31. APAC Ready to Use Skim Coating Revenue 2019-2024 (\$ Millions)
- Figure 32. Europe Ready to Use Skim Coating Sales 2019-2024 (Kiloton)
- Figure 33. Europe Ready to Use Skim Coating Revenue 2019-2024 (\$ Millions)
- Figure 34. Middle East & Africa Ready to Use Skim Coating Sales 2019-2024 (Kiloton)
- Figure 35. Middle East & Africa Ready to Use Skim Coating Revenue 2019-2024 (\$ Millions)
- Figure 36. Americas Ready to Use Skim Coating Sales Market Share by Country in 2023
- Figure 37. Americas Ready to Use Skim Coating Revenue Market Share by Country in 2023
- Figure 38. Americas Ready to Use Skim Coating Sales Market Share by Type (2019-2024)
- Figure 39. Americas Ready to Use Skim Coating Sales Market Share by Application (2019-2024)
- Figure 40. United States Ready to Use Skim Coating Revenue Growth 2019-2024 (\$ Millions)
- Figure 41. Canada Ready to Use Skim Coating Revenue Growth 2019-2024 (\$ Millions)
- Figure 42. Mexico Ready to Use Skim Coating Revenue Growth 2019-2024 (\$ Millions)
- Figure 43. Brazil Ready to Use Skim Coating Revenue Growth 2019-2024 (\$ Millions)
- Figure 44. APAC Ready to Use Skim Coating Sales Market Share by Region in 2023
- Figure 45. APAC Ready to Use Skim Coating Revenue Market Share by Regions in 2023
- Figure 46. APAC Ready to Use Skim Coating Sales Market Share by Type (2019-2024)
- Figure 47. APAC Ready to Use Skim Coating Sales Market Share by Application (2019-2024)
- Figure 48. China Ready to Use Skim Coating Revenue Growth 2019-2024 (\$ Millions)
- Figure 49. Japan Ready to Use Skim Coating Revenue Growth 2019-2024 (\$ Millions)
- Figure 50. South Korea Ready to Use Skim Coating Revenue Growth 2019-2024 (\$ Millions)
- Figure 51. Southeast Asia Ready to Use Skim Coating Revenue Growth 2019-2024 (\$ Millions)
- Figure 52. India Ready to Use Skim Coating Revenue Growth 2019-2024 (\$ Millions)
- Figure 53. Australia Ready to Use Skim Coating Revenue Growth 2019-2024 (\$ Millions)
- Figure 54. China Taiwan Ready to Use Skim Coating Revenue Growth 2019-2024 (\$



Millions)

- Figure 55. Europe Ready to Use Skim Coating Sales Market Share by Country in 2023
- Figure 56. Europe Ready to Use Skim Coating Revenue Market Share by Country in 2023
- Figure 57. Europe Ready to Use Skim Coating Sales Market Share by Type (2019-2024)
- Figure 58. Europe Ready to Use Skim Coating Sales Market Share by Application (2019-2024)
- Figure 59. Germany Ready to Use Skim Coating Revenue Growth 2019-2024 (\$ Millions)
- Figure 60. France Ready to Use Skim Coating Revenue Growth 2019-2024 (\$ Millions)
- Figure 61. UK Ready to Use Skim Coating Revenue Growth 2019-2024 (\$ Millions)
- Figure 62. Italy Ready to Use Skim Coating Revenue Growth 2019-2024 (\$ Millions)
- Figure 63. Russia Ready to Use Skim Coating Revenue Growth 2019-2024 (\$ Millions)
- Figure 64. Middle East & Africa Ready to Use Skim Coating Sales Market Share by Country in 2023
- Figure 65. Middle East & Africa Ready to Use Skim Coating Revenue Market Share by Country in 2023
- Figure 66. Middle East & Africa Ready to Use Skim Coating Sales Market Share by Type (2019-2024)
- Figure 67. Middle East & Africa Ready to Use Skim Coating Sales Market Share by Application (2019-2024)
- Figure 68. Egypt Ready to Use Skim Coating Revenue Growth 2019-2024 (\$ Millions)
- Figure 69. South Africa Ready to Use Skim Coating Revenue Growth 2019-2024 (\$ Millions)
- Figure 70. Israel Ready to Use Skim Coating Revenue Growth 2019-2024 (\$ Millions)
- Figure 71. Turkey Ready to Use Skim Coating Revenue Growth 2019-2024 (\$ Millions)
- Figure 72. GCC Country Ready to Use Skim Coating Revenue Growth 2019-2024 (\$ Millions)
- Figure 73. Manufacturing Cost Structure Analysis of Ready to Use Skim Coating in 2023
- Figure 74. Manufacturing Process Analysis of Ready to Use Skim Coating
- Figure 75. Industry Chain Structure of Ready to Use Skim Coating
- Figure 76. Channels of Distribution
- Figure 77. Global Ready to Use Skim Coating Sales Market Forecast by Region (2025-2030)
- Figure 78. Global Ready to Use Skim Coating Revenue Market Share Forecast by Region (2025-2030)
- Figure 79. Global Ready to Use Skim Coating Sales Market Share Forecast by Type



(2025-2030)

Figure 80. Global Ready to Use Skim Coating Revenue Market Share Forecast by Type (2025-2030)

Figure 81. Global Ready to Use Skim Coating Sales Market Share Forecast by Application (2025-2030)

Figure 82. Global Ready to Use Skim Coating Revenue Market Share Forecast by Application (2025-2030)



I would like to order

Product name: Global Ready to Use Skim Coating Market Growth 2024-2030

Product link: https://marketpublishers.com/r/G4448412A1B3EN.html

Price: US\$ 3,660.00 (Single User License / Electronic Delivery)

If you want to order Corporate License or Hard Copy, please, contact our Customer

Service:

info@marketpublishers.com

Payment

To pay by Credit Card (Visa, MasterCard, American Express, PayPal), please, click button on product page https://marketpublishers.com/r/G4448412A1B3EN.html

To pay by Wire Transfer, please, fill in your contact details in the form below:

First name:	
Last name:	
Email:	
Company:	
Address:	
City:	
Zip code:	
Country:	
Tel:	
Fax:	
Your message:	
	**All fields are required
	Custumer signature

Please, note that by ordering from marketpublishers.com you are agreeing to our Terms & Conditions at https://marketpublishers.com/docs/terms.html

To place an order via fax simply print this form, fill in the information below and fax the completed form to +44 20 7900 3970