

Global Radix Scutellariae Extract Market Growth 2023-2029

https://marketpublishers.com/r/GE2B6E43D059EN.html

Date: November 2023

Pages: 113

Price: US\$ 3,660.00 (Single User License)

ID: GE2B6E43D059EN

Abstracts

The report requires updating with new data and is sent in 48 hours after order is placed.

According to our LPI (LP Information) latest study, the global Radix Scutellariae Extract market size was valued at US\$ million in 2022. With growing demand in downstream market, the Radix Scutellariae Extract is forecast to a readjusted size of US\$ million by 2029 with a CAGR of % during review period.

The research report highlights the growth potential of the global Radix Scutellariae Extract market. Radix Scutellariae Extract are expected to show stable growth in the future market. However, product differentiation, reducing costs, and supply chain optimization remain crucial for the widespread adoption of Radix Scutellariae Extract. Market players need to invest in research and development, forge strategic partnerships, and align their offerings with evolving consumer preferences to capitalize on the immense opportunities presented by the Radix Scutellariae Extract market.

Radix scutellariae extract is a type of flavonoid compound extracted and isolated from the root of scutellaria baicalensis. It has significant biological activity, has antibacterial, diuretic, anti-inflammatory, anti-allergic and antispasmodic effects, and has a strong anticancer response. Physiological efficacy.

Key Features:

The report on Radix Scutellariae Extract market reflects various aspects and provide valuable insights into the industry.

Market Size and Growth: The research report provide an overview of the current size



and growth of the Radix Scutellariae Extract market. It may include historical data, market segmentation by Purity (e.g., Above 98%, Below 98%), and regional breakdowns.

Market Drivers and Challenges: The report can identify and analyse the factors driving the growth of the Radix Scutellariae Extract market, such as government regulations, environmental concerns, technological advancements, and changing consumer preferences. It can also highlight the challenges faced by the industry, including infrastructure limitations, range anxiety, and high upfront costs.

Competitive Landscape: The research report provides analysis of the competitive landscape within the Radix Scutellariae Extract market. It includes profiles of key players, their market share, strategies, and product offerings. The report can also highlight emerging players and their potential impact on the market.

Technological Developments: The research report can delve into the latest technological developments in the Radix Scutellariae Extract industry. This include advancements in Radix Scutellariae Extract technology, Radix Scutellariae Extract new entrants, Radix Scutellariae Extract new investment, and other innovations that are shaping the future of Radix Scutellariae Extract.

Downstream Procumbent Preference: The report can shed light on customer procumbent behaviour and adoption trends in the Radix Scutellariae Extract market. It includes factors influencing customer 'purchasing decisions, preferences for Radix Scutellariae Extract product.

Government Policies and Incentives: The research report analyse the impact of government policies and incentives on the Radix Scutellariae Extract market. This may include an assessment of regulatory frameworks, subsidies, tax incentives, and other measures aimed at promoting Radix Scutellariae Extract market. The report also evaluates the effectiveness of these policies in driving market growth.

Environmental Impact and Sustainability: The research report assess the environmental impact and sustainability aspects of the Radix Scutellariae Extract market.

Market Forecasts and Future Outlook: Based on the analysis conducted, the research report provide market forecasts and outlook for the Radix Scutellariae Extract industry. This includes projections of market size, growth rates, regional trends, and predictions on technological advancements and policy developments.



Recommendations and Opportunities: The report conclude with recommendations for industry stakeholders, policymakers, and investors. It highlights potential opportunities for market players to capitalize on emerging trends, overcome challenges, and contribute to the growth and development of the Radix Scutellariae Extract market.

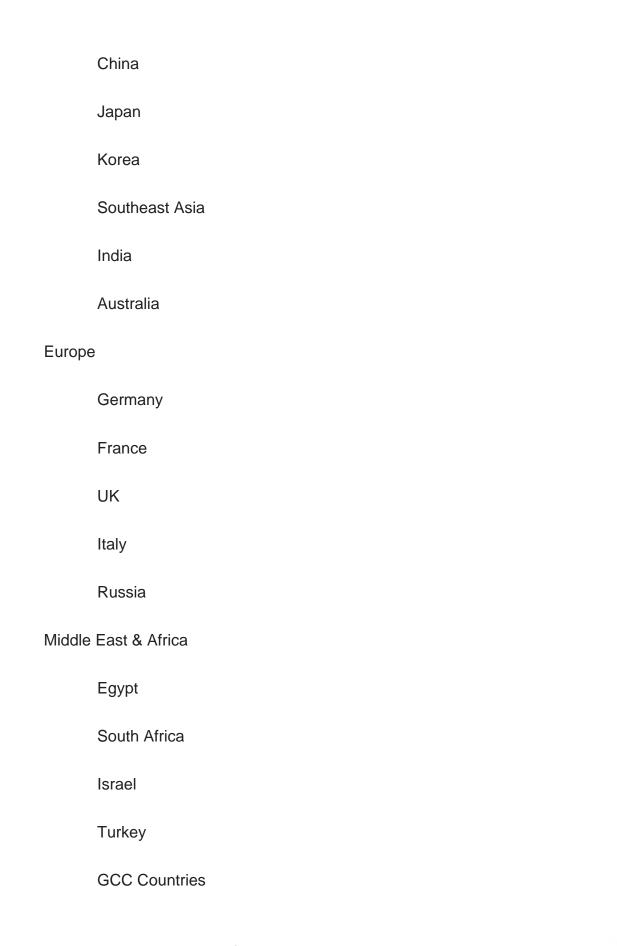
Market Segmentation:

Radix Scutellariae Extract market is split by Purity and by Application. For the period 2018-2029, the growth among segments provides accurate calculations and forecasts



Brazil

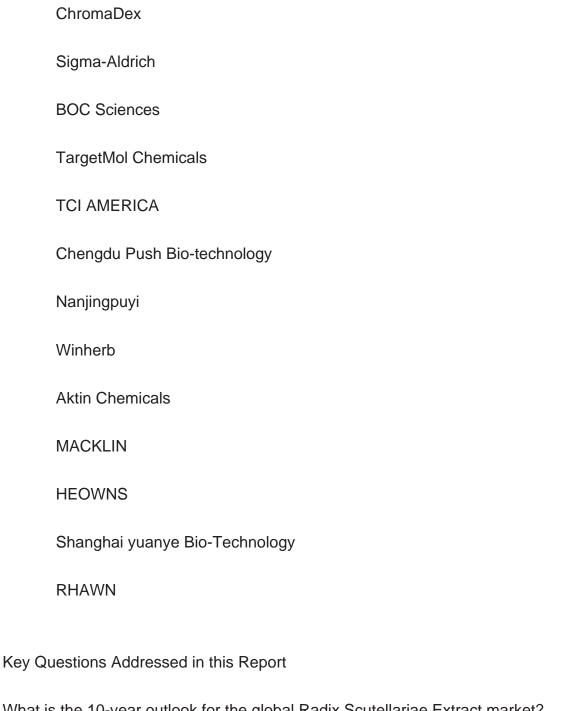




The below companies that are profiled have been selected based on inputs gathered



from primary experts and analyzing the company's coverage, product portfolio, its market penetration.



What is the 10-year outlook for the global Radix Scutellariae Extract market?

What factors are driving Radix Scutellariae Extract market growth, globally and by region?

Which technologies are poised for the fastest growth by market and region?



How do Radix Scutellariae Extract market opportunities vary by end market size?

How does Radix Scutellariae Extract break out purity, application?



Contents

The report requires updating with new data and is sent in 48 hours after order is placed.

According to our LPI (LP Information) latest study, the global Radix Scutellariae Extract market size was valued at US\$ million in 2022. With growing demand in downstream market, the Radix Scutellariae Extract is forecast to a readjusted size of US\$ million by 2029 with a CAGR of % during review period.

The research report highlights the growth potential of the global Radix Scutellariae Extract market. Radix Scutellariae Extract are expected to show stable growth in the future market. However, product differentiation, reducing costs, and supply chain optimization remain crucial for the widespread adoption of Radix Scutellariae Extract. Market players need to invest in research and development, forge strategic partnerships, and align their offerings with evolving consumer preferences to capitalize on the immense opportunities presented by the Radix Scutellariae Extract market.

Radix scutellariae extract is a type of flavonoid compound extracted and isolated from the root of scutellaria baicalensis. It has significant biological activity, has antibacterial, diuretic, anti-inflammatory, anti-allergic and antispasmodic effects, and has a strong anticancer response. Physiological efficacy.

Key Features:

The report on Radix Scutellariae Extract market reflects various aspects and provide valuable insights into the industry.

Market Size and Growth: The research report provide an overview of the current size and growth of the Radix Scutellariae Extract market. It may include historical data, market segmentation by Purity (e.g., Above 98%, Below 98%), and regional breakdowns.

Market Drivers and Challenges: The report can identify and analyse the factors driving the growth of the Radix Scutellariae Extract market, such as government regulations, environmental concerns, technological advancements, and changing consumer preferences. It can also highlight the challenges faced by the industry, including infrastructure limitations, range anxiety, and high upfront costs.



Competitive Landscape: The research report provides analysis of the competitive landscape within the Radix Scutellariae Extract market. It includes profiles of key players, their market share, strategies, and product offerings. The report can also highlight emerging players and their potential impact on the market.

Technological Developments: The research report can delve into the latest technological developments in the Radix Scutellariae Extract industry. This include advancements in Radix Scutellariae Extract technology, Radix Scutellariae Extract new entrants, Radix Scutellariae Extract new investment, and other innovations that are shaping the future of Radix Scutellariae Extract.

Downstream Procumbent Preference: The report can shed light on customer procumbent behaviour and adoption trends in the Radix Scutellariae Extract market. It includes factors influencing customer 'purchasing decisions, preferences for Radix Scutellariae Extract product.

Government Policies and Incentives: The research report analyse the impact of government policies and incentives on the Radix Scutellariae Extract market. This may include an assessment of regulatory frameworks, subsidies, tax incentives, and other measures aimed at promoting Radix Scutellariae Extract market. The report also evaluates the effectiveness of these policies in driving market growth.

Environmental Impact and Sustainability: The research report assess the environmental impact and sustainability aspects of the Radix Scutellariae Extract market.

Market Forecasts and Future Outlook: Based on the analysis conducted, the research report provide market forecasts and outlook for the Radix Scutellariae Extract industry. This includes projections of market size, growth rates, regional trends, and predictions on technological advancements and policy developments.

Recommendations and Opportunities: The report conclude with recommendations for industry stakeholders, policymakers, and investors. It highlights potential opportunities for market players to capitalize on emerging trends, overcome challenges, and contribute to the growth and development of the Radix Scutellariae Extract market.

Market Segmentation:

Radix Scutellariae Extract market is split by Purity and by Application. For the period 2018-2029, the growth among segments provides accurate calculations and forecasts



for consumption value by Purity, and by Application in terms of volume and value.

Segmentation by purity

Below 98%

Above 98%

Segmentation by application

Pharmaceutical

Cosmetic

This report also splits the market by region:

Americas

United States

Canada

Mexico

Brazil

APAC

China

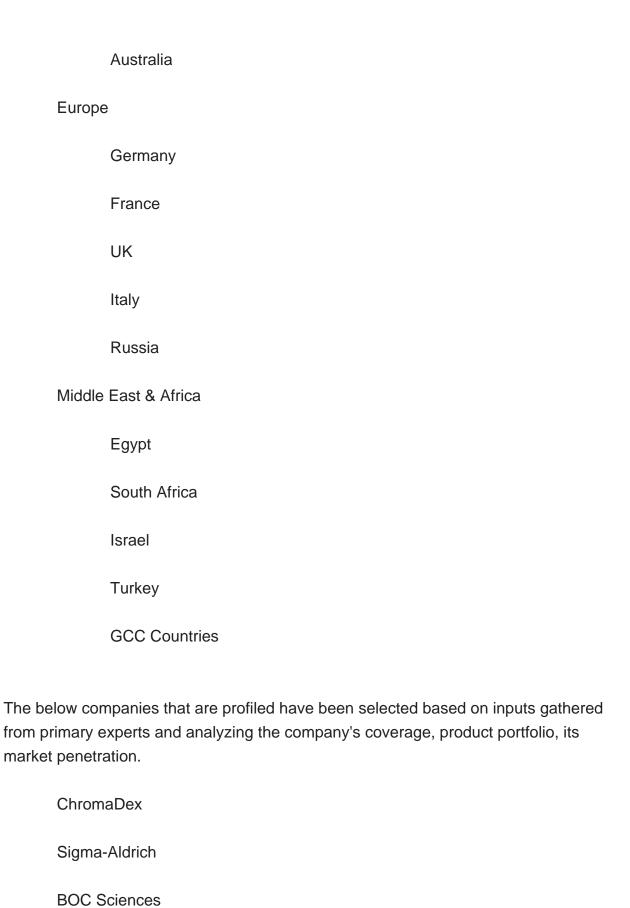
Japan

Korea

Southeast Asia

India





Global Radix Scutellariae Extract Market Growth 2023-2029

TargetMol Chemicals



TCI AMERICA
Chengdu Push Bio-technology
Nanjingpuyi
Winherb
Aktin Chemicals
MACKLIN
HEOWNS
Shanghai yuanye Bio-Technology
RHAWN
Key Questions Addressed in this Report
What is the 10-year outlook for the global Radix Scutellariae Extract market?
What factors are driving Radix Scutellariae Extract market growth, globally and by region?
Which technologies are poised for the fastest growth by market and region?
How do Radix Scutellariae Extract market opportunities vary by end market size?
How does Radix Scutellariae Extract break out purity, application?



List Of Tables

LIST OF TABLES

- Table 1. Radix Scutellariae Extract Annual Sales CAGR by Geographic Region (2018, 2022 & 2029) & (\$ millions)
- Table 2. Radix Scutellariae Extract Annual Sales CAGR by Country/Region (2018, 2022 & 2029) & (\$ millions)
- Table 3. Major Players of Above 98%
- Table 4. Major Players of Below 98%
- Table 5. Global Radix Scutellariae Extract Sales by Purity (2018-2023) & (Kg)
- Table 6. Global Radix Scutellariae Extract Sales Market Share by Purity (2018-2023)
- Table 7. Global Radix Scutellariae Extract Revenue by Purity (2018-2023) & (\$ million)
- Table 8. Global Radix Scutellariae Extract Revenue Market Share by Purity (2018-2023)
- Table 9. Global Radix Scutellariae Extract Sale Price by Purity (2018-2023) & (US\$/Kg)
- Table 10. Global Radix Scutellariae Extract Sales by Application (2018-2023) & (Kg)
- Table 11. Global Radix Scutellariae Extract Sales Market Share by Application (2018-2023)
- Table 12. Global Radix Scutellariae Extract Revenue by Application (2018-2023)
- Table 13. Global Radix Scutellariae Extract Revenue Market Share by Application (2018-2023)
- Table 14. Global Radix Scutellariae Extract Sale Price by Application (2018-2023) & (US\$/Kg)
- Table 15. Global Radix Scutellariae Extract Sales by Company (2018-2023) & (Kg)
- Table 16. Global Radix Scutellariae Extract Sales Market Share by Company (2018-2023)
- Table 17. Global Radix Scutellariae Extract Revenue by Company (2018-2023) (\$ Millions)
- Table 18. Global Radix Scutellariae Extract Revenue Market Share by Company (2018-2023)
- Table 19. Global Radix Scutellariae Extract Sale Price by Company (2018-2023) & (US\$/Kg)
- Table 20. Key Manufacturers Radix Scutellariae Extract Producing Area Distribution and Sales Area
- Table 21. Players Radix Scutellariae Extract Products Offered
- Table 22. Radix Scutellariae Extract Concentration Ratio (CR3, CR5 and CR10) & (2018-2023)
- Table 23. New Products and Potential Entrants
- Table 24. Mergers & Acquisitions, Expansion



- Table 25. Global Radix Scutellariae Extract Sales by Geographic Region (2018-2023) & (Kg)
- Table 26. Global Radix Scutellariae Extract Sales Market Share Geographic Region (2018-2023)
- Table 27. Global Radix Scutellariae Extract Revenue by Geographic Region (2018-2023) & (\$ millions)
- Table 28. Global Radix Scutellariae Extract Revenue Market Share by Geographic Region (2018-2023)
- Table 29. Global Radix Scutellariae Extract Sales by Country/Region (2018-2023) & (Kg)
- Table 30. Global Radix Scutellariae Extract Sales Market Share by Country/Region (2018-2023)
- Table 31. Global Radix Scutellariae Extract Revenue by Country/Region (2018-2023) & (\$ millions)
- Table 32. Global Radix Scutellariae Extract Revenue Market Share by Country/Region (2018-2023)
- Table 33. Americas Radix Scutellariae Extract Sales by Country (2018-2023) & (Kg)
- Table 34. Americas Radix Scutellariae Extract Sales Market Share by Country (2018-2023)
- Table 35. Americas Radix Scutellariae Extract Revenue by Country (2018-2023) & (\$ Millions)
- Table 36. Americas Radix Scutellariae Extract Revenue Market Share by Country (2018-2023)
- Table 37. Americas Radix Scutellariae Extract Sales by Type (2018-2023) & (Kg)
- Table 38. Americas Radix Scutellariae Extract Sales by Application (2018-2023) & (Kg)
- Table 39. APAC Radix Scutellariae Extract Sales by Region (2018-2023) & (Kg)
- Table 40. APAC Radix Scutellariae Extract Sales Market Share by Region (2018-2023)
- Table 41. APAC Radix Scutellariae Extract Revenue by Region (2018-2023) & (\$ Millions)
- Table 42. APAC Radix Scutellariae Extract Revenue Market Share by Region (2018-2023)
- Table 43. APAC Radix Scutellariae Extract Sales by Purity (2018-2023) & (Kg)
- Table 44. APAC Radix Scutellariae Extract Sales by Application (2018-2023) & (Kg)
- Table 45. Europe Radix Scutellariae Extract Sales by Country (2018-2023) & (Kg)
- Table 46. Europe Radix Scutellariae Extract Sales Market Share by Country (2018-2023)
- Table 47. Europe Radix Scutellariae Extract Revenue by Country (2018-2023) & (\$ Millions)
- Table 48. Europe Radix Scutellariae Extract Revenue Market Share by Country



(2018-2023)

Table 49. Europe Radix Scutellariae Extract Sales by Type (2018-2023) & (Kg)

Table 50. Europe Radix Scutellariae Extract Sales by Application (2018-2023) & (Kg)

Table 51. Middle East & Africa Radix Scutellariae Extract Sales by Country (2018-2023) & (Kg)

Table 52. Middle East & Africa Radix Scutellariae Extract Sales Market Share by Country (2018-2023)

Table 53. Middle East & Africa Radix Scutellariae Extract Revenue by Country (2018-2023) & (\$ Millions)

Table 54. Middle East & Africa Radix Scutellariae Extract Revenue Market Share by Country (2018-2023)

Table 55. Middle East & Africa Radix Scutellariae Extract Sales by Purity (2018-2023) & (Kg)

Table 56. Middle East & Africa Radix Scutellariae Extract Sales by Application (2018-2023) & (Kg)

Table 57. Key Market Drivers & Growth Opportunities of Radix Scutellariae Extract

Table 58. Key Market Challenges & Risks of Radix Scutellariae Extract

Table 59. Key Industry Trends of Radix Scutellariae Extract

Table 60. Radix Scutellariae Extract Raw Material

Table 61. Key Suppliers of Raw Materials

Table 62. Radix Scutellariae Extract Distributors List

Table 63. Radix Scutellariae Extract Customer List

Table 64. Global Radix Scutellariae Extract Sales Forecast by Region (2024-2029) & (Kg)

Table 65. Global Radix Scutellariae Extract Revenue Forecast by Region (2024-2029) & (\$ millions)

Table 66. Americas Radix Scutellariae Extract Sales Forecast by Country (2024-2029) & (Kg)

Table 67. Americas Radix Scutellariae Extract Revenue Forecast by Country (2024-2029) & (\$ millions)

Table 68. APAC Radix Scutellariae Extract Sales Forecast by Region (2024-2029) & (Kg)

Table 69. APAC Radix Scutellariae Extract Revenue Forecast by Region (2024-2029) & (\$ millions)

Table 70. Europe Radix Scutellariae Extract Sales Forecast by Country (2024-2029) & (Kg)

Table 71. Europe Radix Scutellariae Extract Revenue Forecast by Country (2024-2029) & (\$ millions)

Table 72. Middle East & Africa Radix Scutellariae Extract Sales Forecast by Country



(2024-2029) & (Kg)

Table 73. Middle East & Africa Radix Scutellariae Extract Revenue Forecast by Country (2024-2029) & (\$ millions)

Table 74. Global Radix Scutellariae Extract Sales Forecast by Purity (2024-2029) & (Kg)

Table 75. Global Radix Scutellariae Extract Revenue Forecast by Purity (2024-2029) & (\$ Millions)

Table 76. Global Radix Scutellariae Extract Sales Forecast by Application (2024-2029) & (Kg)

Table 77. Global Radix Scutellariae Extract Revenue Forecast by Application (2024-2029) & (\$ Millions)

Table 78. ChromaDex Basic Information, Radix Scutellariae Extract Manufacturing Base, Sales Area and Its Competitors

Table 79. ChromaDex Radix Scutellariae Extract Product Portfolios and Specifications

Table 80. ChromaDex Radix Scutellariae Extract Sales (Kg), Revenue (\$ Million), Price (US\$/Kg) and Gross Margin (2018-2023)

Table 81. ChromaDex Main Business

Table 82. ChromaDex Latest Developments

Table 83. Sigma-Aldrich Basic Information, Radix Scutellariae Extract Manufacturing

Base, Sales Area and Its Competitors

Table 84. Sigma-Aldrich Radix Scutellariae Extract Product Portfolios and Specifications

Table 85. Sigma-Aldrich Radix Scutellariae Extract Sales (Kg), Revenue (\$ Million),

Price (US\$/Kg) and Gross Margin (2018-2023)

Table 86. Sigma-Aldrich Main Business

Table 87. Sigma-Aldrich Latest Developments

Table 88. BOC Sciences Basic Information, Radix Scutellariae Extract Manufacturing

Base, Sales Area and Its Competitors

Table 89. BOC Sciences Radix Scutellariae Extract Product Portfolios and Specifications

Table 90. BOC Sciences Radix Scutellariae Extract Sales (Kg), Revenue (\$ Million),

Price (US\$/Kg) and Gross Margin (2018-2023)

Table 91. BOC Sciences Main Business

Table 92. BOC Sciences Latest Developments

Table 93. TargetMol Chemicals Basic Information, Radix Scutellariae Extract

Manufacturing Base, Sales Area and Its Competitors

Table 94. TargetMol Chemicals Radix Scutellariae Extract Product Portfolios and Specifications

Table 95. TargetMol Chemicals Radix Scutellariae Extract Sales (Kg), Revenue (\$ Million), Price (US\$/Kg) and Gross Margin (2018-2023)



Table 96. TargetMol Chemicals Main Business

Table 97. TargetMol Chemicals Latest Developments

Table 98. TCI AMERICA Basic Information, Radix Scutellariae Extract Manufacturing

Base, Sales Area and Its Competitors

Table 99. TCI AMERICA Radix Scutellariae Extract Product Portfolios and

Specifications

Table 100. TCI AMERICA Radix Scutellariae Extract Sales (Kg), Revenue (\$ Million),

Price (US\$/Kg) and Gross Margin (2018-2023)

Table 101. TCI AMERICA Main Business

Table 102. TCI AMERICA Latest Developments

Table 103. Chengdu Push Bio-technology Basic Information, Radix Scutellariae Extract

Manufacturing Base, Sales Area and Its Competitors

Table 104. Chengdu Push Bio-technology Radix Scutellariae Extract Product Portfolios and Specifications

Table 105. Chengdu Push Bio-technology Radix Scutellariae Extract Sales (Kg),

Revenue (\$ Million), Price (US\$/Kg) and Gross Margin (2018-2023)

Table 106. Chengdu Push Bio-technology Main Business

Table 107. Chengdu Push Bio-technology Latest Developments

Table 108. Nanjingpuyi Basic Information, Radix Scutellariae Extract Manufacturing

Base, Sales Area and Its Competitors

Table 109. Nanjingpuyi Radix Scutellariae Extract Product Portfolios and Specifications

Table 110. Nanjingpuyi Radix Scutellariae Extract Sales (Kg), Revenue (\$ Million), Price

(US\$/Kg) and Gross Margin (2018-2023)

Table 111. Nanjingpuyi Main Business

Table 112. Nanjingpuyi Latest Developments

Table 113. Winherb Basic Information, Radix Scutellariae Extract Manufacturing Base,

Sales Area and Its Competitors

Table 114. Winherb Radix Scutellariae Extract Product Portfolios and Specifications

Table 115. Winherb Radix Scutellariae Extract Sales (Kg), Revenue (\$ Million), Price

(US\$/Kg) and Gross Margin (2018-2023)

Table 116. Winherb Main Business

Table 117. Winherb Latest Developments

Table 118. Aktin Chemicals Basic Information, Radix Scutellariae Extract Manufacturing

Base, Sales Area and Its Competitors

Table 119. Aktin Chemicals Radix Scutellariae Extract Product Portfolios and

Specifications

Table 120. Aktin Chemicals Radix Scutellariae Extract Sales (Kg), Revenue (\$ Million),

Price (US\$/Kg) and Gross Margin (2018-2023)

Table 121. Aktin Chemicals Main Business



Table 122. Aktin Chemicals Latest Developments

Table 123. MACKLIN Basic Information, Radix Scutellariae Extract Manufacturing Base, Sales Area and Its Competitors

Table 124. MACKLIN Radix Scutellariae Extract Product Portfolios and Specifications

Table 125. MACKLIN Radix Scutellariae Extract Sales (Kg), Revenue (\$ Million), Price (US\$/Kg) and Gross Margin (2018-2023)

Table 126. MACKLIN Main Business

Table 127. MACKLIN Latest Developments

Table 128. HEOWNS Basic Information, Radix Scutellariae Extract Manufacturing Base, Sales Area and Its Competitors

Table 129. HEOWNS Radix Scutellariae Extract Product Portfolios and Specifications

Table 130. HEOWNS Radix Scutellariae Extract Sales (Kg), Revenue (\$ Million), Price (US\$/Kg) and Gross Margin (2018-2023)

Table 131. HEOWNS Main Business

Table 132. HEOWNS Latest Developments

Table 133. Shanghai yuanye Bio-Technology Basic Information, Radix Scutellariae

Extract Manufacturing Base, Sales Area and Its Competitors

Table 134. Shanghai yuanye Bio-Technology Radix Scutellariae Extract Product Portfolios and Specifications

Table 135. Shanghai yuanye Bio-Technology Radix Scutellariae Extract Sales (Kg),

Revenue (\$ Million), Price (US\$/Kg) and Gross Margin (2018-2023)

Table 136. Shanghai yuanye Bio-Technology Main Business

Table 137. Shanghai yuanye Bio-Technology Latest Developments

Table 138. RHAWN Basic Information, Radix Scutellariae Extract Manufacturing Base,

Sales Area and Its Competitors

Table 139. RHAWN Radix Scutellariae Extract Product Portfolios and Specifications

Table 140. RHAWN Radix Scutellariae Extract Sales (Kg), Revenue (\$ Million), Price (US\$/Kg) and Gross Margin (2018-2023)

Table 141. RHAWN Main Business

Table 142. RHAWN Latest Developments



List Of Figures

LIST OF FIGURES

- Figure 1. Picture of Radix Scutellariae Extract
- Figure 2. Radix Scutellariae Extract Report Years Considered
- Figure 3. Research Objectives
- Figure 4. Research Methodology
- Figure 5. Research Process and Data Source
- Figure 6. Global Radix Scutellariae Extract Sales Growth Rate 2018-2029 (Kg)
- Figure 7. Global Radix Scutellariae Extract Revenue Growth Rate 2018-2029 (\$ Millions)
- Figure 8. Radix Scutellariae Extract Sales by Region (2018, 2022 & 2029) & (\$ Millions)
- Figure 9. Product Picture of Above 98%
- Figure 10. Product Picture of Below 98%
- Figure 11. Global Radix Scutellariae Extract Sales Market Share by Purity in 2022
- Figure 12. Global Radix Scutellariae Extract Revenue Market Share by Purity (2018-2023)
- Figure 13. Radix Scutellariae Extract Consumed in Pharmaceutical
- Figure 14. Global Radix Scutellariae Extract Market: Pharmaceutical (2018-2023) & (Kg)
- Figure 15. Radix Scutellariae Extract Consumed in Cosmetic
- Figure 16. Global Radix Scutellariae Extract Market: Cosmetic (2018-2023) & (Kg)
- Figure 17. Global Radix Scutellariae Extract Sales Market Share by Application (2022)
- Figure 18. Global Radix Scutellariae Extract Revenue Market Share by Application in 2022
- Figure 19. Radix Scutellariae Extract Sales Market by Company in 2022 (Kg)
- Figure 20. Global Radix Scutellariae Extract Sales Market Share by Company in 2022
- Figure 21. Radix Scutellariae Extract Revenue Market by Company in 2022 (\$ Million)
- Figure 22. Global Radix Scutellariae Extract Revenue Market Share by Company in 2022
- Figure 23. Global Radix Scutellariae Extract Sales Market Share by Geographic Region (2018-2023)
- Figure 24. Global Radix Scutellariae Extract Revenue Market Share by Geographic Region in 2022
- Figure 25. Americas Radix Scutellariae Extract Sales 2018-2023 (Kg)
- Figure 26. Americas Radix Scutellariae Extract Revenue 2018-2023 (\$ Millions)
- Figure 27. APAC Radix Scutellariae Extract Sales 2018-2023 (Kg)
- Figure 28. APAC Radix Scutellariae Extract Revenue 2018-2023 (\$ Millions)



- Figure 29. Europe Radix Scutellariae Extract Sales 2018-2023 (Kg)
- Figure 30. Europe Radix Scutellariae Extract Revenue 2018-2023 (\$ Millions)
- Figure 31. Middle East & Africa Radix Scutellariae Extract Sales 2018-2023 (Kg)
- Figure 32. Middle East & Africa Radix Scutellariae Extract Revenue 2018-2023 (\$ Millions)
- Figure 33. Americas Radix Scutellariae Extract Sales Market Share by Country in 2022
- Figure 34. Americas Radix Scutellariae Extract Revenue Market Share by Country in 2022
- Figure 35. Americas Radix Scutellariae Extract Sales Market Share by Purity (2018-2023)
- Figure 36. Americas Radix Scutellariae Extract Sales Market Share by Application (2018-2023)
- Figure 37. United States Radix Scutellariae Extract Revenue Growth 2018-2023 (\$ Millions)
- Figure 38. Canada Radix Scutellariae Extract Revenue Growth 2018-2023 (\$ Millions)
- Figure 39. Mexico Radix Scutellariae Extract Revenue Growth 2018-2023 (\$ Millions)
- Figure 40. Brazil Radix Scutellariae Extract Revenue Growth 2018-2023 (\$ Millions)
- Figure 41. APAC Radix Scutellariae Extract Sales Market Share by Region in 2022
- Figure 42. APAC Radix Scutellariae Extract Revenue Market Share by Regions in 2022
- Figure 43. APAC Radix Scutellariae Extract Sales Market Share by Purity (2018-2023)
- Figure 44. APAC Radix Scutellariae Extract Sales Market Share by Application (2018-2023)
- Figure 45. China Radix Scutellariae Extract Revenue Growth 2018-2023 (\$ Millions)
- Figure 46. Japan Radix Scutellariae Extract Revenue Growth 2018-2023 (\$ Millions)
- Figure 47. South Korea Radix Scutellariae Extract Revenue Growth 2018-2023 (\$ Millions)
- Figure 48. Southeast Asia Radix Scutellariae Extract Revenue Growth 2018-2023 (\$ Millions)
- Figure 49. India Radix Scutellariae Extract Revenue Growth 2018-2023 (\$ Millions)
- Figure 50. Australia Radix Scutellariae Extract Revenue Growth 2018-2023 (\$ Millions)
- Figure 51. China Taiwan Radix Scutellariae Extract Revenue Growth 2018-2023 (\$ Millions)
- Figure 52. Europe Radix Scutellariae Extract Sales Market Share by Country in 2022
- Figure 53. Europe Radix Scutellariae Extract Revenue Market Share by Country in 2022
- Figure 54. Europe Radix Scutellariae Extract Sales Market Share by Purity (2018-2023)
- Figure 55. Europe Radix Scutellariae Extract Sales Market Share by Application (2018-2023)
- Figure 56. Germany Radix Scutellariae Extract Revenue Growth 2018-2023 (\$ Millions)
- Figure 57. France Radix Scutellariae Extract Revenue Growth 2018-2023 (\$ Millions)



- Figure 58. UK Radix Scutellariae Extract Revenue Growth 2018-2023 (\$ Millions)
- Figure 59. Italy Radix Scutellariae Extract Revenue Growth 2018-2023 (\$ Millions)
- Figure 60. Russia Radix Scutellariae Extract Revenue Growth 2018-2023 (\$ Millions)
- Figure 61. Middle East & Africa Radix Scutellariae Extract Sales Market Share by Country in 2022
- Figure 62. Middle East & Africa Radix Scutellariae Extract Revenue Market Share by Country in 2022
- Figure 63. Middle East & Africa Radix Scutellariae Extract Sales Market Share by Purity (2018-2023)
- Figure 64. Middle East & Africa Radix Scutellariae Extract Sales Market Share by Application (2018-2023)
- Figure 65. Egypt Radix Scutellariae Extract Revenue Growth 2018-2023 (\$ Millions)
- Figure 66. South Africa Radix Scutellariae Extract Revenue Growth 2018-2023 (\$ Millions)
- Figure 67. Israel Radix Scutellariae Extract Revenue Growth 2018-2023 (\$ Millions)
- Figure 68. Turkey Radix Scutellariae Extract Revenue Growth 2018-2023 (\$ Millions)
- Figure 69. GCC Country Radix Scutellariae Extract Revenue Growth 2018-2023 (\$ Millions)
- Figure 70. Manufacturing Cost Structure Analysis of Radix Scutellariae Extract in 2022
- Figure 71. Manufacturing Process Analysis of Radix Scutellariae Extract
- Figure 72. Industry Chain Structure of Radix Scutellariae Extract
- Figure 73. Channels of Distribution
- Figure 74. Global Radix Scutellariae Extract Sales Market Forecast by Region (2024-2029)
- Figure 75. Global Radix Scutellariae Extract Revenue Market Share Forecast by Region (2024-2029)
- Figure 76. Global Radix Scutellariae Extract Sales Market Share Forecast by Purity (2024-2029)
- Figure 77. Global Radix Scutellariae Extract Revenue Market Share Forecast by Purity (2024-2029)
- Figure 78. Global Radix Scutellariae Extract Sales Market Share Forecast by Application (2024-2029)
- Figure 79. Global Radix Scutellariae Extract Revenue Market Share Forecast by Application (2024-2029)



I would like to order

Product name: Global Radix Scutellariae Extract Market Growth 2023-2029

Product link: https://marketpublishers.com/r/GE2B6E43D059EN.html

Price: US\$ 3,660.00 (Single User License / Electronic Delivery)

If you want to order Corporate License or Hard Copy, please, contact our Customer

Service:

info@marketpublishers.com

Payment

To pay by Credit Card (Visa, MasterCard, American Express, PayPal), please, click button on product page https://marketpublishers.com/r/GE2B6E43D059EN.html

To pay by Wire Transfer, please, fill in your contact details in the form below:

First name:	
Last name:	
Email:	
Company:	
Address:	
City:	
Zip code:	
Country:	
Tel:	
Fax:	
Your message:	
	**All fields are required
	Custumer signature

Please, note that by ordering from marketpublishers.com you are agreeing to our Terms & Conditions at https://marketpublishers.com/docs/terms.html

To place an order via fax simply print this form, fill in the information below and fax the completed form to +44 20 7900 3970