

Global Radio Frequency (RF) Coaxial Connectors Market Growth 2024-2030

https://marketpublishers.com/r/G58D89A52ED3EN.html

Date: February 2024

Pages: 157

Price: US\$ 3,660.00 (Single User License)

ID: G58D89A52ED3EN

Abstracts

The report requires updating with new data and is sent in 48 hours after order is placed.

According to our LPI (LP Information) latest study, the global Radio Frequency (RF) Coaxial Connectors market size was valued at US\$ million in 2023. With growing demand in downstream market, the Radio Frequency (RF) Coaxial Connectors is forecast to a readjusted size of US\$ million by 2030 with a CAGR of % during review period.

The research report highlights the growth potential of the global Radio Frequency (RF) Coaxial Connectors market. Radio Frequency (RF) Coaxial Connectors are expected to show stable growth in the future market. However, product differentiation, reducing costs, and supply chain optimization remain crucial for the widespread adoption of Radio Frequency (RF) Coaxial Connectors. Market players need to invest in research and development, forge strategic partnerships, and align their offerings with evolving consumer preferences to capitalize on the immense opportunities presented by the Radio Frequency (RF) Coaxial Connectors market.

Key Features:

The report on Radio Frequency (RF) Coaxial Connectors market reflects various aspects and provide valuable insights into the industry.

Market Size and Growth: The research report provide an overview of the current size and growth of the Radio Frequency (RF) Coaxial Connectors market. It may include historical data, market segmentation by Type (e.g., Standard Type, Miniature Type), and regional breakdowns.



Market Drivers and Challenges: The report can identify and analyse the factors driving the growth of the Radio Frequency (RF) Coaxial Connectors market, such as government regulations, environmental concerns, technological advancements, and changing consumer preferences. It can also highlight the challenges faced by the industry, including infrastructure limitations, range anxiety, and high upfront costs.

Competitive Landscape: The research report provides analysis of the competitive landscape within the Radio Frequency (RF) Coaxial Connectors market. It includes profiles of key players, their market share, strategies, and product offerings. The report can also highlight emerging players and their potential impact on the market.

Technological Developments: The research report can delve into the latest technological developments in the Radio Frequency (RF) Coaxial Connectors industry. This include advancements in Radio Frequency (RF) Coaxial Connectors technology, Radio Frequency (RF) Coaxial Connectors new entrants, Radio Frequency (RF) Coaxial Connectors new investment, and other innovations that are shaping the future of Radio Frequency (RF) Coaxial Connectors.

Downstream Procumbent Preference: The report can shed light on customer procumbent behaviour and adoption trends in the Radio Frequency (RF) Coaxial Connectors market. It includes factors influencing customer 'purchasing decisions, preferences for Radio Frequency (RF) Coaxial Connectors product.

Government Policies and Incentives: The research report analyse the impact of government policies and incentives on the Radio Frequency (RF) Coaxial Connectors market. This may include an assessment of regulatory frameworks, subsidies, tax incentives, and other measures aimed at promoting Radio Frequency (RF) Coaxial Connectors market. The report also evaluates the effectiveness of these policies in driving market growth.

Environmental Impact and Sustainability: The research report assess the environmental impact and sustainability aspects of the Radio Frequency (RF) Coaxial Connectors market.

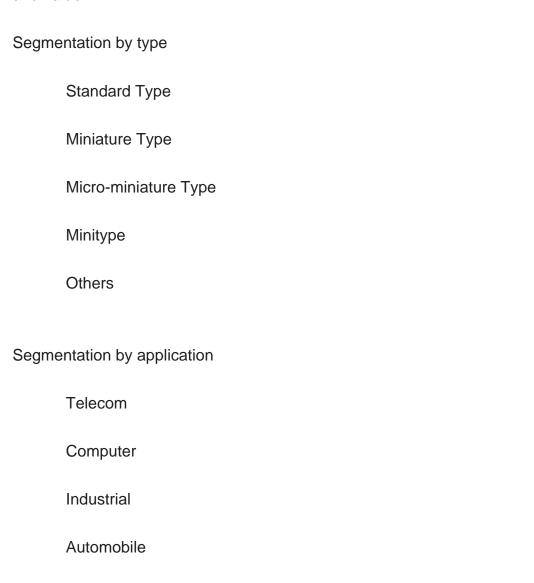
Market Forecasts and Future Outlook: Based on the analysis conducted, the research report provide market forecasts and outlook for the Radio Frequency (RF) Coaxial Connectors industry. This includes projections of market size, growth rates, regional trends, and predictions on technological advancements and policy developments.



Recommendations and Opportunities: The report conclude with recommendations for industry stakeholders, policymakers, and investors. It highlights potential opportunities for market players to capitalize on emerging trends, overcome challenges, and contribute to the growth and development of the Radio Frequency (RF) Coaxial Connectors market.

Market Segmentation:

Radio Frequency (RF) Coaxial Connectors market is split by Type and by Application. For the period 2019-2030, the growth among segments provides accurate calculations and forecasts for consumption value by Type, and by Application in terms of volume and value.



Medical



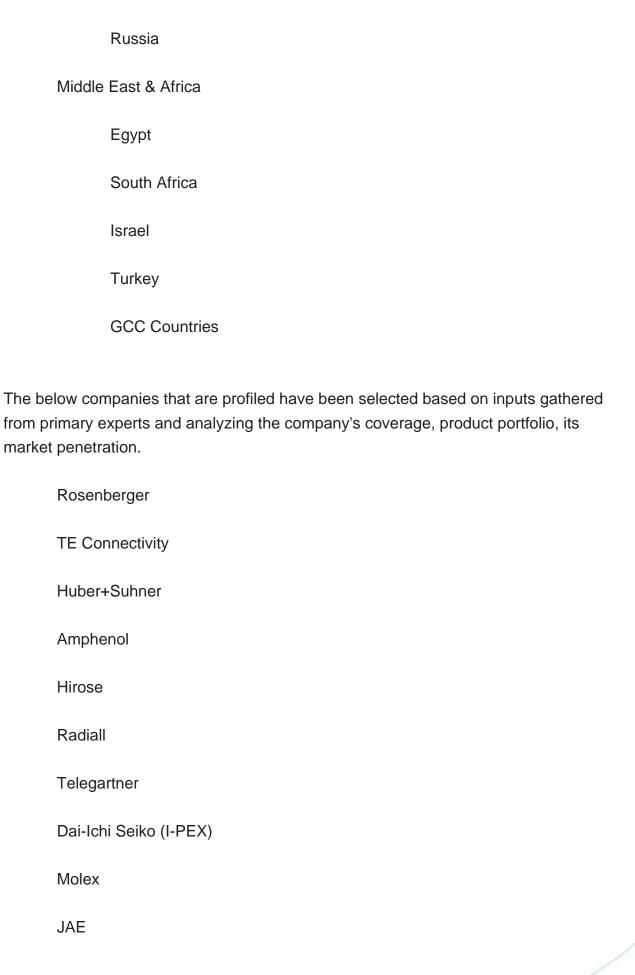
Others

| This report a | lso splits | the market | by region: |
|---------------|------------|------------|------------|
| | | | |

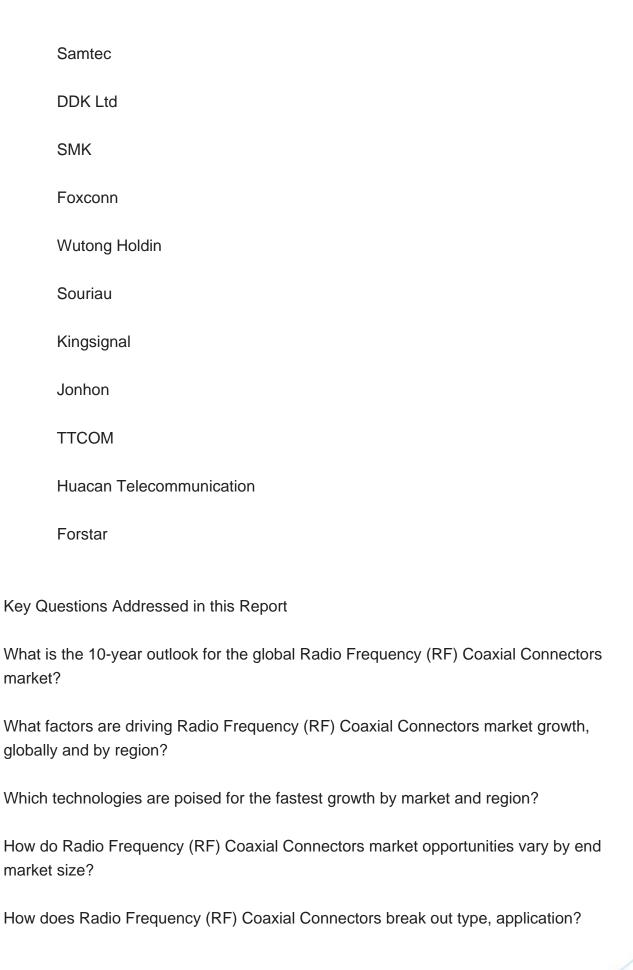
| hic report ele | a aplita the market by region: | | |
|--|--------------------------------|--|--|
| his report also splits the market by region: | | | |
| Americas | | | |
| | United States | | |
| | Canada | | |
| | Mexico | | |
| | Brazil | | |
| APAC | | | |
| | China | | |
| | Japan | | |
| | Korea | | |
| | Southeast Asia | | |
| | India | | |
| | Australia | | |
| Europe | | | |
| | Germany | | |
| | France | | |
| | UK | | |
| | | | |

Italy











Contents

1 SCOPE OF THE REPORT

- 1.1 Market Introduction
- 1.2 Years Considered
- 1.3 Research Objectives
- 1.4 Market Research Methodology
- 1.5 Research Process and Data Source
- 1.6 Economic Indicators
- 1.7 Currency Considered
- 1.8 Market Estimation Caveats

2 EXECUTIVE SUMMARY

- 2.1 World Market Overview
 - 2.1.1 Global Radio Frequency (RF) Coaxial Connectors Annual Sales 2019-2030
- 2.1.2 World Current & Future Analysis for Radio Frequency (RF) Coaxial Connectors by Geographic Region, 2019, 2023 & 2030
- 2.1.3 World Current & Future Analysis for Radio Frequency (RF) Coaxial Connectors by Country/Region, 2019, 2023 & 2030
- 2.2 Radio Frequency (RF) Coaxial Connectors Segment by Type
 - 2.2.1 Standard Type
 - 2.2.2 Miniature Type
 - 2.2.3 Micro-miniature Type
 - 2.2.4 Minitype
 - 2.2.5 Others
- 2.3 Radio Frequency (RF) Coaxial Connectors Sales by Type
- 2.3.1 Global Radio Frequency (RF) Coaxial Connectors Sales Market Share by Type (2019-2024)
- 2.3.2 Global Radio Frequency (RF) Coaxial Connectors Revenue and Market Share by Type (2019-2024)
- 2.3.3 Global Radio Frequency (RF) Coaxial Connectors Sale Price by Type (2019-2024)
- 2.4 Radio Frequency (RF) Coaxial Connectors Segment by Application
 - 2.4.1 Telecom
 - 2.4.2 Computer
 - 2.4.3 Industrial
 - 2.4.4 Automobile



- 2.4.5 Medical
- 2.4.6 Others
- 2.5 Radio Frequency (RF) Coaxial Connectors Sales by Application
- 2.5.1 Global Radio Frequency (RF) Coaxial Connectors Sale Market Share by Application (2019-2024)
- 2.5.2 Global Radio Frequency (RF) Coaxial Connectors Revenue and Market Share by Application (2019-2024)
- 2.5.3 Global Radio Frequency (RF) Coaxial Connectors Sale Price by Application (2019-2024)

3 GLOBAL RADIO FREQUENCY (RF) COAXIAL CONNECTORS BY COMPANY

- 3.1 Global Radio Frequency (RF) Coaxial Connectors Breakdown Data by Company
- 3.1.1 Global Radio Frequency (RF) Coaxial Connectors Annual Sales by Company (2019-2024)
- 3.1.2 Global Radio Frequency (RF) Coaxial Connectors Sales Market Share by Company (2019-2024)
- 3.2 Global Radio Frequency (RF) Coaxial Connectors Annual Revenue by Company (2019-2024)
- 3.2.1 Global Radio Frequency (RF) Coaxial Connectors Revenue by Company (2019-2024)
- 3.2.2 Global Radio Frequency (RF) Coaxial Connectors Revenue Market Share by Company (2019-2024)
- 3.3 Global Radio Frequency (RF) Coaxial Connectors Sale Price by Company
- 3.4 Key Manufacturers Radio Frequency (RF) Coaxial Connectors Producing Area Distribution, Sales Area, Product Type
- 3.4.1 Key Manufacturers Radio Frequency (RF) Coaxial Connectors Product Location Distribution
- 3.4.2 Players Radio Frequency (RF) Coaxial Connectors Products Offered
- 3.5 Market Concentration Rate Analysis
 - 3.5.1 Competition Landscape Analysis
 - 3.5.2 Concentration Ratio (CR3, CR5 and CR10) & (2019-2024)
- 3.6 New Products and Potential Entrants
- 3.7 Mergers & Acquisitions, Expansion

4 WORLD HISTORIC REVIEW FOR RADIO FREQUENCY (RF) COAXIAL CONNECTORS BY GEOGRAPHIC REGION

4.1 World Historic Radio Frequency (RF) Coaxial Connectors Market Size by



Geographic Region (2019-2024)

- 4.1.1 Global Radio Frequency (RF) Coaxial Connectors Annual Sales by Geographic Region (2019-2024)
- 4.1.2 Global Radio Frequency (RF) Coaxial Connectors Annual Revenue by Geographic Region (2019-2024)
- 4.2 World Historic Radio Frequency (RF) Coaxial Connectors Market Size by Country/Region (2019-2024)
- 4.2.1 Global Radio Frequency (RF) Coaxial Connectors Annual Sales by Country/Region (2019-2024)
- 4.2.2 Global Radio Frequency (RF) Coaxial Connectors Annual Revenue by Country/Region (2019-2024)
- 4.3 Americas Radio Frequency (RF) Coaxial Connectors Sales Growth
- 4.4 APAC Radio Frequency (RF) Coaxial Connectors Sales Growth
- 4.5 Europe Radio Frequency (RF) Coaxial Connectors Sales Growth
- 4.6 Middle East & Africa Radio Frequency (RF) Coaxial Connectors Sales Growth

5 AMERICAS

- 5.1 Americas Radio Frequency (RF) Coaxial Connectors Sales by Country
- 5.1.1 Americas Radio Frequency (RF) Coaxial Connectors Sales by Country (2019-2024)
- 5.1.2 Americas Radio Frequency (RF) Coaxial Connectors Revenue by Country (2019-2024)
- 5.2 Americas Radio Frequency (RF) Coaxial Connectors Sales by Type
- 5.3 Americas Radio Frequency (RF) Coaxial Connectors Sales by Application
- 5.4 United States
- 5.5 Canada
- 5.6 Mexico
- 5.7 Brazil

6 APAC

- 6.1 APAC Radio Frequency (RF) Coaxial Connectors Sales by Region
 - 6.1.1 APAC Radio Frequency (RF) Coaxial Connectors Sales by Region (2019-2024)
- 6.1.2 APAC Radio Frequency (RF) Coaxial Connectors Revenue by Region (2019-2024)
- 6.2 APAC Radio Frequency (RF) Coaxial Connectors Sales by Type
- 6.3 APAC Radio Frequency (RF) Coaxial Connectors Sales by Application
- 6.4 China



- 6.5 Japan
- 6.6 South Korea
- 6.7 Southeast Asia
- 6.8 India
- 6.9 Australia
- 6.10 China Taiwan

7 EUROPE

- 7.1 Europe Radio Frequency (RF) Coaxial Connectors by Country
- 7.1.1 Europe Radio Frequency (RF) Coaxial Connectors Sales by Country (2019-2024)
- 7.1.2 Europe Radio Frequency (RF) Coaxial Connectors Revenue by Country (2019-2024)
- 7.2 Europe Radio Frequency (RF) Coaxial Connectors Sales by Type
- 7.3 Europe Radio Frequency (RF) Coaxial Connectors Sales by Application
- 7.4 Germany
- 7.5 France
- 7.6 UK
- 7.7 Italy
- 7.8 Russia

8 MIDDLE EAST & AFRICA

- 8.1 Middle East & Africa Radio Frequency (RF) Coaxial Connectors by Country
- 8.1.1 Middle East & Africa Radio Frequency (RF) Coaxial Connectors Sales by Country (2019-2024)
- 8.1.2 Middle East & Africa Radio Frequency (RF) Coaxial Connectors Revenue by Country (2019-2024)
- 8.2 Middle East & Africa Radio Frequency (RF) Coaxial Connectors Sales by Type
- 8.3 Middle East & Africa Radio Frequency (RF) Coaxial Connectors Sales by Application
- 8.4 Egypt
- 8.5 South Africa
- 8.6 Israel
- 8.7 Turkey
- 8.8 GCC Countries

9 MARKET DRIVERS, CHALLENGES AND TRENDS



- 9.1 Market Drivers & Growth Opportunities
- 9.2 Market Challenges & Risks
- 9.3 Industry Trends

10 MANUFACTURING COST STRUCTURE ANALYSIS

- 10.1 Raw Material and Suppliers
- 10.2 Manufacturing Cost Structure Analysis of Radio Frequency (RF) Coaxial Connectors
- 10.3 Manufacturing Process Analysis of Radio Frequency (RF) Coaxial Connectors
- 10.4 Industry Chain Structure of Radio Frequency (RF) Coaxial Connectors

11 MARKETING, DISTRIBUTORS AND CUSTOMER

- 11.1 Sales Channel
 - 11.1.1 Direct Channels
 - 11.1.2 Indirect Channels
- 11.2 Radio Frequency (RF) Coaxial Connectors Distributors
- 11.3 Radio Frequency (RF) Coaxial Connectors Customer

12 WORLD FORECAST REVIEW FOR RADIO FREQUENCY (RF) COAXIAL CONNECTORS BY GEOGRAPHIC REGION

- 12.1 Global Radio Frequency (RF) Coaxial Connectors Market Size Forecast by Region 12.1.1 Global Radio Frequency (RF) Coaxial Connectors Forecast by Region (2025-2030)
- 12.1.2 Global Radio Frequency (RF) Coaxial Connectors Annual Revenue Forecast by Region (2025-2030)
- 12.2 Americas Forecast by Country
- 12.3 APAC Forecast by Region
- 12.4 Europe Forecast by Country
- 12.5 Middle East & Africa Forecast by Country
- 12.6 Global Radio Frequency (RF) Coaxial Connectors Forecast by Type
- 12.7 Global Radio Frequency (RF) Coaxial Connectors Forecast by Application

13 KEY PLAYERS ANALYSIS

13.1 Rosenberger



- 13.1.1 Rosenberger Company Information
- 13.1.2 Rosenberger Radio Frequency (RF) Coaxial Connectors Product Portfolios and Specifications
- 13.1.3 Rosenberger Radio Frequency (RF) Coaxial Connectors Sales, Revenue, Price and Gross Margin (2019-2024)
 - 13.1.4 Rosenberger Main Business Overview
 - 13.1.5 Rosenberger Latest Developments
- 13.2 TE Connectivity
 - 13.2.1 TE Connectivity Company Information
- 13.2.2 TE Connectivity Radio Frequency (RF) Coaxial Connectors Product Portfolios and Specifications
- 13.2.3 TE Connectivity Radio Frequency (RF) Coaxial Connectors Sales, Revenue, Price and Gross Margin (2019-2024)
 - 13.2.4 TE Connectivity Main Business Overview
 - 13.2.5 TE Connectivity Latest Developments
- 13.3 Huber+Suhner
 - 13.3.1 Huber+Suhner Company Information
- 13.3.2 Huber+Suhner Radio Frequency (RF) Coaxial Connectors Product Portfolios and Specifications
- 13.3.3 Huber+Suhner Radio Frequency (RF) Coaxial Connectors Sales, Revenue, Price and Gross Margin (2019-2024)
 - 13.3.4 Huber+Suhner Main Business Overview
 - 13.3.5 Huber+Suhner Latest Developments
- 13.4 Amphenol
 - 13.4.1 Amphenol Company Information
- 13.4.2 Amphenol Radio Frequency (RF) Coaxial Connectors Product Portfolios and Specifications
- 13.4.3 Amphenol Radio Frequency (RF) Coaxial Connectors Sales, Revenue, Price and Gross Margin (2019-2024)
 - 13.4.4 Amphenol Main Business Overview
 - 13.4.5 Amphenol Latest Developments
- 13.5 Hirose
 - 13.5.1 Hirose Company Information
- 13.5.2 Hirose Radio Frequency (RF) Coaxial Connectors Product Portfolios and Specifications
- 13.5.3 Hirose Radio Frequency (RF) Coaxial Connectors Sales, Revenue, Price and Gross Margin (2019-2024)
 - 13.5.4 Hirose Main Business Overview
 - 13.5.5 Hirose Latest Developments



- 13.6 Radiall
 - 13.6.1 Radiall Company Information
- 13.6.2 Radiall Radio Frequency (RF) Coaxial Connectors Product Portfolios and Specifications
- 13.6.3 Radiall Radio Frequency (RF) Coaxial Connectors Sales, Revenue, Price and Gross Margin (2019-2024)
 - 13.6.4 Radiall Main Business Overview
 - 13.6.5 Radiall Latest Developments
- 13.7 Telegartner
 - 13.7.1 Telegartner Company Information
- 13.7.2 Telegartner Radio Frequency (RF) Coaxial Connectors Product Portfolios and Specifications
- 13.7.3 Telegartner Radio Frequency (RF) Coaxial Connectors Sales, Revenue, Price and Gross Margin (2019-2024)
 - 13.7.4 Telegartner Main Business Overview
 - 13.7.5 Telegartner Latest Developments
- 13.8 Dai-Ichi Seiko (I-PEX)
 - 13.8.1 Dai-Ichi Seiko (I-PEX) Company Information
- 13.8.2 Dai-Ichi Seiko (I-PEX) Radio Frequency (RF) Coaxial Connectors Product Portfolios and Specifications
- 13.8.3 Dai-Ichi Seiko (I-PEX) Radio Frequency (RF) Coaxial Connectors Sales, Revenue, Price and Gross Margin (2019-2024)
 - 13.8.4 Dai-Ichi Seiko (I-PEX) Main Business Overview
 - 13.8.5 Dai-Ichi Seiko (I-PEX) Latest Developments
- 13.9 Molex
 - 13.9.1 Molex Company Information
- 13.9.2 Molex Radio Frequency (RF) Coaxial Connectors Product Portfolios and Specifications
- 13.9.3 Molex Radio Frequency (RF) Coaxial Connectors Sales, Revenue, Price and Gross Margin (2019-2024)
 - 13.9.4 Molex Main Business Overview
 - 13.9.5 Molex Latest Developments
- 13.10 JAE
 - 13.10.1 JAE Company Information
- 13.10.2 JAE Radio Frequency (RF) Coaxial Connectors Product Portfolios and Specifications
- 13.10.3 JAE Radio Frequency (RF) Coaxial Connectors Sales, Revenue, Price and Gross Margin (2019-2024)
 - 13.10.4 JAE Main Business Overview



- 13.10.5 JAE Latest Developments
- 13.11 Samtec
 - 13.11.1 Samtec Company Information
- 13.11.2 Samtec Radio Frequency (RF) Coaxial Connectors Product Portfolios and Specifications
- 13.11.3 Samtec Radio Frequency (RF) Coaxial Connectors Sales, Revenue, Price and Gross Margin (2019-2024)
 - 13.11.4 Samtec Main Business Overview
 - 13.11.5 Samtec Latest Developments
- 13.12 DDK Ltd
 - 13.12.1 DDK Ltd Company Information
- 13.12.2 DDK Ltd Radio Frequency (RF) Coaxial Connectors Product Portfolios and Specifications
- 13.12.3 DDK Ltd Radio Frequency (RF) Coaxial Connectors Sales, Revenue, Price and Gross Margin (2019-2024)
 - 13.12.4 DDK Ltd Main Business Overview
 - 13.12.5 DDK Ltd Latest Developments
- 13.13 SMK
 - 13.13.1 SMK Company Information
- 13.13.2 SMK Radio Frequency (RF) Coaxial Connectors Product Portfolios and Specifications
- 13.13.3 SMK Radio Frequency (RF) Coaxial Connectors Sales, Revenue, Price and Gross Margin (2019-2024)
 - 13.13.4 SMK Main Business Overview
 - 13.13.5 SMK Latest Developments
- 13.14 Foxconn
 - 13.14.1 Foxconn Company Information
- 13.14.2 Foxconn Radio Frequency (RF) Coaxial Connectors Product Portfolios and Specifications
- 13.14.3 Foxconn Radio Frequency (RF) Coaxial Connectors Sales, Revenue, Price and Gross Margin (2019-2024)
 - 13.14.4 Foxconn Main Business Overview
 - 13.14.5 Foxconn Latest Developments
- 13.15 Wutong Holdin
 - 13.15.1 Wutong Holdin Company Information
- 13.15.2 Wutong Holdin Radio Frequency (RF) Coaxial Connectors Product Portfolios and Specifications
- 13.15.3 Wutong Holdin Radio Frequency (RF) Coaxial Connectors Sales, Revenue, Price and Gross Margin (2019-2024)



- 13.15.4 Wutong Holdin Main Business Overview
- 13.15.5 Wutong Holdin Latest Developments
- 13.16 Souriau
 - 13.16.1 Souriau Company Information
- 13.16.2 Souriau Radio Frequency (RF) Coaxial Connectors Product Portfolios and Specifications
- 13.16.3 Souriau Radio Frequency (RF) Coaxial Connectors Sales, Revenue, Price and Gross Margin (2019-2024)
 - 13.16.4 Souriau Main Business Overview
 - 13.16.5 Souriau Latest Developments
- 13.17 Kingsignal
 - 13.17.1 Kingsignal Company Information
- 13.17.2 Kingsignal Radio Frequency (RF) Coaxial Connectors Product Portfolios and Specifications
- 13.17.3 Kingsignal Radio Frequency (RF) Coaxial Connectors Sales, Revenue, Price and Gross Margin (2019-2024)
 - 13.17.4 Kingsignal Main Business Overview
 - 13.17.5 Kingsignal Latest Developments
- 13.18 Jonhon
 - 13.18.1 Jonhon Company Information
- 13.18.2 Jonhon Radio Frequency (RF) Coaxial Connectors Product Portfolios and Specifications
- 13.18.3 Jonhon Radio Frequency (RF) Coaxial Connectors Sales, Revenue, Price and Gross Margin (2019-2024)
 - 13.18.4 Jonhon Main Business Overview
 - 13.18.5 Jonhon Latest Developments
- 13.19 TTCOM
 - 13.19.1 TTCOM Company Information
- 13.19.2 TTCOM Radio Frequency (RF) Coaxial Connectors Product Portfolios and Specifications
- 13.19.3 TTCOM Radio Frequency (RF) Coaxial Connectors Sales, Revenue, Price and Gross Margin (2019-2024)
 - 13.19.4 TTCOM Main Business Overview
 - 13.19.5 TTCOM Latest Developments
- 13.20 Huacan Telecommunication
 - 13.20.1 Huacan Telecommunication Company Information
- 13.20.2 Huacan Telecommunication Radio Frequency (RF) Coaxial Connectors Product Portfolios and Specifications
 - 13.20.3 Huacan Telecommunication Radio Frequency (RF) Coaxial Connectors Sales,



Revenue, Price and Gross Margin (2019-2024)

13.20.4 Huacan Telecommunication Main Business Overview

13.20.5 Huacan Telecommunication Latest Developments

13.21 Forstar

13.21.1 Forstar Company Information

13.21.2 Forstar Radio Frequency (RF) Coaxial Connectors Product Portfolios and Specifications

13.21.3 Forstar Radio Frequency (RF) Coaxial Connectors Sales, Revenue, Price and Gross Margin (2019-2024)

13.21.4 Forstar Main Business Overview

13.21.5 Forstar Latest Developments

14 RESEARCH FINDINGS AND CONCLUSION



List Of Tables

LIST OF TABLES

Table 1. Radio Frequency (RF) Coaxial Connectors Annual Sales CAGR by Geographic Region (2019, 2023 & 2030) & (\$ millions)

Table 2. Radio Frequency (RF) Coaxial Connectors Annual Sales CAGR by Country/Region (2019, 2023 & 2030) & (\$ millions)

Table 3. Major Players of Standard Type

Table 4. Major Players of Miniature Type

Table 5. Major Players of Micro-miniature Type

Table 6. Major Players of Minitype

Table 7. Major Players of Others

Table 8. Global Radio Frequency (RF) Coaxial Connectors Sales by Type (2019-2024) & (K Units)

Table 9. Global Radio Frequency (RF) Coaxial Connectors Sales Market Share by Type (2019-2024)

Table 10. Global Radio Frequency (RF) Coaxial Connectors Revenue by Type (2019-2024) & (\$ million)

Table 11. Global Radio Frequency (RF) Coaxial Connectors Revenue Market Share by Type (2019-2024)

Table 12. Global Radio Frequency (RF) Coaxial Connectors Sale Price by Type (2019-2024) & (USD/Unit)

Table 13. Global Radio Frequency (RF) Coaxial Connectors Sales by Application (2019-2024) & (K Units)

Table 14. Global Radio Frequency (RF) Coaxial Connectors Sales Market Share by Application (2019-2024)

Table 15. Global Radio Frequency (RF) Coaxial Connectors Revenue by Application (2019-2024)

Table 16. Global Radio Frequency (RF) Coaxial Connectors Revenue Market Share by Application (2019-2024)

Table 17. Global Radio Frequency (RF) Coaxial Connectors Sale Price by Application (2019-2024) & (USD/Unit)

Table 18. Global Radio Frequency (RF) Coaxial Connectors Sales by Company (2019-2024) & (K Units)

Table 19. Global Radio Frequency (RF) Coaxial Connectors Sales Market Share by Company (2019-2024)

Table 20. Global Radio Frequency (RF) Coaxial Connectors Revenue by Company (2019-2024) (\$ Millions)



- Table 21. Global Radio Frequency (RF) Coaxial Connectors Revenue Market Share by Company (2019-2024)
- Table 22. Global Radio Frequency (RF) Coaxial Connectors Sale Price by Company (2019-2024) & (USD/Unit)
- Table 23. Key Manufacturers Radio Frequency (RF) Coaxial Connectors Producing Area Distribution and Sales Area
- Table 24. Players Radio Frequency (RF) Coaxial Connectors Products Offered
- Table 25. Radio Frequency (RF) Coaxial Connectors Concentration Ratio (CR3, CR5 and CR10) & (2019-2024)
- Table 26. New Products and Potential Entrants
- Table 27. Mergers & Acquisitions, Expansion
- Table 28. Global Radio Frequency (RF) Coaxial Connectors Sales by Geographic Region (2019-2024) & (K Units)
- Table 29. Global Radio Frequency (RF) Coaxial Connectors Sales Market Share Geographic Region (2019-2024)
- Table 30. Global Radio Frequency (RF) Coaxial Connectors Revenue by Geographic Region (2019-2024) & (\$ millions)
- Table 31. Global Radio Frequency (RF) Coaxial Connectors Revenue Market Share by Geographic Region (2019-2024)
- Table 32. Global Radio Frequency (RF) Coaxial Connectors Sales by Country/Region (2019-2024) & (K Units)
- Table 33. Global Radio Frequency (RF) Coaxial Connectors Sales Market Share by Country/Region (2019-2024)
- Table 34. Global Radio Frequency (RF) Coaxial Connectors Revenue by Country/Region (2019-2024) & (\$ millions)
- Table 35. Global Radio Frequency (RF) Coaxial Connectors Revenue Market Share by Country/Region (2019-2024)
- Table 36. Americas Radio Frequency (RF) Coaxial Connectors Sales by Country (2019-2024) & (K Units)
- Table 37. Americas Radio Frequency (RF) Coaxial Connectors Sales Market Share by Country (2019-2024)
- Table 38. Americas Radio Frequency (RF) Coaxial Connectors Revenue by Country (2019-2024) & (\$ Millions)
- Table 39. Americas Radio Frequency (RF) Coaxial Connectors Revenue Market Share by Country (2019-2024)
- Table 40. Americas Radio Frequency (RF) Coaxial Connectors Sales by Type (2019-2024) & (K Units)
- Table 41. Americas Radio Frequency (RF) Coaxial Connectors Sales by Application (2019-2024) & (K Units)



Table 42. APAC Radio Frequency (RF) Coaxial Connectors Sales by Region (2019-2024) & (K Units)

Table 43. APAC Radio Frequency (RF) Coaxial Connectors Sales Market Share by Region (2019-2024)

Table 44. APAC Radio Frequency (RF) Coaxial Connectors Revenue by Region (2019-2024) & (\$ Millions)

Table 45. APAC Radio Frequency (RF) Coaxial Connectors Revenue Market Share by Region (2019-2024)

Table 46. APAC Radio Frequency (RF) Coaxial Connectors Sales by Type (2019-2024) & (K Units)

Table 47. APAC Radio Frequency (RF) Coaxial Connectors Sales by Application (2019-2024) & (K Units)

Table 48. Europe Radio Frequency (RF) Coaxial Connectors Sales by Country (2019-2024) & (K Units)

Table 49. Europe Radio Frequency (RF) Coaxial Connectors Sales Market Share by Country (2019-2024)

Table 50. Europe Radio Frequency (RF) Coaxial Connectors Revenue by Country (2019-2024) & (\$ Millions)

Table 51. Europe Radio Frequency (RF) Coaxial Connectors Revenue Market Share by Country (2019-2024)

Table 52. Europe Radio Frequency (RF) Coaxial Connectors Sales by Type (2019-2024) & (K Units)

Table 53. Europe Radio Frequency (RF) Coaxial Connectors Sales by Application (2019-2024) & (K Units)

Table 54. Middle East & Africa Radio Frequency (RF) Coaxial Connectors Sales by Country (2019-2024) & (K Units)

Table 55. Middle East & Africa Radio Frequency (RF) Coaxial Connectors Sales Market Share by Country (2019-2024)

Table 56. Middle East & Africa Radio Frequency (RF) Coaxial Connectors Revenue by Country (2019-2024) & (\$ Millions)

Table 57. Middle East & Africa Radio Frequency (RF) Coaxial Connectors Revenue Market Share by Country (2019-2024)

Table 58. Middle East & Africa Radio Frequency (RF) Coaxial Connectors Sales by Type (2019-2024) & (K Units)

Table 59. Middle East & Africa Radio Frequency (RF) Coaxial Connectors Sales by Application (2019-2024) & (K Units)

Table 60. Key Market Drivers & Growth Opportunities of Radio Frequency (RF) Coaxial Connectors

Table 61. Key Market Challenges & Risks of Radio Frequency (RF) Coaxial Connectors



- Table 62. Key Industry Trends of Radio Frequency (RF) Coaxial Connectors
- Table 63. Radio Frequency (RF) Coaxial Connectors Raw Material
- Table 64. Key Suppliers of Raw Materials
- Table 65. Radio Frequency (RF) Coaxial Connectors Distributors List
- Table 66. Radio Frequency (RF) Coaxial Connectors Customer List
- Table 67. Global Radio Frequency (RF) Coaxial Connectors Sales Forecast by Region (2025-2030) & (K Units)
- Table 68. Global Radio Frequency (RF) Coaxial Connectors Revenue Forecast by Region (2025-2030) & (\$ millions)
- Table 69. Americas Radio Frequency (RF) Coaxial Connectors Sales Forecast by Country (2025-2030) & (K Units)
- Table 70. Americas Radio Frequency (RF) Coaxial Connectors Revenue Forecast by Country (2025-2030) & (\$ millions)
- Table 71. APAC Radio Frequency (RF) Coaxial Connectors Sales Forecast by Region (2025-2030) & (K Units)
- Table 72. APAC Radio Frequency (RF) Coaxial Connectors Revenue Forecast by Region (2025-2030) & (\$ millions)
- Table 73. Europe Radio Frequency (RF) Coaxial Connectors Sales Forecast by Country (2025-2030) & (K Units)
- Table 74. Europe Radio Frequency (RF) Coaxial Connectors Revenue Forecast by Country (2025-2030) & (\$ millions)
- Table 75. Middle East & Africa Radio Frequency (RF) Coaxial Connectors Sales Forecast by Country (2025-2030) & (K Units)
- Table 76. Middle East & Africa Radio Frequency (RF) Coaxial Connectors Revenue Forecast by Country (2025-2030) & (\$ millions)
- Table 77. Global Radio Frequency (RF) Coaxial Connectors Sales Forecast by Type (2025-2030) & (K Units)
- Table 78. Global Radio Frequency (RF) Coaxial Connectors Revenue Forecast by Type (2025-2030) & (\$ Millions)
- Table 79. Global Radio Frequency (RF) Coaxial Connectors Sales Forecast by Application (2025-2030) & (K Units)
- Table 80. Global Radio Frequency (RF) Coaxial Connectors Revenue Forecast by Application (2025-2030) & (\$ Millions)
- Table 81. Rosenberger Basic Information, Radio Frequency (RF) Coaxial Connectors Manufacturing Base, Sales Area and Its Competitors
- Table 82. Rosenberger Radio Frequency (RF) Coaxial Connectors Product Portfolios and Specifications
- Table 83. Rosenberger Radio Frequency (RF) Coaxial Connectors Sales (K Units), Revenue (\$ Million), Price (USD/Unit) and Gross Margin (2019-2024)



Table 84. Rosenberger Main Business

Table 85. Rosenberger Latest Developments

Table 86. TE Connectivity Basic Information, Radio Frequency (RF) Coaxial Connectors Manufacturing Base, Sales Area and Its Competitors

Table 87. TE Connectivity Radio Frequency (RF) Coaxial Connectors Product Portfolios and Specifications

Table 88. TE Connectivity Radio Frequency (RF) Coaxial Connectors Sales (K Units),

Revenue (\$ Million), Price (USD/Unit) and Gross Margin (2019-2024)

Table 89. TE Connectivity Main Business

Table 90. TE Connectivity Latest Developments

Table 91. Huber+Suhner Basic Information, Radio Frequency (RF) Coaxial Connectors Manufacturing Base, Sales Area and Its Competitors

Table 92. Huber+Suhner Radio Frequency (RF) Coaxial Connectors Product Portfolios and Specifications

Table 93. Huber+Suhner Radio Frequency (RF) Coaxial Connectors Sales (K Units),

Revenue (\$ Million), Price (USD/Unit) and Gross Margin (2019-2024)

Table 94. Huber+Suhner Main Business

Table 95. Huber+Suhner Latest Developments

Table 96. Amphenol Basic Information, Radio Frequency (RF) Coaxial Connectors

Manufacturing Base, Sales Area and Its Competitors

Table 97. Amphenol Radio Frequency (RF) Coaxial Connectors Product Portfolios and Specifications

Table 98. Amphenol Radio Frequency (RF) Coaxial Connectors Sales (K Units),

Revenue (\$ Million), Price (USD/Unit) and Gross Margin (2019-2024)

Table 99. Amphenol Main Business

Table 100. Amphenol Latest Developments

Table 101. Hirose Basic Information, Radio Frequency (RF) Coaxial Connectors

Manufacturing Base, Sales Area and Its Competitors

Table 102. Hirose Radio Frequency (RF) Coaxial Connectors Product Portfolios and Specifications

Table 103. Hirose Radio Frequency (RF) Coaxial Connectors Sales (K Units), Revenue (\$ Million), Price (USD/Unit) and Gross Margin (2019-2024)

Table 104. Hirose Main Business

Table 105. Hirose Latest Developments

Table 106. Radiall Basic Information, Radio Frequency (RF) Coaxial Connectors

Manufacturing Base, Sales Area and Its Competitors

Table 107. Radiall Radio Frequency (RF) Coaxial Connectors Product Portfolios and Specifications

Table 108. Radiall Radio Frequency (RF) Coaxial Connectors Sales (K Units), Revenue



(\$ Million), Price (USD/Unit) and Gross Margin (2019-2024)

Table 109. Radiall Main Business

Table 110. Radiall Latest Developments

Table 111. Telegartner Basic Information, Radio Frequency (RF) Coaxial Connectors Manufacturing Base, Sales Area and Its Competitors

Table 112. Telegartner Radio Frequency (RF) Coaxial Connectors Product Portfolios and Specifications

Table 113. Telegartner Radio Frequency (RF) Coaxial Connectors Sales (K Units),

Revenue (\$ Million), Price (USD/Unit) and Gross Margin (2019-2024)

Table 114. Telegartner Main Business

Table 115. Telegartner Latest Developments

Table 116. Dai-Ichi Seiko (I-PEX) Basic Information, Radio Frequency (RF) Coaxial

Connectors Manufacturing Base, Sales Area and Its Competitors

Table 117. Dai-Ichi Seiko (I-PEX) Radio Frequency (RF) Coaxial Connectors Product Portfolios and Specifications

Table 118. Dai-Ichi Seiko (I-PEX) Radio Frequency (RF) Coaxial Connectors Sales (K

Units), Revenue (\$ Million), Price (USD/Unit) and Gross Margin (2019-2024)

Table 119. Dai-Ichi Seiko (I-PEX) Main Business

Table 120. Dai-Ichi Seiko (I-PEX) Latest Developments

Table 121. Molex Basic Information, Radio Frequency (RF) Coaxial Connectors

Manufacturing Base, Sales Area and Its Competitors

Table 122. Molex Radio Frequency (RF) Coaxial Connectors Product Portfolios and Specifications

Table 123. Molex Radio Frequency (RF) Coaxial Connectors Sales (K Units), Revenue

(\$ Million), Price (USD/Unit) and Gross Margin (2019-2024)

Table 124. Molex Main Business

Table 125. Molex Latest Developments

Table 126. JAE Basic Information, Radio Frequency (RF) Coaxial Connectors

Manufacturing Base, Sales Area and Its Competitors

Table 127. JAE Radio Frequency (RF) Coaxial Connectors Product Portfolios and Specifications

Table 128. JAE Radio Frequency (RF) Coaxial Connectors Sales (K Units), Revenue (\$ Million), Price (USD/Unit) and Gross Margin (2019-2024)

Table 129. JAE Main Business

Table 130. JAE Latest Developments

Table 131. Samtec Basic Information, Radio Frequency (RF) Coaxial Connectors

Manufacturing Base, Sales Area and Its Competitors

Table 132. Samtec Radio Frequency (RF) Coaxial Connectors Product Portfolios and Specifications



Table 133. Samtec Radio Frequency (RF) Coaxial Connectors Sales (K Units),

Revenue (\$ Million), Price (USD/Unit) and Gross Margin (2019-2024)

Table 134. Samtec Main Business

Table 135. Samtec Latest Developments

Table 136. DDK Ltd Basic Information, Radio Frequency (RF) Coaxial Connectors

Manufacturing Base, Sales Area and Its Competitors

Table 137. DDK Ltd Radio Frequency (RF) Coaxial Connectors Product Portfolios and Specifications

Table 138. DDK Ltd Radio Frequency (RF) Coaxial Connectors Sales (K Units),

Revenue (\$ Million), Price (USD/Unit) and Gross Margin (2019-2024)

Table 139. DDK Ltd Main Business

Table 140. DDK Ltd Latest Developments

Table 141. SMK Basic Information, Radio Frequency (RF) Coaxial Connectors

Manufacturing Base, Sales Area and Its Competitors

Table 142. SMK Radio Frequency (RF) Coaxial Connectors Product Portfolios and Specifications

Table 143. SMK Radio Frequency (RF) Coaxial Connectors Sales (K Units), Revenue (\$ Million), Price (USD/Unit) and Gross Margin (2019-2024)

Table 144. SMK Main Business

Table 145. SMK Latest Developments

Table 146. Foxconn Basic Information, Radio Frequency (RF) Coaxial Connectors Manufacturing Base, Sales Area and Its Competitors

Table 147. Foxconn Radio Frequency (RF) Coaxial Connectors Product Portfolios and Specifications

Table 148. Foxconn Radio Frequency (RF) Coaxial Connectors Sales (K Units),

Revenue (\$ Million), Price (USD/Unit) and Gross Margin (2019-2024)

Table 149. Foxconn Main Business

Table 150. Foxconn Latest Developments

Table 151. Wutong Holdin Basic Information, Radio Frequency (RF) Coaxial

Connectors Manufacturing Base, Sales Area and Its Competitors

Table 152. Wutong Holdin Radio Frequency (RF) Coaxial Connectors Product Portfolios and Specifications

Table 153. Wutong Holdin Radio Frequency (RF) Coaxial Connectors Sales (K Units),

Revenue (\$ Million), Price (USD/Unit) and Gross Margin (2019-2024)

Table 154. Wutong Holdin Main Business

Table 155. Wutong Holdin Latest Developments

Table 156. Souriau Basic Information, Radio Frequency (RF) Coaxial Connectors

Manufacturing Base, Sales Area and Its Competitors

Table 157. Souriau Radio Frequency (RF) Coaxial Connectors Product Portfolios and



Specifications

Table 158. Souriau Radio Frequency (RF) Coaxial Connectors Sales (K Units),

Revenue (\$ Million), Price (USD/Unit) and Gross Margin (2019-2024)

Table 159. Souriau Main Business

Table 160. Souriau Latest Developments

Table 161. Kingsignal Basic Information, Radio Frequency (RF) Coaxial Connectors

Manufacturing Base, Sales Area and Its Competitors

Table 162. Kingsignal Radio Frequency (RF) Coaxial Connectors Product Portfolios and Specifications

Table 163. Kingsignal Radio Frequency (RF) Coaxial Connectors Sales (K Units),

Revenue (\$ Million), Price (USD/Unit) and Gross Margin (2019-2024)

Table 164. Kingsignal Main Business

Table 165. Kingsignal Latest Developments

Table 166. Jonhon Basic Information, Radio Frequency (RF) Coaxial Connectors

Manufacturing Base, Sales Area and Its Competitors

Table 167. Jonhon Radio Frequency (RF) Coaxial Connectors Product Portfolios and Specifications

Table 168. Jonhon Radio Frequency (RF) Coaxial Connectors Sales (K Units), Revenue (\$ Million), Price (USD/Unit) and Gross Margin (2019-2024)

Table 169. Jonhon Main Business

Table 170. Jonhon Latest Developments

Table 171. TTCOM Basic Information, Radio Frequency (RF) Coaxial Connectors

Manufacturing Base, Sales Area and Its Competitors

Table 172. TTCOM Radio Frequency (RF) Coaxial Connectors Product Portfolios and Specifications

Table 173. TTCOM Radio Frequency (RF) Coaxial Connectors Sales (K Units),

Revenue (\$ Million), Price (USD/Unit) and Gross Margin (2019-2024)

Table 174. TTCOM Main Business

Table 175. TTCOM Latest Developments

Table 176. Huacan Telecommunication Basic Information, Radio Frequency (RF)

Coaxial Connectors Manufacturing Base, Sales Area and Its Competitors

Table 177. Huacan Telecommunication Radio Frequency (RF) Coaxial Connectors

Product Portfolios and Specifications

Table 178. Huacan Telecommunication Radio Frequency (RF) Coaxial Connectors

Sales (K Units), Revenue (\$ Million), Price (USD/Unit) and Gross Margin (2019-2024)

Table 179. Huacan Telecommunication Main Business

Table 180. Huacan Telecommunication Latest Developments

Table 181. Forstar Basic Information, Radio Frequency (RF) Coaxial Connectors

Manufacturing Base, Sales Area and Its Competitors



Table 182. Forstar Radio Frequency (RF) Coaxial Connectors Product Portfolios and Specifications

Table 183. Forstar Radio Frequency (RF) Coaxial Connectors Sales (K Units), Revenue (\$ Million), Price (USD/Unit) and Gross Margin (2019-2024)

Table 184. Forstar Main Business

Table 185. Forstar Latest Developments



List Of Figures

LIST OF FIGURES

- Figure 1. Picture of Radio Frequency (RF) Coaxial Connectors
- Figure 2. Radio Frequency (RF) Coaxial Connectors Report Years Considered
- Figure 3. Research Objectives
- Figure 4. Research Methodology
- Figure 5. Research Process and Data Source
- Figure 6. Global Radio Frequency (RF) Coaxial Connectors Sales Growth Rate 2019-2030 (K Units)
- Figure 7. Global Radio Frequency (RF) Coaxial Connectors Revenue Growth Rate 2019-2030 (\$ Millions)
- Figure 8. Radio Frequency (RF) Coaxial Connectors Sales by Region (2019, 2023 & 2030) & (\$ Millions)
- Figure 9. Product Picture of Standard Type
- Figure 10. Product Picture of Miniature Type
- Figure 11. Product Picture of Micro-miniature Type
- Figure 12. Product Picture of Minitype
- Figure 13. Product Picture of Others
- Figure 14. Global Radio Frequency (RF) Coaxial Connectors Sales Market Share by Type in 2023
- Figure 15. Global Radio Frequency (RF) Coaxial Connectors Revenue Market Share by Type (2019-2024)
- Figure 16. Radio Frequency (RF) Coaxial Connectors Consumed in Telecom
- Figure 17. Global Radio Frequency (RF) Coaxial Connectors Market: Telecom (2019-2024) & (K Units)
- Figure 18. Radio Frequency (RF) Coaxial Connectors Consumed in Computer
- Figure 19. Global Radio Frequency (RF) Coaxial Connectors Market: Computer (2019-2024) & (K Units)
- Figure 20. Radio Frequency (RF) Coaxial Connectors Consumed in Industrial
- Figure 21. Global Radio Frequency (RF) Coaxial Connectors Market: Industrial (2019-2024) & (K Units)
- Figure 22. Radio Frequency (RF) Coaxial Connectors Consumed in Automobile
- Figure 23. Global Radio Frequency (RF) Coaxial Connectors Market: Automobile (2019-2024) & (K Units)
- Figure 24. Radio Frequency (RF) Coaxial Connectors Consumed in Medical
- Figure 25. Global Radio Frequency (RF) Coaxial Connectors Market: Medical (2019-2024) & (K Units)



- Figure 26. Radio Frequency (RF) Coaxial Connectors Consumed in Others
- Figure 27. Global Radio Frequency (RF) Coaxial Connectors Market: Others (2019-2024) & (K Units)
- Figure 28. Global Radio Frequency (RF) Coaxial Connectors Sales Market Share by Application (2023)
- Figure 29. Global Radio Frequency (RF) Coaxial Connectors Revenue Market Share by Application in 2023
- Figure 30. Radio Frequency (RF) Coaxial Connectors Sales Market by Company in 2023 (K Units)
- Figure 31. Global Radio Frequency (RF) Coaxial Connectors Sales Market Share by Company in 2023
- Figure 32. Radio Frequency (RF) Coaxial Connectors Revenue Market by Company in 2023 (\$ Million)
- Figure 33. Global Radio Frequency (RF) Coaxial Connectors Revenue Market Share by Company in 2023
- Figure 34. Global Radio Frequency (RF) Coaxial Connectors Sales Market Share by Geographic Region (2019-2024)
- Figure 35. Global Radio Frequency (RF) Coaxial Connectors Revenue Market Share by Geographic Region in 2023
- Figure 36. Americas Radio Frequency (RF) Coaxial Connectors Sales 2019-2024 (K Units)
- Figure 37. Americas Radio Frequency (RF) Coaxial Connectors Revenue 2019-2024 (\$ Millions)
- Figure 38. APAC Radio Frequency (RF) Coaxial Connectors Sales 2019-2024 (K Units)
- Figure 39. APAC Radio Frequency (RF) Coaxial Connectors Revenue 2019-2024 (\$ Millions)
- Figure 40. Europe Radio Frequency (RF) Coaxial Connectors Sales 2019-2024 (K Units)
- Figure 41. Europe Radio Frequency (RF) Coaxial Connectors Revenue 2019-2024 (\$ Millions)
- Figure 42. Middle East & Africa Radio Frequency (RF) Coaxial Connectors Sales 2019-2024 (K Units)
- Figure 43. Middle East & Africa Radio Frequency (RF) Coaxial Connectors Revenue 2019-2024 (\$ Millions)
- Figure 44. Americas Radio Frequency (RF) Coaxial Connectors Sales Market Share by Country in 2023
- Figure 45. Americas Radio Frequency (RF) Coaxial Connectors Revenue Market Share by Country in 2023
- Figure 46. Americas Radio Frequency (RF) Coaxial Connectors Sales Market Share by



Type (2019-2024)

Figure 47. Americas Radio Frequency (RF) Coaxial Connectors Sales Market Share by Application (2019-2024)

Figure 48. United States Radio Frequency (RF) Coaxial Connectors Revenue Growth 2019-2024 (\$ Millions)

Figure 49. Canada Radio Frequency (RF) Coaxial Connectors Revenue Growth 2019-2024 (\$ Millions)

Figure 50. Mexico Radio Frequency (RF) Coaxial Connectors Revenue Growth 2019-2024 (\$ Millions)

Figure 51. Brazil Radio Frequency (RF) Coaxial Connectors Revenue Growth 2019-2024 (\$ Millions)

Figure 52. APAC Radio Frequency (RF) Coaxial Connectors Sales Market Share by Region in 2023

Figure 53. APAC Radio Frequency (RF) Coaxial Connectors Revenue Market Share by Regions in 2023

Figure 54. APAC Radio Frequency (RF) Coaxial Connectors Sales Market Share by Type (2019-2024)

Figure 55. APAC Radio Frequency (RF) Coaxial Connectors Sales Market Share by Application (2019-2024)

Figure 56. China Radio Frequency (RF) Coaxial Connectors Revenue Growth 2019-2024 (\$ Millions)

Figure 57. Japan Radio Frequency (RF) Coaxial Connectors Revenue Growth 2019-2024 (\$ Millions)

Figure 58. South Korea Radio Frequency (RF) Coaxial Connectors Revenue Growth 2019-2024 (\$ Millions)

Figure 59. Southeast Asia Radio Frequency (RF) Coaxial Connectors Revenue Growth 2019-2024 (\$ Millions)

Figure 60. India Radio Frequency (RF) Coaxial Connectors Revenue Growth 2019-2024 (\$ Millions)

Figure 61. Australia Radio Frequency (RF) Coaxial Connectors Revenue Growth 2019-2024 (\$ Millions)

Figure 62. China Taiwan Radio Frequency (RF) Coaxial Connectors Revenue Growth 2019-2024 (\$ Millions)

Figure 63. Europe Radio Frequency (RF) Coaxial Connectors Sales Market Share by Country in 2023

Figure 64. Europe Radio Frequency (RF) Coaxial Connectors Revenue Market Share by Country in 2023

Figure 65. Europe Radio Frequency (RF) Coaxial Connectors Sales Market Share by Type (2019-2024)



Figure 66. Europe Radio Frequency (RF) Coaxial Connectors Sales Market Share by Application (2019-2024)

Figure 67. Germany Radio Frequency (RF) Coaxial Connectors Revenue Growth 2019-2024 (\$ Millions)

Figure 68. France Radio Frequency (RF) Coaxial Connectors Revenue Growth 2019-2024 (\$ Millions)

Figure 69. UK Radio Frequency (RF) Coaxial Connectors Revenue Growth 2019-2024 (\$ Millions)

Figure 70. Italy Radio Frequency (RF) Coaxial Connectors Revenue Growth 2019-2024 (\$ Millions)

Figure 71. Russia Radio Frequency (RF) Coaxial Connectors Revenue Growth 2019-2024 (\$ Millions)

Figure 72. Middle East & Africa Radio Frequency (RF) Coaxial Connectors Sales Market Share by Country in 2023

Figure 73. Middle East & Africa Radio Frequency (RF) Coaxial Connectors Revenue Market Share by Country in 2023

Figure 74. Middle East & Africa Radio Frequency (RF) Coaxial Connectors Sales Market Share by Type (2019-2024)

Figure 75. Middle East & Africa Radio Frequency (RF) Coaxial Connectors Sales Market Share by Application (2019-2024)

Figure 76. Egypt Radio Frequency (RF) Coaxial Connectors Revenue Growth 2019-2024 (\$ Millions)

Figure 77. South Africa Radio Frequency (RF) Coaxial Connectors Revenue Growth 2019-2024 (\$ Millions)

Figure 78. Israel Radio Frequency (RF) Coaxial Connectors Revenue Growth 2019-2024 (\$ Millions)

Figure 79. Turkey Radio Frequency (RF) Coaxial Connectors Revenue Growth 2019-2024 (\$ Millions)

Figure 80. GCC Country Radio Frequency (RF) Coaxial Connectors Revenue Growth 2019-2024 (\$ Millions)

Figure 81. Manufacturing Cost Structure Analysis of Radio Frequency (RF) Coaxial Connectors in 2023

Figure 82. Manufacturing Process Analysis of Radio Frequency (RF) Coaxial Connectors

Figure 83. Industry Chain Structure of Radio Frequency (RF) Coaxial Connectors

Figure 84. Channels of Distribution

Figure 85. Global Radio Frequency (RF) Coaxial Connectors Sales Market Forecast by Region (2025-2030)

Figure 86. Global Radio Frequency (RF) Coaxial Connectors Revenue Market Share



Forecast by Region (2025-2030)

Figure 87. Global Radio Frequency (RF) Coaxial Connectors Sales Market Share Forecast by Type (2025-2030)

Figure 88. Global Radio Frequency (RF) Coaxial Connectors Revenue Market Share Forecast by Type (2025-2030)

Figure 89. Global Radio Frequency (RF) Coaxial Connectors Sales Market Share Forecast by Application (2025-2030)

Figure 90. Global Radio Frequency (RF) Coaxial Connectors Revenue Market Share Forecast by Application (2025-2030)



I would like to order

Product name: Global Radio Frequency (RF) Coaxial Connectors Market Growth 2024-2030

Product link: https://marketpublishers.com/r/G58D89A52ED3EN.html

Price: US\$ 3,660.00 (Single User License / Electronic Delivery)

If you want to order Corporate License or Hard Copy, please, contact our Customer

Service:

info@marketpublishers.com

Payment

To pay by Credit Card (Visa, MasterCard, American Express, PayPal), please, click button on product page https://marketpublishers.com/r/G58D89A52ED3EN.html

To pay by Wire Transfer, please, fill in your contact details in the form below:

| First name: | |
|---------------|---------------------------|
| Last name: | |
| Email: | |
| Company: | |
| Address: | |
| City: | |
| Zip code: | |
| Country: | |
| Tel: | |
| Fax: | |
| Your message: | |
| | |
| | |
| | |
| | **All fields are required |
| | Custumer signature |
| | |
| | |

Please, note that by ordering from marketpublishers.com you are agreeing to our Terms & Conditions at https://marketpublishers.com/docs/terms.html

To place an order via fax simply print this form, fill in the information below and fax the completed form to +44 20 7900 3970