

Global Racquetball Eyewear Market Growth 2024-2030

https://marketpublishers.com/r/G74AF4BEC8FEN.html

Date: February 2024

Pages: 94

Price: US\$ 3,660.00 (Single User License)

ID: G74AF4BEC8FEN

Abstracts

The report requires updating with new data and is sent in 48 hours after order is placed.

According to our LPI (LP Information) latest study, the global Racquetball Eyewear market size was valued at US\$ 534.1 million in 2023. With growing demand in downstream market, the Racquetball Eyewear is forecast to a readjusted size of US\$ 809.5 million by 2030 with a CAGR of 6.1% during review period.

The research report highlights the growth potential of the global Racquetball Eyewear market. Racquetball Eyewear are expected to show stable growth in the future market. However, product differentiation, reducing costs, and supply chain optimization remain crucial for the widespread adoption of Racquetball Eyewear. Market players need to invest in research and development, forge strategic partnerships, and align their offerings with evolving consumer preferences to capitalize on the immense opportunities presented by the Racquetball Eyewear market.

Racquetball is a racquet sport played with a hollow rubber ball in an indoor or outdoor court. Joseph Sobek is credited with inventing the modern sport of racquetball in 1950, adding a stringed racquet to paddleball in order to increase velocity and control. Therefore people need racquetball eyewear to keep their eye safety.

Key Features:

The report on Racquetball Eyewear market reflects various aspects and provide valuable insights into the industry.

Market Size and Growth: The research report provide an overview of the current size and growth of the Racquetball Eyewear market. It may include historical data, market segmentation by Type (e.g., Color, Transparent), and regional breakdowns.



Market Drivers and Challenges: The report can identify and analyse the factors driving the growth of the Racquetball Eyewear market, such as government regulations, environmental concerns, technological advancements, and changing consumer preferences. It can also highlight the challenges faced by the industry, including infrastructure limitations, range anxiety, and high upfront costs.

Competitive Landscape: The research report provides analysis of the competitive landscape within the Racquetball Eyewear market. It includes profiles of key players, their market share, strategies, and product offerings. The report can also highlight emerging players and their potential impact on the market.

Technological Developments: The research report can delve into the latest technological developments in the Racquetball Eyewear industry. This include advancements in Racquetball Eyewear technology, Racquetball Eyewear new entrants, Racquetball Eyewear new investment, and other innovations that are shaping the future of Racquetball Eyewear.

Downstream Procumbent Preference: The report can shed light on customer procumbent behaviour and adoption trends in the Racquetball Eyewear market. It includes factors influencing customer 'purchasing decisions, preferences for Racquetball Eyewear product.

Government Policies and Incentives: The research report analyse the impact of government policies and incentives on the Racquetball Eyewear market. This may include an assessment of regulatory frameworks, subsidies, tax incentives, and other measures aimed at promoting Racquetball Eyewear market. The report also evaluates the effectiveness of these policies in driving market growth.

Environmental Impact and Sustainability: The research report assess the environmental impact and sustainability aspects of the Racquetball Eyewear market.

Market Forecasts and Future Outlook: Based on the analysis conducted, the research report provide market forecasts and outlook for the Racquetball Eyewear industry. This includes projections of market size, growth rates, regional trends, and predictions on technological advancements and policy developments.

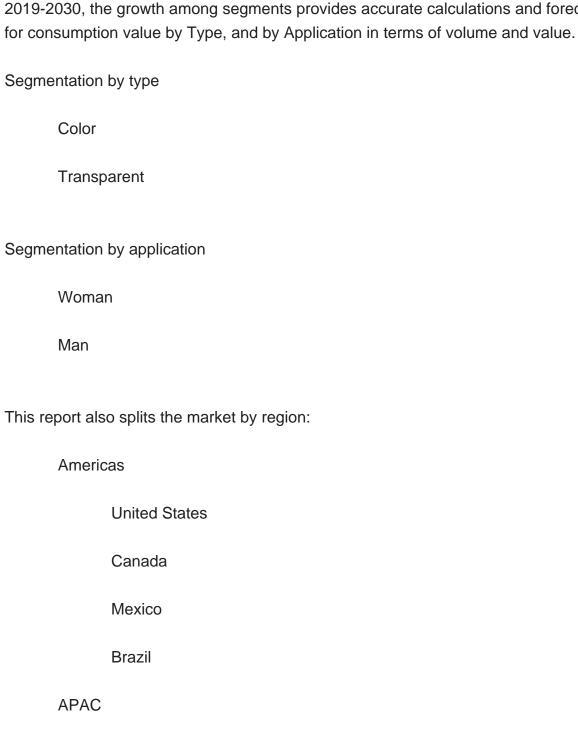
Recommendations and Opportunities: The report conclude with recommendations for industry stakeholders, policymakers, and investors. It highlights potential opportunities



for market players to capitalize on emerging trends, overcome challenges, and contribute to the growth and development of the Racquetball Eyewear market.

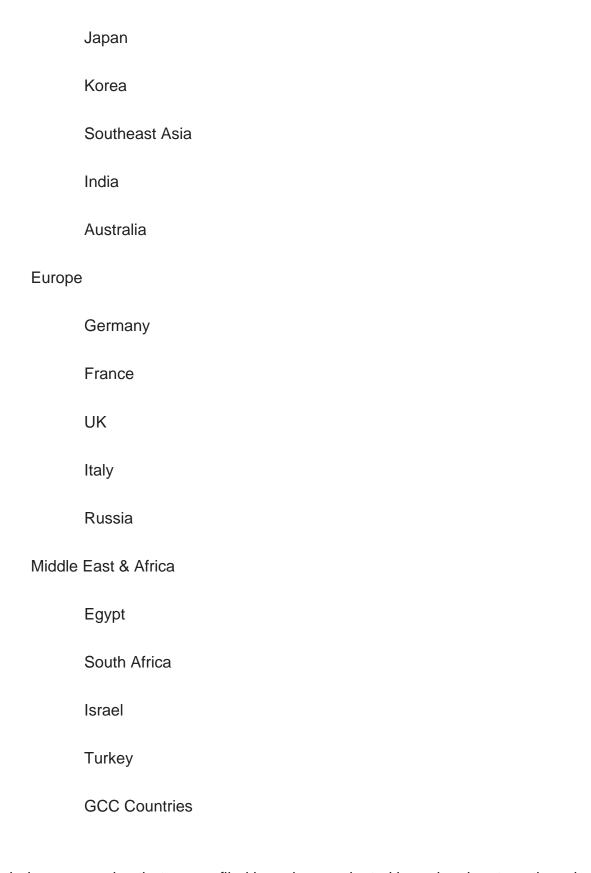
Market Segmentation:

Racquetball Eyewear market is split by Type and by Application. For the period 2019-2030, the growth among segments provides accurate calculations and forecasts



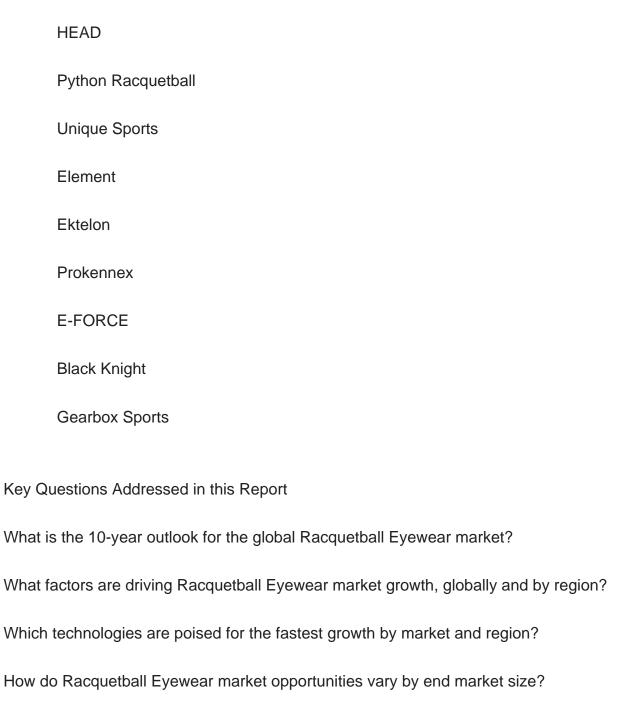
China





The below companies that are profiled have been selected based on inputs gathered from primary experts and analyzing the company's coverage, product portfolio, its market penetration.





How does Racquetball Eyewear break out type, application?



Contents

1 SCOPE OF THE REPORT

- 1.1 Market Introduction
- 1.2 Years Considered
- 1.3 Research Objectives
- 1.4 Market Research Methodology
- 1.5 Research Process and Data Source
- 1.6 Economic Indicators
- 1.7 Currency Considered
- 1.8 Market Estimation Caveats

2 EXECUTIVE SUMMARY

- 2.1 World Market Overview
 - 2.1.1 Global Racquetball Eyewear Annual Sales 2019-2030
- 2.1.2 World Current & Future Analysis for Racquetball Eyewear by Geographic Region, 2019, 2023 & 2030
- 2.1.3 World Current & Future Analysis for Racquetball Eyewear by Country/Region, 2019, 2023 & 2030
- 2.2 Racquetball Eyewear Segment by Type
 - 2.2.1 Color
 - 2.2.2 Transparent
- 2.3 Racquetball Eyewear Sales by Type
 - 2.3.1 Global Racquetball Eyewear Sales Market Share by Type (2019-2024)
 - 2.3.2 Global Racquetball Eyewear Revenue and Market Share by Type (2019-2024)
 - 2.3.3 Global Racquetball Eyewear Sale Price by Type (2019-2024)
- 2.4 Racquetball Eyewear Segment by Application
 - 2.4.1 Woman
 - 2.4.2 Man
- 2.5 Racquetball Eyewear Sales by Application
 - 2.5.1 Global Racquetball Eyewear Sale Market Share by Application (2019-2024)
- 2.5.2 Global Racquetball Eyewear Revenue and Market Share by Application (2019-2024)
- 2.5.3 Global Racquetball Eyewear Sale Price by Application (2019-2024)

3 GLOBAL RACQUETBALL EYEWEAR BY COMPANY



- 3.1 Global Racquetball Eyewear Breakdown Data by Company
 - 3.1.1 Global Racquetball Eyewear Annual Sales by Company (2019-2024)
 - 3.1.2 Global Racquetball Eyewear Sales Market Share by Company (2019-2024)
- 3.2 Global Racquetball Eyewear Annual Revenue by Company (2019-2024)
 - 3.2.1 Global Racquetball Eyewear Revenue by Company (2019-2024)
 - 3.2.2 Global Racquetball Eyewear Revenue Market Share by Company (2019-2024)
- 3.3 Global Racquetball Eyewear Sale Price by Company
- 3.4 Key Manufacturers Racquetball Eyewear Producing Area Distribution, Sales Area, Product Type
 - 3.4.1 Key Manufacturers Racquetball Eyewear Product Location Distribution
 - 3.4.2 Players Racquetball Eyewear Products Offered
- 3.5 Market Concentration Rate Analysis
 - 3.5.1 Competition Landscape Analysis
 - 3.5.2 Concentration Ratio (CR3, CR5 and CR10) & (2019-2024)
- 3.6 New Products and Potential Entrants
- 3.7 Mergers & Acquisitions, Expansion

4 WORLD HISTORIC REVIEW FOR RACQUETBALL EYEWEAR BY GEOGRAPHIC REGION

- 4.1 World Historic Racquetball Eyewear Market Size by Geographic Region (2019-2024)
 - 4.1.1 Global Racquetball Eyewear Annual Sales by Geographic Region (2019-2024)
- 4.1.2 Global Racquetball Eyewear Annual Revenue by Geographic Region (2019-2024)
- 4.2 World Historic Racquetball Eyewear Market Size by Country/Region (2019-2024)
 - 4.2.1 Global Racquetball Eyewear Annual Sales by Country/Region (2019-2024)
 - 4.2.2 Global Racquetball Eyewear Annual Revenue by Country/Region (2019-2024)
- 4.3 Americas Racquetball Eyewear Sales Growth
- 4.4 APAC Racquetball Eyewear Sales Growth
- 4.5 Europe Racquetball Eyewear Sales Growth
- 4.6 Middle East & Africa Racquetball Eyewear Sales Growth

5 AMERICAS

- 5.1 Americas Racquetball Eyewear Sales by Country
 - 5.1.1 Americas Racquetball Eyewear Sales by Country (2019-2024)
 - 5.1.2 Americas Racquetball Eyewear Revenue by Country (2019-2024)
- 5.2 Americas Racquetball Eyewear Sales by Type



- 5.3 Americas Racquetball Eyewear Sales by Application
- 5.4 United States
- 5.5 Canada
- 5.6 Mexico
- 5.7 Brazil

6 APAC

- 6.1 APAC Racquetball Eyewear Sales by Region
 - 6.1.1 APAC Racquetball Eyewear Sales by Region (2019-2024)
 - 6.1.2 APAC Racquetball Eyewear Revenue by Region (2019-2024)
- 6.2 APAC Racquetball Eyewear Sales by Type
- 6.3 APAC Racquetball Eyewear Sales by Application
- 6.4 China
- 6.5 Japan
- 6.6 South Korea
- 6.7 Southeast Asia
- 6.8 India
- 6.9 Australia
- 6.10 China Taiwan

7 EUROPE

- 7.1 Europe Racquetball Eyewear by Country
- 7.1.1 Europe Racquetball Eyewear Sales by Country (2019-2024)
- 7.1.2 Europe Racquetball Eyewear Revenue by Country (2019-2024)
- 7.2 Europe Racquetball Eyewear Sales by Type
- 7.3 Europe Racquetball Eyewear Sales by Application
- 7.4 Germany
- 7.5 France
- 7.6 UK
- 7.7 Italy
- 7.8 Russia

8 MIDDLE EAST & AFRICA

- 8.1 Middle East & Africa Racquetball Eyewear by Country
 - 8.1.1 Middle East & Africa Racquetball Eyewear Sales by Country (2019-2024)
 - 8.1.2 Middle East & Africa Racquetball Eyewear Revenue by Country (2019-2024)



- 8.2 Middle East & Africa Racquetball Eyewear Sales by Type
- 8.3 Middle East & Africa Racquetball Eyewear Sales by Application
- 8.4 Egypt
- 8.5 South Africa
- 8.6 Israel
- 8.7 Turkey
- 8.8 GCC Countries

9 MARKET DRIVERS, CHALLENGES AND TRENDS

- 9.1 Market Drivers & Growth Opportunities
- 9.2 Market Challenges & Risks
- 9.3 Industry Trends

10 MANUFACTURING COST STRUCTURE ANALYSIS

- 10.1 Raw Material and Suppliers
- 10.2 Manufacturing Cost Structure Analysis of Racquetball Eyewear
- 10.3 Manufacturing Process Analysis of Racquetball Eyewear
- 10.4 Industry Chain Structure of Racquetball Eyewear

11 MARKETING, DISTRIBUTORS AND CUSTOMER

- 11.1 Sales Channel
 - 11.1.1 Direct Channels
 - 11.1.2 Indirect Channels
- 11.2 Racquetball Eyewear Distributors
- 11.3 Racquetball Eyewear Customer

12 WORLD FORECAST REVIEW FOR RACQUETBALL EYEWEAR BY GEOGRAPHIC REGION

- 12.1 Global Racquetball Eyewear Market Size Forecast by Region
 - 12.1.1 Global Racquetball Eyewear Forecast by Region (2025-2030)
 - 12.1.2 Global Racquetball Eyewear Annual Revenue Forecast by Region (2025-2030)
- 12.2 Americas Forecast by Country
- 12.3 APAC Forecast by Region
- 12.4 Europe Forecast by Country
- 12.5 Middle East & Africa Forecast by Country



- 12.6 Global Racquetball Eyewear Forecast by Type
- 12.7 Global Racquetball Eyewear Forecast by Application

13 KEY PLAYERS ANALYSIS

- 13.1 HEAD
 - 13.1.1 HEAD Company Information
 - 13.1.2 HEAD Racquetball Eyewear Product Portfolios and Specifications
- 13.1.3 HEAD Racquetball Eyewear Sales, Revenue, Price and Gross Margin (2019-2024)
 - 13.1.4 HEAD Main Business Overview
 - 13.1.5 HEAD Latest Developments
- 13.2 Python Racquetball
 - 13.2.1 Python Racquetball Company Information
 - 13.2.2 Python Racquetball Racquetball Eyewear Product Portfolios and Specifications
- 13.2.3 Python Racquetball Racquetball Eyewear Sales, Revenue, Price and Gross Margin (2019-2024)
 - 13.2.4 Python Racquetball Main Business Overview
 - 13.2.5 Python Racquetball Latest Developments
- 13.3 Unique Sports
 - 13.3.1 Unique Sports Company Information
 - 13.3.2 Unique Sports Racquetball Eyewear Product Portfolios and Specifications
- 13.3.3 Unique Sports Racquetball Eyewear Sales, Revenue, Price and Gross Margin (2019-2024)
 - 13.3.4 Unique Sports Main Business Overview
 - 13.3.5 Unique Sports Latest Developments
- 13.4 Element
 - 13.4.1 Element Company Information
 - 13.4.2 Element Racquetball Eyewear Product Portfolios and Specifications
- 13.4.3 Element Racquetball Eyewear Sales, Revenue, Price and Gross Margin (2019-2024)
 - 13.4.4 Element Main Business Overview
 - 13.4.5 Element Latest Developments
- 13.5 Ektelon
- 13.5.1 Ektelon Company Information
- 13.5.2 Ektelon Racquetball Eyewear Product Portfolios and Specifications
- 13.5.3 Ektelon Racquetball Eyewear Sales, Revenue, Price and Gross Margin (2019-2024)
 - 13.5.4 Ektelon Main Business Overview



- 13.5.5 Ektelon Latest Developments
- 13.6 Prokennex
 - 13.6.1 Prokennex Company Information
 - 13.6.2 Prokennex Racquetball Eyewear Product Portfolios and Specifications
- 13.6.3 Prokennex Racquetball Eyewear Sales, Revenue, Price and Gross Margin (2019-2024)
 - 13.6.4 Prokennex Main Business Overview
 - 13.6.5 Prokennex Latest Developments
- 13.7 E-FORCE
 - 13.7.1 E-FORCE Company Information
 - 13.7.2 E-FORCE Racquetball Eyewear Product Portfolios and Specifications
- 13.7.3 E-FORCE Racquetball Eyewear Sales, Revenue, Price and Gross Margin (2019-2024)
 - 13.7.4 E-FORCE Main Business Overview
- 13.7.5 E-FORCE Latest Developments
- 13.8 Black Knight
 - 13.8.1 Black Knight Company Information
 - 13.8.2 Black Knight Racquetball Eyewear Product Portfolios and Specifications
- 13.8.3 Black Knight Racquetball Eyewear Sales, Revenue, Price and Gross Margin (2019-2024)
- 13.8.4 Black Knight Main Business Overview
- 13.8.5 Black Knight Latest Developments
- 13.9 Gearbox Sports
 - 13.9.1 Gearbox Sports Company Information
 - 13.9.2 Gearbox Sports Racquetball Eyewear Product Portfolios and Specifications
- 13.9.3 Gearbox Sports Racquetball Eyewear Sales, Revenue, Price and Gross Margin (2019-2024)
 - 13.9.4 Gearbox Sports Main Business Overview
 - 13.9.5 Gearbox Sports Latest Developments

14 RESEARCH FINDINGS AND CONCLUSION



List Of Tables

LIST OF TABLES

- Table 1. Racquetball Eyewear Annual Sales CAGR by Geographic Region (2019, 2023 & 2030) & (\$ millions)
- Table 2. Racquetball Eyewear Annual Sales CAGR by Country/Region (2019, 2023 & 2030) & (\$ millions)
- Table 3. Major Players of Color
- Table 4. Major Players of Transparent
- Table 5. Global Racquetball Eyewear Sales by Type (2019-2024) & (Units)
- Table 6. Global Racquetball Eyewear Sales Market Share by Type (2019-2024)
- Table 7. Global Racquetball Eyewear Revenue by Type (2019-2024) & (\$ million)
- Table 8. Global Racquetball Eyewear Revenue Market Share by Type (2019-2024)
- Table 9. Global Racquetball Eyewear Sale Price by Type (2019-2024) & (USD/Unit)
- Table 10. Global Racquetball Eyewear Sales by Application (2019-2024) & (Units)
- Table 11. Global Racquetball Eyewear Sales Market Share by Application (2019-2024)
- Table 12. Global Racquetball Eyewear Revenue by Application (2019-2024)
- Table 13. Global Racquetball Eyewear Revenue Market Share by Application (2019-2024)
- Table 14. Global Racquetball Eyewear Sale Price by Application (2019-2024) & (USD/Unit)
- Table 15. Global Racquetball Eyewear Sales by Company (2019-2024) & (Units)
- Table 16. Global Racquetball Eyewear Sales Market Share by Company (2019-2024)
- Table 17. Global Racquetball Eyewear Revenue by Company (2019-2024) (\$ Millions)
- Table 18. Global Racquetball Eyewear Revenue Market Share by Company (2019-2024)
- Table 19. Global Racquetball Eyewear Sale Price by Company (2019-2024) & (USD/Unit)
- Table 20. Key Manufacturers Racquetball Eyewear Producing Area Distribution and Sales Area
- Table 21. Players Racquetball Eyewear Products Offered
- Table 22. Racquetball Eyewear Concentration Ratio (CR3, CR5 and CR10) & (2019-2024)
- Table 23. New Products and Potential Entrants
- Table 24. Mergers & Acquisitions, Expansion
- Table 25. Global Racquetball Eyewear Sales by Geographic Region (2019-2024) & (Units)
- Table 26. Global Racquetball Eyewear Sales Market Share Geographic Region



(2019-2024)

- Table 27. Global Racquetball Eyewear Revenue by Geographic Region (2019-2024) & (\$ millions)
- Table 28. Global Racquetball Eyewear Revenue Market Share by Geographic Region (2019-2024)
- Table 29. Global Racquetball Eyewear Sales by Country/Region (2019-2024) & (Units)
- Table 30. Global Racquetball Eyewear Sales Market Share by Country/Region (2019-2024)
- Table 31. Global Racquetball Eyewear Revenue by Country/Region (2019-2024) & (\$ millions)
- Table 32. Global Racquetball Eyewear Revenue Market Share by Country/Region (2019-2024)
- Table 33. Americas Racquetball Eyewear Sales by Country (2019-2024) & (Units)
- Table 34. Americas Racquetball Eyewear Sales Market Share by Country (2019-2024)
- Table 35. Americas Racquetball Eyewear Revenue by Country (2019-2024) & (\$ Millions)
- Table 36. Americas Racquetball Eyewear Revenue Market Share by Country (2019-2024)
- Table 37. Americas Racquetball Eyewear Sales by Type (2019-2024) & (Units)
- Table 38. Americas Racquetball Eyewear Sales by Application (2019-2024) & (Units)
- Table 39. APAC Racquetball Eyewear Sales by Region (2019-2024) & (Units)
- Table 40. APAC Racquetball Eyewear Sales Market Share by Region (2019-2024)
- Table 41. APAC Racquetball Eyewear Revenue by Region (2019-2024) & (\$ Millions)
- Table 42. APAC Racquetball Eyewear Revenue Market Share by Region (2019-2024)
- Table 43. APAC Racquetball Eyewear Sales by Type (2019-2024) & (Units)
- Table 44. APAC Racquetball Eyewear Sales by Application (2019-2024) & (Units)
- Table 45. Europe Racquetball Eyewear Sales by Country (2019-2024) & (Units)
- Table 46. Europe Racquetball Eyewear Sales Market Share by Country (2019-2024)
- Table 47. Europe Racquetball Eyewear Revenue by Country (2019-2024) & (\$ Millions)
- Table 48. Europe Racquetball Eyewear Revenue Market Share by Country (2019-2024)
- Table 49. Europe Racquetball Eyewear Sales by Type (2019-2024) & (Units)
- Table 50. Europe Racquetball Eyewear Sales by Application (2019-2024) & (Units)
- Table 51. Middle East & Africa Racquetball Eyewear Sales by Country (2019-2024) & (Units)
- Table 52. Middle East & Africa Racquetball Eyewear Sales Market Share by Country (2019-2024)
- Table 53. Middle East & Africa Racquetball Eyewear Revenue by Country (2019-2024) & (\$ Millions)
- Table 54. Middle East & Africa Racquetball Eyewear Revenue Market Share by Country



(2019-2024)

- Table 55. Middle East & Africa Racquetball Eyewear Sales by Type (2019-2024) & (Units)
- Table 56. Middle East & Africa Racquetball Eyewear Sales by Application (2019-2024) & (Units)
- Table 57. Key Market Drivers & Growth Opportunities of Racquetball Eyewear
- Table 58. Key Market Challenges & Risks of Racquetball Eyewear
- Table 59. Key Industry Trends of Racquetball Eyewear
- Table 60. Racquetball Eyewear Raw Material
- Table 61. Key Suppliers of Raw Materials
- Table 62. Racquetball Eyewear Distributors List
- Table 63. Racquetball Eyewear Customer List
- Table 64. Global Racquetball Eyewear Sales Forecast by Region (2025-2030) & (Units)
- Table 65. Global Racquetball Eyewear Revenue Forecast by Region (2025-2030) & (\$ millions)
- Table 66. Americas Racquetball Eyewear Sales Forecast by Country (2025-2030) & (Units)
- Table 67. Americas Racquetball Eyewear Revenue Forecast by Country (2025-2030) & (\$ millions)
- Table 68. APAC Racquetball Eyewear Sales Forecast by Region (2025-2030) & (Units)
- Table 69. APAC Racquetball Eyewear Revenue Forecast by Region (2025-2030) & (\$ millions)
- Table 70. Europe Racquetball Eyewear Sales Forecast by Country (2025-2030) & (Units)
- Table 71. Europe Racquetball Eyewear Revenue Forecast by Country (2025-2030) & (\$ millions)
- Table 72. Middle East & Africa Racquetball Eyewear Sales Forecast by Country (2025-2030) & (Units)
- Table 73. Middle East & Africa Racquetball Eyewear Revenue Forecast by Country (2025-2030) & (\$ millions)
- Table 74. Global Racquetball Eyewear Sales Forecast by Type (2025-2030) & (Units)
- Table 75. Global Racquetball Eyewear Revenue Forecast by Type (2025-2030) & (\$ Millions)
- Table 76. Global Racquetball Eyewear Sales Forecast by Application (2025-2030) & (Units)
- Table 77. Global Racquetball Eyewear Revenue Forecast by Application (2025-2030) & (\$ Millions)
- Table 78. HEAD Basic Information, Racquetball Eyewear Manufacturing Base, Sales Area and Its Competitors



Table 79. HEAD Racquetball Eyewear Product Portfolios and Specifications

Table 80. HEAD Racquetball Eyewear Sales (Units), Revenue (\$ Million), Price

(USD/Unit) and Gross Margin (2019-2024)

Table 81. HEAD Main Business

Table 82. HEAD Latest Developments

Table 83. Python Racquetball Basic Information, Racquetball Eyewear Manufacturing

Base, Sales Area and Its Competitors

Table 84. Python Racquetball Racquetball Eyewear Product Portfolios and

Specifications

Table 85. Python Racquetball Racquetball Eyewear Sales (Units), Revenue (\$ Million),

Price (USD/Unit) and Gross Margin (2019-2024)

Table 86. Python Racquetball Main Business

Table 87. Python Racquetball Latest Developments

Table 88. Unique Sports Basic Information, Racquetball Eyewear Manufacturing Base,

Sales Area and Its Competitors

Table 89. Unique Sports Racquetball Eyewear Product Portfolios and Specifications

Table 90. Unique Sports Racquetball Eyewear Sales (Units), Revenue (\$ Million), Price

(USD/Unit) and Gross Margin (2019-2024)

Table 91. Unique Sports Main Business

Table 92. Unique Sports Latest Developments

Table 93. Element Basic Information, Racquetball Eyewear Manufacturing Base, Sales

Area and Its Competitors

Table 94. Element Racquetball Eyewear Product Portfolios and Specifications

Table 95. Element Racquetball Eyewear Sales (Units), Revenue (\$ Million), Price

(USD/Unit) and Gross Margin (2019-2024)

Table 96. Element Main Business

Table 97. Element Latest Developments

Table 98. Ektelon Basic Information, Racquetball Eyewear Manufacturing Base, Sales

Area and Its Competitors

Table 99. Ektelon Racquetball Eyewear Product Portfolios and Specifications

Table 100. Ektelon Racquetball Eyewear Sales (Units), Revenue (\$ Million), Price

(USD/Unit) and Gross Margin (2019-2024)

Table 101. Ektelon Main Business

Table 102. Ektelon Latest Developments

Table 103. Prokennex Basic Information, Racquetball Eyewear Manufacturing Base,

Sales Area and Its Competitors

Table 104. Prokennex Racquetball Eyewear Product Portfolios and Specifications

Table 105. Prokennex Racquetball Eyewear Sales (Units), Revenue (\$ Million), Price

(USD/Unit) and Gross Margin (2019-2024)



Table 106. Prokennex Main Business

Table 107. Prokennex Latest Developments

Table 108. E-FORCE Basic Information, Racquetball Eyewear Manufacturing Base,

Sales Area and Its Competitors

Table 109. E-FORCE Racquetball Eyewear Product Portfolios and Specifications

Table 110. E-FORCE Racquetball Eyewear Sales (Units), Revenue (\$ Million), Price

(USD/Unit) and Gross Margin (2019-2024)

Table 111. E-FORCE Main Business

Table 112. E-FORCE Latest Developments

Table 113. Black Knight Basic Information, Racquetball Eyewear Manufacturing Base,

Sales Area and Its Competitors

Table 114. Black Knight Racquetball Eyewear Product Portfolios and Specifications

Table 115. Black Knight Racquetball Eyewear Sales (Units), Revenue (\$ Million), Price

(USD/Unit) and Gross Margin (2019-2024)

Table 116. Black Knight Main Business

Table 117. Black Knight Latest Developments

Table 118. Gearbox Sports Basic Information, Racquetball Eyewear Manufacturing

Base, Sales Area and Its Competitors

Table 119. Gearbox Sports Racquetball Eyewear Product Portfolios and Specifications

Table 120. Gearbox Sports Racquetball Eyewear Sales (Units), Revenue (\$ Million),

Price (USD/Unit) and Gross Margin (2019-2024)

Table 121. Gearbox Sports Main Business

Table 122. Gearbox Sports Latest Developments



List Of Figures

LIST OF FIGURES

- Figure 1. Picture of Racquetball Eyewear
- Figure 2. Racquetball Eyewear Report Years Considered
- Figure 3. Research Objectives
- Figure 4. Research Methodology
- Figure 5. Research Process and Data Source
- Figure 6. Global Racquetball Eyewear Sales Growth Rate 2019-2030 (Units)
- Figure 7. Global Racquetball Eyewear Revenue Growth Rate 2019-2030 (\$ Millions)
- Figure 8. Racquetball Eyewear Sales by Region (2019, 2023 & 2030) & (\$ Millions)
- Figure 9. Product Picture of Color
- Figure 10. Product Picture of Transparent
- Figure 11. Global Racquetball Eyewear Sales Market Share by Type in 2023
- Figure 12. Global Racquetball Eyewear Revenue Market Share by Type (2019-2024)
- Figure 13. Racquetball Eyewear Consumed in Woman
- Figure 14. Global Racquetball Eyewear Market: Woman (2019-2024) & (Units)
- Figure 15. Racquetball Eyewear Consumed in Man
- Figure 16. Global Racquetball Eyewear Market: Man (2019-2024) & (Units)
- Figure 17. Global Racquetball Eyewear Sales Market Share by Application (2023)
- Figure 18. Global Racquetball Eyewear Revenue Market Share by Application in 2023
- Figure 19. Racquetball Eyewear Sales Market by Company in 2023 (Units)
- Figure 20. Global Racquetball Eyewear Sales Market Share by Company in 2023
- Figure 21. Racquetball Eyewear Revenue Market by Company in 2023 (\$ Million)
- Figure 22. Global Racquetball Eyewear Revenue Market Share by Company in 2023
- Figure 23. Global Racquetball Eyewear Sales Market Share by Geographic Region (2019-2024)
- Figure 24. Global Racquetball Eyewear Revenue Market Share by Geographic Region in 2023
- Figure 25. Americas Racquetball Eyewear Sales 2019-2024 (Units)
- Figure 26. Americas Racquetball Eyewear Revenue 2019-2024 (\$ Millions)
- Figure 27. APAC Racquetball Eyewear Sales 2019-2024 (Units)
- Figure 28. APAC Racquetball Eyewear Revenue 2019-2024 (\$ Millions)
- Figure 29. Europe Racquetball Eyewear Sales 2019-2024 (Units)
- Figure 30. Europe Racquetball Eyewear Revenue 2019-2024 (\$ Millions)
- Figure 31. Middle East & Africa Racquetball Eyewear Sales 2019-2024 (Units)
- Figure 32. Middle East & Africa Racquetball Eyewear Revenue 2019-2024 (\$ Millions)
- Figure 33. Americas Racquetball Eyewear Sales Market Share by Country in 2023



- Figure 34. Americas Racquetball Eyewear Revenue Market Share by Country in 2023
- Figure 35. Americas Racquetball Eyewear Sales Market Share by Type (2019-2024)
- Figure 36. Americas Racquetball Eyewear Sales Market Share by Application (2019-2024)
- Figure 37. United States Racquetball Eyewear Revenue Growth 2019-2024 (\$ Millions)
- Figure 38. Canada Racquetball Eyewear Revenue Growth 2019-2024 (\$ Millions)
- Figure 39. Mexico Racquetball Eyewear Revenue Growth 2019-2024 (\$ Millions)
- Figure 40. Brazil Racquetball Eyewear Revenue Growth 2019-2024 (\$ Millions)
- Figure 41. APAC Racquetball Eyewear Sales Market Share by Region in 2023
- Figure 42. APAC Racquetball Eyewear Revenue Market Share by Regions in 2023
- Figure 43. APAC Racquetball Eyewear Sales Market Share by Type (2019-2024)
- Figure 44. APAC Racquetball Eyewear Sales Market Share by Application (2019-2024)
- Figure 45. China Racquetball Eyewear Revenue Growth 2019-2024 (\$ Millions)
- Figure 46. Japan Racquetball Eyewear Revenue Growth 2019-2024 (\$ Millions)
- Figure 47. South Korea Racquetball Eyewear Revenue Growth 2019-2024 (\$ Millions)
- Figure 48. Southeast Asia Racquetball Eyewear Revenue Growth 2019-2024 (\$ Millions)
- Figure 49. India Racquetball Eyewear Revenue Growth 2019-2024 (\$ Millions)
- Figure 50. Australia Racquetball Eyewear Revenue Growth 2019-2024 (\$ Millions)
- Figure 51. China Taiwan Racquetball Eyewear Revenue Growth 2019-2024 (\$ Millions)
- Figure 52. Europe Racquetball Evewear Sales Market Share by Country in 2023
- Figure 53. Europe Racquetball Eyewear Revenue Market Share by Country in 2023
- Figure 54. Europe Racquetball Eyewear Sales Market Share by Type (2019-2024)
- Figure 55. Europe Racquetball Eyewear Sales Market Share by Application (2019-2024)
- Figure 56. Germany Racquetball Eyewear Revenue Growth 2019-2024 (\$ Millions)
- Figure 57. France Racquetball Eyewear Revenue Growth 2019-2024 (\$ Millions)
- Figure 58. UK Racquetball Eyewear Revenue Growth 2019-2024 (\$ Millions)
- Figure 59. Italy Racquetball Eyewear Revenue Growth 2019-2024 (\$ Millions)
- Figure 60. Russia Racquetball Eyewear Revenue Growth 2019-2024 (\$ Millions)
- Figure 61. Middle East & Africa Racquetball Eyewear Sales Market Share by Country in 2023
- Figure 62. Middle East & Africa Racquetball Eyewear Revenue Market Share by Country in 2023
- Figure 63. Middle East & Africa Racquetball Eyewear Sales Market Share by Type (2019-2024)
- Figure 64. Middle East & Africa Racquetball Eyewear Sales Market Share by Application (2019-2024)
- Figure 65. Egypt Racquetball Eyewear Revenue Growth 2019-2024 (\$ Millions)



- Figure 66. South Africa Racquetball Eyewear Revenue Growth 2019-2024 (\$ Millions)
- Figure 67. Israel Racquetball Eyewear Revenue Growth 2019-2024 (\$ Millions)
- Figure 68. Turkey Racquetball Eyewear Revenue Growth 2019-2024 (\$ Millions)
- Figure 69. GCC Country Racquetball Eyewear Revenue Growth 2019-2024 (\$ Millions)
- Figure 70. Manufacturing Cost Structure Analysis of Racquetball Eyewear in 2023
- Figure 71. Manufacturing Process Analysis of Racquetball Eyewear
- Figure 72. Industry Chain Structure of Racquetball Eyewear
- Figure 73. Channels of Distribution
- Figure 74. Global Racquetball Eyewear Sales Market Forecast by Region (2025-2030)
- Figure 75. Global Racquetball Eyewear Revenue Market Share Forecast by Region (2025-2030)
- Figure 76. Global Racquetball Eyewear Sales Market Share Forecast by Type (2025-2030)
- Figure 77. Global Racquetball Eyewear Revenue Market Share Forecast by Type (2025-2030)
- Figure 78. Global Racquetball Eyewear Sales Market Share Forecast by Application (2025-2030)
- Figure 79. Global Racquetball Eyewear Revenue Market Share Forecast by Application (2025-2030)



I would like to order

Product name: Global Racquetball Eyewear Market Growth 2024-2030 Product link: https://marketpublishers.com/r/G74AF4BEC8FEN.html

Price: US\$ 3,660.00 (Single User License / Electronic Delivery)

If you want to order Corporate License or Hard Copy, please, contact our Customer

Service:

info@marketpublishers.com

Payment

To pay by Credit Card (Visa, MasterCard, American Express, PayPal), please, click button on product page https://marketpublishers.com/r/G74AF4BEC8FEN.html

To pay by Wire Transfer, please, fill in your contact details in the form below:

First name:	
Last name:	
Email:	
Company:	
Address:	
City:	
Zip code:	
Country:	
Tel:	
Fax:	
Your message:	
	**All fields are required
	Custumer signature

Please, note that by ordering from marketpublishers.com you are agreeing to our Terms & Conditions at https://marketpublishers.com/docs/terms.html

To place an order via fax simply print this form, fill in the information below and fax the completed form to +44 20 7900 3970