

# Global Push Button Pendant Control Station Market Growth 2023-2029

https://marketpublishers.com/r/G737F8D4586FEN.html

Date: March 2023

Pages: 128

Price: US\$ 3,660.00 (Single User License)

ID: G737F8D4586FEN

# **Abstracts**

The report requires updating with new data and is sent in 48 hours after order is placed.

The global Push Button Pendant Control Station market size is projected to grow from US\$ million in 2022 to US\$ million in 2029; it is expected to grow at a CAGR of % from 2023 to 2029.

United States market for Push Button Pendant Control Station is estimated to increase from US\$ million in 2022 to US\$ million by 2029, at a CAGR of % from 2023 through 2029.

China market for Push Button Pendant Control Station is estimated to increase from US\$ million in 2022 to US\$ million by 2029, at a CAGR of % from 2023 through 2029.

Europe market for Push Button Pendant Control Station is estimated to increase from US\$ million in 2022 to US\$ million by 2029, at a CAGR of % from 2023 through 2029.

Global key Push Button Pendant Control Station players cover Schneider Electric, Eaton, Super-Safeway, Rockwell Automation, ACI Hoist & Crane, Siemens, MagneTek, Sievert Electric and Ericson Manufacturing, etc. In terms of revenue, the global two largest companies occupied for a share nearly % in 2022.

Push button pendant control stations are a series of simple switches that control much larger electrical loads through various means. This causes the machine to move to and from the desired point. A pendant control hangs down from the hoist or off of a separate festoon track and allows the operator to control the crane and the load as it moves down the runway. A handheld controller with push buttons is directly wired into the hoist



or a separate festoon track and hangs down to be used by the operator.

LPI (LP Information)' newest research report, the "Push Button Pendant Control Station Industry Forecast" looks at past sales and reviews total world Push Button Pendant Control Station sales in 2022, providing a comprehensive analysis by region and market sector of projected Push Button Pendant Control Station sales for 2023 through 2029. With Push Button Pendant Control Station sales broken down by region, market sector and sub-sector, this report provides a detailed analysis in US\$ millions of the world Push Button Pendant Control Station industry.

This Insight Report provides a comprehensive analysis of the global Push Button Pendant Control Station landscape and highlights key trends related to product segmentation, company formation, revenue, and market share, latest development, and M&A activity. This report also analyzes the strategies of leading global companies with a focus on Push Button Pendant Control Station portfolios and capabilities, market entry strategies, market positions, and geographic footprints, to better understand these firms' unique position in an accelerating global Push Button Pendant Control Station market.

This Insight Report evaluates the key market trends, drivers, and affecting factors shaping the global outlook for Push Button Pendant Control Station and breaks down the forecast by type, by application, geography, and market size to highlight emerging pockets of opportunity. With a transparent methodology based on hundreds of bottom-up qualitative and quantitative market inputs, this study forecast offers a highly nuanced view of the current state and future trajectory in the global Push Button Pendant Control Station.

This report presents a comprehensive overview, market shares, and growth opportunities of Push Button Pendant Control Station market by product type, application, key manufacturers and key regions and countries.

Market Segmentation:

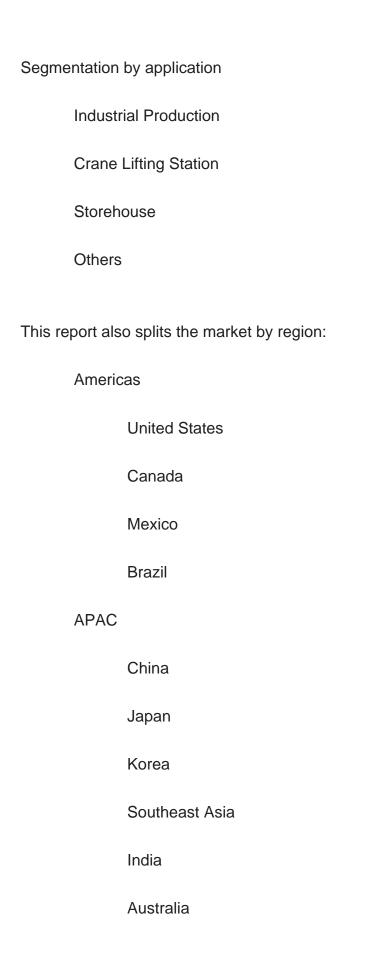
Segmentation by type

Single Speed

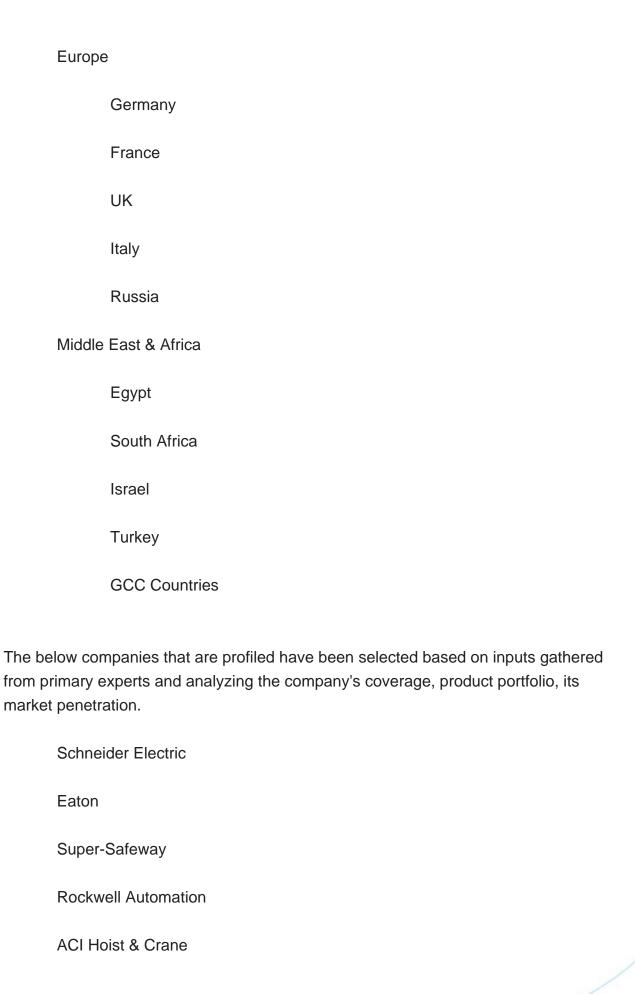
Two Speed

Three-Speed

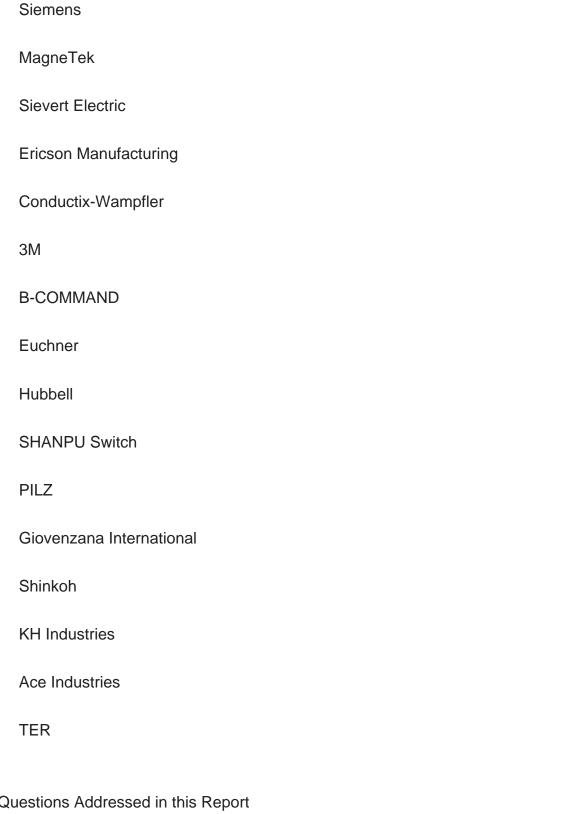












Key Questions Addressed in this Report

What is the 10-year outlook for the global Push Button Pendant Control Station market?

What factors are driving Push Button Pendant Control Station market growth, globally and by region?



Which technologies are poised for the fastest growth by market and region?

How do Push Button Pendant Control Station market opportunities vary by end market size?

How does Push Button Pendant Control Station break out type, application?

What are the influences of COVID-19 and Russia-Ukraine war?



# **Contents**

#### 1 SCOPE OF THE REPORT

- 1.1 Market Introduction
- 1.2 Years Considered
- 1.3 Research Objectives
- 1.4 Market Research Methodology
- 1.5 Research Process and Data Source
- 1.6 Economic Indicators
- 1.7 Currency Considered
- 1.8 Market Estimation Caveats

### **2 EXECUTIVE SUMMARY**

- 2.1 World Market Overview
  - 2.1.1 Global Push Button Pendant Control Station Annual Sales 2018-2029
- 2.1.2 World Current & Future Analysis for Push Button Pendant Control Station by Geographic Region, 2018, 2022 & 2029
- 2.1.3 World Current & Future Analysis for Push Button Pendant Control Station by Country/Region, 2018, 2022 & 2029
- 2.2 Push Button Pendant Control Station Segment by Type
  - 2.2.1 Single Speed
  - 2.2.2 Two Speed
  - 2.2.3 Three-Speed
- 2.3 Push Button Pendant Control Station Sales by Type
- 2.3.1 Global Push Button Pendant Control Station Sales Market Share by Type (2018-2023)
- 2.3.2 Global Push Button Pendant Control Station Revenue and Market Share by Type (2018-2023)
  - 2.3.3 Global Push Button Pendant Control Station Sale Price by Type (2018-2023)
- 2.4 Push Button Pendant Control Station Segment by Application
  - 2.4.1 Industrial Production
  - 2.4.2 Crane Lifting Station
  - 2.4.3 Storehouse
  - 2.4.4 Others
- 2.5 Push Button Pendant Control Station Sales by Application
- 2.5.1 Global Push Button Pendant Control Station Sale Market Share by Application (2018-2023)



- 2.5.2 Global Push Button Pendant Control Station Revenue and Market Share by Application (2018-2023)
- 2.5.3 Global Push Button Pendant Control Station Sale Price by Application (2018-2023)

#### 3 GLOBAL PUSH BUTTON PENDANT CONTROL STATION BY COMPANY

- 3.1 Global Push Button Pendant Control Station Breakdown Data by Company
- 3.1.1 Global Push Button Pendant Control Station Annual Sales by Company (2018-2023)
- 3.1.2 Global Push Button Pendant Control Station Sales Market Share by Company (2018-2023)
- 3.2 Global Push Button Pendant Control Station Annual Revenue by Company (2018-2023)
  - 3.2.1 Global Push Button Pendant Control Station Revenue by Company (2018-2023)
- 3.2.2 Global Push Button Pendant Control Station Revenue Market Share by Company (2018-2023)
- 3.3 Global Push Button Pendant Control Station Sale Price by Company
- 3.4 Key Manufacturers Push Button Pendant Control Station Producing Area Distribution, Sales Area, Product Type
- 3.4.1 Key Manufacturers Push Button Pendant Control Station Product Location Distribution
- 3.4.2 Players Push Button Pendant Control Station Products Offered
- 3.5 Market Concentration Rate Analysis
  - 3.5.1 Competition Landscape Analysis
  - 3.5.2 Concentration Ratio (CR3, CR5 and CR10) & (2018-2023)
- 3.6 New Products and Potential Entrants
- 3.7 Mergers & Acquisitions, Expansion

# 4 WORLD HISTORIC REVIEW FOR PUSH BUTTON PENDANT CONTROL STATION BY GEOGRAPHIC REGION

- 4.1 World Historic Push Button Pendant Control Station Market Size by Geographic Region (2018-2023)
- 4.1.1 Global Push Button Pendant Control Station Annual Sales by Geographic Region (2018-2023)
- 4.1.2 Global Push Button Pendant Control Station Annual Revenue by Geographic Region (2018-2023)
- 4.2 World Historic Push Button Pendant Control Station Market Size by Country/Region



# (2018-2023)

- 4.2.1 Global Push Button Pendant Control Station Annual Sales by Country/Region (2018-2023)
- 4.2.2 Global Push Button Pendant Control Station Annual Revenue by Country/Region (2018-2023)
- 4.3 Americas Push Button Pendant Control Station Sales Growth
- 4.4 APAC Push Button Pendant Control Station Sales Growth
- 4.5 Europe Push Button Pendant Control Station Sales Growth
- 4.6 Middle East & Africa Push Button Pendant Control Station Sales Growth

### **5 AMERICAS**

- 5.1 Americas Push Button Pendant Control Station Sales by Country
- 5.1.1 Americas Push Button Pendant Control Station Sales by Country (2018-2023)
- 5.1.2 Americas Push Button Pendant Control Station Revenue by Country (2018-2023)
- 5.2 Americas Push Button Pendant Control Station Sales by Type
- 5.3 Americas Push Button Pendant Control Station Sales by Application
- 5.4 United States
- 5.5 Canada
- 5.6 Mexico
- 5.7 Brazil

#### 6 APAC

- 6.1 APAC Push Button Pendant Control Station Sales by Region
  - 6.1.1 APAC Push Button Pendant Control Station Sales by Region (2018-2023)
  - 6.1.2 APAC Push Button Pendant Control Station Revenue by Region (2018-2023)
- 6.2 APAC Push Button Pendant Control Station Sales by Type
- 6.3 APAC Push Button Pendant Control Station Sales by Application
- 6.4 China
- 6.5 Japan
- 6.6 South Korea
- 6.7 Southeast Asia
- 6.8 India
- 6.9 Australia
- 6.10 China Taiwan

#### **7 EUROPE**



- 7.1 Europe Push Button Pendant Control Station by Country
- 7.1.1 Europe Push Button Pendant Control Station Sales by Country (2018-2023)
- 7.1.2 Europe Push Button Pendant Control Station Revenue by Country (2018-2023)
- 7.2 Europe Push Button Pendant Control Station Sales by Type
- 7.3 Europe Push Button Pendant Control Station Sales by Application
- 7.4 Germany
- 7.5 France
- 7.6 UK
- 7.7 Italy
- 7.8 Russia

#### **8 MIDDLE EAST & AFRICA**

- 8.1 Middle East & Africa Push Button Pendant Control Station by Country
- 8.1.1 Middle East & Africa Push Button Pendant Control Station Sales by Country (2018-2023)
- 8.1.2 Middle East & Africa Push Button Pendant Control Station Revenue by Country (2018-2023)
- 8.2 Middle East & Africa Push Button Pendant Control Station Sales by Type
- 8.3 Middle East & Africa Push Button Pendant Control Station Sales by Application
- 8.4 Egypt
- 8.5 South Africa
- 8.6 Israel
- 8.7 Turkey
- 8.8 GCC Countries

# 9 MARKET DRIVERS, CHALLENGES AND TRENDS

- 9.1 Market Drivers & Growth Opportunities
- 9.2 Market Challenges & Risks
- 9.3 Industry Trends

#### 10 MANUFACTURING COST STRUCTURE ANALYSIS

- 10.1 Raw Material and Suppliers
- 10.2 Manufacturing Cost Structure Analysis of Push Button Pendant Control Station
- 10.3 Manufacturing Process Analysis of Push Button Pendant Control Station
- 10.4 Industry Chain Structure of Push Button Pendant Control Station



# 11 MARKETING, DISTRIBUTORS AND CUSTOMER

- 11.1 Sales Channel
  - 11.1.1 Direct Channels
  - 11.1.2 Indirect Channels
- 11.2 Push Button Pendant Control Station Distributors
- 11.3 Push Button Pendant Control Station Customer

# 12 WORLD FORECAST REVIEW FOR PUSH BUTTON PENDANT CONTROL STATION BY GEOGRAPHIC REGION

- 12.1 Global Push Button Pendant Control Station Market Size Forecast by Region
- 12.1.1 Global Push Button Pendant Control Station Forecast by Region (2024-2029)
- 12.1.2 Global Push Button Pendant Control Station Annual Revenue Forecast by Region (2024-2029)
- 12.2 Americas Forecast by Country
- 12.3 APAC Forecast by Region
- 12.4 Europe Forecast by Country
- 12.5 Middle East & Africa Forecast by Country
- 12.6 Global Push Button Pendant Control Station Forecast by Type
- 12.7 Global Push Button Pendant Control Station Forecast by Application

#### 13 KEY PLAYERS ANALYSIS

- 13.1 Schneider Electric
  - 13.1.1 Schneider Electric Company Information
- 13.1.2 Schneider Electric Push Button Pendant Control Station Product Portfolios and Specifications
- 13.1.3 Schneider Electric Push Button Pendant Control Station Sales, Revenue, Price and Gross Margin (2018-2023)
  - 13.1.4 Schneider Electric Main Business Overview
  - 13.1.5 Schneider Electric Latest Developments
- 13.2 Eaton
  - 13.2.1 Eaton Company Information
- 13.2.2 Eaton Push Button Pendant Control Station Product Portfolios and Specifications
- 13.2.3 Eaton Push Button Pendant Control Station Sales, Revenue, Price and Gross Margin (2018-2023)
  - 13.2.4 Eaton Main Business Overview



- 13.2.5 Eaton Latest Developments
- 13.3 Super-Safeway
- 13.3.1 Super-Safeway Company Information
- 13.3.2 Super-Safeway Push Button Pendant Control Station Product Portfolios and Specifications
- 13.3.3 Super-Safeway Push Button Pendant Control Station Sales, Revenue, Price and Gross Margin (2018-2023)
  - 13.3.4 Super-Safeway Main Business Overview
  - 13.3.5 Super-Safeway Latest Developments
- 13.4 Rockwell Automation
  - 13.4.1 Rockwell Automation Company Information
- 13.4.2 Rockwell Automation Push Button Pendant Control Station Product Portfolios and Specifications
- 13.4.3 Rockwell Automation Push Button Pendant Control Station Sales, Revenue, Price and Gross Margin (2018-2023)
  - 13.4.4 Rockwell Automation Main Business Overview
  - 13.4.5 Rockwell Automation Latest Developments
- 13.5 ACI Hoist & Crane
  - 13.5.1 ACI Hoist & Crane Company Information
- 13.5.2 ACI Hoist & Crane Push Button Pendant Control Station Product Portfolios and Specifications
- 13.5.3 ACI Hoist & Crane Push Button Pendant Control Station Sales, Revenue, Price and Gross Margin (2018-2023)
  - 13.5.4 ACI Hoist & Crane Main Business Overview
  - 13.5.5 ACI Hoist & Crane Latest Developments
- 13.6 Siemens
  - 13.6.1 Siemens Company Information
- 13.6.2 Siemens Push Button Pendant Control Station Product Portfolios and Specifications
- 13.6.3 Siemens Push Button Pendant Control Station Sales, Revenue, Price and Gross Margin (2018-2023)
  - 13.6.4 Siemens Main Business Overview
  - 13.6.5 Siemens Latest Developments
- 13.7 MagneTek
  - 13.7.1 MagneTek Company Information
- 13.7.2 MagneTek Push Button Pendant Control Station Product Portfolios and Specifications
- 13.7.3 MagneTek Push Button Pendant Control Station Sales, Revenue, Price and Gross Margin (2018-2023)



- 13.7.4 MagneTek Main Business Overview
- 13.7.5 MagneTek Latest Developments
- 13.8 Sievert Electric
  - 13.8.1 Sievert Electric Company Information
- 13.8.2 Sievert Electric Push Button Pendant Control Station Product Portfolios and Specifications
- 13.8.3 Sievert Electric Push Button Pendant Control Station Sales, Revenue, Price and Gross Margin (2018-2023)
  - 13.8.4 Sievert Electric Main Business Overview
  - 13.8.5 Sievert Electric Latest Developments
- 13.9 Ericson Manufacturing
  - 13.9.1 Ericson Manufacturing Company Information
- 13.9.2 Ericson Manufacturing Push Button Pendant Control Station Product Portfolios and Specifications
- 13.9.3 Ericson Manufacturing Push Button Pendant Control Station Sales, Revenue, Price and Gross Margin (2018-2023)
  - 13.9.4 Ericson Manufacturing Main Business Overview
  - 13.9.5 Ericson Manufacturing Latest Developments
- 13.10 Conductix-Wampfler
  - 13.10.1 Conductix-Wampfler Company Information
- 13.10.2 Conductix-Wampfler Push Button Pendant Control Station Product Portfolios and Specifications
- 13.10.3 Conductix-Wampfler Push Button Pendant Control Station Sales, Revenue, Price and Gross Margin (2018-2023)
  - 13.10.4 Conductix-Wampfler Main Business Overview
  - 13.10.5 Conductix-Wampfler Latest Developments
- 13.11 3M
  - 13.11.1 3M Company Information
  - 13.11.2 3M Push Button Pendant Control Station Product Portfolios and Specifications
- 13.11.3 3M Push Button Pendant Control Station Sales, Revenue, Price and Gross Margin (2018-2023)
  - 13.11.4 3M Main Business Overview
  - 13.11.5 3M Latest Developments
- **13.12 B-COMMAND** 
  - 13.12.1 B-COMMAND Company Information
- 13.12.2 B-COMMAND Push Button Pendant Control Station Product Portfolios and Specifications
- 13.12.3 B-COMMAND Push Button Pendant Control Station Sales, Revenue, Price and Gross Margin (2018-2023)



- 13.12.4 B-COMMAND Main Business Overview
- 13.12.5 B-COMMAND Latest Developments
- 13.13 Euchner
- 13.13.1 Euchner Company Information
- 13.13.2 Euchner Push Button Pendant Control Station Product Portfolios and Specifications
- 13.13.3 Euchner Push Button Pendant Control Station Sales, Revenue, Price and Gross Margin (2018-2023)
  - 13.13.4 Euchner Main Business Overview
  - 13.13.5 Euchner Latest Developments
- 13.14 Hubbell
  - 13.14.1 Hubbell Company Information
- 13.14.2 Hubbell Push Button Pendant Control Station Product Portfolios and Specifications
- 13.14.3 Hubbell Push Button Pendant Control Station Sales, Revenue, Price and Gross Margin (2018-2023)
  - 13.14.4 Hubbell Main Business Overview
  - 13.14.5 Hubbell Latest Developments
- 13.15 SHANPU Switch
  - 13.15.1 SHANPU Switch Company Information
- 13.15.2 SHANPU Switch Push Button Pendant Control Station Product Portfolios and Specifications
- 13.15.3 SHANPU Switch Push Button Pendant Control Station Sales, Revenue, Price and Gross Margin (2018-2023)
  - 13.15.4 SHANPU Switch Main Business Overview
  - 13.15.5 SHANPU Switch Latest Developments
- 13.16 PILZ
  - 13.16.1 PILZ Company Information
- 13.16.2 PILZ Push Button Pendant Control Station Product Portfolios and Specifications
- 13.16.3 PILZ Push Button Pendant Control Station Sales, Revenue, Price and Gross Margin (2018-2023)
  - 13.16.4 PILZ Main Business Overview
  - 13.16.5 PILZ Latest Developments
- 13.17 Giovenzana International
  - 13.17.1 Giovenzana International Company Information
- 13.17.2 Giovenzana International Push Button Pendant Control Station Product Portfolios and Specifications
  - 13.17.3 Giovenzana International Push Button Pendant Control Station Sales,



Revenue, Price and Gross Margin (2018-2023)

13.17.4 Giovenzana International Main Business Overview

13.17.5 Giovenzana International Latest Developments

13.18 Shinkoh

13.18.1 Shinkoh Company Information

13.18.2 Shinkoh Push Button Pendant Control Station Product Portfolios and Specifications

13.18.3 Shinkoh Push Button Pendant Control Station Sales, Revenue, Price and Gross Margin (2018-2023)

13.18.4 Shinkoh Main Business Overview

13.18.5 Shinkoh Latest Developments

13.19 KH Industries

13.19.1 KH Industries Company Information

13.19.2 KH Industries Push Button Pendant Control Station Product Portfolios and Specifications

13.19.3 KH Industries Push Button Pendant Control Station Sales, Revenue, Price and Gross Margin (2018-2023)

13.19.4 KH Industries Main Business Overview

13.19.5 KH Industries Latest Developments

13.20 Ace Industries

13.20.1 Ace Industries Company Information

13.20.2 Ace Industries Push Button Pendant Control Station Product Portfolios and Specifications

13.20.3 Ace Industries Push Button Pendant Control Station Sales, Revenue, Price and Gross Margin (2018-2023)

13.20.4 Ace Industries Main Business Overview

13.20.5 Ace Industries Latest Developments

13.21 TER

13.21.1 TER Company Information

13.21.2 TER Push Button Pendant Control Station Product Portfolios and Specifications

13.21.3 TER Push Button Pendant Control Station Sales, Revenue, Price and Gross Margin (2018-2023)

13.21.4 TER Main Business Overview

13.21.5 TER Latest Developments

#### 14 RESEARCH FINDINGS AND CONCLUSION



# **List Of Tables**

#### LIST OF TABLES

Table 1. Push Button Pendant Control Station Annual Sales CAGR by Geographic Region (2018, 2022 & 2029) & (\$ millions)

Table 2. Push Button Pendant Control Station Annual Sales CAGR by Country/Region (2018, 2022 & 2029) & (\$ millions)

Table 3. Major Players of Single Speed

Table 4. Major Players of Two Speed

Table 5. Major Players of Three-Speed

Table 6. Global Push Button Pendant Control Station Sales by Type (2018-2023) & (K Units)

Table 7. Global Push Button Pendant Control Station Sales Market Share by Type (2018-2023)

Table 8. Global Push Button Pendant Control Station Revenue by Type (2018-2023) & (\$ million)

Table 9. Global Push Button Pendant Control Station Revenue Market Share by Type (2018-2023)

Table 10. Global Push Button Pendant Control Station Sale Price by Type (2018-2023) & (US\$/Unit)

Table 11. Global Push Button Pendant Control Station Sales by Application (2018-2023) & (K Units)

Table 12. Global Push Button Pendant Control Station Sales Market Share by Application (2018-2023)

Table 13. Global Push Button Pendant Control Station Revenue by Application (2018-2023)

Table 14. Global Push Button Pendant Control Station Revenue Market Share by Application (2018-2023)

Table 15. Global Push Button Pendant Control Station Sale Price by Application (2018-2023) & (US\$/Unit)

Table 16. Global Push Button Pendant Control Station Sales by Company (2018-2023) & (K Units)

Table 17. Global Push Button Pendant Control Station Sales Market Share by Company (2018-2023)

Table 18. Global Push Button Pendant Control Station Revenue by Company (2018-2023) (\$ Millions)

Table 19. Global Push Button Pendant Control Station Revenue Market Share by Company (2018-2023)



Table 20. Global Push Button Pendant Control Station Sale Price by Company (2018-2023) & (US\$/Unit)

Table 21. Key Manufacturers Push Button Pendant Control Station Producing Area Distribution and Sales Area

Table 22. Players Push Button Pendant Control Station Products Offered

Table 23. Push Button Pendant Control Station Concentration Ratio (CR3, CR5 and CR10) & (2018-2023)

Table 24. New Products and Potential Entrants

Table 25. Mergers & Acquisitions, Expansion

Table 26. Global Push Button Pendant Control Station Sales by Geographic Region (2018-2023) & (K Units)

Table 27. Global Push Button Pendant Control Station Sales Market Share Geographic Region (2018-2023)

Table 28. Global Push Button Pendant Control Station Revenue by Geographic Region (2018-2023) & (\$ millions)

Table 29. Global Push Button Pendant Control Station Revenue Market Share by Geographic Region (2018-2023)

Table 30. Global Push Button Pendant Control Station Sales by Country/Region (2018-2023) & (K Units)

Table 31. Global Push Button Pendant Control Station Sales Market Share by Country/Region (2018-2023)

Table 32. Global Push Button Pendant Control Station Revenue by Country/Region (2018-2023) & (\$ millions)

Table 33. Global Push Button Pendant Control Station Revenue Market Share by Country/Region (2018-2023)

Table 34. Americas Push Button Pendant Control Station Sales by Country (2018-2023) & (K Units)

Table 35. Americas Push Button Pendant Control Station Sales Market Share by Country (2018-2023)

Table 36. Americas Push Button Pendant Control Station Revenue by Country (2018-2023) & (\$ Millions)

Table 37. Americas Push Button Pendant Control Station Revenue Market Share by Country (2018-2023)

Table 38. Americas Push Button Pendant Control Station Sales by Type (2018-2023) & (K Units)

Table 39. Americas Push Button Pendant Control Station Sales by Application (2018-2023) & (K Units)

Table 40. APAC Push Button Pendant Control Station Sales by Region (2018-2023) & (K Units)



Table 41. APAC Push Button Pendant Control Station Sales Market Share by Region (2018-2023)

Table 42. APAC Push Button Pendant Control Station Revenue by Region (2018-2023) & (\$ Millions)

Table 43. APAC Push Button Pendant Control Station Revenue Market Share by Region (2018-2023)

Table 44. APAC Push Button Pendant Control Station Sales by Type (2018-2023) & (K Units)

Table 45. APAC Push Button Pendant Control Station Sales by Application (2018-2023) & (K Units)

Table 46. Europe Push Button Pendant Control Station Sales by Country (2018-2023) & (K Units)

Table 47. Europe Push Button Pendant Control Station Sales Market Share by Country (2018-2023)

Table 48. Europe Push Button Pendant Control Station Revenue by Country (2018-2023) & (\$ Millions)

Table 49. Europe Push Button Pendant Control Station Revenue Market Share by Country (2018-2023)

Table 50. Europe Push Button Pendant Control Station Sales by Type (2018-2023) & (K Units)

Table 51. Europe Push Button Pendant Control Station Sales by Application (2018-2023) & (K Units)

Table 52. Middle East & Africa Push Button Pendant Control Station Sales by Country (2018-2023) & (K Units)

Table 53. Middle East & Africa Push Button Pendant Control Station Sales Market Share by Country (2018-2023)

Table 54. Middle East & Africa Push Button Pendant Control Station Revenue by Country (2018-2023) & (\$ Millions)

Table 55. Middle East & Africa Push Button Pendant Control Station Revenue Market Share by Country (2018-2023)

Table 56. Middle East & Africa Push Button Pendant Control Station Sales by Type (2018-2023) & (K Units)

Table 57. Middle East & Africa Push Button Pendant Control Station Sales by Application (2018-2023) & (K Units)

Table 58. Key Market Drivers & Growth Opportunities of Push Button Pendant Control Station

Table 59. Key Market Challenges & Risks of Push Button Pendant Control Station

Table 60. Key Industry Trends of Push Button Pendant Control Station

Table 61. Push Button Pendant Control Station Raw Material



- Table 62. Key Suppliers of Raw Materials
- Table 63. Push Button Pendant Control Station Distributors List
- Table 64. Push Button Pendant Control Station Customer List
- Table 65. Global Push Button Pendant Control Station Sales Forecast by Region (2024-2029) & (K Units)
- Table 66. Global Push Button Pendant Control Station Revenue Forecast by Region (2024-2029) & (\$ millions)
- Table 67. Americas Push Button Pendant Control Station Sales Forecast by Country (2024-2029) & (K Units)
- Table 68. Americas Push Button Pendant Control Station Revenue Forecast by Country (2024-2029) & (\$ millions)
- Table 69. APAC Push Button Pendant Control Station Sales Forecast by Region (2024-2029) & (K Units)
- Table 70. APAC Push Button Pendant Control Station Revenue Forecast by Region (2024-2029) & (\$ millions)
- Table 71. Europe Push Button Pendant Control Station Sales Forecast by Country (2024-2029) & (K Units)
- Table 72. Europe Push Button Pendant Control Station Revenue Forecast by Country (2024-2029) & (\$ millions)
- Table 73. Middle East & Africa Push Button Pendant Control Station Sales Forecast by Country (2024-2029) & (K Units)
- Table 74. Middle East & Africa Push Button Pendant Control Station Revenue Forecast by Country (2024-2029) & (\$ millions)
- Table 75. Global Push Button Pendant Control Station Sales Forecast by Type (2024-2029) & (K Units)
- Table 76. Global Push Button Pendant Control Station Revenue Forecast by Type (2024-2029) & (\$ Millions)
- Table 77. Global Push Button Pendant Control Station Sales Forecast by Application (2024-2029) & (K Units)
- Table 78. Global Push Button Pendant Control Station Revenue Forecast by Application (2024-2029) & (\$ Millions)
- Table 79. Schneider Electric Basic Information, Push Button Pendant Control Station Manufacturing Base, Sales Area and Its Competitors
- Table 80. Schneider Electric Push Button Pendant Control Station Product Portfolios and Specifications
- Table 81. Schneider Electric Push Button Pendant Control Station Sales (K Units),
- Revenue (\$ Million), Price (US\$/Unit) and Gross Margin (2018-2023)
- Table 82. Schneider Electric Main Business
- Table 83. Schneider Electric Latest Developments



Table 84. Eaton Basic Information, Push Button Pendant Control Station Manufacturing Base, Sales Area and Its Competitors

Table 85. Eaton Push Button Pendant Control Station Product Portfolios and Specifications

Table 86. Eaton Push Button Pendant Control Station Sales (K Units), Revenue (\$ Million), Price (US\$/Unit) and Gross Margin (2018-2023)

Table 87. Eaton Main Business

Table 88. Eaton Latest Developments

Table 89. Super-Safeway Basic Information, Push Button Pendant Control Station Manufacturing Base, Sales Area and Its Competitors

Table 90. Super-Safeway Push Button Pendant Control Station Product Portfolios and Specifications

Table 91. Super-Safeway Push Button Pendant Control Station Sales (K Units),

Revenue (\$ Million), Price (US\$/Unit) and Gross Margin (2018-2023)

Table 92. Super-Safeway Main Business

Table 93. Super-Safeway Latest Developments

Table 94. Rockwell Automation Basic Information, Push Button Pendant Control Station Manufacturing Base, Sales Area and Its Competitors

Table 95. Rockwell Automation Push Button Pendant Control Station Product Portfolios and Specifications

Table 96. Rockwell Automation Push Button Pendant Control Station Sales (K Units),

Revenue (\$ Million), Price (US\$/Unit) and Gross Margin (2018-2023)

Table 97. Rockwell Automation Main Business

Table 98. Rockwell Automation Latest Developments

Table 99. ACI Hoist & Crane Basic Information, Push Button Pendant Control Station Manufacturing Base, Sales Area and Its Competitors

Table 100. ACI Hoist & Crane Push Button Pendant Control Station Product Portfolios and Specifications

Table 101. ACI Hoist & Crane Push Button Pendant Control Station Sales (K Units),

Revenue (\$ Million), Price (US\$/Unit) and Gross Margin (2018-2023)

Table 102. ACI Hoist & Crane Main Business

Table 103. ACI Hoist & Crane Latest Developments

Table 104. Siemens Basic Information, Push Button Pendant Control Station

Manufacturing Base, Sales Area and Its Competitors

Table 105. Siemens Push Button Pendant Control Station Product Portfolios and Specifications

Table 106. Siemens Push Button Pendant Control Station Sales (K Units), Revenue (\$ Million), Price (US\$/Unit) and Gross Margin (2018-2023)

Table 107. Siemens Main Business



Table 108. Siemens Latest Developments

Table 109. MagneTek Basic Information, Push Button Pendant Control Station

Manufacturing Base, Sales Area and Its Competitors

Table 110. MagneTek Push Button Pendant Control Station Product Portfolios and **Specifications** 

Table 111. MagneTek Push Button Pendant Control Station Sales (K Units), Revenue

(\$ Million), Price (US\$/Unit) and Gross Margin (2018-2023)

Table 112. MagneTek Main Business

Table 113. MagneTek Latest Developments

Table 114. Sievert Electric Basic Information, Push Button Pendant Control Station

Manufacturing Base, Sales Area and Its Competitors

Table 115. Sievert Electric Push Button Pendant Control Station Product Portfolios and **Specifications** 

Table 116. Sievert Electric Push Button Pendant Control Station Sales (K Units),

Revenue (\$ Million), Price (US\$/Unit) and Gross Margin (2018-2023)

Table 117. Sievert Electric Main Business

Table 118. Sievert Electric Latest Developments

Table 119. Ericson Manufacturing Basic Information, Push Button Pendant Control

Station Manufacturing Base, Sales Area and Its Competitors

Table 120. Ericson Manufacturing Push Button Pendant Control Station Product

Portfolios and Specifications

Table 121. Ericson Manufacturing Push Button Pendant Control Station Sales (K Units),

Revenue (\$ Million), Price (US\$/Unit) and Gross Margin (2018-2023)

Table 122. Ericson Manufacturing Main Business

Table 123. Ericson Manufacturing Latest Developments

Table 124. Conductix-Wampfler Basic Information, Push Button Pendant Control Station

Manufacturing Base, Sales Area and Its Competitors

Table 125. Conductix-Wampfler Push Button Pendant Control Station Product Portfolios and Specifications

Table 126. Conductix-Wampfler Push Button Pendant Control Station Sales (K Units),

Revenue (\$ Million), Price (US\$/Unit) and Gross Margin (2018-2023)

Table 127. Conductix-Wampfler Main Business

Table 128. Conductix-Wampfler Latest Developments

Table 129. 3M Basic Information, Push Button Pendant Control Station Manufacturing

Base, Sales Area and Its Competitors

Table 130. 3M Push Button Pendant Control Station Product Portfolios and

**Specifications** 

Table 131. 3M Push Button Pendant Control Station Sales (K Units), Revenue (\$

Million), Price (US\$/Unit) and Gross Margin (2018-2023)



Table 132. 3M Main Business

Table 133. 3M Latest Developments

Table 134. B-COMMAND Basic Information, Push Button Pendant Control Station

Manufacturing Base, Sales Area and Its Competitors

Table 135. B-COMMAND Push Button Pendant Control Station Product Portfolios and Specifications

Table 136. B-COMMAND Push Button Pendant Control Station Sales (K Units),

Revenue (\$ Million), Price (US\$/Unit) and Gross Margin (2018-2023)

Table 137. B-COMMAND Main Business

Table 138. B-COMMAND Latest Developments

Table 139. Euchner Basic Information, Push Button Pendant Control Station

Manufacturing Base, Sales Area and Its Competitors

Table 140. Euchner Push Button Pendant Control Station Product Portfolios and Specifications

Table 141. Euchner Push Button Pendant Control Station Sales (K Units), Revenue (\$ Million), Price (US\$/Unit) and Gross Margin (2018-2023)

Table 142. Euchner Main Business

Table 143. Euchner Latest Developments

Table 144. Hubbell Basic Information, Push Button Pendant Control Station

Manufacturing Base, Sales Area and Its Competitors

Table 145. Hubbell Push Button Pendant Control Station Product Portfolios and Specifications

Table 146. Hubbell Push Button Pendant Control Station Sales (K Units), Revenue (\$ Million), Price (US\$/Unit) and Gross Margin (2018-2023)

Table 147. Hubbell Main Business

Table 148. Hubbell Latest Developments

Table 149. SHANPU Switch Basic Information, Push Button Pendant Control Station Manufacturing Base, Sales Area and Its Competitors

Table 150. SHANPU Switch Push Button Pendant Control Station Product Portfolios and Specifications

Table 151. SHANPU Switch Push Button Pendant Control Station Sales (K Units),

Revenue (\$ Million), Price (US\$/Unit) and Gross Margin (2018-2023)

Table 152. SHANPU Switch Main Business

Table 153. SHANPU Switch Latest Developments

Table 154. PILZ Basic Information, Push Button Pendant Control Station Manufacturing

Base, Sales Area and Its Competitors

Table 155. PILZ Push Button Pendant Control Station Product Portfolios and Specifications

Table 156. PILZ Push Button Pendant Control Station Sales (K Units), Revenue (\$



Million), Price (US\$/Unit) and Gross Margin (2018-2023)

Table 157. PILZ Main Business

Table 158. PILZ Latest Developments

Table 159. Giovenzana International Basic Information, Push Button Pendant Control

Station Manufacturing Base, Sales Area and Its Competitors

Table 160. Giovenzana International Push Button Pendant Control Station Product Portfolios and Specifications

Table 161. Giovenzana International Push Button Pendant Control Station Sales (K

Units), Revenue (\$ Million), Price (US\$/Unit) and Gross Margin (2018-2023)

Table 162. Giovenzana International Main Business

Table 163. Giovenzana International Latest Developments

Table 164. Shinkoh Basic Information, Push Button Pendant Control Station

Manufacturing Base, Sales Area and Its Competitors

Table 165. Shinkoh Push Button Pendant Control Station Product Portfolios and Specifications

Table 166. Shinkoh Push Button Pendant Control Station Sales (K Units), Revenue (\$ Million), Price (US\$/Unit) and Gross Margin (2018-2023)

Table 167. Shinkoh Main Business

Table 168. Shinkoh Latest Developments

Table 169. KH Industries Basic Information, Push Button Pendant Control Station

Manufacturing Base, Sales Area and Its Competitors

Table 170. KH Industries Push Button Pendant Control Station Product Portfolios and Specifications

Table 171. KH Industries Push Button Pendant Control Station Sales (K Units),

Revenue (\$ Million), Price (US\$/Unit) and Gross Margin (2018-2023)

Table 172. KH Industries Main Business

Table 173. KH Industries Latest Developments

Table 174. Ace Industries Basic Information, Push Button Pendant Control Station

Manufacturing Base, Sales Area and Its Competitors

Table 175. Ace Industries Push Button Pendant Control Station Product Portfolios and Specifications

Table 176. Ace Industries Push Button Pendant Control Station Sales (K Units),

Revenue (\$ Million), Price (US\$/Unit) and Gross Margin (2018-2023)

Table 177. Ace Industries Main Business

Table 178. Ace Industries Latest Developments

Table 179. TER Basic Information, Push Button Pendant Control Station Manufacturing

Base, Sales Area and Its Competitors

Table 180. TER Push Button Pendant Control Station Product Portfolios and Specifications



Table 181. TER Push Button Pendant Control Station Sales (K Units), Revenue (\$ Million), Price (US\$/Unit) and Gross Margin (2018-2023)

Table 182. TER Main Business

Table 183. TER Latest Developments



# **List Of Figures**

#### LIST OF FIGURES

- Figure 1. Picture of Push Button Pendant Control Station
- Figure 2. Push Button Pendant Control Station Report Years Considered
- Figure 3. Research Objectives
- Figure 4. Research Methodology
- Figure 5. Research Process and Data Source
- Figure 6. Global Push Button Pendant Control Station Sales Growth Rate 2018-2029 (K Units)
- Figure 7. Global Push Button Pendant Control Station Revenue Growth Rate 2018-2029 (\$ Millions)
- Figure 8. Push Button Pendant Control Station Sales by Region (2018, 2022 & 2029) & (\$ Millions)
- Figure 9. Product Picture of Single Speed
- Figure 10. Product Picture of Two Speed
- Figure 11. Product Picture of Three-Speed
- Figure 12. Global Push Button Pendant Control Station Sales Market Share by Type in 2022
- Figure 13. Global Push Button Pendant Control Station Revenue Market Share by Type (2018-2023)
- Figure 14. Push Button Pendant Control Station Consumed in Industrial Production
- Figure 15. Global Push Button Pendant Control Station Market: Industrial Production (2018-2023) & (K Units)
- Figure 16. Push Button Pendant Control Station Consumed in Crane Lifting Station
- Figure 17. Global Push Button Pendant Control Station Market: Crane Lifting Station (2018-2023) & (K Units)
- Figure 18. Push Button Pendant Control Station Consumed in Storehouse
- Figure 19. Global Push Button Pendant Control Station Market: Storehouse (2018-2023) & (K Units)
- Figure 20. Push Button Pendant Control Station Consumed in Others
- Figure 21. Global Push Button Pendant Control Station Market: Others (2018-2023) & (K Units)
- Figure 22. Global Push Button Pendant Control Station Sales Market Share by Application (2022)
- Figure 23. Global Push Button Pendant Control Station Revenue Market Share by Application in 2022
- Figure 24. Push Button Pendant Control Station Sales Market by Company in 2022 (K



# Units)

- Figure 25. Global Push Button Pendant Control Station Sales Market Share by Company in 2022
- Figure 26. Push Button Pendant Control Station Revenue Market by Company in 2022 (\$ Million)
- Figure 27. Global Push Button Pendant Control Station Revenue Market Share by Company in 2022
- Figure 28. Global Push Button Pendant Control Station Sales Market Share by Geographic Region (2018-2023)
- Figure 29. Global Push Button Pendant Control Station Revenue Market Share by Geographic Region in 2022
- Figure 30. Americas Push Button Pendant Control Station Sales 2018-2023 (K Units)
- Figure 31. Americas Push Button Pendant Control Station Revenue 2018-2023 (\$ Millions)
- Figure 32. APAC Push Button Pendant Control Station Sales 2018-2023 (K Units)
- Figure 33. APAC Push Button Pendant Control Station Revenue 2018-2023 (\$ Millions)
- Figure 34. Europe Push Button Pendant Control Station Sales 2018-2023 (K Units)
- Figure 35. Europe Push Button Pendant Control Station Revenue 2018-2023 (\$ Millions)
- Figure 36. Middle East & Africa Push Button Pendant Control Station Sales 2018-2023 (K Units)
- Figure 37. Middle East & Africa Push Button Pendant Control Station Revenue 2018-2023 (\$ Millions)
- Figure 38. Americas Push Button Pendant Control Station Sales Market Share by Country in 2022
- Figure 39. Americas Push Button Pendant Control Station Revenue Market Share by Country in 2022
- Figure 40. Americas Push Button Pendant Control Station Sales Market Share by Type (2018-2023)
- Figure 41. Americas Push Button Pendant Control Station Sales Market Share by Application (2018-2023)
- Figure 42. United States Push Button Pendant Control Station Revenue Growth 2018-2023 (\$ Millions)
- Figure 43. Canada Push Button Pendant Control Station Revenue Growth 2018-2023 (\$ Millions)
- Figure 44. Mexico Push Button Pendant Control Station Revenue Growth 2018-2023 (\$ Millions)
- Figure 45. Brazil Push Button Pendant Control Station Revenue Growth 2018-2023 (\$ Millions)



Figure 46. APAC Push Button Pendant Control Station Sales Market Share by Region in 2022

Figure 47. APAC Push Button Pendant Control Station Revenue Market Share by Regions in 2022

Figure 48. APAC Push Button Pendant Control Station Sales Market Share by Type (2018-2023)

Figure 49. APAC Push Button Pendant Control Station Sales Market Share by Application (2018-2023)

Figure 50. China Push Button Pendant Control Station Revenue Growth 2018-2023 (\$ Millions)

Figure 51. Japan Push Button Pendant Control Station Revenue Growth 2018-2023 (\$ Millions)

Figure 52. South Korea Push Button Pendant Control Station Revenue Growth 2018-2023 (\$ Millions)

Figure 53. Southeast Asia Push Button Pendant Control Station Revenue Growth 2018-2023 (\$ Millions)

Figure 54. India Push Button Pendant Control Station Revenue Growth 2018-2023 (\$ Millions)

Figure 55. Australia Push Button Pendant Control Station Revenue Growth 2018-2023 (\$ Millions)

Figure 56. China Taiwan Push Button Pendant Control Station Revenue Growth 2018-2023 (\$ Millions)

Figure 57. Europe Push Button Pendant Control Station Sales Market Share by Country in 2022

Figure 58. Europe Push Button Pendant Control Station Revenue Market Share by Country in 2022

Figure 59. Europe Push Button Pendant Control Station Sales Market Share by Type (2018-2023)

Figure 60. Europe Push Button Pendant Control Station Sales Market Share by Application (2018-2023)

Figure 61. Germany Push Button Pendant Control Station Revenue Growth 2018-2023 (\$ Millions)

Figure 62. France Push Button Pendant Control Station Revenue Growth 2018-2023 (\$ Millions)

Figure 63. UK Push Button Pendant Control Station Revenue Growth 2018-2023 (\$ Millions)

Figure 64. Italy Push Button Pendant Control Station Revenue Growth 2018-2023 (\$ Millions)

Figure 65. Russia Push Button Pendant Control Station Revenue Growth 2018-2023 (\$



# Millions)

Figure 66. Middle East & Africa Push Button Pendant Control Station Sales Market Share by Country in 2022

Figure 67. Middle East & Africa Push Button Pendant Control Station Revenue Market Share by Country in 2022

Figure 68. Middle East & Africa Push Button Pendant Control Station Sales Market Share by Type (2018-2023)

Figure 69. Middle East & Africa Push Button Pendant Control Station Sales Market Share by Application (2018-2023)

Figure 70. Egypt Push Button Pendant Control Station Revenue Growth 2018-2023 (\$ Millions)

Figure 71. South Africa Push Button Pendant Control Station Revenue Growth 2018-2023 (\$ Millions)

Figure 72. Israel Push Button Pendant Control Station Revenue Growth 2018-2023 (\$ Millions)

Figure 73. Turkey Push Button Pendant Control Station Revenue Growth 2018-2023 (\$ Millions)

Figure 74. GCC Country Push Button Pendant Control Station Revenue Growth 2018-2023 (\$ Millions)

Figure 75. Manufacturing Cost Structure Analysis of Push Button Pendant Control Station in 2022

Figure 76. Manufacturing Process Analysis of Push Button Pendant Control Station

Figure 77. Industry Chain Structure of Push Button Pendant Control Station

Figure 78. Channels of Distribution

Figure 79. Global Push Button Pendant Control Station Sales Market Forecast by Region (2024-2029)

Figure 80. Global Push Button Pendant Control Station Revenue Market Share Forecast by Region (2024-2029)

Figure 81. Global Push Button Pendant Control Station Sales Market Share Forecast by Type (2024-2029)

Figure 82. Global Push Button Pendant Control Station Revenue Market Share Forecast by Type (2024-2029)

Figure 83. Global Push Button Pendant Control Station Sales Market Share Forecast by Application (2024-2029)

Figure 84. Global Push Button Pendant Control Station Revenue Market Share Forecast by Application (2024-2029)



## I would like to order

Product name: Global Push Button Pendant Control Station Market Growth 2023-2029

Product link: <a href="https://marketpublishers.com/r/G737F8D4586FEN.html">https://marketpublishers.com/r/G737F8D4586FEN.html</a>

Price: US\$ 3,660.00 (Single User License / Electronic Delivery)

If you want to order Corporate License or Hard Copy, please, contact our Customer

Service:

info@marketpublishers.com

# **Payment**

First name:

To pay by Credit Card (Visa, MasterCard, American Express, PayPal), please, click button on product page <a href="https://marketpublishers.com/r/G737F8D4586FEN.html">https://marketpublishers.com/r/G737F8D4586FEN.html</a>

To pay by Wire Transfer, please, fill in your contact details in the form below:

Last name:	
Email:	
Company:	
Address:	
City:	
Zip code:	
Country:	
Tel:	
Fax:	
Your message:	
	**All fields are required
	Custumer signature

Please, note that by ordering from marketpublishers.com you are agreeing to our Terms & Conditions at <a href="https://marketpublishers.com/docs/terms.html">https://marketpublishers.com/docs/terms.html</a>

To place an order via fax simply print this form, fill in the information below and fax the completed form to +44 20 7900 3970