

# Global Pulmonology Lasers Market Growth 2024-2030

https://marketpublishers.com/r/G5AB734E986CEN.html

Date: June 2024

Pages: 130

Price: US\$ 3,660.00 (Single User License)

ID: G5AB734E986CEN

# **Abstracts**

The report requires updating with new data and is sent in 48 hours after order is placed.

According to our LPI (LP Information) latest study, the global Pulmonology Lasers market size was valued at US\$ million in 2023. With growing demand in downstream market, the Pulmonology Lasers is forecast to a readjusted size of US\$ million by 2030 with a CAGR of % during review period.

The research report highlights the growth potential of the global Pulmonology Lasers market. Pulmonology Lasers are expected to show stable growth in the future market. However, product differentiation, reducing costs, and supply chain optimization remain crucial for the widespread adoption of Pulmonology Lasers. Market players need to invest in research and development, forge strategic partnerships, and align their offerings with evolving consumer preferences to capitalize on the immense opportunities presented by the Pulmonology Lasers market.

## **Key Features:**

The report on Pulmonology Lasers market reflects various aspects and provide valuable insights into the industry.

Market Size and Growth: The research report provide an overview of the current size and growth of the Pulmonology Lasers market. It may include historical data, market segmentation by Type (e.g., Nd-YAG Laser, Photodynamic Laser), and regional breakdowns.

Market Drivers and Challenges: The report can identify and analyse the factors driving the growth of the Pulmonology Lasers market, such as government regulations, environmental concerns, technological advancements, and changing consumer



preferences. It can also highlight the challenges faced by the industry, including infrastructure limitations, range anxiety, and high upfront costs.

Competitive Landscape: The research report provides analysis of the competitive landscape within the Pulmonology Lasers market. It includes profiles of key players, their market share, strategies, and product offerings. The report can also highlight emerging players and their potential impact on the market.

Technological Developments: The research report can delve into the latest technological developments in the Pulmonology Lasers industry. This include advancements in Pulmonology Lasers technology, Pulmonology Lasers new entrants, Pulmonology Lasers new investment, and other innovations that are shaping the future of Pulmonology Lasers.

Downstream Procumbent Preference: The report can shed light on customer procumbent behaviour and adoption trends in the Pulmonology Lasers market. It includes factors influencing customer ' purchasing decisions, preferences for Pulmonology Lasers product.

Government Policies and Incentives: The research report analyse the impact of government policies and incentives on the Pulmonology Lasers market. This may include an assessment of regulatory frameworks, subsidies, tax incentives, and other measures aimed at promoting Pulmonology Lasers market. The report also evaluates the effectiveness of these policies in driving market growth.

Environmental Impact and Sustainability: The research report assess the environmental impact and sustainability aspects of the Pulmonology Lasers market.

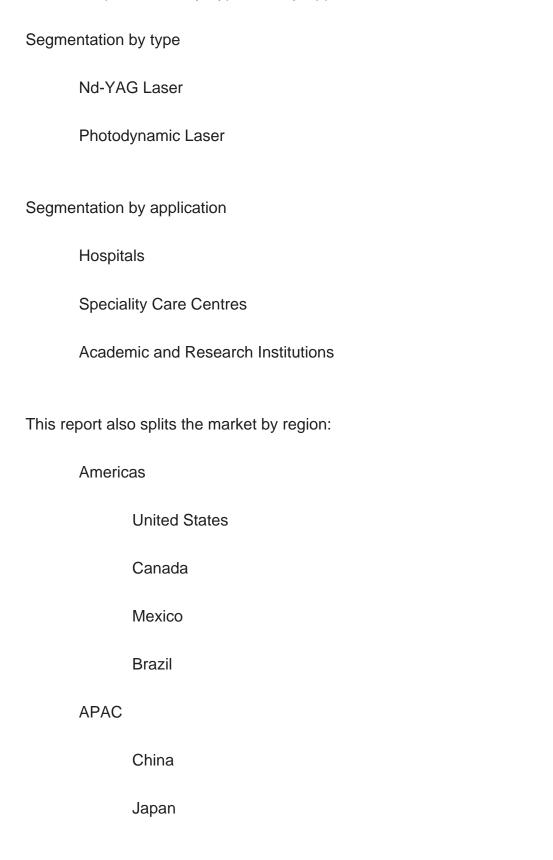
Market Forecasts and Future Outlook: Based on the analysis conducted, the research report provide market forecasts and outlook for the Pulmonology Lasers industry. This includes projections of market size, growth rates, regional trends, and predictions on technological advancements and policy developments.

Recommendations and Opportunities: The report conclude with recommendations for industry stakeholders, policymakers, and investors. It highlights potential opportunities for market players to capitalize on emerging trends, overcome challenges, and contribute to the growth and development of the Pulmonology Lasers market.

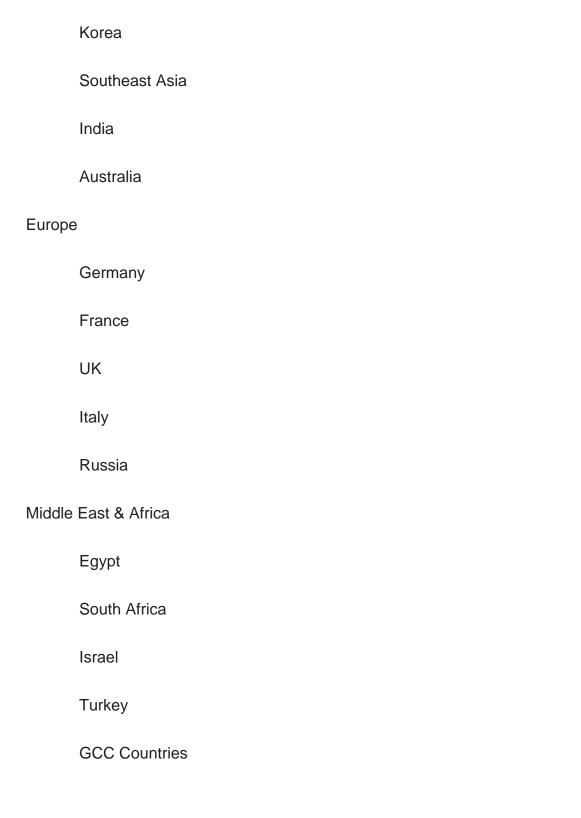
Market Segmentation:



Pulmonology Lasers market is split by Type and by Application. For the period 2019-2030, the growth among segments provides accurate calculations and forecasts for consumption value by Type, and by Application in terms of volume and value.



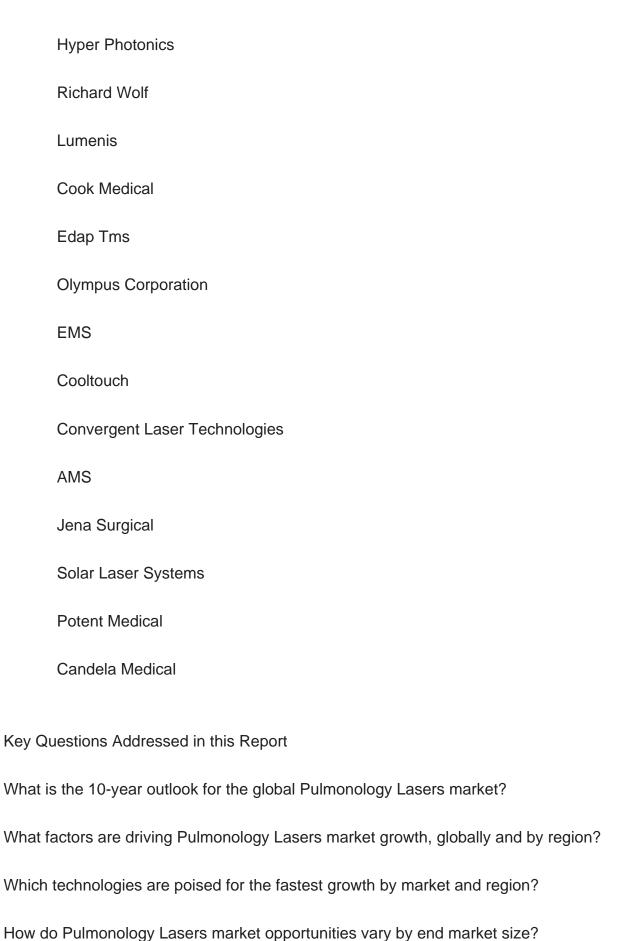




The below companies that are profiled have been selected based on inputs gathered from primary experts and analyzing the company's coverage, product portfolio, its market penetration.

Quanta System







How does Pulmonology Lasers break out type, application?



# **Contents**

#### 1 SCOPE OF THE REPORT

- 1.1 Market Introduction
- 1.2 Years Considered
- 1.3 Research Objectives
- 1.4 Market Research Methodology
- 1.5 Research Process and Data Source
- 1.6 Economic Indicators
- 1.7 Currency Considered
- 1.8 Market Estimation Caveats

#### **2 EXECUTIVE SUMMARY**

- 2.1 World Market Overview
- 2.1.1 Global Pulmonology Lasers Annual Sales 2019-2030
- 2.1.2 World Current & Future Analysis for Pulmonology Lasers by Geographic Region, 2019, 2023 & 2030
- 2.1.3 World Current & Future Analysis for Pulmonology Lasers by Country/Region, 2019, 2023 & 2030
- 2.2 Pulmonology Lasers Segment by Type
  - 2.2.1 Nd-YAG Laser
  - 2.2.2 Photodynamic Laser
- 2.3 Pulmonology Lasers Sales by Type
  - 2.3.1 Global Pulmonology Lasers Sales Market Share by Type (2019-2024)
  - 2.3.2 Global Pulmonology Lasers Revenue and Market Share by Type (2019-2024)
  - 2.3.3 Global Pulmonology Lasers Sale Price by Type (2019-2024)
- 2.4 Pulmonology Lasers Segment by Application
  - 2.4.1 Hospitals
  - 2.4.2 Speciality Care Centres
  - 2.4.3 Academic and Research Institutions
- 2.5 Pulmonology Lasers Sales by Application
  - 2.5.1 Global Pulmonology Lasers Sale Market Share by Application (2019-2024)
- 2.5.2 Global Pulmonology Lasers Revenue and Market Share by Application (2019-2024)
  - 2.5.3 Global Pulmonology Lasers Sale Price by Application (2019-2024)

# 3 GLOBAL PULMONOLOGY LASERS BY COMPANY



- 3.1 Global Pulmonology Lasers Breakdown Data by Company
  - 3.1.1 Global Pulmonology Lasers Annual Sales by Company (2019-2024)
- 3.1.2 Global Pulmonology Lasers Sales Market Share by Company (2019-2024)
- 3.2 Global Pulmonology Lasers Annual Revenue by Company (2019-2024)
  - 3.2.1 Global Pulmonology Lasers Revenue by Company (2019-2024)
  - 3.2.2 Global Pulmonology Lasers Revenue Market Share by Company (2019-2024)
- 3.3 Global Pulmonology Lasers Sale Price by Company
- 3.4 Key Manufacturers Pulmonology Lasers Producing Area Distribution, Sales Area, Product Type
  - 3.4.1 Key Manufacturers Pulmonology Lasers Product Location Distribution
  - 3.4.2 Players Pulmonology Lasers Products Offered
- 3.5 Market Concentration Rate Analysis
  - 3.5.1 Competition Landscape Analysis
  - 3.5.2 Concentration Ratio (CR3, CR5 and CR10) & (2019-2024)
- 3.6 New Products and Potential Entrants
- 3.7 Mergers & Acquisitions, Expansion

# 4 WORLD HISTORIC REVIEW FOR PULMONOLOGY LASERS BY GEOGRAPHIC REGION

- 4.1 World Historic Pulmonology Lasers Market Size by Geographic Region (2019-2024)
- 4.1.1 Global Pulmonology Lasers Annual Sales by Geographic Region (2019-2024)
- 4.1.2 Global Pulmonology Lasers Annual Revenue by Geographic Region (2019-2024)
- 4.2 World Historic Pulmonology Lasers Market Size by Country/Region (2019-2024)
  - 4.2.1 Global Pulmonology Lasers Annual Sales by Country/Region (2019-2024)
  - 4.2.2 Global Pulmonology Lasers Annual Revenue by Country/Region (2019-2024)
- 4.3 Americas Pulmonology Lasers Sales Growth
- 4.4 APAC Pulmonology Lasers Sales Growth
- 4.5 Europe Pulmonology Lasers Sales Growth
- 4.6 Middle East & Africa Pulmonology Lasers Sales Growth

#### **5 AMERICAS**

- 5.1 Americas Pulmonology Lasers Sales by Country
  - 5.1.1 Americas Pulmonology Lasers Sales by Country (2019-2024)
  - 5.1.2 Americas Pulmonology Lasers Revenue by Country (2019-2024)
- 5.2 Americas Pulmonology Lasers Sales by Type
- 5.3 Americas Pulmonology Lasers Sales by Application



- 5.4 United States
- 5.5 Canada
- 5.6 Mexico
- 5.7 Brazil

### 6 APAC

- 6.1 APAC Pulmonology Lasers Sales by Region
  - 6.1.1 APAC Pulmonology Lasers Sales by Region (2019-2024)
  - 6.1.2 APAC Pulmonology Lasers Revenue by Region (2019-2024)
- 6.2 APAC Pulmonology Lasers Sales by Type
- 6.3 APAC Pulmonology Lasers Sales by Application
- 6.4 China
- 6.5 Japan
- 6.6 South Korea
- 6.7 Southeast Asia
- 6.8 India
- 6.9 Australia
- 6.10 China Taiwan

#### **7 EUROPE**

- 7.1 Europe Pulmonology Lasers by Country
  - 7.1.1 Europe Pulmonology Lasers Sales by Country (2019-2024)
  - 7.1.2 Europe Pulmonology Lasers Revenue by Country (2019-2024)
- 7.2 Europe Pulmonology Lasers Sales by Type
- 7.3 Europe Pulmonology Lasers Sales by Application
- 7.4 Germany
- 7.5 France
- 7.6 UK
- 7.7 Italy
- 7.8 Russia

#### **8 MIDDLE EAST & AFRICA**

- 8.1 Middle East & Africa Pulmonology Lasers by Country
  - 8.1.1 Middle East & Africa Pulmonology Lasers Sales by Country (2019-2024)
  - 8.1.2 Middle East & Africa Pulmonology Lasers Revenue by Country (2019-2024)
- 8.2 Middle East & Africa Pulmonology Lasers Sales by Type



- 8.3 Middle East & Africa Pulmonology Lasers Sales by Application
- 8.4 Egypt
- 8.5 South Africa
- 8.6 Israel
- 8.7 Turkey
- 8.8 GCC Countries

# 9 MARKET DRIVERS, CHALLENGES AND TRENDS

- 9.1 Market Drivers & Growth Opportunities
- 9.2 Market Challenges & Risks
- 9.3 Industry Trends

#### 10 MANUFACTURING COST STRUCTURE ANALYSIS

- 10.1 Raw Material and Suppliers
- 10.2 Manufacturing Cost Structure Analysis of Pulmonology Lasers
- 10.3 Manufacturing Process Analysis of Pulmonology Lasers
- 10.4 Industry Chain Structure of Pulmonology Lasers

## 11 MARKETING, DISTRIBUTORS AND CUSTOMER

- 11.1 Sales Channel
  - 11.1.1 Direct Channels
  - 11.1.2 Indirect Channels
- 11.2 Pulmonology Lasers Distributors
- 11.3 Pulmonology Lasers Customer

# 12 WORLD FORECAST REVIEW FOR PULMONOLOGY LASERS BY GEOGRAPHIC REGION

- 12.1 Global Pulmonology Lasers Market Size Forecast by Region
- 12.1.1 Global Pulmonology Lasers Forecast by Region (2025-2030)
- 12.1.2 Global Pulmonology Lasers Annual Revenue Forecast by Region (2025-2030)
- 12.2 Americas Forecast by Country
- 12.3 APAC Forecast by Region
- 12.4 Europe Forecast by Country
- 12.5 Middle East & Africa Forecast by Country
- 12.6 Global Pulmonology Lasers Forecast by Type



# 12.7 Global Pulmonology Lasers Forecast by Application

#### 13 KEY PLAYERS ANALYSIS

- 13.1 Quanta System
  - 13.1.1 Quanta System Company Information
  - 13.1.2 Quanta System Pulmonology Lasers Product Portfolios and Specifications
- 13.1.3 Quanta System Pulmonology Lasers Sales, Revenue, Price and Gross Margin (2019-2024)
  - 13.1.4 Quanta System Main Business Overview
  - 13.1.5 Quanta System Latest Developments
- 13.2 Hyper Photonics
- 13.2.1 Hyper Photonics Company Information
- 13.2.2 Hyper Photonics Pulmonology Lasers Product Portfolios and Specifications
- 13.2.3 Hyper Photonics Pulmonology Lasers Sales, Revenue, Price and Gross Margin (2019-2024)
  - 13.2.4 Hyper Photonics Main Business Overview
  - 13.2.5 Hyper Photonics Latest Developments
- 13.3 Richard Wolf
  - 13.3.1 Richard Wolf Company Information
  - 13.3.2 Richard Wolf Pulmonology Lasers Product Portfolios and Specifications
- 13.3.3 Richard Wolf Pulmonology Lasers Sales, Revenue, Price and Gross Margin (2019-2024)
  - 13.3.4 Richard Wolf Main Business Overview
  - 13.3.5 Richard Wolf Latest Developments
- 13.4 Lumenis
  - 13.4.1 Lumenis Company Information
  - 13.4.2 Lumenis Pulmonology Lasers Product Portfolios and Specifications
- 13.4.3 Lumenis Pulmonology Lasers Sales, Revenue, Price and Gross Margin (2019-2024)
  - 13.4.4 Lumenis Main Business Overview
  - 13.4.5 Lumenis Latest Developments
- 13.5 Cook Medical
  - 13.5.1 Cook Medical Company Information
  - 13.5.2 Cook Medical Pulmonology Lasers Product Portfolios and Specifications
- 13.5.3 Cook Medical Pulmonology Lasers Sales, Revenue, Price and Gross Margin (2019-2024)
  - 13.5.4 Cook Medical Main Business Overview
  - 13.5.5 Cook Medical Latest Developments



- 13.6 Edap Tms
  - 13.6.1 Edap Tms Company Information
  - 13.6.2 Edap Tms Pulmonology Lasers Product Portfolios and Specifications
- 13.6.3 Edap Tms Pulmonology Lasers Sales, Revenue, Price and Gross Margin (2019-2024)
  - 13.6.4 Edap Tms Main Business Overview
  - 13.6.5 Edap Tms Latest Developments
- 13.7 Olympus Corporation
  - 13.7.1 Olympus Corporation Company Information
  - 13.7.2 Olympus Corporation Pulmonology Lasers Product Portfolios and Specifications
- 13.7.3 Olympus Corporation Pulmonology Lasers Sales, Revenue, Price and Gross Margin (2019-2024)
  - 13.7.4 Olympus Corporation Main Business Overview
  - 13.7.5 Olympus Corporation Latest Developments
- 13.8 EMS
- 13.8.1 EMS Company Information
- 13.8.2 EMS Pulmonology Lasers Product Portfolios and Specifications
- 13.8.3 EMS Pulmonology Lasers Sales, Revenue, Price and Gross Margin
- (2019-2024)
  - 13.8.4 EMS Main Business Overview
  - 13.8.5 EMS Latest Developments
- 13.9 Cooltouch
  - 13.9.1 Cooltouch Company Information
  - 13.9.2 Cooltouch Pulmonology Lasers Product Portfolios and Specifications
- 13.9.3 Cooltouch Pulmonology Lasers Sales, Revenue, Price and Gross Margin (2019-2024)
  - 13.9.4 Cooltouch Main Business Overview
  - 13.9.5 Cooltouch Latest Developments
- 13.10 Convergent Laser Technologies
  - 13.10.1 Convergent Laser Technologies Company Information
- 13.10.2 Convergent Laser Technologies Pulmonology Lasers Product Portfolios and Specifications
- 13.10.3 Convergent Laser Technologies Pulmonology Lasers Sales, Revenue, Price and Gross Margin (2019-2024)
  - 13.10.4 Convergent Laser Technologies Main Business Overview
  - 13.10.5 Convergent Laser Technologies Latest Developments
- 13.11 AMS
  - 13.11.1 AMS Company Information
- 13.11.2 AMS Pulmonology Lasers Product Portfolios and Specifications



- 13.11.3 AMS Pulmonology Lasers Sales, Revenue, Price and Gross Margin (2019-2024)
  - 13.11.4 AMS Main Business Overview
  - 13.11.5 AMS Latest Developments
- 13.12 Jena Surgical
- 13.12.1 Jena Surgical Company Information
- 13.12.2 Jena Surgical Pulmonology Lasers Product Portfolios and Specifications
- 13.12.3 Jena Surgical Pulmonology Lasers Sales, Revenue, Price and Gross Margin (2019-2024)
  - 13.12.4 Jena Surgical Main Business Overview
  - 13.12.5 Jena Surgical Latest Developments
- 13.13 Solar Laser Systems
  - 13.13.1 Solar Laser Systems Company Information
- 13.13.2 Solar Laser Systems Pulmonology Lasers Product Portfolios and Specifications
- 13.13.3 Solar Laser Systems Pulmonology Lasers Sales, Revenue, Price and Gross Margin (2019-2024)
  - 13.13.4 Solar Laser Systems Main Business Overview
  - 13.13.5 Solar Laser Systems Latest Developments
- 13.14 Potent Medical
  - 13.14.1 Potent Medical Company Information
  - 13.14.2 Potent Medical Pulmonology Lasers Product Portfolios and Specifications
- 13.14.3 Potent Medical Pulmonology Lasers Sales, Revenue, Price and Gross Margin (2019-2024)
  - 13.14.4 Potent Medical Main Business Overview
  - 13.14.5 Potent Medical Latest Developments
- 13.15 Candela Medical
  - 13.15.1 Candela Medical Company Information
  - 13.15.2 Candela Medical Pulmonology Lasers Product Portfolios and Specifications
- 13.15.3 Candela Medical Pulmonology Lasers Sales, Revenue, Price and Gross Margin (2019-2024)
  - 13.15.4 Candela Medical Main Business Overview
  - 13.15.5 Candela Medical Latest Developments

### 14 RESEARCH FINDINGS AND CONCLUSION



# **List Of Tables**

#### LIST OF TABLES

- Table 1. Pulmonology Lasers Annual Sales CAGR by Geographic Region (2019, 2023
- & 2030) & (\$ millions)
- Table 2. Pulmonology Lasers Annual Sales CAGR by Country/Region (2019, 2023 &
- 2030) & (\$ millions)
- Table 3. Major Players of Nd-YAG Laser
- Table 4. Major Players of Photodynamic Laser
- Table 5. Global Pulmonology Lasers Sales by Type (2019-2024) & (K Units)
- Table 6. Global Pulmonology Lasers Sales Market Share by Type (2019-2024)
- Table 7. Global Pulmonology Lasers Revenue by Type (2019-2024) & (\$ million)
- Table 8. Global Pulmonology Lasers Revenue Market Share by Type (2019-2024)
- Table 9. Global Pulmonology Lasers Sale Price by Type (2019-2024) & (US\$/Unit)
- Table 10. Global Pulmonology Lasers Sales by Application (2019-2024) & (K Units)
- Table 11. Global Pulmonology Lasers Sales Market Share by Application (2019-2024)
- Table 12. Global Pulmonology Lasers Revenue by Application (2019-2024)
- Table 13. Global Pulmonology Lasers Revenue Market Share by Application (2019-2024)
- Table 14. Global Pulmonology Lasers Sale Price by Application (2019-2024) & (US\$/Unit)
- Table 15. Global Pulmonology Lasers Sales by Company (2019-2024) & (K Units)
- Table 16. Global Pulmonology Lasers Sales Market Share by Company (2019-2024)
- Table 17. Global Pulmonology Lasers Revenue by Company (2019-2024) (\$ Millions)
- Table 18. Global Pulmonology Lasers Revenue Market Share by Company (2019-2024)
- Table 19. Global Pulmonology Lasers Sale Price by Company (2019-2024) & (US\$/Unit)
- Table 20. Key Manufacturers Pulmonology Lasers Producing Area Distribution and Sales Area
- Table 21. Players Pulmonology Lasers Products Offered
- Table 22. Pulmonology Lasers Concentration Ratio (CR3, CR5 and CR10) & (2019-2024)
- Table 23. New Products and Potential Entrants
- Table 24. Mergers & Acquisitions, Expansion
- Table 25. Global Pulmonology Lasers Sales by Geographic Region (2019-2024) & (K Units)
- Table 26. Global Pulmonology Lasers Sales Market Share Geographic Region (2019-2024)



- Table 27. Global Pulmonology Lasers Revenue by Geographic Region (2019-2024) & (\$ millions)
- Table 28. Global Pulmonology Lasers Revenue Market Share by Geographic Region (2019-2024)
- Table 29. Global Pulmonology Lasers Sales by Country/Region (2019-2024) & (K Units)
- Table 30. Global Pulmonology Lasers Sales Market Share by Country/Region (2019-2024)
- Table 31. Global Pulmonology Lasers Revenue by Country/Region (2019-2024) & (\$ millions)
- Table 32. Global Pulmonology Lasers Revenue Market Share by Country/Region (2019-2024)
- Table 33. Americas Pulmonology Lasers Sales by Country (2019-2024) & (K Units)
- Table 34. Americas Pulmonology Lasers Sales Market Share by Country (2019-2024)
- Table 35. Americas Pulmonology Lasers Revenue by Country (2019-2024) & (\$ Millions)
- Table 36. Americas Pulmonology Lasers Revenue Market Share by Country (2019-2024)
- Table 37. Americas Pulmonology Lasers Sales by Type (2019-2024) & (K Units)
- Table 38. Americas Pulmonology Lasers Sales by Application (2019-2024) & (K Units)
- Table 39. APAC Pulmonology Lasers Sales by Region (2019-2024) & (K Units)
- Table 40. APAC Pulmonology Lasers Sales Market Share by Region (2019-2024)
- Table 41. APAC Pulmonology Lasers Revenue by Region (2019-2024) & (\$ Millions)
- Table 42. APAC Pulmonology Lasers Revenue Market Share by Region (2019-2024)
- Table 43. APAC Pulmonology Lasers Sales by Type (2019-2024) & (K Units)
- Table 44. APAC Pulmonology Lasers Sales by Application (2019-2024) & (K Units)
- Table 45. Europe Pulmonology Lasers Sales by Country (2019-2024) & (K Units)
- Table 46. Europe Pulmonology Lasers Sales Market Share by Country (2019-2024)
- Table 47. Europe Pulmonology Lasers Revenue by Country (2019-2024) & (\$ Millions)
- Table 48. Europe Pulmonology Lasers Revenue Market Share by Country (2019-2024)
- Table 49. Europe Pulmonology Lasers Sales by Type (2019-2024) & (K Units)
- Table 50. Europe Pulmonology Lasers Sales by Application (2019-2024) & (K Units)
- Table 51. Middle East & Africa Pulmonology Lasers Sales by Country (2019-2024) & (K Units)
- Table 52. Middle East & Africa Pulmonology Lasers Sales Market Share by Country (2019-2024)
- Table 53. Middle East & Africa Pulmonology Lasers Revenue by Country (2019-2024) & (\$ Millions)
- Table 54. Middle East & Africa Pulmonology Lasers Revenue Market Share by Country (2019-2024)



- Table 55. Middle East & Africa Pulmonology Lasers Sales by Type (2019-2024) & (K Units)
- Table 56. Middle East & Africa Pulmonology Lasers Sales by Application (2019-2024) & (K Units)
- Table 57. Key Market Drivers & Growth Opportunities of Pulmonology Lasers
- Table 58. Key Market Challenges & Risks of Pulmonology Lasers
- Table 59. Key Industry Trends of Pulmonology Lasers
- Table 60. Pulmonology Lasers Raw Material
- Table 61. Key Suppliers of Raw Materials
- Table 62. Pulmonology Lasers Distributors List
- Table 63. Pulmonology Lasers Customer List
- Table 64. Global Pulmonology Lasers Sales Forecast by Region (2025-2030) & (K Units)
- Table 65. Global Pulmonology Lasers Revenue Forecast by Region (2025-2030) & (\$ millions)
- Table 66. Americas Pulmonology Lasers Sales Forecast by Country (2025-2030) & (K Units)
- Table 67. Americas Pulmonology Lasers Revenue Forecast by Country (2025-2030) & (\$ millions)
- Table 68. APAC Pulmonology Lasers Sales Forecast by Region (2025-2030) & (K Units)
- Table 69. APAC Pulmonology Lasers Revenue Forecast by Region (2025-2030) & (\$ millions)
- Table 70. Europe Pulmonology Lasers Sales Forecast by Country (2025-2030) & (K Units)
- Table 71. Europe Pulmonology Lasers Revenue Forecast by Country (2025-2030) & (\$ millions)
- Table 72. Middle East & Africa Pulmonology Lasers Sales Forecast by Country (2025-2030) & (K Units)
- Table 73. Middle East & Africa Pulmonology Lasers Revenue Forecast by Country (2025-2030) & (\$ millions)
- Table 74. Global Pulmonology Lasers Sales Forecast by Type (2025-2030) & (K Units)
- Table 75. Global Pulmonology Lasers Revenue Forecast by Type (2025-2030) & (\$ Millions)
- Table 76. Global Pulmonology Lasers Sales Forecast by Application (2025-2030) & (K Units)
- Table 77. Global Pulmonology Lasers Revenue Forecast by Application (2025-2030) & (\$ Millions)
- Table 78. Quanta System Basic Information, Pulmonology Lasers Manufacturing Base,



Sales Area and Its Competitors

Table 79. Quanta System Pulmonology Lasers Product Portfolios and Specifications

Table 80. Quanta System Pulmonology Lasers Sales (K Units), Revenue (\$ Million),

Price (US\$/Unit) and Gross Margin (2019-2024)

Table 81. Quanta System Main Business

Table 82. Quanta System Latest Developments

Table 83. Hyper Photonics Basic Information, Pulmonology Lasers Manufacturing Base,

Sales Area and Its Competitors

Table 84. Hyper Photonics Pulmonology Lasers Product Portfolios and Specifications

Table 85. Hyper Photonics Pulmonology Lasers Sales (K Units), Revenue (\$ Million),

Price (US\$/Unit) and Gross Margin (2019-2024)

Table 86. Hyper Photonics Main Business

Table 87. Hyper Photonics Latest Developments

Table 88. Richard Wolf Basic Information, Pulmonology Lasers Manufacturing Base,

Sales Area and Its Competitors

Table 89. Richard Wolf Pulmonology Lasers Product Portfolios and Specifications

Table 90. Richard Wolf Pulmonology Lasers Sales (K Units), Revenue (\$ Million), Price

(US\$/Unit) and Gross Margin (2019-2024)

Table 91. Richard Wolf Main Business

Table 92. Richard Wolf Latest Developments

Table 93. Lumenis Basic Information, Pulmonology Lasers Manufacturing Base, Sales

Area and Its Competitors

Table 94. Lumenis Pulmonology Lasers Product Portfolios and Specifications

Table 95. Lumenis Pulmonology Lasers Sales (K Units), Revenue (\$ Million), Price

(US\$/Unit) and Gross Margin (2019-2024)

Table 96. Lumenis Main Business

Table 97. Lumenis Latest Developments

Table 98. Cook Medical Basic Information, Pulmonology Lasers Manufacturing Base,

Sales Area and Its Competitors

Table 99. Cook Medical Pulmonology Lasers Product Portfolios and Specifications

Table 100. Cook Medical Pulmonology Lasers Sales (K Units), Revenue (\$ Million),

Price (US\$/Unit) and Gross Margin (2019-2024)

Table 101. Cook Medical Main Business

Table 102. Cook Medical Latest Developments

Table 103. Edap Tms Basic Information, Pulmonology Lasers Manufacturing Base,

Sales Area and Its Competitors

Table 104. Edap Tms Pulmonology Lasers Product Portfolios and Specifications

Table 105. Edap Tms Pulmonology Lasers Sales (K Units), Revenue (\$ Million), Price

(US\$/Unit) and Gross Margin (2019-2024)



Table 106. Edap Tms Main Business

Table 107. Edap Tms Latest Developments

Table 108. Olympus Corporation Basic Information, Pulmonology Lasers Manufacturing

Base, Sales Area and Its Competitors

Table 109. Olympus Corporation Pulmonology Lasers Product Portfolios and Specifications

Table 110. Olympus Corporation Pulmonology Lasers Sales (K Units), Revenue (\$

Million), Price (US\$/Unit) and Gross Margin (2019-2024)

Table 111. Olympus Corporation Main Business

Table 112. Olympus Corporation Latest Developments

Table 113. EMS Basic Information, Pulmonology Lasers Manufacturing Base, Sales

Area and Its Competitors

Table 114. EMS Pulmonology Lasers Product Portfolios and Specifications

Table 115. EMS Pulmonology Lasers Sales (K Units), Revenue (\$ Million), Price

(US\$/Unit) and Gross Margin (2019-2024)

Table 116. EMS Main Business

Table 117. EMS Latest Developments

Table 118. Cooltouch Basic Information, Pulmonology Lasers Manufacturing Base,

Sales Area and Its Competitors

Table 119. Cooltouch Pulmonology Lasers Product Portfolios and Specifications

Table 120. Cooltouch Pulmonology Lasers Sales (K Units), Revenue (\$ Million), Price

(US\$/Unit) and Gross Margin (2019-2024)

Table 121. Cooltouch Main Business

Table 122. Cooltouch Latest Developments

Table 123. Convergent Laser Technologies Basic Information, Pulmonology Lasers

Manufacturing Base, Sales Area and Its Competitors

Table 124. Convergent Laser Technologies Pulmonology Lasers Product Portfolios and

Specifications

Table 125. Convergent Laser Technologies Pulmonology Lasers Sales (K Units),

Revenue (\$ Million), Price (US\$/Unit) and Gross Margin (2019-2024)

Table 126. Convergent Laser Technologies Main Business

Table 127. Convergent Laser Technologies Latest Developments

Table 128. AMS Basic Information, Pulmonology Lasers Manufacturing Base, Sales

Area and Its Competitors

Table 129. AMS Pulmonology Lasers Product Portfolios and Specifications

Table 130. AMS Pulmonology Lasers Sales (K Units), Revenue (\$ Million), Price

(US\$/Unit) and Gross Margin (2019-2024)

Table 131. AMS Main Business

Table 132. AMS Latest Developments



Table 133. Jena Surgical Basic Information, Pulmonology Lasers Manufacturing Base, Sales Area and Its Competitors

Table 134. Jena Surgical Pulmonology Lasers Product Portfolios and Specifications

Table 135. Jena Surgical Pulmonology Lasers Sales (K Units), Revenue (\$ Million),

Price (US\$/Unit) and Gross Margin (2019-2024)

Table 136. Jena Surgical Main Business

Table 137. Jena Surgical Latest Developments

Table 138. Solar Laser Systems Basic Information, Pulmonology Lasers Manufacturing

Base, Sales Area and Its Competitors

Table 139. Solar Laser Systems Pulmonology Lasers Product Portfolios and Specifications

Table 140. Solar Laser Systems Pulmonology Lasers Sales (K Units), Revenue (\$ Million), Price (US\$/Unit) and Gross Margin (2019-2024)

Table 141. Solar Laser Systems Main Business

Table 142. Solar Laser Systems Latest Developments

Table 143. Potent Medical Basic Information, Pulmonology Lasers Manufacturing Base,

Sales Area and Its Competitors

Table 144. Potent Medical Pulmonology Lasers Product Portfolios and Specifications

Table 145. Potent Medical Pulmonology Lasers Sales (K Units), Revenue (\$ Million),

Price (US\$/Unit) and Gross Margin (2019-2024)

Table 146. Potent Medical Main Business

Table 147. Potent Medical Latest Developments

Table 148. Candela Medical Basic Information, Pulmonology Lasers Manufacturing

Base, Sales Area and Its Competitors

Table 149. Candela Medical Pulmonology Lasers Product Portfolios and Specifications

Table 150. Candela Medical Pulmonology Lasers Sales (K Units), Revenue (\$ Million),

Price (US\$/Unit) and Gross Margin (2019-2024)

Table 151. Candela Medical Main Business

Table 152. Candela Medical Latest Developments



# **List Of Figures**

### LIST OF FIGURES

- Figure 1. Picture of Pulmonology Lasers
- Figure 2. Pulmonology Lasers Report Years Considered
- Figure 3. Research Objectives
- Figure 4. Research Methodology
- Figure 5. Research Process and Data Source
- Figure 6. Global Pulmonology Lasers Sales Growth Rate 2019-2030 (K Units)
- Figure 7. Global Pulmonology Lasers Revenue Growth Rate 2019-2030 (\$ Millions)
- Figure 8. Pulmonology Lasers Sales by Region (2019, 2023 & 2030) & (\$ Millions)
- Figure 9. Product Picture of Nd-YAG Laser
- Figure 10. Product Picture of Photodynamic Laser
- Figure 11. Global Pulmonology Lasers Sales Market Share by Type in 2023
- Figure 12. Global Pulmonology Lasers Revenue Market Share by Type (2019-2024)
- Figure 13. Pulmonology Lasers Consumed in Hospitals
- Figure 14. Global Pulmonology Lasers Market: Hospitals (2019-2024) & (K Units)
- Figure 15. Pulmonology Lasers Consumed in Speciality Care Centres
- Figure 16. Global Pulmonology Lasers Market: Speciality Care Centres (2019-2024) & (K Units)
- Figure 17. Pulmonology Lasers Consumed in Academic and Research Institutions
- Figure 18. Global Pulmonology Lasers Market: Academic and Research Institutions (2019-2024) & (K Units)
- Figure 19. Global Pulmonology Lasers Sales Market Share by Application (2023)
- Figure 20. Global Pulmonology Lasers Revenue Market Share by Application in 2023
- Figure 21. Pulmonology Lasers Sales Market by Company in 2023 (K Units)
- Figure 22. Global Pulmonology Lasers Sales Market Share by Company in 2023
- Figure 23. Pulmonology Lasers Revenue Market by Company in 2023 (\$ Million)
- Figure 24. Global Pulmonology Lasers Revenue Market Share by Company in 2023
- Figure 25. Global Pulmonology Lasers Sales Market Share by Geographic Region (2019-2024)
- Figure 26. Global Pulmonology Lasers Revenue Market Share by Geographic Region in 2023
- Figure 27. Americas Pulmonology Lasers Sales 2019-2024 (K Units)
- Figure 28. Americas Pulmonology Lasers Revenue 2019-2024 (\$ Millions)
- Figure 29. APAC Pulmonology Lasers Sales 2019-2024 (K Units)
- Figure 30. APAC Pulmonology Lasers Revenue 2019-2024 (\$ Millions)
- Figure 31. Europe Pulmonology Lasers Sales 2019-2024 (K Units)



- Figure 32. Europe Pulmonology Lasers Revenue 2019-2024 (\$ Millions)
- Figure 33. Middle East & Africa Pulmonology Lasers Sales 2019-2024 (K Units)
- Figure 34. Middle East & Africa Pulmonology Lasers Revenue 2019-2024 (\$ Millions)
- Figure 35. Americas Pulmonology Lasers Sales Market Share by Country in 2023
- Figure 36. Americas Pulmonology Lasers Revenue Market Share by Country in 2023
- Figure 37. Americas Pulmonology Lasers Sales Market Share by Type (2019-2024)
- Figure 38. Americas Pulmonology Lasers Sales Market Share by Application (2019-2024)
- Figure 39. United States Pulmonology Lasers Revenue Growth 2019-2024 (\$ Millions)
- Figure 40. Canada Pulmonology Lasers Revenue Growth 2019-2024 (\$ Millions)
- Figure 41. Mexico Pulmonology Lasers Revenue Growth 2019-2024 (\$ Millions)
- Figure 42. Brazil Pulmonology Lasers Revenue Growth 2019-2024 (\$ Millions)
- Figure 43. APAC Pulmonology Lasers Sales Market Share by Region in 2023
- Figure 44. APAC Pulmonology Lasers Revenue Market Share by Regions in 2023
- Figure 45. APAC Pulmonology Lasers Sales Market Share by Type (2019-2024)
- Figure 46. APAC Pulmonology Lasers Sales Market Share by Application (2019-2024)
- Figure 47. China Pulmonology Lasers Revenue Growth 2019-2024 (\$ Millions)
- Figure 48. Japan Pulmonology Lasers Revenue Growth 2019-2024 (\$ Millions)
- Figure 49. South Korea Pulmonology Lasers Revenue Growth 2019-2024 (\$ Millions)
- Figure 50. Southeast Asia Pulmonology Lasers Revenue Growth 2019-2024 (\$ Millions)
- Figure 51. India Pulmonology Lasers Revenue Growth 2019-2024 (\$ Millions)
- Figure 52. Australia Pulmonology Lasers Revenue Growth 2019-2024 (\$ Millions)
- Figure 53. China Taiwan Pulmonology Lasers Revenue Growth 2019-2024 (\$ Millions)
- Figure 54. Europe Pulmonology Lasers Sales Market Share by Country in 2023
- Figure 55. Europe Pulmonology Lasers Revenue Market Share by Country in 2023
- Figure 56. Europe Pulmonology Lasers Sales Market Share by Type (2019-2024)
- Figure 57. Europe Pulmonology Lasers Sales Market Share by Application (2019-2024)
- Figure 58. Germany Pulmonology Lasers Revenue Growth 2019-2024 (\$ Millions)
- Figure 59. France Pulmonology Lasers Revenue Growth 2019-2024 (\$ Millions)
- Figure 60. UK Pulmonology Lasers Revenue Growth 2019-2024 (\$ Millions)
- Figure 61. Italy Pulmonology Lasers Revenue Growth 2019-2024 (\$ Millions)
- Figure 62. Russia Pulmonology Lasers Revenue Growth 2019-2024 (\$ Millions)
- Figure 63. Middle East & Africa Pulmonology Lasers Sales Market Share by Country in 2023
- Figure 64. Middle East & Africa Pulmonology Lasers Revenue Market Share by Country in 2023
- Figure 65. Middle East & Africa Pulmonology Lasers Sales Market Share by Type (2019-2024)
- Figure 66. Middle East & Africa Pulmonology Lasers Sales Market Share by Application



## (2019-2024)

- Figure 67. Egypt Pulmonology Lasers Revenue Growth 2019-2024 (\$ Millions)
- Figure 68. South Africa Pulmonology Lasers Revenue Growth 2019-2024 (\$ Millions)
- Figure 69. Israel Pulmonology Lasers Revenue Growth 2019-2024 (\$ Millions)
- Figure 70. Turkey Pulmonology Lasers Revenue Growth 2019-2024 (\$ Millions)
- Figure 71. GCC Country Pulmonology Lasers Revenue Growth 2019-2024 (\$ Millions)
- Figure 72. Manufacturing Cost Structure Analysis of Pulmonology Lasers in 2023
- Figure 73. Manufacturing Process Analysis of Pulmonology Lasers
- Figure 74. Industry Chain Structure of Pulmonology Lasers
- Figure 75. Channels of Distribution
- Figure 76. Global Pulmonology Lasers Sales Market Forecast by Region (2025-2030)
- Figure 77. Global Pulmonology Lasers Revenue Market Share Forecast by Region (2025-2030)
- Figure 78. Global Pulmonology Lasers Sales Market Share Forecast by Type (2025-2030)
- Figure 79. Global Pulmonology Lasers Revenue Market Share Forecast by Type (2025-2030)
- Figure 80. Global Pulmonology Lasers Sales Market Share Forecast by Application (2025-2030)
- Figure 81. Global Pulmonology Lasers Revenue Market Share Forecast by Application (2025-2030)



## I would like to order

Product name: Global Pulmonology Lasers Market Growth 2024-2030
Product link: <a href="https://marketpublishers.com/r/G5AB734E986CEN.html">https://marketpublishers.com/r/G5AB734E986CEN.html</a>

Price: US\$ 3,660.00 (Single User License / Electronic Delivery)

If you want to order Corporate License or Hard Copy, please, contact our Customer

Service:

info@marketpublishers.com

# **Payment**

To pay by Credit Card (Visa, MasterCard, American Express, PayPal), please, click button on product page <a href="https://marketpublishers.com/r/G5AB734E986CEN.html">https://marketpublishers.com/r/G5AB734E986CEN.html</a>

To pay by Wire Transfer, please, fill in your contact details in the form below:

riist name.	
Last name:	
Email:	
Company:	
Address:	
City:	
Zip code:	
Country:	
Tel:	
Fax:	
Your message:	
	**All fields are required
	Custumer signature

Please, note that by ordering from marketpublishers.com you are agreeing to our Terms & Conditions at <a href="https://marketpublishers.com/docs/terms.html">https://marketpublishers.com/docs/terms.html</a>

To place an order via fax simply print this form, fill in the information below and fax the completed form to +44 20 7900 3970