

# Global Pull Switch Market Growth 2022-2028

https://marketpublishers.com/r/G57F49FF1106EN.html

Date: February 2022

Pages: 121

Price: US\$ 3,660.00 (Single User License)

ID: G57F49FF1106EN

## **Abstracts**

The report requires updating with new data and is sent in 48 hours after order is placed.

As the global economy mends, the 2021 growth of Pull Switch will have significant change from previous year. According to our (LP Information) latest study, the global Pull Switch market size is USD million in 2022 from USD million in 2021, with a change of % between 2021 and 2022. The global Pull Switch market size will reach USD million in 2028, growing at a CAGR of % over the analysis period.

The United States Pull Switch market is expected at value of US\$ million in 2021 and grow at approximately % CAGR during review period. China constitutes a % market for the global Pull Switch market, reaching US\$ million by the year 2028. As for the Europe Pull Switch landscape, Germany is projected to reach US\$ million by 2028 trailing a CAGR of % over the forecast period. In APAC, the growth rates of other notable markets (Japan and South Korea) are projected to be at % and % respectively for the next 6-year period.

Global main Pull Switch players cover Allectra.Com, B-Command Gmbh, Berthold Technologies Process Control, and E-Switch, etc. In terms of revenue, the global largest two companies occupy a share nearly % in 2021.

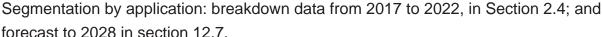
This report presents a comprehensive overview, market shares, and growth opportunities of Pull Switch market by product type, application, key manufacturers and key regions and countries.

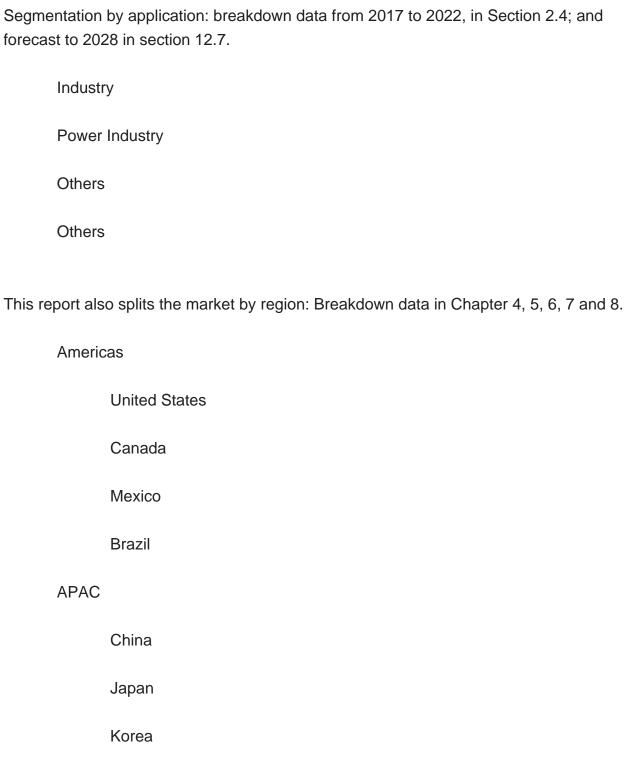
Segmentation by type: breakdown data from 2017 to 2022, in Section 2.3; and forecast to 2028 in section 12.6

Monopolar





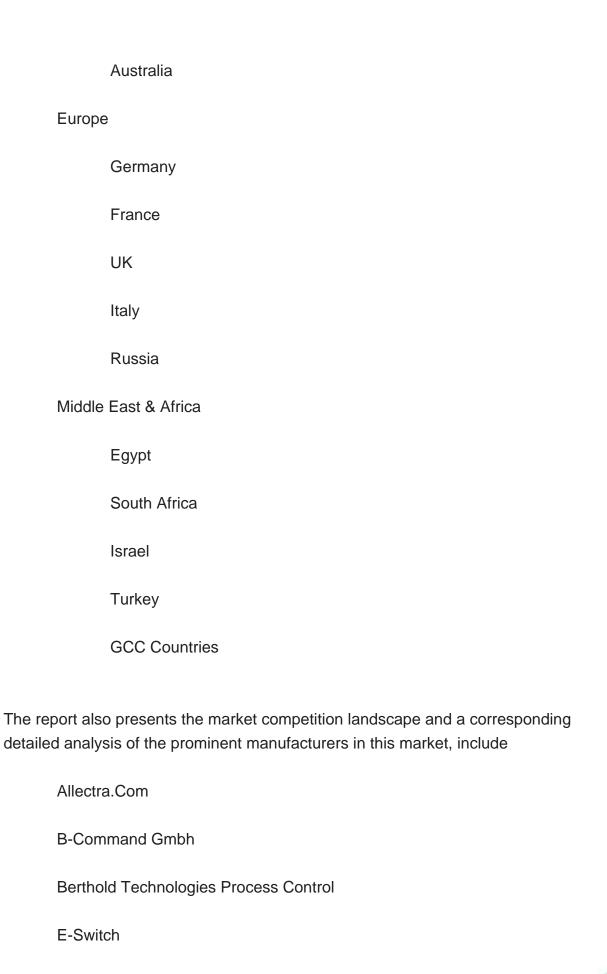




India

Southeast Asia







Flowline
Fluigent
Giovenzana International B.V
Helmholz Gmbh & Co. Kg
Honeywell Advanced Sensing Technologies
Imada
Iris Instruments
Knitter Switch
Lorch Schwei?technik
Marabu
Mayr
Murrelektronik
National Instruments
Nell Power Semiconductor Co. Ltd
People Ele. Appliance Group Co., Ltd
Precintia International
Prefamac Chocolate Machines N.V
Topworx
Wenzhou Sanhe Measuring Instrument Co., Ltd



## **Contents**

#### 1 SCOPE OF THE REPORT

- 1.1 Market Introduction
- 1.2 Years Considered
- 1.3 Research Objectives
- 1.4 Market Research Methodology
- 1.5 Research Process and Data Source
- 1.6 Economic Indicators
- 1.7 Currency Considered

### **2 EXECUTIVE SUMMARY**

- 2.1 World Market Overview
  - 2.1.1 Global Pull Switch Annual Sales 2017-2028
- 2.1.2 World Current & Future Analysis for Pull Switch by Geographic Region, 2017,
- 2022 & 2028
- 2.1.3 World Current & Future Analysis for Pull Switch by Country/Region, 2017, 2022& 2028
- 2.2 Pull Switch Segment by Type
  - 2.2.1 Monopolar
  - 2.2.2 Multipolar
- 2.3 Pull Switch Sales by Type
  - 2.3.1 Global Pull Switch Sales Market Share by Type (2017-2022)
  - 2.3.2 Global Pull Switch Revenue and Market Share by Type (2017-2022)
  - 2.3.3 Global Pull Switch Sale Price by Type (2017-2022)
- 2.4 Pull Switch Segment by Application
  - 2.4.1 Industry
  - 2.4.2 Power Industry
  - 2.4.3 Others
  - 2.4.4 Others
- 2.5 Pull Switch Sales by Application
  - 2.5.1 Global Pull Switch Sale Market Share by Application (2017-2022)
  - 2.5.2 Global Pull Switch Revenue and Market Share by Application (2017-2022)
  - 2.5.3 Global Pull Switch Sale Price by Application (2017-2022)

## 3 GLOBAL PULL SWITCH BY COMPANY



- 3.1 Global Pull Switch Breakdown Data by Company
  - 3.1.1 Global Pull Switch Annual Sales by Company (2020-2022)
  - 3.1.2 Global Pull Switch Sales Market Share by Company (2020-2022)
- 3.2 Global Pull Switch Annual Revenue by Company (2020-2022)
  - 3.2.1 Global Pull Switch Revenue by Company (2020-2022)
  - 3.2.2 Global Pull Switch Revenue Market Share by Company (2020-2022)
- 3.3 Global Pull Switch Sale Price by Company
- 3.4 Key Manufacturers Pull Switch Producing Area Distribution, Sales Area, Product Type
  - 3.4.1 Key Manufacturers Pull Switch Product Location Distribution
  - 3.4.2 Players Pull Switch Products Offered
- 3.5 Market Concentration Rate Analysis
  - 3.5.1 Competition Landscape Analysis
- 3.5.2 Concentration Ratio (CR3, CR5 and CR10) & (2020-2022)
- 3.6 New Products and Potential Entrants
- 3.7 Mergers & Acquisitions, Expansion

### 4 WORLD HISTORIC REVIEW FOR PULL SWITCH BY GEOGRAPHIC REGION

- 4.1 World Historic Pull Switch Market Size by Geographic Region (2017-2022)
  - 4.1.1 Global Pull Switch Annual Sales by Geographic Region (2017-2022)
  - 4.1.2 Global Pull Switch Annual Revenue by Geographic Region
- 4.2 World Historic Pull Switch Market Size by Country/Region (2017-2022)
  - 4.2.1 Global Pull Switch Annual Sales by Country/Region (2017-2022)
  - 4.2.2 Global Pull Switch Annual Revenue by Country/Region
- 4.3 Americas Pull Switch Sales Growth
- 4.4 APAC Pull Switch Sales Growth
- 4.5 Europe Pull Switch Sales Growth
- 4.6 Middle East & Africa Pull Switch Sales Growth

## **5 AMERICAS**

- 5.1 Americas Pull Switch Sales by Country
  - 5.1.1 Americas Pull Switch Sales by Country (2017-2022)
  - 5.1.2 Americas Pull Switch Revenue by Country (2017-2022)
- 5.2 Americas Pull Switch Sales by Type
- 5.3 Americas Pull Switch Sales by Application
- 5.4 United States
- 5.5 Canada



- 5.6 Mexico
- 5.7 Brazil

### 6 APAC

- 6.1 APAC Pull Switch Sales by Region
  - 6.1.1 APAC Pull Switch Sales by Region (2017-2022)
  - 6.1.2 APAC Pull Switch Revenue by Region (2017-2022)
- 6.2 APAC Pull Switch Sales by Type
- 6.3 APAC Pull Switch Sales by Application
- 6.4 China
- 6.5 Japan
- 6.6 South Korea
- 6.7 Southeast Asia
- 6.8 India
- 6.9 Australia
- 6.10 China Taiwan

#### **7 EUROPE**

- 7.1 Europe Pull Switch by Country
  - 7.1.1 Europe Pull Switch Sales by Country (2017-2022)
- 7.1.2 Europe Pull Switch Revenue by Country (2017-2022)
- 7.2 Europe Pull Switch Sales by Type
- 7.3 Europe Pull Switch Sales by Application
- 7.4 Germany
- 7.5 France
- 7.6 UK
- 7.7 Italy
- 7.8 Russia

### **8 MIDDLE EAST & AFRICA**

- 8.1 Middle East & Africa Pull Switch by Country
  - 8.1.1 Middle East & Africa Pull Switch Sales by Country (2017-2022)
  - 8.1.2 Middle East & Africa Pull Switch Revenue by Country (2017-2022)
- 8.2 Middle East & Africa Pull Switch Sales by Type
- 8.3 Middle East & Africa Pull Switch Sales by Application
- 8.4 Egypt



- 8.5 South Africa
- 8.6 Israel
- 8.7 Turkey
- 8.8 GCC Countries

## 9 MARKET DRIVERS, CHALLENGES AND TRENDS

- 9.1 Market Drivers & Growth Opportunities
- 9.2 Market Challenges & Risks
- 9.3 Industry Trends

#### 10 MANUFACTURING COST STRUCTURE ANALYSIS

- 10.1 Raw Material and Suppliers
- 10.2 Manufacturing Cost Structure Analysis of Pull Switch
- 10.3 Manufacturing Process Analysis of Pull Switch
- 10.4 Industry Chain Structure of Pull Switch

## 11 MARKETING, DISTRIBUTORS AND CUSTOMER

- 11.1 Sales Channel
  - 11.1.1 Direct Channels
  - 11.1.2 Indirect Channels
- 11.2 Pull Switch Distributors
- 11.3 Pull Switch Customer

## 12 WORLD FORECAST REVIEW FOR PULL SWITCH BY GEOGRAPHIC REGION

- 12.1 Global Pull Switch Market Size Forecast by Region
  - 12.1.1 Global Pull Switch Forecast by Region (2023-2028)
  - 12.1.2 Global Pull Switch Annual Revenue Forecast by Region (2023-2028)
- 12.2 Americas Forecast by Country
- 12.3 APAC Forecast by Region
- 12.4 Europe Forecast by Country
- 12.5 Middle East & Africa Forecast by Country
- 12.6 Global Pull Switch Forecast by Type
- 12.7 Global Pull Switch Forecast by Application

## 13 KEY PLAYERS ANALYSIS



- 13.1 Allectra.Com
  - 13.1.1 Allectra.Com Company Information
  - 13.1.2 Allectra.Com Pull Switch Product Offered
  - 13.1.3 Allectra.Com Pull Switch Sales, Revenue, Price and Gross Margin (2020-2022)
  - 13.1.4 Allectra.Com Main Business Overview
  - 13.1.5 Allectra.Com Latest Developments
- 13.2 B-Command Gmbh
  - 13.2.1 B-Command Gmbh Company Information
  - 13.2.2 B-Command Gmbh Pull Switch Product Offered
- 13.2.3 B-Command Gmbh Pull Switch Sales, Revenue, Price and Gross Margin (2020-2022)
  - 13.2.4 B-Command Gmbh Main Business Overview
  - 13.2.5 B-Command Gmbh Latest Developments
- 13.3 Berthold Technologies Process Control
  - 13.3.1 Berthold Technologies Process Control Company Information
  - 13.3.2 Berthold Technologies Process Control Pull Switch Product Offered
- 13.3.3 Berthold Technologies Process Control Pull Switch Sales, Revenue, Price and Gross Margin (2020-2022)
  - 13.3.4 Berthold Technologies Process Control Main Business Overview
  - 13.3.5 Berthold Technologies Process Control Latest Developments
- 13.4 E-Switch
  - 13.4.1 E-Switch Company Information
  - 13.4.2 E-Switch Pull Switch Product Offered
  - 13.4.3 E-Switch Pull Switch Sales, Revenue, Price and Gross Margin (2020-2022)
  - 13.4.4 E-Switch Main Business Overview
- 13.4.5 E-Switch Latest Developments
- 13.5 Flowline
  - 13.5.1 Flowline Company Information
  - 13.5.2 Flowline Pull Switch Product Offered
  - 13.5.3 Flowline Pull Switch Sales, Revenue, Price and Gross Margin (2020-2022)
  - 13.5.4 Flowline Main Business Overview
  - 13.5.5 Flowline Latest Developments
- 13.6 Fluigent
  - 13.6.1 Fluigent Company Information
  - 13.6.2 Fluigent Pull Switch Product Offered
  - 13.6.3 Fluigent Pull Switch Sales, Revenue, Price and Gross Margin (2020-2022)
  - 13.6.4 Fluigent Main Business Overview
- 13.6.5 Fluigent Latest Developments



- 13.7 Giovenzana International B.V
  - 13.7.1 Giovenzana International B.V Company Information
  - 13.7.2 Giovenzana International B.V Pull Switch Product Offered
- 13.7.3 Giovenzana International B.V Pull Switch Sales, Revenue, Price and Gross Margin (2020-2022)
  - 13.7.4 Giovenzana International B.V Main Business Overview
  - 13.7.5 Giovenzana International B.V Latest Developments
- 13.8 Helmholz Gmbh & Co. Kg
  - 13.8.1 Helmholz Gmbh & Co. Kg Company Information
  - 13.8.2 Helmholz Gmbh & Co. Kg Pull Switch Product Offered
- 13.8.3 Helmholz Gmbh & Co. Kg Pull Switch Sales, Revenue, Price and Gross Margin (2020-2022)
  - 13.8.4 Helmholz Gmbh & Co. Kg Main Business Overview
  - 13.8.5 Helmholz Gmbh & Co. Kg Latest Developments
- 13.9 Honeywell Advanced Sensing Technologies
  - 13.9.1 Honeywell Advanced Sensing Technologies Company Information
  - 13.9.2 Honeywell Advanced Sensing Technologies Pull Switch Product Offered
- 13.9.3 Honeywell Advanced Sensing Technologies Pull Switch Sales, Revenue, Price and Gross Margin (2020-2022)
  - 13.9.4 Honeywell Advanced Sensing Technologies Main Business Overview
  - 13.9.5 Honeywell Advanced Sensing Technologies Latest Developments
- 13.10 Imada
  - 13.10.1 Imada Company Information
  - 13.10.2 Imada Pull Switch Product Offered
  - 13.10.3 Imada Pull Switch Sales, Revenue, Price and Gross Margin (2020-2022)
  - 13.10.4 Imada Main Business Overview
  - 13.10.5 Imada Latest Developments
- 13.11 Iris Instruments
  - 13.11.1 Iris Instruments Company Information
  - 13.11.2 Iris Instruments Pull Switch Product Offered
- 13.11.3 Iris Instruments Pull Switch Sales, Revenue, Price and Gross Margin (2020-2022)
  - 13.11.4 Iris Instruments Main Business Overview
  - 13.11.5 Iris Instruments Latest Developments
- 13.12 Knitter Switch
  - 13.12.1 Knitter Switch Company Information
  - 13.12.2 Knitter Switch Pull Switch Product Offered
- 13.12.3 Knitter Switch Pull Switch Sales, Revenue, Price and Gross Margin (2020-2022)



- 13.12.4 Knitter Switch Main Business Overview
- 13.12.5 Knitter Switch Latest Developments
- 13.13 Lorch Schwei?technik
  - 13.13.1 Lorch Schwei?technik Company Information
  - 13.13.2 Lorch Schwei?technik Pull Switch Product Offered
- 13.13.3 Lorch Schwei?technik Pull Switch Sales, Revenue, Price and Gross Margin (2020-2022)
  - 13.13.4 Lorch Schwei?technik Main Business Overview
  - 13.13.5 Lorch Schwei?technik Latest Developments
- 13.14 Marabu
  - 13.14.1 Marabu Company Information
- 13.14.2 Marabu Pull Switch Product Offered
- 13.14.3 Marabu Pull Switch Sales, Revenue, Price and Gross Margin (2020-2022)
- 13.14.4 Marabu Main Business Overview
- 13.14.5 Marabu Latest Developments
- 13.15 Mayr
  - 13.15.1 Mayr Company Information
  - 13.15.2 Mayr Pull Switch Product Offered
  - 13.15.3 Mayr Pull Switch Sales, Revenue, Price and Gross Margin (2020-2022)
  - 13.15.4 Mayr Main Business Overview
  - 13.15.5 Mayr Latest Developments
- 13.16 Murrelektronik
  - 13.16.1 Murrelektronik Company Information
  - 13.16.2 Murrelektronik Pull Switch Product Offered
- 13.16.3 Murrelektronik Pull Switch Sales, Revenue, Price and Gross Margin (2020-2022)
  - 13.16.4 Murrelektronik Main Business Overview
  - 13.16.5 Murrelektronik Latest Developments
- 13.17 National Instruments
  - 13.17.1 National Instruments Company Information
  - 13.17.2 National Instruments Pull Switch Product Offered
- 13.17.3 National Instruments Pull Switch Sales, Revenue, Price and Gross Margin (2020-2022)
  - 13.17.4 National Instruments Main Business Overview
  - 13.17.5 National Instruments Latest Developments
- 13.18 Nell Power Semiconductor Co. Ltd
- 13.18.1 Nell Power Semiconductor Co. Ltd Company Information
- 13.18.2 Nell Power Semiconductor Co. Ltd Pull Switch Product Offered
- 13.18.3 Nell Power Semiconductor Co. Ltd Pull Switch Sales, Revenue, Price and



## Gross Margin (2020-2022)

- 13.18.4 Nell Power Semiconductor Co. Ltd Main Business Overview
- 13.18.5 Nell Power Semiconductor Co. Ltd Latest Developments
- 13.19 People Ele. Appliance Group Co., Ltd
- 13.19.1 People Ele. Appliance Group Co., Ltd Company Information
- 13.19.2 People Ele. Appliance Group Co., Ltd Pull Switch Product Offered
- 13.19.3 People Ele. Appliance Group Co., Ltd Pull Switch Sales, Revenue, Price and Gross Margin (2020-2022)
  - 13.19.4 People Ele. Appliance Group Co., Ltd Main Business Overview
- 13.19.5 People Ele. Appliance Group Co., Ltd Latest Developments
- 13.20 Precintia International
  - 13.20.1 Precintia International Company Information
  - 13.20.2 Precintia International Pull Switch Product Offered
- 13.20.3 Precintia International Pull Switch Sales, Revenue, Price and Gross Margin (2020-2022)
  - 13.20.4 Precintia International Main Business Overview
  - 13.20.5 Precintia International Latest Developments
- 13.21 Prefamac Chocolate Machines N.V
- 13.21.1 Prefamac Chocolate Machines N.V Company Information
- 13.21.2 Prefamac Chocolate Machines N.V Pull Switch Product Offered
- 13.21.3 Prefamac Chocolate Machines N.V Pull Switch Sales, Revenue, Price and Gross Margin (2020-2022)
  - 13.21.4 Prefamac Chocolate Machines N.V Main Business Overview
- 13.21.5 Prefamac Chocolate Machines N.V Latest Developments
- 13.22 Topworx
  - 13.22.1 Topworx Company Information
  - 13.22.2 Topworx Pull Switch Product Offered
  - 13.22.3 Topworx Pull Switch Sales, Revenue, Price and Gross Margin (2020-2022)
  - 13.22.4 Topworx Main Business Overview
  - 13.22.5 Topworx Latest Developments
- 13.23 Wenzhou Sanhe Measuring Instrument Co., Ltd
  - 13.23.1 Wenzhou Sanhe Measuring Instrument Co., Ltd Company Information
  - 13.23.2 Wenzhou Sanhe Measuring Instrument Co., Ltd Pull Switch Product Offered
- 13.23.3 Wenzhou Sanhe Measuring Instrument Co., Ltd Pull Switch Sales, Revenue, Price and Gross Margin (2020-2022)
  - 13.23.4 Wenzhou Sanhe Measuring Instrument Co., Ltd Main Business Overview
  - 13.23.5 Wenzhou Sanhe Measuring Instrument Co., Ltd Latest Developments

## 14 RESEARCH FINDINGS AND CONCLUSION



# **List Of Tables**

### LIST OF TABLES

- Table 1. Pull Switch Annual Sales CAGR by Geographic Region (2017, 2022 & 2028) & (\$ millions)
- Table 2. Pull Switch Annual Sales CAGR by Country/Region (2017, 2022 & 2028) & (\$ millions)
- Table 3. Major Players of Monopolar
- Table 4. Major Players of Multipolar
- Table 5. Global Pull Switch Sales by Type (2017-2022) & (Units)
- Table 6. Global Pull Switch Sales Market Share by Type (2017-2022)
- Table 7. Global Pull Switch Revenue by Type (2017-2022) & (\$ million)
- Table 8. Global Pull Switch Revenue Market Share by Type (2017-2022)
- Table 9. Global Pull Switch Sale Price by Type (2017-2022) & (US\$/Unit)
- Table 10. Global Pull Switch Sales by Application (2017-2022) & (Units)
- Table 11. Global Pull Switch Sales Market Share by Application (2017-2022)
- Table 12. Global Pull Switch Revenue by Application (2017-2022)
- Table 13. Global Pull Switch Revenue Market Share by Application (2017-2022)
- Table 14. Global Pull Switch Sale Price by Application (2017-2022) & (US\$/Unit)
- Table 15. Global Pull Switch Sales by Company (2020-2022) & (Units)
- Table 16. Global Pull Switch Sales Market Share by Company (2020-2022)
- Table 17. Global Pull Switch Revenue by Company (2020-2022) (\$ Millions)
- Table 18. Global Pull Switch Revenue Market Share by Company (2020-2022)
- Table 19. Global Pull Switch Sale Price by Company (2020-2022) & (US\$/Unit)
- Table 20. Key Manufacturers Pull Switch Producing Area Distribution and Sales Area
- Table 21. Players Pull Switch Products Offered
- Table 22. Pull Switch Concentration Ratio (CR3, CR5 and CR10) & (2020-2022)
- Table 23. New Products and Potential Entrants
- Table 24. Mergers & Acquisitions, Expansion
- Table 25. Global Pull Switch Sales by Geographic Region (2017-2022) & (Units)
- Table 26. Global Pull Switch Sales Market Share Geographic Region (2017-2022)
- Table 27. Global Pull Switch Revenue by Geographic Region (2017-2022) & (\$ millions)
- Table 28. Global Pull Switch Revenue Market Share by Geographic Region (2017-2022)
- Table 29. Global Pull Switch Sales by Country/Region (2017-2022) & (Units)
- Table 30. Global Pull Switch Sales Market Share by Country/Region (2017-2022)
- Table 31. Global Pull Switch Revenue by Country/Region (2017-2022) & (\$ millions)
- Table 32. Global Pull Switch Revenue Market Share by Country/Region (2017-2022)



- Table 33. Americas Pull Switch Sales by Country (2017-2022) & (Units)
- Table 34. Americas Pull Switch Sales Market Share by Country (2017-2022)
- Table 35. Americas Pull Switch Revenue by Country (2017-2022) & (\$ Millions)
- Table 36. Americas Pull Switch Revenue Market Share by Country (2017-2022)
- Table 37. Americas Pull Switch Sales by Type (2017-2022) & (Units)
- Table 38. Americas Pull Switch Sales Market Share by Type (2017-2022)
- Table 39. Americas Pull Switch Sales by Application (2017-2022) & (Units)
- Table 40. Americas Pull Switch Sales Market Share by Application (2017-2022)
- Table 41. APAC Pull Switch Sales by Region (2017-2022) & (Units)
- Table 42. APAC Pull Switch Sales Market Share by Region (2017-2022)
- Table 43. APAC Pull Switch Revenue by Region (2017-2022) & (\$ Millions)
- Table 44. APAC Pull Switch Revenue Market Share by Region (2017-2022)
- Table 45. APAC Pull Switch Sales by Type (2017-2022) & (Units)
- Table 46. APAC Pull Switch Sales Market Share by Type (2017-2022)
- Table 47. APAC Pull Switch Sales by Application (2017-2022) & (Units)
- Table 48. APAC Pull Switch Sales Market Share by Application (2017-2022)
- Table 49. Europe Pull Switch Sales by Country (2017-2022) & (Units)
- Table 50. Europe Pull Switch Sales Market Share by Country (2017-2022)
- Table 51. Europe Pull Switch Revenue by Country (2017-2022) & (\$ Millions)
- Table 52. Europe Pull Switch Revenue Market Share by Country (2017-2022)
- Table 53. Europe Pull Switch Sales by Type (2017-2022) & (Units)
- Table 54. Europe Pull Switch Sales Market Share by Type (2017-2022)
- Table 55. Europe Pull Switch Sales by Application (2017-2022) & (Units)
- Table 56. Europe Pull Switch Sales Market Share by Application (2017-2022)
- Table 57. Middle East & Africa Pull Switch Sales by Country (2017-2022) & (Units)
- Table 58. Middle East & Africa Pull Switch Sales Market Share by Country (2017-2022)
- Table 59. Middle East & Africa Pull Switch Revenue by Country (2017-2022) & (\$ Millions)
- Table 60. Middle East & Africa Pull Switch Revenue Market Share by Country (2017-2022)
- Table 61. Middle East & Africa Pull Switch Sales by Type (2017-2022) & (Units)
- Table 62. Middle East & Africa Pull Switch Sales Market Share by Type (2017-2022)
- Table 63. Middle East & Africa Pull Switch Sales by Application (2017-2022) & (Units)
- Table 64. Middle East & Africa Pull Switch Sales Market Share by Application (2017-2022)
- Table 65. Key Market Drivers & Growth Opportunities of Pull Switch
- Table 66. Key Market Challenges & Risks of Pull Switch
- Table 67. Key Industry Trends of Pull Switch
- Table 68. Pull Switch Raw Material



- Table 69. Key Suppliers of Raw Materials
- Table 70. Pull Switch Distributors List
- Table 71. Pull Switch Customer List
- Table 72. Global Pull Switch Sales Forecast by Region (2023-2028) & (Units)
- Table 73. Global Pull Switch Sales Market Forecast by Region
- Table 74. Global Pull Switch Revenue Forecast by Region (2023-2028) & (\$ millions)
- Table 75. Global Pull Switch Revenue Market Share Forecast by Region (2023-2028)
- Table 76. Americas Pull Switch Sales Forecast by Country (2023-2028) & (Units)
- Table 77. Americas Pull Switch Revenue Forecast by Country (2023-2028) & (\$ millions)
- Table 78. APAC Pull Switch Sales Forecast by Region (2023-2028) & (Units)
- Table 79. APAC Pull Switch Revenue Forecast by Region (2023-2028) & (\$ millions)
- Table 80. Europe Pull Switch Sales Forecast by Country (2023-2028) & (Units)
- Table 81. Europe Pull Switch Revenue Forecast by Country (2023-2028) & (\$ millions)
- Table 82. Middle East & Africa Pull Switch Sales Forecast by Country (2023-2028) & (Units)
- Table 83. Middle East & Africa Pull Switch Revenue Forecast by Country (2023-2028) & (\$ millions)
- Table 84. Global Pull Switch Sales Forecast by Type (2023-2028) & (Units)
- Table 85. Global Pull Switch Sales Market Share Forecast by Type (2023-2028)
- Table 86. Global Pull Switch Revenue Forecast by Type (2023-2028) & (\$ Millions)
- Table 87. Global Pull Switch Revenue Market Share Forecast by Type (2023-2028)
- Table 88. Global Pull Switch Sales Forecast by Application (2023-2028) & (Units)
- Table 89. Global Pull Switch Sales Market Share Forecast by Application (2023-2028)
- Table 90. Global Pull Switch Revenue Forecast by Application (2023-2028) & (\$ Millions)
- Table 91. Global Pull Switch Revenue Market Share Forecast by Application (2023-2028)
- Table 92. Allectra.Com Basic Information, Pull Switch Manufacturing Base, Sales Area and Its Competitors
- Table 93. Allectra.Com Pull Switch Product Offered
- Table 94. Allectra.Com Pull Switch Sales (Units), Revenue (\$ Million), Price (US\$/Unit) and Gross Margin (2020-2022)
- Table 95. Allectra.Com Main Business
- Table 96. Allectra. Com Latest Developments
- Table 97. B-Command Gmbh Basic Information, Pull Switch Manufacturing Base, Sales Area and Its Competitors
- Table 98. B-Command Gmbh Pull Switch Product Offered
- Table 99. B-Command Gmbh Pull Switch Sales (Units), Revenue (\$ Million), Price



(US\$/Unit) and Gross Margin (2020-2022)

Table 100. B-Command Gmbh Main Business

Table 101. B-Command Gmbh Latest Developments

Table 102. Berthold Technologies Process Control Basic Information, Pull Switch

Manufacturing Base, Sales Area and Its Competitors

Table 103. Berthold Technologies Process Control Pull Switch Product Offered

Table 104. Berthold Technologies Process Control Pull Switch Sales (Units), Revenue

(\$ Million), Price (US\$/Unit) and Gross Margin (2020-2022)

Table 105. Berthold Technologies Process Control Main Business

Table 106. Berthold Technologies Process Control Latest Developments

Table 107. E-Switch Basic Information, Pull Switch Manufacturing Base, Sales Area and Its Competitors

Table 108. E-Switch Pull Switch Product Offered

Table 109. E-Switch Pull Switch Sales (Units), Revenue (\$ Million), Price (US\$/Unit)

and Gross Margin (2020-2022)

Table 110. E-Switch Main Business

Table 111. E-Switch Latest Developments

Table 112. Flowline Basic Information, Pull Switch Manufacturing Base, Sales Area and Its Competitors

Table 113. Flowline Pull Switch Product Offered

Table 114. Flowline Pull Switch Sales (Units), Revenue (\$ Million), Price (US\$/Unit) and Gross Margin (2020-2022)

Table 115. Flowline Main Business

Table 116. Flowline Latest Developments

Table 117. Fluigent Basic Information, Pull Switch Manufacturing Base, Sales Area and Its Competitors

Table 118. Fluigent Pull Switch Product Offered

Table 119. Fluigent Pull Switch Sales (Units), Revenue (\$ Million), Price (US\$/Unit) and Gross Margin (2020-2022)

Table 120. Fluigent Main Business

Table 121. Fluigent Latest Developments

Table 122. Giovenzana International B.V Basic Information, Pull Switch Manufacturing

Base, Sales Area and Its Competitors

Table 123. Giovenzana International B.V Pull Switch Product Offered

Table 124. Giovenzana International B.V Pull Switch Sales (Units), Revenue (\$ Million),

Price (US\$/Unit) and Gross Margin (2020-2022)

Table 125. Giovenzana International B.V Main Business

Table 126. Giovenzana International B.V Latest Developments

Table 127. Helmholz Gmbh & Co. Kg Basic Information, Pull Switch Manufacturing



Base, Sales Area and Its Competitors

Table 128. Helmholz Gmbh & Co. Kg Pull Switch Product Offered

Table 129. Helmholz Gmbh & Co. Kg Pull Switch Sales (Units), Revenue (\$ Million),

Price (US\$/Unit) and Gross Margin (2020-2022)

Table 130. Helmholz Gmbh & Co. Kg Main Business

Table 131. Helmholz Gmbh & Co. Kg Latest Developments

Table 132. Honeywell Advanced Sensing Technologies Basic Information, Pull Switch

Manufacturing Base, Sales Area and Its Competitors

Table 133. Honeywell Advanced Sensing Technologies Pull Switch Product Offered

Table 134. Honeywell Advanced Sensing Technologies Pull Switch Sales (Units),

Revenue (\$ Million), Price (US\$/Unit) and Gross Margin (2020-2022)

Table 135. Honeywell Advanced Sensing Technologies Main Business

Table 136. Honeywell Advanced Sensing Technologies Latest Developments

Table 137. Imada Basic Information, Pull Switch Manufacturing Base, Sales Area and Its Competitors

Table 138. Imada Pull Switch Product Offered

Table 139. Imada Pull Switch Sales (Units), Revenue (\$ Million), Price (US\$/Unit) and

Gross Margin (2020-2022)

Table 140. Imada Main Business

Table 141. Imada Latest Developments

Table 142. Iris Instruments Basic Information, Pull Switch Manufacturing Base, Sales Area and Its Competitors

Table 143. Iris Instruments Pull Switch Product Offered

Table 144. Iris Instruments Pull Switch Sales (Units), Revenue (\$ Million), Price

(US\$/Unit) and Gross Margin (2020-2022)

Table 145. Iris Instruments Main Business

Table 146. Iris Instruments Latest Developments

Table 147. Knitter Switch Basic Information, Pull Switch Manufacturing Base, Sales

Area and Its Competitors

Table 148. Knitter Switch Pull Switch Product Offered

Table 149. Knitter Switch Pull Switch Sales (Units), Revenue (\$ Million), Price

(US\$/Unit) and Gross Margin (2020-2022)

Table 150. Knitter Switch Main Business

Table 151. Knitter Switch Latest Developments

Table 152. Lorch Schwei?technik Basic Information, Pull Switch Manufacturing Base,

Sales Area and Its Competitors

Table 153. Lorch Schwei?technik Pull Switch Product Offered

Table 154. Lorch Schwei?technik Pull Switch Sales (Units), Revenue (\$ Million), Price

(US\$/Unit) and Gross Margin (2020-2022)



Table 155. Lorch Schwei?technik Main Business

Table 156. Lorch Schwei?technik Latest Developments

Table 157. Marabu Basic Information, Pull Switch Manufacturing Base, Sales Area and Its Competitors

Table 158. Marabu Pull Switch Product Offered

Table 159. Marabu Pull Switch Sales (Units), Revenue (\$ Million), Price (US\$/Unit) and Gross Margin (2020-2022)

Table 160. Marabu Main Business

Table 161. Marabu Latest Developments

Table 162. Mayr Basic Information, Pull Switch Manufacturing Base, Sales Area and Its Competitors

Table 163. Mayr Pull Switch Product Offered

Table 164. Mayr Pull Switch Sales (Units), Revenue (\$ Million), Price (US\$/Unit) and Gross Margin (2020-2022)

Table 165. Mayr Main Business

Table 166. Mayr Latest Developments

Table 167. Murrelektronik Basic Information, Pull Switch Manufacturing Base, Sales Area and Its Competitors

Table 168. Murrelektronik Pull Switch Product Offered

Table 169. Murrelektronik Pull Switch Sales (Units), Revenue (\$ Million), Price

(US\$/Unit) and Gross Margin (2020-2022)

Table 170. Murrelektronik Main Business

Table 171. Murrelektronik Latest Developments

Table 172. National Instruments Basic Information, Pull Switch Manufacturing Base,

Sales Area and Its Competitors

Table 173. National Instruments Pull Switch Product Offered

Table 174. National Instruments Pull Switch Sales (Units), Revenue (\$ Million), Price (US\$/Unit) and Gross Margin (2020-2022)

Table 175. National Instruments Main Business

Table 176. National Instruments Latest Developments

Table 177. Nell Power Semiconductor Co. Ltd Basic Information, Pull Switch

Manufacturing Base, Sales Area and Its Competitors

Table 178. Nell Power Semiconductor Co. Ltd Pull Switch Product Offered

Table 179. Nell Power Semiconductor Co. Ltd Pull Switch Sales (Units), Revenue (\$

Million), Price (US\$/Unit) and Gross Margin (2020-2022)

Table 180. Nell Power Semiconductor Co. Ltd Main Business

Table 181. Nell Power Semiconductor Co. Ltd Latest Developments

Table 182. People Ele. Appliance Group Co., Ltd Basic Information, Pull Switch

Manufacturing Base, Sales Area and Its Competitors



Table 183. People Ele. Appliance Group Co., Ltd Pull Switch Product Offered

Table 184. People Ele. Appliance Group Co., Ltd Pull Switch Sales (Units), Revenue (\$

Million), Price (US\$/Unit) and Gross Margin (2020-2022)

Table 185. People Ele. Appliance Group Co., Ltd Main Business

Table 186. People Ele. Appliance Group Co., Ltd Latest Developments

Table 187. Precintia International Basic Information, Pull Switch Manufacturing Base,

Sales Area and Its Competitors

Table 188. Precintia International Pull Switch Product Offered

Table 189. Precintia International Pull Switch Sales (Units), Revenue (\$ Million), Price

(US\$/Unit) and Gross Margin (2020-2022)

Table 190. Precintia International Main Business

Table 191. Precintia International Latest Developments

Table 192. Prefamac Chocolate Machines N.V Basic Information, Pull Switch

Manufacturing Base, Sales Area and Its Competitors

Table 193. Prefamac Chocolate Machines N.V Pull Switch Product Offered

Table 194. Prefamac Chocolate Machines N.V Pull Switch Sales (Units), Revenue (\$

Million), Price (US\$/Unit) and Gross Margin (2020-2022)

Table 195. Prefamac Chocolate Machines N.V Main Business

Table 196. Prefamac Chocolate Machines N.V Latest Developments

Table 197. Topworx Basic Information, Pull Switch Manufacturing Base, Sales Area and Its Competitors

Table 198. Topworx Pull Switch Product Offered

Table 199. Topworx Pull Switch Sales (Units), Revenue (\$ Million), Price (US\$/Unit) and

Gross Margin (2020-2022)

Table 200. Topworx Main Business

Table 201. Topworx Latest Developments

Table 202. Wenzhou Sanhe Measuring Instrument Co., Ltd Basic Information, Pull

Switch Manufacturing Base, Sales Area and Its Competitors

Table 203. Wenzhou Sanhe Measuring Instrument Co., Ltd Pull Switch Product Offered

Table 204. Wenzhou Sanhe Measuring Instrument Co., Ltd Pull Switch Sales (Units),

Revenue (\$ Million), Price (US\$/Unit) and Gross Margin (2020-2022)

Table 205. Wenzhou Sanhe Measuring Instrument Co., Ltd Main Business

Table 206. Wenzhou Sanhe Measuring Instrument Co., Ltd Latest Developments



# **List Of Figures**

### LIST OF FIGURES

- Figure 1. Picture of Pull Switch
- Figure 2. Pull Switch Report Years Considered
- Figure 3. Research Objectives
- Figure 4. Research Methodology
- Figure 5. Research Process and Data Source
- Figure 6. Global Pull Switch Sales Growth Rate 2017-2028 (Units)
- Figure 7. Global Pull Switch Revenue Growth Rate 2017-2028 (\$ Millions)
- Figure 8. Pull Switch Sales by Region (2021 & 2028) & (\$ millions)
- Figure 9. Product Picture of Monopolar
- Figure 10. Product Picture of Multipolar
- Figure 11. Global Pull Switch Sales Market Share by Type in 2021
- Figure 12. Global Pull Switch Revenue Market Share by Type (2017-2022)
- Figure 13. Pull Switch Consumed in Industry
- Figure 14. Global Pull Switch Market: Industry (2017-2022) & (Units)
- Figure 15. Pull Switch Consumed in Power Industry
- Figure 16. Global Pull Switch Market: Power Industry (2017-2022) & (Units)
- Figure 17. Pull Switch Consumed in Others
- Figure 18. Global Pull Switch Market: Others (2017-2022) & (Units)
- Figure 19. Pull Switch Consumed in Others
- Figure 20. Global Pull Switch Market: Others (2017-2022) & (Units)
- Figure 21. Global Pull Switch Sales Market Share by Application (2017-2022)
- Figure 22. Global Pull Switch Revenue Market Share by Application in 2021
- Figure 23. Pull Switch Revenue Market by Company in 2021 (\$ Million)
- Figure 24. Global Pull Switch Revenue Market Share by Company in 2021
- Figure 25. Global Pull Switch Sales Market Share by Geographic Region (2017-2022)
- Figure 26. Global Pull Switch Revenue Market Share by Geographic Region in 2021
- Figure 27. Global Pull Switch Sales Market Share by Region (2017-2022)
- Figure 28. Global Pull Switch Revenue Market Share by Country/Region in 2021
- Figure 29. Americas Pull Switch Sales 2017-2022 (Units)
- Figure 30. Americas Pull Switch Revenue 2017-2022 (\$ Millions)
- Figure 31. APAC Pull Switch Sales 2017-2022 (Units)
- Figure 32. APAC Pull Switch Revenue 2017-2022 (\$ Millions)
- Figure 33. Europe Pull Switch Sales 2017-2022 (Units)
- Figure 34. Europe Pull Switch Revenue 2017-2022 (\$ Millions)
- Figure 35. Middle East & Africa Pull Switch Sales 2017-2022 (Units)



- Figure 36. Middle East & Africa Pull Switch Revenue 2017-2022 (\$ Millions)
- Figure 37. Americas Pull Switch Sales Market Share by Country in 2021
- Figure 38. Americas Pull Switch Revenue Market Share by Country in 2021
- Figure 39. United States Pull Switch Revenue Growth 2017-2022 (\$ Millions)
- Figure 40. Canada Pull Switch Revenue Growth 2017-2022 (\$ Millions)
- Figure 41. Mexico Pull Switch Revenue Growth 2017-2022 (\$ Millions)
- Figure 42. Brazil Pull Switch Revenue Growth 2017-2022 (\$ Millions)
- Figure 43. APAC Pull Switch Sales Market Share by Region in 2021
- Figure 44. APAC Pull Switch Revenue Market Share by Regions in 2021
- Figure 45. China Pull Switch Revenue Growth 2017-2022 (\$ Millions)
- Figure 46. Japan Pull Switch Revenue Growth 2017-2022 (\$ Millions)
- Figure 47. South Korea Pull Switch Revenue Growth 2017-2022 (\$ Millions)
- Figure 48. Southeast Asia Pull Switch Revenue Growth 2017-2022 (\$ Millions)
- Figure 49. India Pull Switch Revenue Growth 2017-2022 (\$ Millions)
- Figure 50. Australia Pull Switch Revenue Growth 2017-2022 (\$ Millions)
- Figure 51. Europe Pull Switch Sales Market Share by Country in 2021
- Figure 52. Europe Pull Switch Revenue Market Share by Country in 2021
- Figure 53. Germany Pull Switch Revenue Growth 2017-2022 (\$ Millions)
- Figure 54. France Pull Switch Revenue Growth 2017-2022 (\$ Millions)
- Figure 55. UK Pull Switch Revenue Growth 2017-2022 (\$ Millions)
- Figure 56. Italy Pull Switch Revenue Growth 2017-2022 (\$ Millions)
- Figure 57. Russia Pull Switch Revenue Growth 2017-2022 (\$ Millions)
- Figure 58. Middle East & Africa Pull Switch Sales Market Share by Country in 2021
- Figure 59. Middle East & Africa Pull Switch Revenue Market Share by Country in 2021
- Figure 60. Egypt Pull Switch Revenue Growth 2017-2022 (\$ Millions)
- Figure 61. South Africa Pull Switch Revenue Growth 2017-2022 (\$ Millions)
- Figure 62. Israel Pull Switch Revenue Growth 2017-2022 (\$ Millions)
- Figure 63. Turkey Pull Switch Revenue Growth 2017-2022 (\$ Millions)
- Figure 64. GCC Country Pull Switch Revenue Growth 2017-2022 (\$ Millions)
- Figure 65. Manufacturing Cost Structure Analysis of Pull Switch in 2021
- Figure 66. Manufacturing Process Analysis of Pull Switch
- Figure 67. Industry Chain Structure of Pull Switch
- Figure 68. Channels of Distribution
- Figure 69. Distributors Profiles



## I would like to order

Product name: Global Pull Switch Market Growth 2022-2028

Product link: https://marketpublishers.com/r/G57F49FF1106EN.html

Price: US\$ 3,660.00 (Single User License / Electronic Delivery)

If you want to order Corporate License or Hard Copy, please, contact our Customer

Service:

info@marketpublishers.com

# **Payment**

To pay by Credit Card (Visa, MasterCard, American Express, PayPal), please, click button on product page <a href="https://marketpublishers.com/r/G57F49FF1106EN.html">https://marketpublishers.com/r/G57F49FF1106EN.html</a>

To pay by Wire Transfer, please, fill in your contact details in the form below:

First name:	
Last name:	
Email:	
Company:	
Address:	
City:	
Zip code:	
Country:	
Tel:	
Fax:	
Your message:	
	**All fields are required
	Custumer signature

Please, note that by ordering from marketpublishers.com you are agreeing to our Terms & Conditions at <a href="https://marketpublishers.com/docs/terms.html">https://marketpublishers.com/docs/terms.html</a>

To place an order via fax simply print this form, fill in the information below and fax the completed form to +44 20 7900 3970