

# **Global PTZ Cameras Market Growth 2024-2030**

https://marketpublishers.com/r/G4EE95B83273EN.html

Date: January 2024

Pages: 151

Price: US\$ 3,660.00 (Single User License)

ID: G4EE95B83273EN

# **Abstracts**

The report requires updating with new data and is sent in 48 hours after order is placed.

According to our LPI (LP Information) latest study, the global PTZ Cameras market size was valued at US\$ 1448.4 million in 2023. With growing demand in downstream market, the PTZ Cameras is forecast to a readjusted size of US\$ 3766.1 million by 2030 with a CAGR of 14.6% during review period.

The research report highlights the growth potential of the global PTZ Cameras market. PTZ Cameras are expected to show stable growth in the future market. However, product differentiation, reducing costs, and supply chain optimization remain crucial for the widespread adoption of PTZ Cameras. Market players need to invest in research and development, forge strategic partnerships, and align their offerings with evolving consumer preferences to capitalize on the immense opportunities presented by the PTZ Cameras market.

A pantiltzoom camera (PTZ camera) is a camera that is capable of remote directional and zoom control. PTZ cameras make it possible to monitor large areas with a single security camera. The pan-tilt module allows you to remotely control the viewing area. Their mobile apps even give you remote control of your PTZ camera from anywhere in the world. The optical zoom feature provides the ability to focus on fine details like faces or license plates.

United States is the largest PTZ Cameras market with about 25% market share. China is follower, accounting for about 24% market share.

The key players are AXIS, Hikvision, FLIR, Panasonic, Wolfowitz, Logitech, Dahua Technology, Canon, Bosch Security Systems, Honeywell, Sony, Vaddio, Infinova, YAAN, Bolin Technology, ACTi, Pelco, Videotec, MOBOTIX, Vicon, Avonic, Marshall,



CP PLUS etc. Top 3 companies occupied about 34% market share.

## Key Features:

The report on PTZ Cameras market reflects various aspects and provide valuable insights into the industry.

Market Size and Growth: The research report provide an overview of the current size and growth of the PTZ Cameras market. It may include historical data, market segmentation by Type (e.g., HD PTZ Cameras, Full HD PTZ Cameras), and regional breakdowns.

Market Drivers and Challenges: The report can identify and analyse the factors driving the growth of the PTZ Cameras market, such as government regulations, environmental concerns, technological advancements, and changing consumer preferences. It can also highlight the challenges faced by the industry, including infrastructure limitations, range anxiety, and high upfront costs.

Competitive Landscape: The research report provides analysis of the competitive landscape within the PTZ Cameras market. It includes profiles of key players, their market share, strategies, and product offerings. The report can also highlight emerging players and their potential impact on the market.

Technological Developments: The research report can delve into the latest technological developments in the PTZ Cameras industry. This include advancements in PTZ Cameras technology, PTZ Cameras new entrants, PTZ Cameras new investment, and other innovations that are shaping the future of PTZ Cameras.

Downstream Procumbent Preference: The report can shed light on customer procumbent behaviour and adoption trends in the PTZ Cameras market. It includes factors influencing customer 'purchasing decisions, preferences for PTZ Cameras product.

Government Policies and Incentives: The research report analyse the impact of government policies and incentives on the PTZ Cameras market. This may include an assessment of regulatory frameworks, subsidies, tax incentives, and other measures aimed at promoting PTZ Cameras market. The report also evaluates the effectiveness of these policies in driving market growth.



Environmental Impact and Sustainability: The research report assess the environmental impact and sustainability aspects of the PTZ Cameras market.

Market Forecasts and Future Outlook: Based on the analysis conducted, the research report provide market forecasts and outlook for the PTZ Cameras industry. This includes projections of market size, growth rates, regional trends, and predictions on technological advancements and policy developments.

Recommendations and Opportunities: The report conclude with recommendations for industry stakeholders, policymakers, and investors. It highlights potential opportunities for market players to capitalize on emerging trends, overcome challenges, and contribute to the growth and development of the PTZ Cameras market.

Market Segmentation:

PTZ Cameras market is split by Type and by Application. For the period 2019-2030, the growth among segments provides accurate calculations and forecasts for consumption value by Type, and by Application in terms of volume and value.

Segmentation by type

**HD PTZ Cameras** 

Full HD PTZ Cameras

**UHD PTZ Cameras** 

SHD PTZ Cameras

Segmentation by application

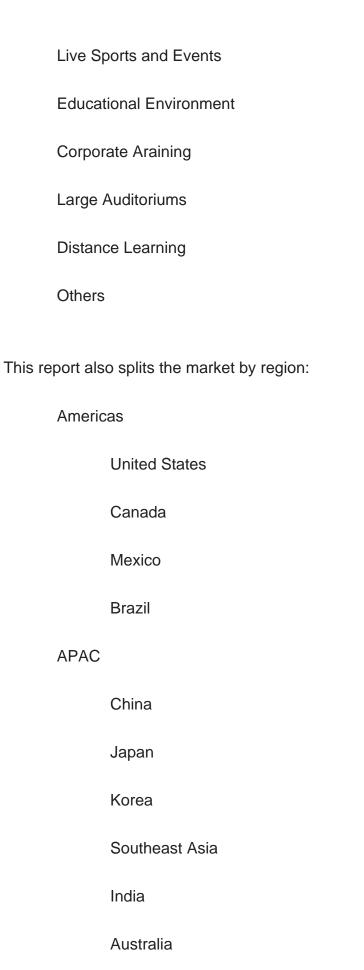
Home

**Broadcast TV** 

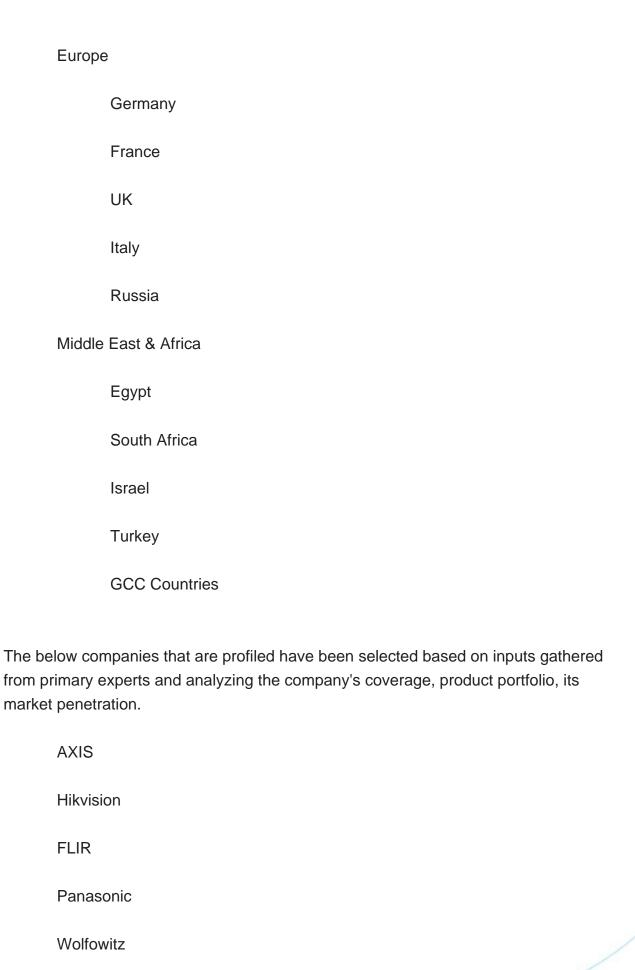
Video-Conferencing

House of Worship

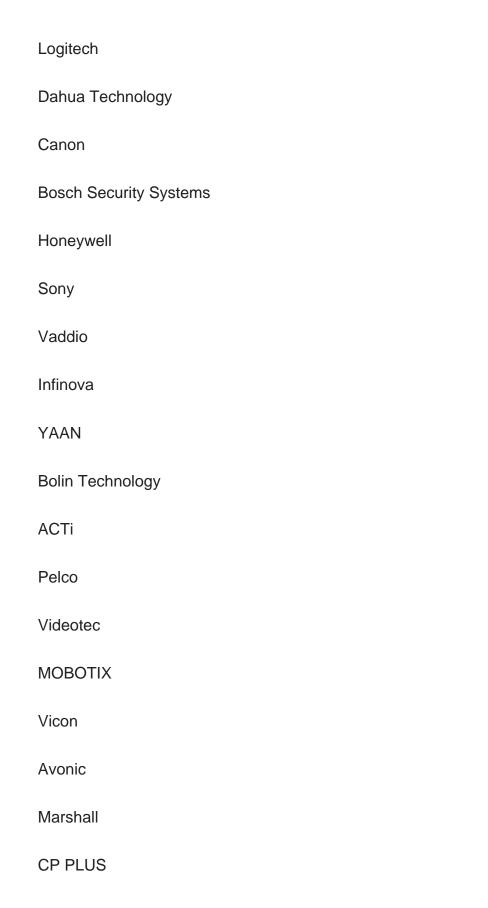












Key Questions Addressed in this Report



What is the 10-year outlook for the global PTZ Cameras market?

What factors are driving PTZ Cameras market growth, globally and by region?

Which technologies are poised for the fastest growth by market and region?

How do PTZ Cameras market opportunities vary by end market size?

How does PTZ Cameras break out type, application?



# **Contents**

#### 1 SCOPE OF THE REPORT

- 1.1 Market Introduction
- 1.2 Years Considered
- 1.3 Research Objectives
- 1.4 Market Research Methodology
- 1.5 Research Process and Data Source
- 1.6 Economic Indicators
- 1.7 Currency Considered
- 1.8 Market Estimation Caveats

#### **2 EXECUTIVE SUMMARY**

- 2.1 World Market Overview
  - 2.1.1 Global PTZ Cameras Annual Sales 2019-2030
- 2.1.2 World Current & Future Analysis for PTZ Cameras by Geographic Region, 2019, 2023 & 2030
- 2.1.3 World Current & Future Analysis for PTZ Cameras by Country/Region, 2019, 2023 & 2030
- 2.2 PTZ Cameras Segment by Type
  - 2.2.1 HD PTZ Cameras
  - 2.2.2 Full HD PTZ Cameras
  - 2.2.3 UHD PTZ Cameras
  - 2.2.4 SHD PTZ Cameras
- 2.3 PTZ Cameras Sales by Type
  - 2.3.1 Global PTZ Cameras Sales Market Share by Type (2019-2024)
  - 2.3.2 Global PTZ Cameras Revenue and Market Share by Type (2019-2024)
  - 2.3.3 Global PTZ Cameras Sale Price by Type (2019-2024)
- 2.4 PTZ Cameras Segment by Application
  - 2.4.1 Home
  - 2.4.2 Broadcast TV
  - 2.4.3 Video-Conferencing
  - 2.4.4 House of Worship
  - 2.4.5 Live Sports and Events
  - 2.4.6 Educational Environment
  - 2.4.7 Corporate Araining
  - 2.4.8 Large Auditoriums



- 2.4.9 Distance Learning
- 2.4.10 Others
- 2.5 PTZ Cameras Sales by Application
  - 2.5.1 Global PTZ Cameras Sale Market Share by Application (2019-2024)
  - 2.5.2 Global PTZ Cameras Revenue and Market Share by Application (2019-2024)
  - 2.5.3 Global PTZ Cameras Sale Price by Application (2019-2024)

### **3 GLOBAL PTZ CAMERAS BY COMPANY**

- 3.1 Global PTZ Cameras Breakdown Data by Company
  - 3.1.1 Global PTZ Cameras Annual Sales by Company (2019-2024)
  - 3.1.2 Global PTZ Cameras Sales Market Share by Company (2019-2024)
- 3.2 Global PTZ Cameras Annual Revenue by Company (2019-2024)
  - 3.2.1 Global PTZ Cameras Revenue by Company (2019-2024)
  - 3.2.2 Global PTZ Cameras Revenue Market Share by Company (2019-2024)
- 3.3 Global PTZ Cameras Sale Price by Company
- 3.4 Key Manufacturers PTZ Cameras Producing Area Distribution, Sales Area, Product Type
  - 3.4.1 Key Manufacturers PTZ Cameras Product Location Distribution
  - 3.4.2 Players PTZ Cameras Products Offered
- 3.5 Market Concentration Rate Analysis
  - 3.5.1 Competition Landscape Analysis
  - 3.5.2 Concentration Ratio (CR3, CR5 and CR10) & (2019-2024)
- 3.6 New Products and Potential Entrants
- 3.7 Mergers & Acquisitions, Expansion

#### 4 WORLD HISTORIC REVIEW FOR PTZ CAMERAS BY GEOGRAPHIC REGION

- 4.1 World Historic PTZ Cameras Market Size by Geographic Region (2019-2024)
  - 4.1.1 Global PTZ Cameras Annual Sales by Geographic Region (2019-2024)
- 4.1.2 Global PTZ Cameras Annual Revenue by Geographic Region (2019-2024)
- 4.2 World Historic PTZ Cameras Market Size by Country/Region (2019-2024)
  - 4.2.1 Global PTZ Cameras Annual Sales by Country/Region (2019-2024)
  - 4.2.2 Global PTZ Cameras Annual Revenue by Country/Region (2019-2024)
- 4.3 Americas PTZ Cameras Sales Growth
- 4.4 APAC PTZ Cameras Sales Growth
- 4.5 Europe PTZ Cameras Sales Growth
- 4.6 Middle East & Africa PTZ Cameras Sales Growth



### **5 AMERICAS**

- 5.1 Americas PTZ Cameras Sales by Country
  - 5.1.1 Americas PTZ Cameras Sales by Country (2019-2024)
  - 5.1.2 Americas PTZ Cameras Revenue by Country (2019-2024)
- 5.2 Americas PTZ Cameras Sales by Type
- 5.3 Americas PTZ Cameras Sales by Application
- 5.4 United States
- 5.5 Canada
- 5.6 Mexico
- 5.7 Brazil

#### 6 APAC

- 6.1 APAC PTZ Cameras Sales by Region
  - 6.1.1 APAC PTZ Cameras Sales by Region (2019-2024)
  - 6.1.2 APAC PTZ Cameras Revenue by Region (2019-2024)
- 6.2 APAC PTZ Cameras Sales by Type
- 6.3 APAC PTZ Cameras Sales by Application
- 6.4 China
- 6.5 Japan
- 6.6 South Korea
- 6.7 Southeast Asia
- 6.8 India
- 6.9 Australia
- 6.10 China Taiwan

### **7 EUROPE**

- 7.1 Europe PTZ Cameras by Country
  - 7.1.1 Europe PTZ Cameras Sales by Country (2019-2024)
  - 7.1.2 Europe PTZ Cameras Revenue by Country (2019-2024)
- 7.2 Europe PTZ Cameras Sales by Type
- 7.3 Europe PTZ Cameras Sales by Application
- 7.4 Germany
- 7.5 France
- 7.6 UK
- 7.7 Italy
- 7.8 Russia



#### **8 MIDDLE EAST & AFRICA**

- 8.1 Middle East & Africa PTZ Cameras by Country
  - 8.1.1 Middle East & Africa PTZ Cameras Sales by Country (2019-2024)
  - 8.1.2 Middle East & Africa PTZ Cameras Revenue by Country (2019-2024)
- 8.2 Middle East & Africa PTZ Cameras Sales by Type
- 8.3 Middle East & Africa PTZ Cameras Sales by Application
- 8.4 Egypt
- 8.5 South Africa
- 8.6 Israel
- 8.7 Turkey
- 8.8 GCC Countries

## 9 MARKET DRIVERS, CHALLENGES AND TRENDS

- 9.1 Market Drivers & Growth Opportunities
- 9.2 Market Challenges & Risks
- 9.3 Industry Trends

## 10 MANUFACTURING COST STRUCTURE ANALYSIS

- 10.1 Raw Material and Suppliers
- 10.2 Manufacturing Cost Structure Analysis of PTZ Cameras
- 10.3 Manufacturing Process Analysis of PTZ Cameras
- 10.4 Industry Chain Structure of PTZ Cameras

## 11 MARKETING, DISTRIBUTORS AND CUSTOMER

- 11.1 Sales Channel
  - 11.1.1 Direct Channels
  - 11.1.2 Indirect Channels
- 11.2 PTZ Cameras Distributors
- 11.3 PTZ Cameras Customer

## 12 WORLD FORECAST REVIEW FOR PTZ CAMERAS BY GEOGRAPHIC REGION

- 12.1 Global PTZ Cameras Market Size Forecast by Region
  - 12.1.1 Global PTZ Cameras Forecast by Region (2025-2030)



- 12.1.2 Global PTZ Cameras Annual Revenue Forecast by Region (2025-2030)
- 12.2 Americas Forecast by Country
- 12.3 APAC Forecast by Region
- 12.4 Europe Forecast by Country
- 12.5 Middle East & Africa Forecast by Country
- 12.6 Global PTZ Cameras Forecast by Type
- 12.7 Global PTZ Cameras Forecast by Application

#### 13 KEY PLAYERS ANALYSIS

#### 13.1 AXIS

- 13.1.1 AXIS Company Information
- 13.1.2 AXIS PTZ Cameras Product Portfolios and Specifications
- 13.1.3 AXIS PTZ Cameras Sales, Revenue, Price and Gross Margin (2019-2024)
- 13.1.4 AXIS Main Business Overview
- 13.1.5 AXIS Latest Developments
- 13.2 Hikvision
  - 13.2.1 Hikvision Company Information
  - 13.2.2 Hikvision PTZ Cameras Product Portfolios and Specifications
  - 13.2.3 Hikvision PTZ Cameras Sales, Revenue, Price and Gross Margin (2019-2024)
  - 13.2.4 Hikvision Main Business Overview
- 13.2.5 Hikvision Latest Developments

#### 13.3 FLIR

- 13.3.1 FLIR Company Information
- 13.3.2 FLIR PTZ Cameras Product Portfolios and Specifications
- 13.3.3 FLIR PTZ Cameras Sales, Revenue, Price and Gross Margin (2019-2024)
- 13.3.4 FLIR Main Business Overview
- 13.3.5 FLIR Latest Developments

#### 13.4 Panasonic

- 13.4.1 Panasonic Company Information
- 13.4.2 Panasonic PTZ Cameras Product Portfolios and Specifications
- 13.4.3 Panasonic PTZ Cameras Sales, Revenue, Price and Gross Margin (2019-2024)
- 13.4.4 Panasonic Main Business Overview
- 13.4.5 Panasonic Latest Developments

## 13.5 Wolfowitz

- 13.5.1 Wolfowitz Company Information
- 13.5.2 Wolfowitz PTZ Cameras Product Portfolios and Specifications
- 13.5.3 Wolfowitz PTZ Cameras Sales, Revenue, Price and Gross Margin (2019-2024)
- 13.5.4 Wolfowitz Main Business Overview



## 13.5.5 Wolfowitz Latest Developments

# 13.6 Logitech

- 13.6.1 Logitech Company Information
- 13.6.2 Logitech PTZ Cameras Product Portfolios and Specifications
- 13.6.3 Logitech PTZ Cameras Sales, Revenue, Price and Gross Margin (2019-2024)
- 13.6.4 Logitech Main Business Overview
- 13.6.5 Logitech Latest Developments
- 13.7 Dahua Technology
  - 13.7.1 Dahua Technology Company Information
  - 13.7.2 Dahua Technology PTZ Cameras Product Portfolios and Specifications
- 13.7.3 Dahua Technology PTZ Cameras Sales, Revenue, Price and Gross Margin (2019-2024)
  - 13.7.4 Dahua Technology Main Business Overview
  - 13.7.5 Dahua Technology Latest Developments
- 13.8 Canon
  - 13.8.1 Canon Company Information
  - 13.8.2 Canon PTZ Cameras Product Portfolios and Specifications
  - 13.8.3 Canon PTZ Cameras Sales, Revenue, Price and Gross Margin (2019-2024)
  - 13.8.4 Canon Main Business Overview
  - 13.8.5 Canon Latest Developments
- 13.9 Bosch Security Systems
  - 13.9.1 Bosch Security Systems Company Information
  - 13.9.2 Bosch Security Systems PTZ Cameras Product Portfolios and Specifications
- 13.9.3 Bosch Security Systems PTZ Cameras Sales, Revenue, Price and Gross Margin (2019-2024)
  - 13.9.4 Bosch Security Systems Main Business Overview
  - 13.9.5 Bosch Security Systems Latest Developments
- 13.10 Honeywell
  - 13.10.1 Honeywell Company Information
  - 13.10.2 Honeywell PTZ Cameras Product Portfolios and Specifications
- 13.10.3 Honeywell PTZ Cameras Sales, Revenue, Price and Gross Margin (2019-2024)
  - 13.10.4 Honeywell Main Business Overview
  - 13.10.5 Honeywell Latest Developments
- 13.11 Sony
  - 13.11.1 Sony Company Information
  - 13.11.2 Sony PTZ Cameras Product Portfolios and Specifications
  - 13.11.3 Sony PTZ Cameras Sales, Revenue, Price and Gross Margin (2019-2024)
  - 13.11.4 Sony Main Business Overview



- 13.11.5 Sony Latest Developments
- 13.12 Vaddio
  - 13.12.1 Vaddio Company Information
  - 13.12.2 Vaddio PTZ Cameras Product Portfolios and Specifications
  - 13.12.3 Vaddio PTZ Cameras Sales, Revenue, Price and Gross Margin (2019-2024)
  - 13.12.4 Vaddio Main Business Overview
  - 13.12.5 Vaddio Latest Developments
- 13.13 Infinova
  - 13.13.1 Infinova Company Information
  - 13.13.2 Infinova PTZ Cameras Product Portfolios and Specifications
  - 13.13.3 Infinova PTZ Cameras Sales, Revenue, Price and Gross Margin (2019-2024)
  - 13.13.4 Infinova Main Business Overview
  - 13.13.5 Infinova Latest Developments
- 13.14 YAAN
  - 13.14.1 YAAN Company Information
  - 13.14.2 YAAN PTZ Cameras Product Portfolios and Specifications
  - 13.14.3 YAAN PTZ Cameras Sales, Revenue, Price and Gross Margin (2019-2024)
  - 13.14.4 YAAN Main Business Overview
- 13.14.5 YAAN Latest Developments
- 13.15 Bolin Technology
  - 13.15.1 Bolin Technology Company Information
  - 13.15.2 Bolin Technology PTZ Cameras Product Portfolios and Specifications
- 13.15.3 Bolin Technology PTZ Cameras Sales, Revenue, Price and Gross Margin (2019-2024)
  - 13.15.4 Bolin Technology Main Business Overview
  - 13.15.5 Bolin Technology Latest Developments
- 13.16 ACTi
  - 13.16.1 ACTi Company Information
  - 13.16.2 ACTi PTZ Cameras Product Portfolios and Specifications
  - 13.16.3 ACTi PTZ Cameras Sales, Revenue, Price and Gross Margin (2019-2024)
  - 13.16.4 ACTi Main Business Overview
  - 13.16.5 ACTi Latest Developments
- 13.17 Pelco
  - 13.17.1 Pelco Company Information
  - 13.17.2 Pelco PTZ Cameras Product Portfolios and Specifications
  - 13.17.3 Pelco PTZ Cameras Sales, Revenue, Price and Gross Margin (2019-2024)
  - 13.17.4 Pelco Main Business Overview
  - 13.17.5 Pelco Latest Developments
- 13.18 Videotec



- 13.18.1 Videotec Company Information
- 13.18.2 Videotec PTZ Cameras Product Portfolios and Specifications
- 13.18.3 Videotec PTZ Cameras Sales, Revenue, Price and Gross Margin (2019-2024)
- 13.18.4 Videotec Main Business Overview
- 13.18.5 Videotec Latest Developments
- **13.19 MOBOTIX** 
  - 13.19.1 MOBOTIX Company Information
  - 13.19.2 MOBOTIX PTZ Cameras Product Portfolios and Specifications
- 13.19.3 MOBOTIX PTZ Cameras Sales, Revenue, Price and Gross Margin

## (2019-2024)

- 13.19.4 MOBOTIX Main Business Overview
- 13.19.5 MOBOTIX Latest Developments
- 13.20 Vicon
  - 13.20.1 Vicon Company Information
  - 13.20.2 Vicon PTZ Cameras Product Portfolios and Specifications
  - 13.20.3 Vicon PTZ Cameras Sales, Revenue, Price and Gross Margin (2019-2024)
  - 13.20.4 Vicon Main Business Overview
  - 13.20.5 Vicon Latest Developments
- 13.21 Avonic
  - 13.21.1 Avonic Company Information
  - 13.21.2 Avonic PTZ Cameras Product Portfolios and Specifications
  - 13.21.3 Avonic PTZ Cameras Sales, Revenue, Price and Gross Margin (2019-2024)
  - 13.21.4 Avonic Main Business Overview
  - 13.21.5 Avonic Latest Developments
- 13.22 Marshall
  - 13.22.1 Marshall Company Information
  - 13.22.2 Marshall PTZ Cameras Product Portfolios and Specifications
  - 13.22.3 Marshall PTZ Cameras Sales, Revenue, Price and Gross Margin (2019-2024)
  - 13.22.4 Marshall Main Business Overview
  - 13.22.5 Marshall Latest Developments
- 13.23 CP PLUS
  - 13.23.1 CP PLUS Company Information
  - 13.23.2 CP PLUS PTZ Cameras Product Portfolios and Specifications
  - 13.23.3 CP PLUS PTZ Cameras Sales, Revenue, Price and Gross Margin
- (2019-2024)
  - 13.23.4 CP PLUS Main Business Overview
  - 13.23.5 CP PLUS Latest Developments

### 14 RESEARCH FINDINGS AND CONCLUSION







# **List Of Tables**

## LIST OF TABLES

- Table 1. PTZ Cameras Annual Sales CAGR by Geographic Region (2019, 2023 &
- 2030) & (\$ millions)
- Table 2. PTZ Cameras Annual Sales CAGR by Country/Region (2019, 2023 & 2030) & (\$ millions)
- Table 3. Major Players of HD PTZ Cameras
- Table 4. Major Players of Full HD PTZ Cameras
- Table 5. Major Players of UHD PTZ Cameras
- Table 6. Major Players of SHD PTZ Cameras
- Table 7. Global PTZ Cameras Sales by Type (2019-2024) & (K Units)
- Table 8. Global PTZ Cameras Sales Market Share by Type (2019-2024)
- Table 9. Global PTZ Cameras Revenue by Type (2019-2024) & (\$ million)
- Table 10. Global PTZ Cameras Revenue Market Share by Type (2019-2024)
- Table 11. Global PTZ Cameras Sale Price by Type (2019-2024) & (USD/Unit)
- Table 12. Global PTZ Cameras Sales by Application (2019-2024) & (K Units)
- Table 13. Global PTZ Cameras Sales Market Share by Application (2019-2024)
- Table 14. Global PTZ Cameras Revenue by Application (2019-2024)
- Table 15. Global PTZ Cameras Revenue Market Share by Application (2019-2024)
- Table 16. Global PTZ Cameras Sale Price by Application (2019-2024) & (USD/Unit)
- Table 17. Global PTZ Cameras Sales by Company (2019-2024) & (K Units)
- Table 18. Global PTZ Cameras Sales Market Share by Company (2019-2024)
- Table 19. Global PTZ Cameras Revenue by Company (2019-2024) (\$ Millions)
- Table 20. Global PTZ Cameras Revenue Market Share by Company (2019-2024)
- Table 21. Global PTZ Cameras Sale Price by Company (2019-2024) & (USD/Unit)
- Table 22. Key Manufacturers PTZ Cameras Producing Area Distribution and Sales Area
- Table 23. Players PTZ Cameras Products Offered
- Table 24. PTZ Cameras Concentration Ratio (CR3, CR5 and CR10) & (2019-2024)
- Table 25. New Products and Potential Entrants
- Table 26. Mergers & Acquisitions, Expansion
- Table 27. Global PTZ Cameras Sales by Geographic Region (2019-2024) & (K Units)
- Table 28. Global PTZ Cameras Sales Market Share Geographic Region (2019-2024)
- Table 29. Global PTZ Cameras Revenue by Geographic Region (2019-2024) & (\$ millions)
- Table 30. Global PTZ Cameras Revenue Market Share by Geographic Region (2019-2024)
- Table 31. Global PTZ Cameras Sales by Country/Region (2019-2024) & (K Units)



- Table 32. Global PTZ Cameras Sales Market Share by Country/Region (2019-2024)
- Table 33. Global PTZ Cameras Revenue by Country/Region (2019-2024) & (\$ millions)
- Table 34. Global PTZ Cameras Revenue Market Share by Country/Region (2019-2024)
- Table 35. Americas PTZ Cameras Sales by Country (2019-2024) & (K Units)
- Table 36. Americas PTZ Cameras Sales Market Share by Country (2019-2024)
- Table 37. Americas PTZ Cameras Revenue by Country (2019-2024) & (\$ Millions)
- Table 38. Americas PTZ Cameras Revenue Market Share by Country (2019-2024)
- Table 39. Americas PTZ Cameras Sales by Type (2019-2024) & (K Units)
- Table 40. Americas PTZ Cameras Sales by Application (2019-2024) & (K Units)
- Table 41. APAC PTZ Cameras Sales by Region (2019-2024) & (K Units)
- Table 42. APAC PTZ Cameras Sales Market Share by Region (2019-2024)
- Table 43. APAC PTZ Cameras Revenue by Region (2019-2024) & (\$ Millions)
- Table 44. APAC PTZ Cameras Revenue Market Share by Region (2019-2024)
- Table 45. APAC PTZ Cameras Sales by Type (2019-2024) & (K Units)
- Table 46. APAC PTZ Cameras Sales by Application (2019-2024) & (K Units)
- Table 47. Europe PTZ Cameras Sales by Country (2019-2024) & (K Units)
- Table 48. Europe PTZ Cameras Sales Market Share by Country (2019-2024)
- Table 49. Europe PTZ Cameras Revenue by Country (2019-2024) & (\$ Millions)
- Table 50. Europe PTZ Cameras Revenue Market Share by Country (2019-2024)
- Table 51. Europe PTZ Cameras Sales by Type (2019-2024) & (K Units)
- Table 52. Europe PTZ Cameras Sales by Application (2019-2024) & (K Units)
- Table 53. Middle East & Africa PTZ Cameras Sales by Country (2019-2024) & (K Units)
- Table 54. Middle East & Africa PTZ Cameras Sales Market Share by Country (2019-2024)
- Table 55. Middle East & Africa PTZ Cameras Revenue by Country (2019-2024) & (\$ Millions)
- Table 56. Middle East & Africa PTZ Cameras Revenue Market Share by Country (2019-2024)
- Table 57. Middle East & Africa PTZ Cameras Sales by Type (2019-2024) & (K Units)
- Table 58. Middle East & Africa PTZ Cameras Sales by Application (2019-2024) & (K Units)
- Table 59. Key Market Drivers & Growth Opportunities of PTZ Cameras
- Table 60. Key Market Challenges & Risks of PTZ Cameras
- Table 61. Key Industry Trends of PTZ Cameras
- Table 62. PTZ Cameras Raw Material
- Table 63. Key Suppliers of Raw Materials
- Table 64. PTZ Cameras Distributors List
- Table 65. PTZ Cameras Customer List
- Table 66. Global PTZ Cameras Sales Forecast by Region (2025-2030) & (K Units)



- Table 67. Global PTZ Cameras Revenue Forecast by Region (2025-2030) & (\$ millions)
- Table 68. Americas PTZ Cameras Sales Forecast by Country (2025-2030) & (K Units)
- Table 69. Americas PTZ Cameras Revenue Forecast by Country (2025-2030) & (\$ millions)
- Table 70. APAC PTZ Cameras Sales Forecast by Region (2025-2030) & (K Units)
- Table 71. APAC PTZ Cameras Revenue Forecast by Region (2025-2030) & (\$ millions)
- Table 72. Europe PTZ Cameras Sales Forecast by Country (2025-2030) & (K Units)
- Table 73. Europe PTZ Cameras Revenue Forecast by Country (2025-2030) & (\$ millions)
- Table 74. Middle East & Africa PTZ Cameras Sales Forecast by Country (2025-2030) & (K Units)
- Table 75. Middle East & Africa PTZ Cameras Revenue Forecast by Country (2025-2030) & (\$ millions)
- Table 76. Global PTZ Cameras Sales Forecast by Type (2025-2030) & (K Units)
- Table 77. Global PTZ Cameras Revenue Forecast by Type (2025-2030) & (\$ Millions)
- Table 78. Global PTZ Cameras Sales Forecast by Application (2025-2030) & (K Units)
- Table 79. Global PTZ Cameras Revenue Forecast by Application (2025-2030) & (\$ Millions)
- Table 80. AXIS Basic Information, PTZ Cameras Manufacturing Base, Sales Area and Its Competitors
- Table 81. AXIS PTZ Cameras Product Portfolios and Specifications
- Table 82. AXIS PTZ Cameras Sales (K Units), Revenue (\$ Million), Price (USD/Unit) and Gross Margin (2019-2024)
- Table 83. AXIS Main Business
- Table 84. AXIS Latest Developments
- Table 85. Hikvision Basic Information, PTZ Cameras Manufacturing Base, Sales Area and Its Competitors
- Table 86. Hikvision PTZ Cameras Product Portfolios and Specifications
- Table 87. Hikvision PTZ Cameras Sales (K Units), Revenue (\$ Million), Price (USD/Unit) and Gross Margin (2019-2024)
- Table 88. Hikvision Main Business
- Table 89. Hikvision Latest Developments
- Table 90. FLIR Basic Information, PTZ Cameras Manufacturing Base, Sales Area and Its Competitors
- Table 91. FLIR PTZ Cameras Product Portfolios and Specifications
- Table 92. FLIR PTZ Cameras Sales (K Units), Revenue (\$ Million), Price (USD/Unit) and Gross Margin (2019-2024)
- Table 93. FLIR Main Business
- Table 94. FLIR Latest Developments



Table 95. Panasonic Basic Information, PTZ Cameras Manufacturing Base, Sales Area and Its Competitors

Table 96. Panasonic PTZ Cameras Product Portfolios and Specifications

Table 97. Panasonic PTZ Cameras Sales (K Units), Revenue (\$ Million), Price (USD/Unit) and Gross Margin (2019-2024)

Table 98. Panasonic Main Business

Table 99. Panasonic Latest Developments

Table 100. Wolfowitz Basic Information, PTZ Cameras Manufacturing Base, Sales Area and Its Competitors

Table 101. Wolfowitz PTZ Cameras Product Portfolios and Specifications

Table 102. Wolfowitz PTZ Cameras Sales (K Units), Revenue (\$ Million), Price

(USD/Unit) and Gross Margin (2019-2024)

Table 103. Wolfowitz Main Business

Table 104. Wolfowitz Latest Developments

Table 105. Logitech Basic Information, PTZ Cameras Manufacturing Base, Sales Area and Its Competitors

Table 106. Logitech PTZ Cameras Product Portfolios and Specifications

Table 107. Logitech PTZ Cameras Sales (K Units), Revenue (\$ Million), Price

(USD/Unit) and Gross Margin (2019-2024)

Table 108. Logitech Main Business

Table 109. Logitech Latest Developments

Table 110. Dahua Technology Basic Information, PTZ Cameras Manufacturing Base,

Sales Area and Its Competitors

Table 111. Dahua Technology PTZ Cameras Product Portfolios and Specifications

Table 112. Dahua Technology PTZ Cameras Sales (K Units), Revenue (\$ Million), Price (USD/Unit) and Gross Margin (2019-2024)

Table 113. Dahua Technology Main Business

Table 114. Dahua Technology Latest Developments

Table 115. Canon Basic Information, PTZ Cameras Manufacturing Base, Sales Area and Its Competitors

Table 116. Canon PTZ Cameras Product Portfolios and Specifications

Table 117. Canon PTZ Cameras Sales (K Units), Revenue (\$ Million), Price (USD/Unit) and Gross Margin (2019-2024)

Table 118. Canon Main Business

Table 119. Canon Latest Developments

Table 120. Bosch Security Systems Basic Information, PTZ Cameras Manufacturing

Base, Sales Area and Its Competitors

Table 121. Bosch Security Systems PTZ Cameras Product Portfolios and Specifications

Table 122. Bosch Security Systems PTZ Cameras Sales (K Units), Revenue (\$ Million),



Price (USD/Unit) and Gross Margin (2019-2024)

Table 123. Bosch Security Systems Main Business

Table 124. Bosch Security Systems Latest Developments

Table 125. Honeywell Basic Information, PTZ Cameras Manufacturing Base, Sales Area and Its Competitors

Table 126. Honeywell PTZ Cameras Product Portfolios and Specifications

Table 127. Honeywell PTZ Cameras Sales (K Units), Revenue (\$ Million), Price

(USD/Unit) and Gross Margin (2019-2024)

Table 128. Honeywell Main Business

Table 129. Honeywell Latest Developments

Table 130. Sony Basic Information, PTZ Cameras Manufacturing Base, Sales Area and Its Competitors

Table 131. Sony PTZ Cameras Product Portfolios and Specifications

Table 132. Sony PTZ Cameras Sales (K Units), Revenue (\$ Million), Price (USD/Unit) and Gross Margin (2019-2024)

Table 133. Sony Main Business

Table 134. Sony Latest Developments

Table 135. Vaddio Basic Information, PTZ Cameras Manufacturing Base, Sales Area and Its Competitors

Table 136. Vaddio PTZ Cameras Product Portfolios and Specifications

Table 137. Vaddio PTZ Cameras Sales (K Units), Revenue (\$ Million), Price (USD/Unit) and Gross Margin (2019-2024)

Table 138. Vaddio Main Business

Table 139. Vaddio Latest Developments

Table 140. Infinova Basic Information, PTZ Cameras Manufacturing Base, Sales Area and Its Competitors

Table 141. Infinova PTZ Cameras Product Portfolios and Specifications

Table 142. Infinova PTZ Cameras Sales (K Units), Revenue (\$ Million), Price

(USD/Unit) and Gross Margin (2019-2024)

Table 143. Infinova Main Business

Table 144. Infinova Latest Developments

Table 145. YAAN Basic Information, PTZ Cameras Manufacturing Base, Sales Area and Its Competitors

Table 146. YAAN PTZ Cameras Product Portfolios and Specifications

Table 147. YAAN PTZ Cameras Sales (K Units), Revenue (\$ Million), Price (USD/Unit) and Gross Margin (2019-2024)

Table 148. YAAN Main Business

Table 149. YAAN Latest Developments

Table 150. Bolin Technology Basic Information, PTZ Cameras Manufacturing Base,



Sales Area and Its Competitors

Table 151. Bolin Technology PTZ Cameras Product Portfolios and Specifications

Table 152. Bolin Technology PTZ Cameras Sales (K Units), Revenue (\$ Million), Price

(USD/Unit) and Gross Margin (2019-2024)

Table 153. Bolin Technology Main Business

Table 154. Bolin Technology Latest Developments

Table 155. ACTi Basic Information, PTZ Cameras Manufacturing Base, Sales Area and Its Competitors

Table 156. ACTi PTZ Cameras Product Portfolios and Specifications

Table 157. ACTi PTZ Cameras Sales (K Units), Revenue (\$ Million), Price (USD/Unit)

and Gross Margin (2019-2024)

Table 158. ACTi Main Business

Table 159. ACTi Latest Developments

Table 160. Pelco Basic Information, PTZ Cameras Manufacturing Base, Sales Area and Its Competitors

Table 161. Pelco PTZ Cameras Product Portfolios and Specifications

Table 162. Pelco PTZ Cameras Sales (K Units), Revenue (\$ Million), Price (USD/Unit)

and Gross Margin (2019-2024)

Table 163. Pelco Main Business

Table 164. Pelco Latest Developments

Table 165. Videotec Basic Information, PTZ Cameras Manufacturing Base, Sales Area and Its Competitors

Table 166. Videotec PTZ Cameras Product Portfolios and Specifications

Table 167. Videotec PTZ Cameras Sales (K Units), Revenue (\$ Million), Price

(USD/Unit) and Gross Margin (2019-2024)

Table 168. Videotec Main Business

Table 169. Videotec Latest Developments

Table 170. MOBOTIX Basic Information, PTZ Cameras Manufacturing Base, Sales

Area and Its Competitors

Table 171. MOBOTIX PTZ Cameras Product Portfolios and Specifications

Table 172. MOBOTIX PTZ Cameras Sales (K Units), Revenue (\$ Million), Price

(USD/Unit) and Gross Margin (2019-2024)

Table 173. MOBOTIX Main Business

Table 174. MOBOTIX Latest Developments

Table 175. Vicon Basic Information, PTZ Cameras Manufacturing Base, Sales Area and

Its Competitors

Table 176. Vicon PTZ Cameras Product Portfolios and Specifications

Table 177. Vicon PTZ Cameras Sales (K Units), Revenue (\$ Million), Price (USD/Unit)

and Gross Margin (2019-2024)



Table 178. Vicon Main Business

Table 179. Vicon Latest Developments

Table 180. Avonic Basic Information, PTZ Cameras Manufacturing Base, Sales Area and Its Competitors

Table 181. Avonic PTZ Cameras Product Portfolios and Specifications

Table 182. Avonic PTZ Cameras Sales (K Units), Revenue (\$ Million), Price (USD/Unit) and Gross Margin (2019-2024)

Table 183. Avonic Main Business

Table 184. Avonic Latest Developments

Table 185. Marshall Basic Information, PTZ Cameras Manufacturing Base, Sales Area and Its Competitors

Table 186. Marshall PTZ Cameras Product Portfolios and Specifications

Table 187. Marshall PTZ Cameras Sales (K Units), Revenue (\$ Million), Price

(USD/Unit) and Gross Margin (2019-2024)

Table 188. Marshall Main Business

Table 189. Marshall Latest Developments

Table 190. CP PLUS Basic Information, PTZ Cameras Manufacturing Base, Sales Area and Its Competitors

Table 191. CP PLUS PTZ Cameras Product Portfolios and Specifications

Table 192. CP PLUS PTZ Cameras Sales (K Units), Revenue (\$ Million), Price

(USD/Unit) and Gross Margin (2019-2024)

Table 193. CP PLUS Main Business

Table 194. CP PLUS Latest Developments



# **List Of Figures**

#### **LIST OF FIGURES**

- Figure 1. Picture of PTZ Cameras
- Figure 2. PTZ Cameras Report Years Considered
- Figure 3. Research Objectives
- Figure 4. Research Methodology
- Figure 5. Research Process and Data Source
- Figure 6. Global PTZ Cameras Sales Growth Rate 2019-2030 (K Units)
- Figure 7. Global PTZ Cameras Revenue Growth Rate 2019-2030 (\$ Millions)
- Figure 8. PTZ Cameras Sales by Region (2019, 2023 & 2030) & (\$ Millions)
- Figure 9. Product Picture of HD PTZ Cameras
- Figure 10. Product Picture of Full HD PTZ Cameras
- Figure 11. Product Picture of UHD PTZ Cameras
- Figure 12. Product Picture of SHD PTZ Cameras
- Figure 13. Global PTZ Cameras Sales Market Share by Type in 2023
- Figure 14. Global PTZ Cameras Revenue Market Share by Type (2019-2024)
- Figure 15. PTZ Cameras Consumed in Home
- Figure 16. Global PTZ Cameras Market: Home (2019-2024) & (K Units)
- Figure 17. PTZ Cameras Consumed in Broadcast TV
- Figure 18. Global PTZ Cameras Market: Broadcast TV (2019-2024) & (K Units)
- Figure 19. PTZ Cameras Consumed in Video-Conferencing
- Figure 20. Global PTZ Cameras Market: Video-Conferencing (2019-2024) & (K Units)
- Figure 21. PTZ Cameras Consumed in House of Worship
- Figure 22. Global PTZ Cameras Market: House of Worship (2019-2024) & (K Units)
- Figure 23. PTZ Cameras Consumed in Live Sports and Events
- Figure 24. Global PTZ Cameras Market: Live Sports and Events (2019-2024) & (K Units)
- Figure 25. PTZ Cameras Consumed in Educational Environment
- Figure 26. Global PTZ Cameras Market: Educational Environment (2019-2024) & (K Units)
- Figure 27. PTZ Cameras Consumed in Corporate Araining
- Figure 28. Global PTZ Cameras Market: Corporate Araining (2019-2024) & (K Units)
- Figure 29. PTZ Cameras Consumed in Large Auditoriums
- Figure 30. Global PTZ Cameras Market: Large Auditoriums (2019-2024) & (K Units)
- Figure 31. PTZ Cameras Consumed in Distance Learning
- Figure 32. Global PTZ Cameras Market: Distance Learning (2019-2024) & (K Units)
- Figure 33. PTZ Cameras Consumed in Others



- Figure 34. Global PTZ Cameras Market: Others (2019-2024) & (K Units)
- Figure 35. Global PTZ Cameras Sales Market Share by Application (2023)
- Figure 36. Global PTZ Cameras Revenue Market Share by Application in 2023
- Figure 37. PTZ Cameras Sales Market by Company in 2023 (K Units)
- Figure 38. Global PTZ Cameras Sales Market Share by Company in 2023
- Figure 39. PTZ Cameras Revenue Market by Company in 2023 (\$ Million)
- Figure 40. Global PTZ Cameras Revenue Market Share by Company in 2023
- Figure 41. Global PTZ Cameras Sales Market Share by Geographic Region (2019-2024)
- Figure 42. Global PTZ Cameras Revenue Market Share by Geographic Region in 2023
- Figure 43. Americas PTZ Cameras Sales 2019-2024 (K Units)
- Figure 44. Americas PTZ Cameras Revenue 2019-2024 (\$ Millions)
- Figure 45. APAC PTZ Cameras Sales 2019-2024 (K Units)
- Figure 46. APAC PTZ Cameras Revenue 2019-2024 (\$ Millions)
- Figure 47. Europe PTZ Cameras Sales 2019-2024 (K Units)
- Figure 48. Europe PTZ Cameras Revenue 2019-2024 (\$ Millions)
- Figure 49. Middle East & Africa PTZ Cameras Sales 2019-2024 (K Units)
- Figure 50. Middle East & Africa PTZ Cameras Revenue 2019-2024 (\$ Millions)
- Figure 51. Americas PTZ Cameras Sales Market Share by Country in 2023
- Figure 52. Americas PTZ Cameras Revenue Market Share by Country in 2023
- Figure 53. Americas PTZ Cameras Sales Market Share by Type (2019-2024)
- Figure 54. Americas PTZ Cameras Sales Market Share by Application (2019-2024)
- Figure 55. United States PTZ Cameras Revenue Growth 2019-2024 (\$ Millions)
- Figure 56. Canada PTZ Cameras Revenue Growth 2019-2024 (\$ Millions)
- Figure 57. Mexico PTZ Cameras Revenue Growth 2019-2024 (\$ Millions)
- Figure 58. Brazil PTZ Cameras Revenue Growth 2019-2024 (\$ Millions)
- Figure 59. APAC PTZ Cameras Sales Market Share by Region in 2023
- Figure 60. APAC PTZ Cameras Revenue Market Share by Regions in 2023
- Figure 61. APAC PTZ Cameras Sales Market Share by Type (2019-2024)
- Figure 62. APAC PTZ Cameras Sales Market Share by Application (2019-2024)
- Figure 63. China PTZ Cameras Revenue Growth 2019-2024 (\$ Millions)
- Figure 64. Japan PTZ Cameras Revenue Growth 2019-2024 (\$ Millions)
- Figure 65. South Korea PTZ Cameras Revenue Growth 2019-2024 (\$ Millions)
- Figure 66. Southeast Asia PTZ Cameras Revenue Growth 2019-2024 (\$ Millions)
- Figure 67. India PTZ Cameras Revenue Growth 2019-2024 (\$ Millions)
- Figure 68. Australia PTZ Cameras Revenue Growth 2019-2024 (\$ Millions)
- Figure 69. China Taiwan PTZ Cameras Revenue Growth 2019-2024 (\$ Millions)
- Figure 70. Europe PTZ Cameras Sales Market Share by Country in 2023
- Figure 71. Europe PTZ Cameras Revenue Market Share by Country in 2023



- Figure 72. Europe PTZ Cameras Sales Market Share by Type (2019-2024)
- Figure 73. Europe PTZ Cameras Sales Market Share by Application (2019-2024)
- Figure 74. Germany PTZ Cameras Revenue Growth 2019-2024 (\$ Millions)
- Figure 75. France PTZ Cameras Revenue Growth 2019-2024 (\$ Millions)
- Figure 76. UK PTZ Cameras Revenue Growth 2019-2024 (\$ Millions)
- Figure 77. Italy PTZ Cameras Revenue Growth 2019-2024 (\$ Millions)
- Figure 78. Russia PTZ Cameras Revenue Growth 2019-2024 (\$ Millions)
- Figure 79. Middle East & Africa PTZ Cameras Sales Market Share by Country in 2023
- Figure 80. Middle East & Africa PTZ Cameras Revenue Market Share by Country in 2023
- Figure 81. Middle East & Africa PTZ Cameras Sales Market Share by Type (2019-2024)
- Figure 82. Middle East & Africa PTZ Cameras Sales Market Share by Application (2019-2024)
- Figure 83. Egypt PTZ Cameras Revenue Growth 2019-2024 (\$ Millions)
- Figure 84. South Africa PTZ Cameras Revenue Growth 2019-2024 (\$ Millions)
- Figure 85. Israel PTZ Cameras Revenue Growth 2019-2024 (\$ Millions)
- Figure 86. Turkey PTZ Cameras Revenue Growth 2019-2024 (\$ Millions)
- Figure 87. GCC Country PTZ Cameras Revenue Growth 2019-2024 (\$ Millions)
- Figure 88. Manufacturing Cost Structure Analysis of PTZ Cameras in 2023
- Figure 89. Manufacturing Process Analysis of PTZ Cameras
- Figure 90. Industry Chain Structure of PTZ Cameras
- Figure 91. Channels of Distribution
- Figure 92. Global PTZ Cameras Sales Market Forecast by Region (2025-2030)
- Figure 93. Global PTZ Cameras Revenue Market Share Forecast by Region (2025-2030)
- Figure 94. Global PTZ Cameras Sales Market Share Forecast by Type (2025-2030)
- Figure 95. Global PTZ Cameras Revenue Market Share Forecast by Type (2025-2030)
- Figure 96. Global PTZ Cameras Sales Market Share Forecast by Application (2025-2030)
- Figure 97. Global PTZ Cameras Revenue Market Share Forecast by Application (2025-2030)



## I would like to order

Product name: Global PTZ Cameras Market Growth 2024-2030

Product link: <a href="https://marketpublishers.com/r/G4EE95B83273EN.html">https://marketpublishers.com/r/G4EE95B83273EN.html</a>

Price: US\$ 3,660.00 (Single User License / Electronic Delivery)

If you want to order Corporate License or Hard Copy, please, contact our Customer

Service:

info@marketpublishers.com

# **Payment**

To pay by Credit Card (Visa, MasterCard, American Express, PayPal), please, click button on product page <a href="https://marketpublishers.com/r/G4EE95B83273EN.html">https://marketpublishers.com/r/G4EE95B83273EN.html</a>

To pay by Wire Transfer, please, fill in your contact details in the form below:

First name:	
Last name:	
Email:	
Company:	
Address:	
City:	
Zip code:	
Country:	
Tel:	
Fax:	
Your message:	
	**All fields are required
	Custumer signature

Please, note that by ordering from marketpublishers.com you are agreeing to our Terms & Conditions at <a href="https://marketpublishers.com/docs/terms.html">https://marketpublishers.com/docs/terms.html</a>

To place an order via fax simply print this form, fill in the information below and fax the completed form to +44 20 7900 3970