

# Global Protonic Ceramic Fuel Cell (PCFC) Market Growth 2024-2030

https://marketpublishers.com/r/G6CF40CFBE6EN.html

Date: January 2024

Pages: 113

Price: US\$ 3,660.00 (Single User License)

ID: G6CF40CFBE6EN

#### **Abstracts**

The report requires updating with new data and is sent in 48 hours after order is placed.

According to our LPI (LP Information) latest study, the global Protonic Ceramic Fuel Cell (PCFC) market size was valued at US\$ 1824.9 million in 2023. With growing demand in downstream market, the Protonic Ceramic Fuel Cell (PCFC) is forecast to a readjusted size of US\$ 19080 million by 2030 with a CAGR of 39.8% during review period.

The research report highlights the growth potential of the global Protonic Ceramic Fuel Cell (PCFC) market. Protonic Ceramic Fuel Cell (PCFC) are expected to show stable growth in the future market. However, product differentiation, reducing costs, and supply chain optimization remain crucial for the widespread adoption of Protonic Ceramic Fuel Cell (PCFC). Market players need to invest in research and development, forge strategic partnerships, and align their offerings with evolving consumer preferences to capitalize on the immense opportunities presented by the Protonic Ceramic Fuel Cell (PCFC) market.

A protonic ceramic fuel cell (PCFC) is a fuel cell based on a ceramic electrolyte material that exhibits high protonic conductivity at elevated temperatures.

PCFCs share the thermal and kinetic advantages of high temperature operation at 700 degrees Celsius with molten carbonate and solid oxide fuel cells, while exhibiting all of the intrinsic benefits of proton conduction in proton exchange membrane fuel cells (PEMFC) and phosphoric acid fuel cells (PAFC). The high operating temperature is necessary to achieve very high electrical fuel efficiency with hydrocarbon fuels. PCFCs can operate at high temperatures and electrochemically oxidize fossil fuels directly to the anode. This eliminates the intermediate step of producing hydrogen through the



costly reforming process. Gaseous molecules of the hydrocarbon fuel are absorbed on the surface of the anode in the presence of water vapor, and hydrogen atoms are efficiently stripped off to be absorbed into the electrolyte, with carbon dioxide as the primary reaction product. PCFCs have a solid electrolyte, so that the membrane cannot dry out as with PEM fuel cells, and liquid cannot leak out as with PAFCs.

Asia is the largest area for Protonic Ceramic Fuel Cell (PCFC), with a market share over 50%. Among the major fuel cells types, Proton Exchange Membrane Fuel Cells (PEMFC) account for nearly 60% market share. Following Proton Exchange Membrane Fuel Cells (PEMFC), both Molten Carbonate Fuel Cells (MCFC) and Solid Oxide Fuel Cells (SOFC) account for more than 14% market share.

#### Key Features:

The report on Protonic Ceramic Fuel Cell (PCFC) market reflects various aspects and provide valuable insights into the industry.

Market Size and Growth: The research report provide an overview of the current size and growth of the Protonic Ceramic Fuel Cell (PCFC) market. It may include historical data, market segmentation by Type (e.g., PEMFC, DMFC), and regional breakdowns.

Market Drivers and Challenges: The report can identify and analyse the factors driving the growth of the Protonic Ceramic Fuel Cell (PCFC) market, such as government regulations, environmental concerns, technological advancements, and changing consumer preferences. It can also highlight the challenges faced by the industry, including infrastructure limitations, range anxiety, and high upfront costs.

Competitive Landscape: The research report provides analysis of the competitive landscape within the Protonic Ceramic Fuel Cell (PCFC) market. It includes profiles of key players, their market share, strategies, and product offerings. The report can also highlight emerging players and their potential impact on the market.

Technological Developments: The research report can delve into the latest technological developments in the Protonic Ceramic Fuel Cell (PCFC) industry. This include advancements in Protonic Ceramic Fuel Cell (PCFC) technology, Protonic Ceramic Fuel Cell (PCFC) new entrants, Protonic Ceramic Fuel Cell (PCFC) new investment, and other innovations that are shaping the future of Protonic Ceramic Fuel Cell (PCFC).



Downstream Procumbent Preference: The report can shed light on customer procumbent behaviour and adoption trends in the Protonic Ceramic Fuel Cell (PCFC) market. It includes factors influencing customer 'purchasing decisions, preferences for Protonic Ceramic Fuel Cell (PCFC) product.

Government Policies and Incentives: The research report analyse the impact of government policies and incentives on the Protonic Ceramic Fuel Cell (PCFC) market. This may include an assessment of regulatory frameworks, subsidies, tax incentives, and other measures aimed at promoting Protonic Ceramic Fuel Cell (PCFC) market. The report also evaluates the effectiveness of these policies in driving market growth.

Environmental Impact and Sustainability: The research report assess the environmental impact and sustainability aspects of the Protonic Ceramic Fuel Cell (PCFC) market.

Market Forecasts and Future Outlook: Based on the analysis conducted, the research report provide market forecasts and outlook for the Protonic Ceramic Fuel Cell (PCFC) industry. This includes projections of market size, growth rates, regional trends, and predictions on technological advancements and policy developments.

Recommendations and Opportunities: The report conclude with recommendations for industry stakeholders, policymakers, and investors. It highlights potential opportunities for market players to capitalize on emerging trends, overcome challenges, and contribute to the growth and development of the Protonic Ceramic Fuel Cell (PCFC) market.

#### Market Segmentation:

Protonic Ceramic Fuel Cell (PCFC) market is split by Type and by Application. For the period 2019-2030, the growth among segments provides accurate calculations and forecasts for consumption value by Type, and by Application in terms of volume and value.

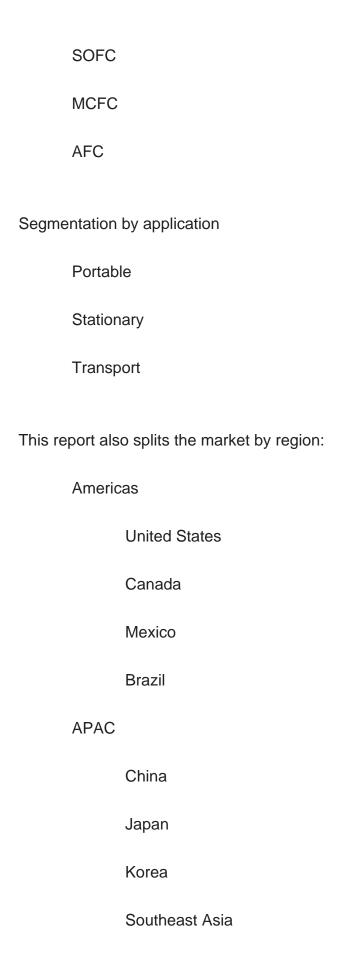
Segmentation by type

PEMFC

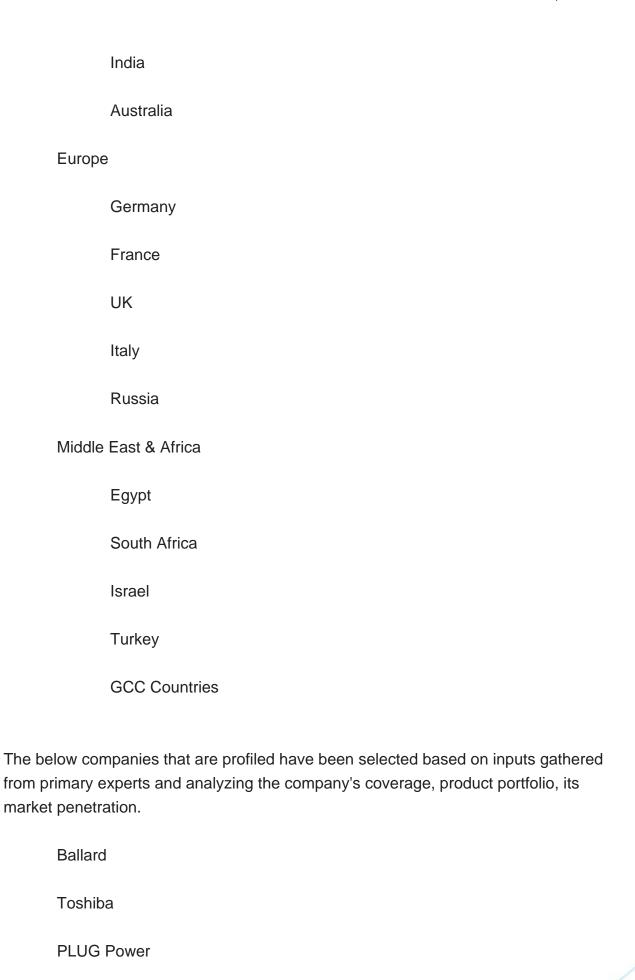
**DMFC** 

**PAFC** 

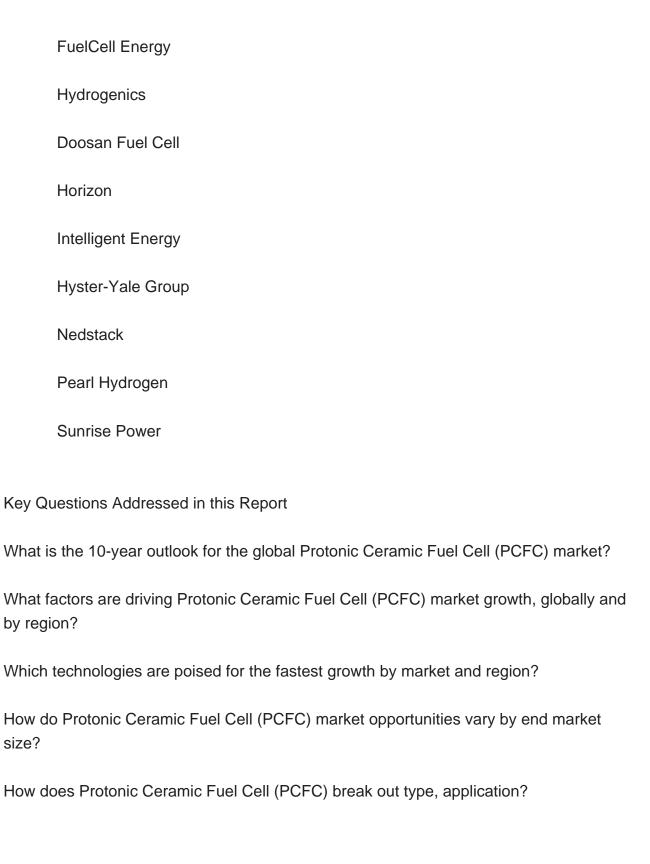














#### **Contents**

#### 1 SCOPE OF THE REPORT

- 1.1 Market Introduction
- 1.2 Years Considered
- 1.3 Research Objectives
- 1.4 Market Research Methodology
- 1.5 Research Process and Data Source
- 1.6 Economic Indicators
- 1.7 Currency Considered
- 1.8 Market Estimation Caveats

#### **2 EXECUTIVE SUMMARY**

- 2.1 World Market Overview
  - 2.1.1 Global Protonic Ceramic Fuel Cell (PCFC) Annual Sales 2019-2030
- 2.1.2 World Current & Future Analysis for Protonic Ceramic Fuel Cell (PCFC) by Geographic Region, 2019, 2023 & 2030
- 2.1.3 World Current & Future Analysis for Protonic Ceramic Fuel Cell (PCFC) by Country/Region, 2019, 2023 & 2030
- 2.2 Protonic Ceramic Fuel Cell (PCFC) Segment by Type
  - 2.2.1 PEMFC
  - 2.2.2 DMFC
  - 2.2.3 PAFC
  - 2.2.4 SOFC
  - 2.2.5 MCFC
  - 2.2.6 AFC
- 2.3 Protonic Ceramic Fuel Cell (PCFC) Sales by Type
- 2.3.1 Global Protonic Ceramic Fuel Cell (PCFC) Sales Market Share by Type (2019-2024)
- 2.3.2 Global Protonic Ceramic Fuel Cell (PCFC) Revenue and Market Share by Type (2019-2024)
  - 2.3.3 Global Protonic Ceramic Fuel Cell (PCFC) Sale Price by Type (2019-2024)
- 2.4 Protonic Ceramic Fuel Cell (PCFC) Segment by Application
  - 2.4.1 Portable
  - 2.4.2 Stationary
  - 2.4.3 Transport
- 2.5 Protonic Ceramic Fuel Cell (PCFC) Sales by Application



- 2.5.1 Global Protonic Ceramic Fuel Cell (PCFC) Sale Market Share by Application (2019-2024)
- 2.5.2 Global Protonic Ceramic Fuel Cell (PCFC) Revenue and Market Share by Application (2019-2024)
- 2.5.3 Global Protonic Ceramic Fuel Cell (PCFC) Sale Price by Application (2019-2024)

#### 3 GLOBAL PROTONIC CERAMIC FUEL CELL (PCFC) BY COMPANY

- 3.1 Global Protonic Ceramic Fuel Cell (PCFC) Breakdown Data by Company
- 3.1.1 Global Protonic Ceramic Fuel Cell (PCFC) Annual Sales by Company (2019-2024)
- 3.1.2 Global Protonic Ceramic Fuel Cell (PCFC) Sales Market Share by Company (2019-2024)
- 3.2 Global Protonic Ceramic Fuel Cell (PCFC) Annual Revenue by Company (2019-2024)
- 3.2.1 Global Protonic Ceramic Fuel Cell (PCFC) Revenue by Company (2019-2024)
- 3.2.2 Global Protonic Ceramic Fuel Cell (PCFC) Revenue Market Share by Company (2019-2024)
- 3.3 Global Protonic Ceramic Fuel Cell (PCFC) Sale Price by Company
- 3.4 Key Manufacturers Protonic Ceramic Fuel Cell (PCFC) Producing Area Distribution, Sales Area, Product Type
- 3.4.1 Key Manufacturers Protonic Ceramic Fuel Cell (PCFC) Product Location Distribution
  - 3.4.2 Players Protonic Ceramic Fuel Cell (PCFC) Products Offered
- 3.5 Market Concentration Rate Analysis
  - 3.5.1 Competition Landscape Analysis
  - 3.5.2 Concentration Ratio (CR3, CR5 and CR10) & (2019-2024)
- 3.6 New Products and Potential Entrants
- 3.7 Mergers & Acquisitions, Expansion

## 4 WORLD HISTORIC REVIEW FOR PROTONIC CERAMIC FUEL CELL (PCFC) BY GEOGRAPHIC REGION

- 4.1 World Historic Protonic Ceramic Fuel Cell (PCFC) Market Size by Geographic Region (2019-2024)
- 4.1.1 Global Protonic Ceramic Fuel Cell (PCFC) Annual Sales by Geographic Region (2019-2024)
- 4.1.2 Global Protonic Ceramic Fuel Cell (PCFC) Annual Revenue by Geographic Region (2019-2024)



- 4.2 World Historic Protonic Ceramic Fuel Cell (PCFC) Market Size by Country/Region (2019-2024)
- 4.2.1 Global Protonic Ceramic Fuel Cell (PCFC) Annual Sales by Country/Region (2019-2024)
- 4.2.2 Global Protonic Ceramic Fuel Cell (PCFC) Annual Revenue by Country/Region (2019-2024)
- 4.3 Americas Protonic Ceramic Fuel Cell (PCFC) Sales Growth
- 4.4 APAC Protonic Ceramic Fuel Cell (PCFC) Sales Growth
- 4.5 Europe Protonic Ceramic Fuel Cell (PCFC) Sales Growth
- 4.6 Middle East & Africa Protonic Ceramic Fuel Cell (PCFC) Sales Growth

#### **5 AMERICAS**

- 5.1 Americas Protonic Ceramic Fuel Cell (PCFC) Sales by Country
  - 5.1.1 Americas Protonic Ceramic Fuel Cell (PCFC) Sales by Country (2019-2024)
- 5.1.2 Americas Protonic Ceramic Fuel Cell (PCFC) Revenue by Country (2019-2024)
- 5.2 Americas Protonic Ceramic Fuel Cell (PCFC) Sales by Type
- 5.3 Americas Protonic Ceramic Fuel Cell (PCFC) Sales by Application
- 5.4 United States
- 5.5 Canada
- 5.6 Mexico
- 5.7 Brazil

#### 6 APAC

- 6.1 APAC Protonic Ceramic Fuel Cell (PCFC) Sales by Region
  - 6.1.1 APAC Protonic Ceramic Fuel Cell (PCFC) Sales by Region (2019-2024)
  - 6.1.2 APAC Protonic Ceramic Fuel Cell (PCFC) Revenue by Region (2019-2024)
- 6.2 APAC Protonic Ceramic Fuel Cell (PCFC) Sales by Type
- 6.3 APAC Protonic Ceramic Fuel Cell (PCFC) Sales by Application
- 6.4 China
- 6.5 Japan
- 6.6 South Korea
- 6.7 Southeast Asia
- 6.8 India
- 6.9 Australia
- 6.10 China Taiwan

#### **7 EUROPE**



- 7.1 Europe Protonic Ceramic Fuel Cell (PCFC) by Country
  - 7.1.1 Europe Protonic Ceramic Fuel Cell (PCFC) Sales by Country (2019-2024)
  - 7.1.2 Europe Protonic Ceramic Fuel Cell (PCFC) Revenue by Country (2019-2024)
- 7.2 Europe Protonic Ceramic Fuel Cell (PCFC) Sales by Type
- 7.3 Europe Protonic Ceramic Fuel Cell (PCFC) Sales by Application
- 7.4 Germany
- 7.5 France
- 7.6 UK
- 7.7 Italy
- 7.8 Russia

#### **8 MIDDLE EAST & AFRICA**

- 8.1 Middle East & Africa Protonic Ceramic Fuel Cell (PCFC) by Country
- 8.1.1 Middle East & Africa Protonic Ceramic Fuel Cell (PCFC) Sales by Country (2019-2024)
- 8.1.2 Middle East & Africa Protonic Ceramic Fuel Cell (PCFC) Revenue by Country (2019-2024)
- 8.2 Middle East & Africa Protonic Ceramic Fuel Cell (PCFC) Sales by Type
- 8.3 Middle East & Africa Protonic Ceramic Fuel Cell (PCFC) Sales by Application
- 8.4 Egypt
- 8.5 South Africa
- 8.6 Israel
- 8.7 Turkey
- 8.8 GCC Countries

#### 9 MARKET DRIVERS, CHALLENGES AND TRENDS

- 9.1 Market Drivers & Growth Opportunities
- 9.2 Market Challenges & Risks
- 9.3 Industry Trends

#### 10 MANUFACTURING COST STRUCTURE ANALYSIS

- 10.1 Raw Material and Suppliers
- 10.2 Manufacturing Cost Structure Analysis of Protonic Ceramic Fuel Cell (PCFC)
- 10.3 Manufacturing Process Analysis of Protonic Ceramic Fuel Cell (PCFC)
- 10.4 Industry Chain Structure of Protonic Ceramic Fuel Cell (PCFC)



#### 11 MARKETING, DISTRIBUTORS AND CUSTOMER

- 11.1 Sales Channel
  - 11.1.1 Direct Channels
  - 11.1.2 Indirect Channels
- 11.2 Protonic Ceramic Fuel Cell (PCFC) Distributors
- 11.3 Protonic Ceramic Fuel Cell (PCFC) Customer

# 12 WORLD FORECAST REVIEW FOR PROTONIC CERAMIC FUEL CELL (PCFC) BY GEOGRAPHIC REGION

- 12.1 Global Protonic Ceramic Fuel Cell (PCFC) Market Size Forecast by Region
- 12.1.1 Global Protonic Ceramic Fuel Cell (PCFC) Forecast by Region (2025-2030)
- 12.1.2 Global Protonic Ceramic Fuel Cell (PCFC) Annual Revenue Forecast by Region (2025-2030)
- 12.2 Americas Forecast by Country
- 12.3 APAC Forecast by Region
- 12.4 Europe Forecast by Country
- 12.5 Middle East & Africa Forecast by Country
- 12.6 Global Protonic Ceramic Fuel Cell (PCFC) Forecast by Type
- 12.7 Global Protonic Ceramic Fuel Cell (PCFC) Forecast by Application

#### 13 KEY PLAYERS ANALYSIS

- 13.1 Ballard
  - 13.1.1 Ballard Company Information
  - 13.1.2 Ballard Protonic Ceramic Fuel Cell (PCFC) Product Portfolios and

#### **Specifications**

- 13.1.3 Ballard Protonic Ceramic Fuel Cell (PCFC) Sales, Revenue, Price and Gross Margin (2019-2024)
  - 13.1.4 Ballard Main Business Overview
  - 13.1.5 Ballard Latest Developments
- 13.2 Toshiba
  - 13.2.1 Toshiba Company Information
  - 13.2.2 Toshiba Protonic Ceramic Fuel Cell (PCFC) Product Portfolios and

#### **Specifications**

13.2.3 Toshiba Protonic Ceramic Fuel Cell (PCFC) Sales, Revenue, Price and Gross Margin (2019-2024)



- 13.2.4 Toshiba Main Business Overview
- 13.2.5 Toshiba Latest Developments
- 13.3 PLUG Power
  - 13.3.1 PLUG Power Company Information
- 13.3.2 PLUG Power Protonic Ceramic Fuel Cell (PCFC) Product Portfolios and Specifications
- 13.3.3 PLUG Power Protonic Ceramic Fuel Cell (PCFC) Sales, Revenue, Price and Gross Margin (2019-2024)
  - 13.3.4 PLUG Power Main Business Overview
  - 13.3.5 PLUG Power Latest Developments
- 13.4 FuelCell Energy
  - 13.4.1 FuelCell Energy Company Information
- 13.4.2 FuelCell Energy Protonic Ceramic Fuel Cell (PCFC) Product Portfolios and Specifications
- 13.4.3 FuelCell Energy Protonic Ceramic Fuel Cell (PCFC) Sales, Revenue, Price and Gross Margin (2019-2024)
  - 13.4.4 FuelCell Energy Main Business Overview
  - 13.4.5 FuelCell Energy Latest Developments
- 13.5 Hydrogenics
  - 13.5.1 Hydrogenics Company Information
- 13.5.2 Hydrogenics Protonic Ceramic Fuel Cell (PCFC) Product Portfolios and Specifications
- 13.5.3 Hydrogenics Protonic Ceramic Fuel Cell (PCFC) Sales, Revenue, Price and Gross Margin (2019-2024)
  - 13.5.4 Hydrogenics Main Business Overview
  - 13.5.5 Hydrogenics Latest Developments
- 13.6 Doosan Fuel Cell
  - 13.6.1 Doosan Fuel Cell Company Information
- 13.6.2 Doosan Fuel Cell Protonic Ceramic Fuel Cell (PCFC) Product Portfolios and Specifications
- 13.6.3 Doosan Fuel Cell Protonic Ceramic Fuel Cell (PCFC) Sales, Revenue, Price and Gross Margin (2019-2024)
  - 13.6.4 Doosan Fuel Cell Main Business Overview
  - 13.6.5 Doosan Fuel Cell Latest Developments
- 13.7 Horizon
  - 13.7.1 Horizon Company Information
- 13.7.2 Horizon Protonic Ceramic Fuel Cell (PCFC) Product Portfolios and Specifications
  - 13.7.3 Horizon Protonic Ceramic Fuel Cell (PCFC) Sales, Revenue, Price and Gross



#### Margin (2019-2024)

- 13.7.4 Horizon Main Business Overview
- 13.7.5 Horizon Latest Developments
- 13.8 Intelligent Energy
- 13.8.1 Intelligent Energy Company Information
- 13.8.2 Intelligent Energy Protonic Ceramic Fuel Cell (PCFC) Product Portfolios and Specifications
- 13.8.3 Intelligent Energy Protonic Ceramic Fuel Cell (PCFC) Sales, Revenue, Price and Gross Margin (2019-2024)
  - 13.8.4 Intelligent Energy Main Business Overview
  - 13.8.5 Intelligent Energy Latest Developments
- 13.9 Hyster-Yale Group
  - 13.9.1 Hyster-Yale Group Company Information
- 13.9.2 Hyster-Yale Group Protonic Ceramic Fuel Cell (PCFC) Product Portfolios and Specifications
- 13.9.3 Hyster-Yale Group Protonic Ceramic Fuel Cell (PCFC) Sales, Revenue, Price and Gross Margin (2019-2024)
  - 13.9.4 Hyster-Yale Group Main Business Overview
  - 13.9.5 Hyster-Yale Group Latest Developments
- 13.10 Nedstack
  - 13.10.1 Nedstack Company Information
- 13.10.2 Nedstack Protonic Ceramic Fuel Cell (PCFC) Product Portfolios and Specifications
- 13.10.3 Nedstack Protonic Ceramic Fuel Cell (PCFC) Sales, Revenue, Price and Gross Margin (2019-2024)
  - 13.10.4 Nedstack Main Business Overview
  - 13.10.5 Nedstack Latest Developments
- 13.11 Pearl Hydrogen
  - 13.11.1 Pearl Hydrogen Company Information
- 13.11.2 Pearl Hydrogen Protonic Ceramic Fuel Cell (PCFC) Product Portfolios and Specifications
- 13.11.3 Pearl Hydrogen Protonic Ceramic Fuel Cell (PCFC) Sales, Revenue, Price and Gross Margin (2019-2024)
  - 13.11.4 Pearl Hydrogen Main Business Overview
  - 13.11.5 Pearl Hydrogen Latest Developments
- 13.12 Sunrise Power
  - 13.12.1 Sunrise Power Company Information
- 13.12.2 Sunrise Power Protonic Ceramic Fuel Cell (PCFC) Product Portfolios and Specifications



- 13.12.3 Sunrise Power Protonic Ceramic Fuel Cell (PCFC) Sales, Revenue, Price and Gross Margin (2019-2024)
  - 13.12.4 Sunrise Power Main Business Overview
  - 13.12.5 Sunrise Power Latest Developments

#### 14 RESEARCH FINDINGS AND CONCLUSION



#### **List Of Tables**

#### LIST OF TABLES

Table 1. Protonic Ceramic Fuel Cell (PCFC) Annual Sales CAGR by Geographic Region (2019, 2023 & 2030) & (\$ millions)

Table 2. Protonic Ceramic Fuel Cell (PCFC) Annual Sales CAGR by Country/Region (2019, 2023 & 2030) & (\$ millions)

Table 3. Major Players of PEMFC

Table 4. Major Players of DMFC

Table 5. Major Players of PAFC

Table 6. Major Players of SOFC

Table 7. Major Players of MCFC

Table 8. Major Players of AFC

Table 9. Global Protonic Ceramic Fuel Cell (PCFC) Sales by Type (2019-2024) & (MW)

Table 10. Global Protonic Ceramic Fuel Cell (PCFC) Sales Market Share by Type (2019-2024)

Table 11. Global Protonic Ceramic Fuel Cell (PCFC) Revenue by Type (2019-2024) & (\$ million)

Table 12. Global Protonic Ceramic Fuel Cell (PCFC) Revenue Market Share by Type (2019-2024)

Table 13. Global Protonic Ceramic Fuel Cell (PCFC) Sale Price by Type (2019-2024) & (USD/KW)

Table 14. Global Protonic Ceramic Fuel Cell (PCFC) Sales by Application (2019-2024) & (MW)

Table 15. Global Protonic Ceramic Fuel Cell (PCFC) Sales Market Share by Application (2019-2024)

Table 16. Global Protonic Ceramic Fuel Cell (PCFC) Revenue by Application (2019-2024)

Table 17. Global Protonic Ceramic Fuel Cell (PCFC) Revenue Market Share by Application (2019-2024)

Table 18. Global Protonic Ceramic Fuel Cell (PCFC) Sale Price by Application (2019-2024) & (USD/KW)

Table 19. Global Protonic Ceramic Fuel Cell (PCFC) Sales by Company (2019-2024) & (MW)

Table 20. Global Protonic Ceramic Fuel Cell (PCFC) Sales Market Share by Company (2019-2024)

Table 21. Global Protonic Ceramic Fuel Cell (PCFC) Revenue by Company (2019-2024) (\$ Millions)



Table 22. Global Protonic Ceramic Fuel Cell (PCFC) Revenue Market Share by Company (2019-2024)

Table 23. Global Protonic Ceramic Fuel Cell (PCFC) Sale Price by Company (2019-2024) & (USD/KW)

Table 24. Key Manufacturers Protonic Ceramic Fuel Cell (PCFC) Producing Area Distribution and Sales Area

Table 25. Players Protonic Ceramic Fuel Cell (PCFC) Products Offered

Table 26. Protonic Ceramic Fuel Cell (PCFC) Concentration Ratio (CR3, CR5 and CR10) & (2019-2024)

Table 27. New Products and Potential Entrants

Table 28. Mergers & Acquisitions, Expansion

Table 29. Global Protonic Ceramic Fuel Cell (PCFC) Sales by Geographic Region (2019-2024) & (MW)

Table 30. Global Protonic Ceramic Fuel Cell (PCFC) Sales Market Share Geographic Region (2019-2024)

Table 31. Global Protonic Ceramic Fuel Cell (PCFC) Revenue by Geographic Region (2019-2024) & (\$ millions)

Table 32. Global Protonic Ceramic Fuel Cell (PCFC) Revenue Market Share by Geographic Region (2019-2024)

Table 33. Global Protonic Ceramic Fuel Cell (PCFC) Sales by Country/Region (2019-2024) & (MW)

Table 34. Global Protonic Ceramic Fuel Cell (PCFC) Sales Market Share by Country/Region (2019-2024)

Table 35. Global Protonic Ceramic Fuel Cell (PCFC) Revenue by Country/Region (2019-2024) & (\$ millions)

Table 36. Global Protonic Ceramic Fuel Cell (PCFC) Revenue Market Share by Country/Region (2019-2024)

Table 37. Americas Protonic Ceramic Fuel Cell (PCFC) Sales by Country (2019-2024) & (MW)

Table 38. Americas Protonic Ceramic Fuel Cell (PCFC) Sales Market Share by Country (2019-2024)

Table 39. Americas Protonic Ceramic Fuel Cell (PCFC) Revenue by Country (2019-2024) & (\$ Millions)

Table 40. Americas Protonic Ceramic Fuel Cell (PCFC) Revenue Market Share by Country (2019-2024)

Table 41. Americas Protonic Ceramic Fuel Cell (PCFC) Sales by Type (2019-2024) & (MW)

Table 42. Americas Protonic Ceramic Fuel Cell (PCFC) Sales by Application (2019-2024) & (MW)



- Table 43. APAC Protonic Ceramic Fuel Cell (PCFC) Sales by Region (2019-2024) & (MW)
- Table 44. APAC Protonic Ceramic Fuel Cell (PCFC) Sales Market Share by Region (2019-2024)
- Table 45. APAC Protonic Ceramic Fuel Cell (PCFC) Revenue by Region (2019-2024) & (\$ Millions)
- Table 46. APAC Protonic Ceramic Fuel Cell (PCFC) Revenue Market Share by Region (2019-2024)
- Table 47. APAC Protonic Ceramic Fuel Cell (PCFC) Sales by Type (2019-2024) & (MW)
- Table 48. APAC Protonic Ceramic Fuel Cell (PCFC) Sales by Application (2019-2024) & (MW)
- Table 49. Europe Protonic Ceramic Fuel Cell (PCFC) Sales by Country (2019-2024) & (MW)
- Table 50. Europe Protonic Ceramic Fuel Cell (PCFC) Sales Market Share by Country (2019-2024)
- Table 51. Europe Protonic Ceramic Fuel Cell (PCFC) Revenue by Country (2019-2024) & (\$ Millions)
- Table 52. Europe Protonic Ceramic Fuel Cell (PCFC) Revenue Market Share by Country (2019-2024)
- Table 53. Europe Protonic Ceramic Fuel Cell (PCFC) Sales by Type (2019-2024) & (MW)
- Table 54. Europe Protonic Ceramic Fuel Cell (PCFC) Sales by Application (2019-2024) & (MW)
- Table 55. Middle East & Africa Protonic Ceramic Fuel Cell (PCFC) Sales by Country (2019-2024) & (MW)
- Table 56. Middle East & Africa Protonic Ceramic Fuel Cell (PCFC) Sales Market Share by Country (2019-2024)
- Table 57. Middle East & Africa Protonic Ceramic Fuel Cell (PCFC) Revenue by Country (2019-2024) & (\$ Millions)
- Table 58. Middle East & Africa Protonic Ceramic Fuel Cell (PCFC) Revenue Market Share by Country (2019-2024)
- Table 59. Middle East & Africa Protonic Ceramic Fuel Cell (PCFC) Sales by Type (2019-2024) & (MW)
- Table 60. Middle East & Africa Protonic Ceramic Fuel Cell (PCFC) Sales by Application (2019-2024) & (MW)
- Table 61. Key Market Drivers & Growth Opportunities of Protonic Ceramic Fuel Cell (PCFC)
- Table 62. Key Market Challenges & Risks of Protonic Ceramic Fuel Cell (PCFC)



- Table 63. Key Industry Trends of Protonic Ceramic Fuel Cell (PCFC)
- Table 64. Protonic Ceramic Fuel Cell (PCFC) Raw Material
- Table 65. Key Suppliers of Raw Materials
- Table 66. Protonic Ceramic Fuel Cell (PCFC) Distributors List
- Table 67. Protonic Ceramic Fuel Cell (PCFC) Customer List
- Table 68. Global Protonic Ceramic Fuel Cell (PCFC) Sales Forecast by Region (2025-2030) & (MW)
- Table 69. Global Protonic Ceramic Fuel Cell (PCFC) Revenue Forecast by Region (2025-2030) & (\$ millions)
- Table 70. Americas Protonic Ceramic Fuel Cell (PCFC) Sales Forecast by Country (2025-2030) & (MW)
- Table 71. Americas Protonic Ceramic Fuel Cell (PCFC) Revenue Forecast by Country (2025-2030) & (\$ millions)
- Table 72. APAC Protonic Ceramic Fuel Cell (PCFC) Sales Forecast by Region (2025-2030) & (MW)
- Table 73. APAC Protonic Ceramic Fuel Cell (PCFC) Revenue Forecast by Region (2025-2030) & (\$ millions)
- Table 74. Europe Protonic Ceramic Fuel Cell (PCFC) Sales Forecast by Country (2025-2030) & (MW)
- Table 75. Europe Protonic Ceramic Fuel Cell (PCFC) Revenue Forecast by Country (2025-2030) & (\$ millions)
- Table 76. Middle East & Africa Protonic Ceramic Fuel Cell (PCFC) Sales Forecast by Country (2025-2030) & (MW)
- Table 77. Middle East & Africa Protonic Ceramic Fuel Cell (PCFC) Revenue Forecast by Country (2025-2030) & (\$ millions)
- Table 78. Global Protonic Ceramic Fuel Cell (PCFC) Sales Forecast by Type (2025-2030) & (MW)
- Table 79. Global Protonic Ceramic Fuel Cell (PCFC) Revenue Forecast by Type (2025-2030) & (\$ Millions)
- Table 80. Global Protonic Ceramic Fuel Cell (PCFC) Sales Forecast by Application (2025-2030) & (MW)
- Table 81. Global Protonic Ceramic Fuel Cell (PCFC) Revenue Forecast by Application (2025-2030) & (\$ Millions)
- Table 82. Ballard Basic Information, Protonic Ceramic Fuel Cell (PCFC) Manufacturing Base, Sales Area and Its Competitors
- Table 83. Ballard Protonic Ceramic Fuel Cell (PCFC) Product Portfolios and Specifications
- Table 84. Ballard Protonic Ceramic Fuel Cell (PCFC) Sales (MW), Revenue (\$ Million), Price (USD/KW) and Gross Margin (2019-2024)



Table 85. Ballard Main Business

Table 86. Ballard Latest Developments

Table 87. Toshiba Basic Information, Protonic Ceramic Fuel Cell (PCFC) Manufacturing

Base, Sales Area and Its Competitors

Table 88. Toshiba Protonic Ceramic Fuel Cell (PCFC) Product Portfolios and Specifications

Table 89. Toshiba Protonic Ceramic Fuel Cell (PCFC) Sales (MW), Revenue (\$ Million),

Price (USD/KW) and Gross Margin (2019-2024)

Table 90. Toshiba Main Business

Table 91. Toshiba Latest Developments

Table 92. PLUG Power Basic Information, Protonic Ceramic Fuel Cell (PCFC)

Manufacturing Base, Sales Area and Its Competitors

Table 93. PLUG Power Protonic Ceramic Fuel Cell (PCFC) Product Portfolios and Specifications

Table 94. PLUG Power Protonic Ceramic Fuel Cell (PCFC) Sales (MW), Revenue (\$

Million), Price (USD/KW) and Gross Margin (2019-2024)

Table 95. PLUG Power Main Business

Table 96. PLUG Power Latest Developments

Table 97. FuelCell Energy Basic Information, Protonic Ceramic Fuel Cell (PCFC)

Manufacturing Base, Sales Area and Its Competitors

Table 98. FuelCell Energy Protonic Ceramic Fuel Cell (PCFC) Product Portfolios and Specifications

Table 99. FuelCell Energy Protonic Ceramic Fuel Cell (PCFC) Sales (MW), Revenue (\$ Million), Price (USD/KW) and Gross Margin (2019-2024)

Table 100. FuelCell Energy Main Business

Table 101. FuelCell Energy Latest Developments

Table 102. Hydrogenics Basic Information, Protonic Ceramic Fuel Cell (PCFC)

Manufacturing Base, Sales Area and Its Competitors

Table 103. Hydrogenics Protonic Ceramic Fuel Cell (PCFC) Product Portfolios and Specifications

Table 104. Hydrogenics Protonic Ceramic Fuel Cell (PCFC) Sales (MW), Revenue (\$

Million), Price (USD/KW) and Gross Margin (2019-2024)

Table 105. Hydrogenics Main Business

Table 106. Hydrogenics Latest Developments

Table 107. Doosan Fuel Cell Basic Information, Protonic Ceramic Fuel Cell (PCFC)

Manufacturing Base, Sales Area and Its Competitors

Table 108. Doosan Fuel Cell Protonic Ceramic Fuel Cell (PCFC) Product Portfolios and Specifications

Table 109. Doosan Fuel Cell Protonic Ceramic Fuel Cell (PCFC) Sales (MW), Revenue



(\$ Million), Price (USD/KW) and Gross Margin (2019-2024)

Table 110. Doosan Fuel Cell Main Business

Table 111. Doosan Fuel Cell Latest Developments

Table 112. Horizon Basic Information, Protonic Ceramic Fuel Cell (PCFC)

Manufacturing Base, Sales Area and Its Competitors

Table 113. Horizon Protonic Ceramic Fuel Cell (PCFC) Product Portfolios and Specifications

Table 114. Horizon Protonic Ceramic Fuel Cell (PCFC) Sales (MW), Revenue (\$

Million), Price (USD/KW) and Gross Margin (2019-2024)

Table 115. Horizon Main Business

Table 116. Horizon Latest Developments

Table 117. Intelligent Energy Basic Information, Protonic Ceramic Fuel Cell (PCFC)

Manufacturing Base, Sales Area and Its Competitors

Table 118. Intelligent Energy Protonic Ceramic Fuel Cell (PCFC) Product Portfolios and Specifications

Table 119. Intelligent Energy Protonic Ceramic Fuel Cell (PCFC) Sales (MW), Revenue (\$ Million), Price (USD/KW) and Gross Margin (2019-2024)

Table 120. Intelligent Energy Main Business

Table 121. Intelligent Energy Latest Developments

Table 122. Hyster-Yale Group Basic Information, Protonic Ceramic Fuel Cell (PCFC)

Manufacturing Base, Sales Area and Its Competitors

Table 123. Hyster-Yale Group Protonic Ceramic Fuel Cell (PCFC) Product Portfolios and Specifications

Table 124. Hyster-Yale Group Protonic Ceramic Fuel Cell (PCFC) Sales (MW),

Revenue (\$ Million), Price (USD/KW) and Gross Margin (2019-2024)

Table 125. Hyster-Yale Group Main Business

Table 126. Hyster-Yale Group Latest Developments

Table 127. Nedstack Basic Information, Protonic Ceramic Fuel Cell (PCFC)

Manufacturing Base, Sales Area and Its Competitors

Table 128. Nedstack Protonic Ceramic Fuel Cell (PCFC) Product Portfolios and Specifications

Table 129. Nedstack Protonic Ceramic Fuel Cell (PCFC) Sales (MW), Revenue (\$

Million), Price (USD/KW) and Gross Margin (2019-2024)

Table 130. Nedstack Main Business

Table 131. Nedstack Latest Developments

Table 132. Pearl Hydrogen Basic Information, Protonic Ceramic Fuel Cell (PCFC)

Manufacturing Base, Sales Area and Its Competitors

Table 133. Pearl Hydrogen Protonic Ceramic Fuel Cell (PCFC) Product Portfolios and Specifications



Table 134. Pearl Hydrogen Protonic Ceramic Fuel Cell (PCFC) Sales (MW), Revenue

(\$ Million), Price (USD/KW) and Gross Margin (2019-2024)

Table 135. Pearl Hydrogen Main Business

Table 136. Pearl Hydrogen Latest Developments

Table 137. Sunrise Power Basic Information, Protonic Ceramic Fuel Cell (PCFC)

Manufacturing Base, Sales Area and Its Competitors

Table 138. Sunrise Power Protonic Ceramic Fuel Cell (PCFC) Product Portfolios and Specifications

Table 139. Sunrise Power Protonic Ceramic Fuel Cell (PCFC) Sales (MW), Revenue (\$ Million), Price (USD/KW) and Gross Margin (2019-2024)

Table 140. Sunrise Power Main Business

Table 141. Sunrise Power Latest Developments



### **List Of Figures**

#### LIST OF FIGURES

- Figure 1. Picture of Protonic Ceramic Fuel Cell (PCFC)
- Figure 2. Protonic Ceramic Fuel Cell (PCFC) Report Years Considered
- Figure 3. Research Objectives
- Figure 4. Research Methodology
- Figure 5. Research Process and Data Source
- Figure 6. Global Protonic Ceramic Fuel Cell (PCFC) Sales Growth Rate 2019-2030 (MW)
- Figure 7. Global Protonic Ceramic Fuel Cell (PCFC) Revenue Growth Rate 2019-2030 (\$ Millions)
- Figure 8. Protonic Ceramic Fuel Cell (PCFC) Sales by Region (2019, 2023 & 2030) & (\$ Millions)
- Figure 9. Product Picture of PEMFC
- Figure 10. Product Picture of DMFC
- Figure 11. Product Picture of PAFC
- Figure 12. Product Picture of SOFC
- Figure 13. Product Picture of MCFC
- Figure 14. Product Picture of AFC
- Figure 15. Global Protonic Ceramic Fuel Cell (PCFC) Sales Market Share by Type in 2023
- Figure 16. Global Protonic Ceramic Fuel Cell (PCFC) Revenue Market Share by Type (2019-2024)
- Figure 17. Protonic Ceramic Fuel Cell (PCFC) Consumed in Portable
- Figure 18. Global Protonic Ceramic Fuel Cell (PCFC) Market: Portable (2019-2024) & (MW)
- Figure 19. Protonic Ceramic Fuel Cell (PCFC) Consumed in Stationary
- Figure 20. Global Protonic Ceramic Fuel Cell (PCFC) Market: Stationary (2019-2024) & (MW)
- Figure 21. Protonic Ceramic Fuel Cell (PCFC) Consumed in Transport
- Figure 22. Global Protonic Ceramic Fuel Cell (PCFC) Market: Transport (2019-2024) & (MW)
- Figure 23. Global Protonic Ceramic Fuel Cell (PCFC) Sales Market Share by Application (2023)
- Figure 24. Global Protonic Ceramic Fuel Cell (PCFC) Revenue Market Share by Application in 2023
- Figure 25. Protonic Ceramic Fuel Cell (PCFC) Sales Market by Company in 2023 (MW)



- Figure 26. Global Protonic Ceramic Fuel Cell (PCFC) Sales Market Share by Company in 2023
- Figure 27. Protonic Ceramic Fuel Cell (PCFC) Revenue Market by Company in 2023 (\$ Million)
- Figure 28. Global Protonic Ceramic Fuel Cell (PCFC) Revenue Market Share by Company in 2023
- Figure 29. Global Protonic Ceramic Fuel Cell (PCFC) Sales Market Share by Geographic Region (2019-2024)
- Figure 30. Global Protonic Ceramic Fuel Cell (PCFC) Revenue Market Share by Geographic Region in 2023
- Figure 31. Americas Protonic Ceramic Fuel Cell (PCFC) Sales 2019-2024 (MW)
- Figure 32. Americas Protonic Ceramic Fuel Cell (PCFC) Revenue 2019-2024 (\$ Millions)
- Figure 33. APAC Protonic Ceramic Fuel Cell (PCFC) Sales 2019-2024 (MW)
- Figure 34. APAC Protonic Ceramic Fuel Cell (PCFC) Revenue 2019-2024 (\$ Millions)
- Figure 35. Europe Protonic Ceramic Fuel Cell (PCFC) Sales 2019-2024 (MW)
- Figure 36. Europe Protonic Ceramic Fuel Cell (PCFC) Revenue 2019-2024 (\$ Millions)
- Figure 37. Middle East & Africa Protonic Ceramic Fuel Cell (PCFC) Sales 2019-2024 (MW)
- Figure 38. Middle East & Africa Protonic Ceramic Fuel Cell (PCFC) Revenue 2019-2024 (\$ Millions)
- Figure 39. Americas Protonic Ceramic Fuel Cell (PCFC) Sales Market Share by Country in 2023
- Figure 40. Americas Protonic Ceramic Fuel Cell (PCFC) Revenue Market Share by Country in 2023
- Figure 41. Americas Protonic Ceramic Fuel Cell (PCFC) Sales Market Share by Type (2019-2024)
- Figure 42. Americas Protonic Ceramic Fuel Cell (PCFC) Sales Market Share by Application (2019-2024)
- Figure 43. United States Protonic Ceramic Fuel Cell (PCFC) Revenue Growth 2019-2024 (\$ Millions)
- Figure 44. Canada Protonic Ceramic Fuel Cell (PCFC) Revenue Growth 2019-2024 (\$ Millions)
- Figure 45. Mexico Protonic Ceramic Fuel Cell (PCFC) Revenue Growth 2019-2024 (\$ Millions)
- Figure 46. Brazil Protonic Ceramic Fuel Cell (PCFC) Revenue Growth 2019-2024 (\$ Millions)
- Figure 47. APAC Protonic Ceramic Fuel Cell (PCFC) Sales Market Share by Region in 2023



- Figure 48. APAC Protonic Ceramic Fuel Cell (PCFC) Revenue Market Share by Regions in 2023
- Figure 49. APAC Protonic Ceramic Fuel Cell (PCFC) Sales Market Share by Type (2019-2024)
- Figure 50. APAC Protonic Ceramic Fuel Cell (PCFC) Sales Market Share by Application (2019-2024)
- Figure 51. China Protonic Ceramic Fuel Cell (PCFC) Revenue Growth 2019-2024 (\$ Millions)
- Figure 52. Japan Protonic Ceramic Fuel Cell (PCFC) Revenue Growth 2019-2024 (\$ Millions)
- Figure 53. South Korea Protonic Ceramic Fuel Cell (PCFC) Revenue Growth 2019-2024 (\$ Millions)
- Figure 54. Southeast Asia Protonic Ceramic Fuel Cell (PCFC) Revenue Growth 2019-2024 (\$ Millions)
- Figure 55. India Protonic Ceramic Fuel Cell (PCFC) Revenue Growth 2019-2024 (\$ Millions)
- Figure 56. Australia Protonic Ceramic Fuel Cell (PCFC) Revenue Growth 2019-2024 (\$ Millions)
- Figure 57. China Taiwan Protonic Ceramic Fuel Cell (PCFC) Revenue Growth 2019-2024 (\$ Millions)
- Figure 58. Europe Protonic Ceramic Fuel Cell (PCFC) Sales Market Share by Country in 2023
- Figure 59. Europe Protonic Ceramic Fuel Cell (PCFC) Revenue Market Share by Country in 2023
- Figure 60. Europe Protonic Ceramic Fuel Cell (PCFC) Sales Market Share by Type (2019-2024)
- Figure 61. Europe Protonic Ceramic Fuel Cell (PCFC) Sales Market Share by Application (2019-2024)
- Figure 62. Germany Protonic Ceramic Fuel Cell (PCFC) Revenue Growth 2019-2024 (\$ Millions)
- Figure 63. France Protonic Ceramic Fuel Cell (PCFC) Revenue Growth 2019-2024 (\$ Millions)
- Figure 64. UK Protonic Ceramic Fuel Cell (PCFC) Revenue Growth 2019-2024 (\$ Millions)
- Figure 65. Italy Protonic Ceramic Fuel Cell (PCFC) Revenue Growth 2019-2024 (\$ Millions)
- Figure 66. Russia Protonic Ceramic Fuel Cell (PCFC) Revenue Growth 2019-2024 (\$ Millions)
- Figure 67. Middle East & Africa Protonic Ceramic Fuel Cell (PCFC) Sales Market Share



by Country in 2023

Figure 68. Middle East & Africa Protonic Ceramic Fuel Cell (PCFC) Revenue Market Share by Country in 2023

Figure 69. Middle East & Africa Protonic Ceramic Fuel Cell (PCFC) Sales Market Share by Type (2019-2024)

Figure 70. Middle East & Africa Protonic Ceramic Fuel Cell (PCFC) Sales Market Share by Application (2019-2024)

Figure 71. Egypt Protonic Ceramic Fuel Cell (PCFC) Revenue Growth 2019-2024 (\$ Millions)

Figure 72. South Africa Protonic Ceramic Fuel Cell (PCFC) Revenue Growth 2019-2024 (\$ Millions)

Figure 73. Israel Protonic Ceramic Fuel Cell (PCFC) Revenue Growth 2019-2024 (\$ Millions)

Figure 74. Turkey Protonic Ceramic Fuel Cell (PCFC) Revenue Growth 2019-2024 (\$ Millions)

Figure 75. GCC Country Protonic Ceramic Fuel Cell (PCFC) Revenue Growth 2019-2024 (\$ Millions)

Figure 76. Manufacturing Cost Structure Analysis of Protonic Ceramic Fuel Cell (PCFC) in 2023

Figure 77. Manufacturing Process Analysis of Protonic Ceramic Fuel Cell (PCFC)

Figure 78. Industry Chain Structure of Protonic Ceramic Fuel Cell (PCFC)

Figure 79. Channels of Distribution

Figure 80. Global Protonic Ceramic Fuel Cell (PCFC) Sales Market Forecast by Region (2025-2030)

Figure 81. Global Protonic Ceramic Fuel Cell (PCFC) Revenue Market Share Forecast by Region (2025-2030)

Figure 82. Global Protonic Ceramic Fuel Cell (PCFC) Sales Market Share Forecast by Type (2025-2030)

Figure 83. Global Protonic Ceramic Fuel Cell (PCFC) Revenue Market Share Forecast by Type (2025-2030)

Figure 84. Global Protonic Ceramic Fuel Cell (PCFC) Sales Market Share Forecast by Application (2025-2030)

Figure 85. Global Protonic Ceramic Fuel Cell (PCFC) Revenue Market Share Forecast by Application (2025-2030)



#### I would like to order

Product name: Global Protonic Ceramic Fuel Cell (PCFC) Market Growth 2024-2030

Product link: <a href="https://marketpublishers.com/r/G6CF40CFBE6EN.html">https://marketpublishers.com/r/G6CF40CFBE6EN.html</a>

Price: US\$ 3,660.00 (Single User License / Electronic Delivery)

If you want to order Corporate License or Hard Copy, please, contact our Customer

Service:

info@marketpublishers.com

### **Payment**

First name: Last name:

To pay by Credit Card (Visa, MasterCard, American Express, PayPal), please, click button on product page <a href="https://marketpublishers.com/r/G6CF40CFBE6EN.html">https://marketpublishers.com/r/G6CF40CFBE6EN.html</a>

To pay by Wire Transfer, please, fill in your contact details in the form below:

Email:	
Company:	
Address:	
City:	
Zip code:	
Country:	
Tel:	
Fax:	
Your message:	
	**All fields are required
	Custumer signature

Please, note that by ordering from marketpublishers.com you are agreeing to our Terms & Conditions at <a href="https://marketpublishers.com/docs/terms.html">https://marketpublishers.com/docs/terms.html</a>

To place an order via fax simply print this form, fill in the information below and fax the completed form to +44 20 7900 3970