

# Global Protective Clothing Tensile Testing Machine Market Growth 2024-2030

https://marketpublishers.com/r/G73AF4D93719EN.html

Date: June 2024

Pages: 114

Price: US\$ 3,660.00 (Single User License)

ID: G73AF4D93719EN

# **Abstracts**

The report requires updating with new data and is sent in 48 hours after order is placed.

A Protective Clothing Tensile Testing Machine is a specialized instrument used to assess the tensile strength and elongation properties of protective clothing materials. This type of testing machine is commonly used in the textile industry, safety equipment manufacturing, and regulatory testing laboratories to evaluate the performance and durability of protective garments such as safety vests, coveralls, gloves, and helmets. The primary function of a Protective Clothing Tensile Testing Machine is to apply controlled tensile forces to a specimen of protective clothing material and measure its mechanical response under tension. By subjecting the material to stretching forces until it breaks, the machine can determine key mechanical properties such as tensile strength, elongation at break, elasticity, and stiffness.

The global Protective Clothing Tensile Testing Machine market size is projected to grow from US\$ million in 2024 to US\$ million in 2030; it is expected to grow at a CAGR of %from 2024 to 2030.

LP Information, Inc. (LPI) 'newest research report, the "Protective Clothing Tensile Testing Machine Industry Forecast" looks at past sales and reviews total world Protective Clothing Tensile Testing Machine sales in 2023, providing a comprehensive analysis by region and market sector of projected Protective Clothing Tensile Testing Machine sales for 2024 through 2030. With Protective Clothing Tensile Testing Machine sales broken down by region, market sector and sub-sector, this report provides a detailed analysis in US\$ millions of the world Protective Clothing Tensile Testing Machine industry.



This Insight Report provides a comprehensive analysis of the global Protective Clothing Tensile Testing Machine landscape and highlights key trends related to product segmentation, company formation, revenue, and market share, latest development, and M&A activity. This report also analyzes the strategies of leading global companies with a focus on Protective Clothing Tensile Testing Machine portfolios and capabilities, market entry strategies, market positions, and geographic footprints, to better understand these firms' unique position in an accelerating global Protective Clothing Tensile Testing Machine market.

This Insight Report evaluates the key market trends, drivers, and affecting factors shaping the global outlook for Protective Clothing Tensile Testing Machine and breaks down the forecast by Type, by Application, geography, and market size to highlight emerging pockets of opportunity. With a transparent methodology based on hundreds of bottom-up qualitative and quantitative market inputs, this study forecast offers a highly nuanced view of the current state and future trajectory in the global Protective Clothing Tensile Testing Machine.

United States market for Protective Clothing Tensile Testing Machine is estimated to increase from US\$ million in 2023 to US\$ million by 2030, at a CAGR of % from 2024 through 2030.

China market for Protective Clothing Tensile Testing Machine is estimated to increase from US\$ million in 2023 to US\$ million by 2030, at a CAGR of % from 2024 through 2030.

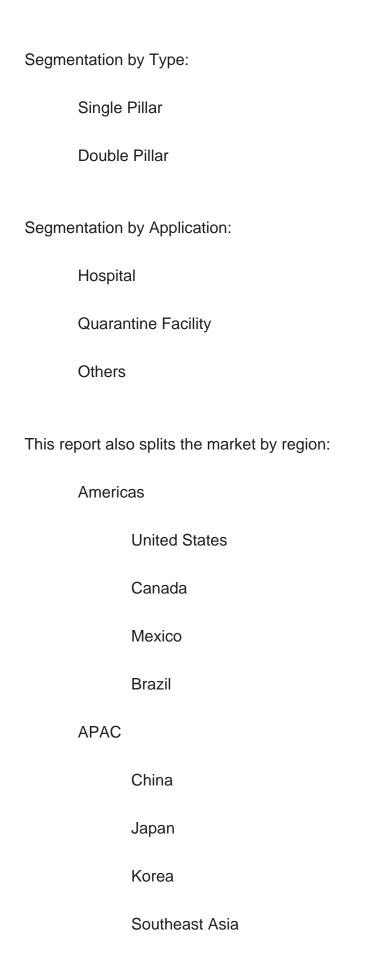
Europe market for Protective Clothing Tensile Testing Machine is estimated to increase from US\$ million in 2023 to US\$ million by 2030, at a CAGR of % from 2024 through 2030.

Global key Protective Clothing Tensile Testing Machine players cover TensileMill CNC, TESTEX Textile Testing Equipment, GESTER Instruments, Haida International, Unuo Instruments, etc. In terms of revenue, the global two largest companies occupied for a share nearly

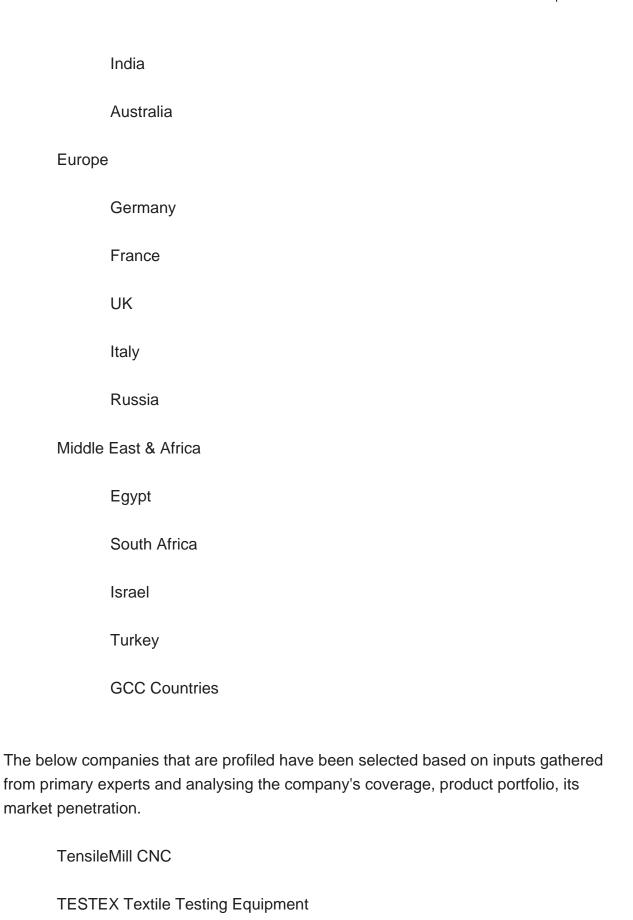
% in 2023.

This report presents a comprehensive overview, market shares, and growth opportunities of Protective Clothing Tensile Testing Machine market by product type, application, key manufacturers and key regions and countries.



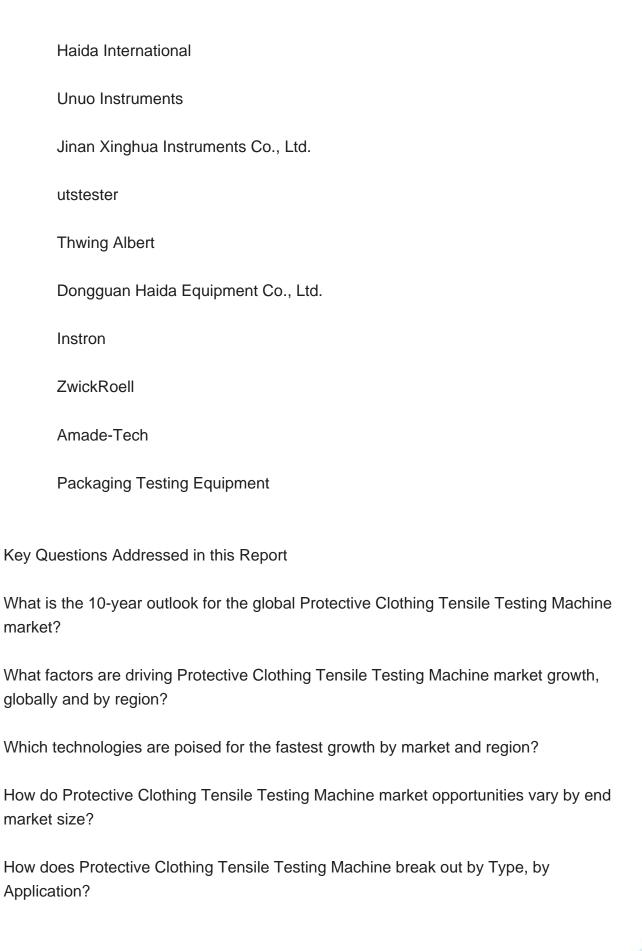






**GESTER Instruments** 







# **Contents**

#### 1 SCOPE OF THE REPORT

- 1.1 Market Introduction
- 1.2 Years Considered
- 1.3 Research Objectives
- 1.4 Market Research Methodology
- 1.5 Research Process and Data Source
- 1.6 Economic Indicators
- 1.7 Currency Considered
- 1.8 Market Estimation Caveats

#### 2 EXECUTIVE SUMMARY

- 2.1 World Market Overview
  - 2.1.1 Global Protective Clothing Tensile Testing Machine Annual Sales 2019-2030
- 2.1.2 World Current & Future Analysis for Protective Clothing Tensile Testing Machine by Geographic Region, 2019, 2023 & 2030
- 2.1.3 World Current & Future Analysis for Protective Clothing Tensile Testing Machine by Country/Region, 2019, 2023 & 2030
- 2.2 Protective Clothing Tensile Testing Machine Segment by Type
  - 2.2.1 Single Pillar
  - 2.2.2 Double Pillar
- 2.3 Protective Clothing Tensile Testing Machine Sales by Type
- 2.3.1 Global Protective Clothing Tensile Testing Machine Sales Market Share by Type (2019-2024)
- 2.3.2 Global Protective Clothing Tensile Testing Machine Revenue and Market Share by Type (2019-2024)
- 2.3.3 Global Protective Clothing Tensile Testing Machine Sale Price by Type (2019-2024)
- 2.4 Protective Clothing Tensile Testing Machine Segment by Application
  - 2.4.1 Hospital
  - 2.4.2 Quarantine Facility
  - 2.4.3 Others
- 2.5 Protective Clothing Tensile Testing Machine Sales by Application
- 2.5.1 Global Protective Clothing Tensile Testing Machine Sale Market Share by Application (2019-2024)
- 2.5.2 Global Protective Clothing Tensile Testing Machine Revenue and Market Share



by Application (2019-2024)

2.5.3 Global Protective Clothing Tensile Testing Machine Sale Price by Application (2019-2024)

#### **3 GLOBAL BY COMPANY**

- 3.1 Global Protective Clothing Tensile Testing Machine Breakdown Data by Company
- 3.1.1 Global Protective Clothing Tensile Testing Machine Annual Sales by Company (2019-2024)
- 3.1.2 Global Protective Clothing Tensile Testing Machine Sales Market Share by Company (2019-2024)
- 3.2 Global Protective Clothing Tensile Testing Machine Annual Revenue by Company (2019-2024)
- 3.2.1 Global Protective Clothing Tensile Testing Machine Revenue by Company (2019-2024)
- 3.2.2 Global Protective Clothing Tensile Testing Machine Revenue Market Share by Company (2019-2024)
- 3.3 Global Protective Clothing Tensile Testing Machine Sale Price by Company
- 3.4 Key Manufacturers Protective Clothing Tensile Testing Machine Producing Area Distribution, Sales Area, Product Type
- 3.4.1 Key Manufacturers Protective Clothing Tensile Testing Machine Product Location Distribution
  - 3.4.2 Players Protective Clothing Tensile Testing Machine Products Offered
- 3.5 Market Concentration Rate Analysis
  - 3.5.1 Competition Landscape Analysis
  - 3.5.2 Concentration Ratio (CR3, CR5 and CR10) & (2019-2024)
- 3.6 New Products and Potential Entrants
- 3.7 Market M&A Activity & Strategy

# 4 WORLD HISTORIC REVIEW FOR PROTECTIVE CLOTHING TENSILE TESTING MACHINE BY GEOGRAPHIC REGION

- 4.1 World Historic Protective Clothing Tensile Testing Machine Market Size by Geographic Region (2019-2024)
- 4.1.1 Global Protective Clothing Tensile Testing Machine Annual Sales by Geographic Region (2019-2024)
- 4.1.2 Global Protective Clothing Tensile Testing Machine Annual Revenue by Geographic Region (2019-2024)
- 4.2 World Historic Protective Clothing Tensile Testing Machine Market Size by



# Country/Region (2019-2024)

- 4.2.1 Global Protective Clothing Tensile Testing Machine Annual Sales by Country/Region (2019-2024)
- 4.2.2 Global Protective Clothing Tensile Testing Machine Annual Revenue by Country/Region (2019-2024)
- 4.3 Americas Protective Clothing Tensile Testing Machine Sales Growth
- 4.4 APAC Protective Clothing Tensile Testing Machine Sales Growth
- 4.5 Europe Protective Clothing Tensile Testing Machine Sales Growth
- 4.6 Middle East & Africa Protective Clothing Tensile Testing Machine Sales Growth

## **5 AMERICAS**

- 5.1 Americas Protective Clothing Tensile Testing Machine Sales by Country
- 5.1.1 Americas Protective Clothing Tensile Testing Machine Sales by Country (2019-2024)
- 5.1.2 Americas Protective Clothing Tensile Testing Machine Revenue by Country (2019-2024)
- 5.2 Americas Protective Clothing Tensile Testing Machine Sales by Type (2019-2024)
- 5.3 Americas Protective Clothing Tensile Testing Machine Sales by Application (2019-2024)
- 5.4 United States
- 5.5 Canada
- 5.6 Mexico
- 5.7 Brazil

#### 6 APAC

- 6.1 APAC Protective Clothing Tensile Testing Machine Sales by Region
  - 6.1.1 APAC Protective Clothing Tensile Testing Machine Sales by Region (2019-2024)
- 6.1.2 APAC Protective Clothing Tensile Testing Machine Revenue by Region (2019-2024)
- 6.2 APAC Protective Clothing Tensile Testing Machine Sales by Type (2019-2024)
- 6.3 APAC Protective Clothing Tensile Testing Machine Sales by Application (2019-2024)
- 6.4 China
- 6.5 Japan
- 6.6 South Korea
- 6.7 Southeast Asia
- 6.8 India



- 6.9 Australia
- 6.10 China Taiwan

#### **7 EUROPE**

- 7.1 Europe Protective Clothing Tensile Testing Machine by Country
- 7.1.1 Europe Protective Clothing Tensile Testing Machine Sales by Country (2019-2024)
- 7.1.2 Europe Protective Clothing Tensile Testing Machine Revenue by Country (2019-2024)
- 7.2 Europe Protective Clothing Tensile Testing Machine Sales by Type (2019-2024)
- 7.3 Europe Protective Clothing Tensile Testing Machine Sales by Application (2019-2024)
- 7.4 Germany
- 7.5 France
- 7.6 UK
- 7.7 Italy
- 7.8 Russia

#### **8 MIDDLE EAST & AFRICA**

- 8.1 Middle East & Africa Protective Clothing Tensile Testing Machine by Country
- 8.1.1 Middle East & Africa Protective Clothing Tensile Testing Machine Sales by Country (2019-2024)
- 8.1.2 Middle East & Africa Protective Clothing Tensile Testing Machine Revenue by Country (2019-2024)
- 8.2 Middle East & Africa Protective Clothing Tensile Testing Machine Sales by Type (2019-2024)
- 8.3 Middle East & Africa Protective Clothing Tensile Testing Machine Sales by Application (2019-2024)
- 8.4 Egypt
- 8.5 South Africa
- 8.6 Israel
- 8.7 Turkey
- 8.8 GCC Countries

## 9 MARKET DRIVERS, CHALLENGES AND TRENDS

9.1 Market Drivers & Growth Opportunities



- 9.2 Market Challenges & Risks
- 9.3 Industry Trends

#### 10 MANUFACTURING COST STRUCTURE ANALYSIS

- 10.1 Raw Material and Suppliers
- 10.2 Manufacturing Cost Structure Analysis of Protective Clothing Tensile Testing Machine
- 10.3 Manufacturing Process Analysis of Protective Clothing Tensile Testing Machine
- 10.4 Industry Chain Structure of Protective Clothing Tensile Testing Machine

## 11 MARKETING, DISTRIBUTORS AND CUSTOMER

- 11.1 Sales Channel
  - 11.1.1 Direct Channels
  - 11.1.2 Indirect Channels
- 11.2 Protective Clothing Tensile Testing Machine Distributors
- 11.3 Protective Clothing Tensile Testing Machine Customer

# 12 WORLD FORECAST REVIEW FOR PROTECTIVE CLOTHING TENSILE TESTING MACHINE BY GEOGRAPHIC REGION

- 12.1 Global Protective Clothing Tensile Testing Machine Market Size Forecast by Region
- 12.1.1 Global Protective Clothing Tensile Testing Machine Forecast by Region (2025-2030)
- 12.1.2 Global Protective Clothing Tensile Testing Machine Annual Revenue Forecast by Region (2025-2030)
- 12.2 Americas Forecast by Country (2025-2030)
- 12.3 APAC Forecast by Region (2025-2030)
- 12.4 Europe Forecast by Country (2025-2030)
- 12.5 Middle East & Africa Forecast by Country (2025-2030)
- 12.6 Global Protective Clothing Tensile Testing Machine Forecast by Type (2025-2030)
- 12.7 Global Protective Clothing Tensile Testing Machine Forecast by Application (2025-2030)

#### 13 KEY PLAYERS ANALYSIS

#### 13.1 TensileMill CNC



- 13.1.1 TensileMill CNC Company Information
- 13.1.2 TensileMill CNC Protective Clothing Tensile Testing Machine Product Portfolios and Specifications
- 13.1.3 TensileMill CNC Protective Clothing Tensile Testing Machine Sales, Revenue, Price and Gross Margin (2019-2024)
  - 13.1.4 TensileMill CNC Main Business Overview
  - 13.1.5 TensileMill CNC Latest Developments
- 13.2 TESTEX Textile Testing Equipment
- 13.2.1 TESTEX Textile Testing Equipment Company Information
- 13.2.2 TESTEX Textile Testing Equipment Protective Clothing Tensile Testing Machine Product Portfolios and Specifications
- 13.2.3 TESTEX Textile Testing Equipment Protective Clothing Tensile Testing Machine Sales, Revenue, Price and Gross Margin (2019-2024)
  - 13.2.4 TESTEX Textile Testing Equipment Main Business Overview
  - 13.2.5 TESTEX Textile Testing Equipment Latest Developments
- 13.3 GESTER Instruments
  - 13.3.1 GESTER Instruments Company Information
- 13.3.2 GESTER Instruments Protective Clothing Tensile Testing Machine Product Portfolios and Specifications
- 13.3.3 GESTER Instruments Protective Clothing Tensile Testing Machine Sales, Revenue, Price and Gross Margin (2019-2024)
  - 13.3.4 GESTER Instruments Main Business Overview
  - 13.3.5 GESTER Instruments Latest Developments
- 13.4 Haida International
- 13.4.1 Haida International Company Information
- 13.4.2 Haida International Protective Clothing Tensile Testing Machine Product Portfolios and Specifications
- 13.4.3 Haida International Protective Clothing Tensile Testing Machine Sales, Revenue, Price and Gross Margin (2019-2024)
- 13.4.4 Haida International Main Business Overview
- 13.4.5 Haida International Latest Developments
- 13.5 Unuo Instruments
  - 13.5.1 Unuo Instruments Company Information
- 13.5.2 Unuo Instruments Protective Clothing Tensile Testing Machine Product Portfolios and Specifications
- 13.5.3 Unuo Instruments Protective Clothing Tensile Testing Machine Sales, Revenue, Price and Gross Margin (2019-2024)
  - 13.5.4 Unuo Instruments Main Business Overview
  - 13.5.5 Unuo Instruments Latest Developments



- 13.6 Jinan Xinghua Instruments Co., Ltd.
  - 13.6.1 Jinan Xinghua Instruments Co., Ltd. Company Information
- 13.6.2 Jinan Xinghua Instruments Co., Ltd. Protective Clothing Tensile Testing Machine Product Portfolios and Specifications
- 13.6.3 Jinan Xinghua Instruments Co., Ltd. Protective Clothing Tensile Testing Machine Sales, Revenue, Price and Gross Margin (2019-2024)
  - 13.6.4 Jinan Xinghua Instruments Co., Ltd. Main Business Overview
  - 13.6.5 Jinan Xinghua Instruments Co., Ltd. Latest Developments
- 13.7 utstester
  - 13.7.1 utstester Company Information
- 13.7.2 utstester Protective Clothing Tensile Testing Machine Product Portfolios and Specifications
- 13.7.3 utstester Protective Clothing Tensile Testing Machine Sales, Revenue, Price and Gross Margin (2019-2024)
  - 13.7.4 utstester Main Business Overview
  - 13.7.5 utstester Latest Developments
- 13.8 Thwing Albert
  - 13.8.1 Thwing Albert Company Information
- 13.8.2 Thwing Albert Protective Clothing Tensile Testing Machine Product Portfolios and Specifications
- 13.8.3 Thwing Albert Protective Clothing Tensile Testing Machine Sales, Revenue, Price and Gross Margin (2019-2024)
  - 13.8.4 Thwing Albert Main Business Overview
  - 13.8.5 Thwing Albert Latest Developments
- 13.9 Dongguan Haida Equipment Co., Ltd.
  - 13.9.1 Dongguan Haida Equipment Co., Ltd. Company Information
- 13.9.2 Dongguan Haida Equipment Co., Ltd. Protective Clothing Tensile Testing Machine Product Portfolios and Specifications
- 13.9.3 Dongguan Haida Equipment Co., Ltd. Protective Clothing Tensile Testing Machine Sales, Revenue, Price and Gross Margin (2019-2024)
  - 13.9.4 Dongguan Haida Equipment Co., Ltd. Main Business Overview
  - 13.9.5 Dongguan Haida Equipment Co., Ltd. Latest Developments
- 13.10 Instron
  - 13.10.1 Instron Company Information
- 13.10.2 Instron Protective Clothing Tensile Testing Machine Product Portfolios and Specifications
- 13.10.3 Instron Protective Clothing Tensile Testing Machine Sales, Revenue, Price and Gross Margin (2019-2024)
  - 13.10.4 Instron Main Business Overview



- 13.10.5 Instron Latest Developments
- 13.11 ZwickRoell
- 13.11.1 ZwickRoell Company Information
- 13.11.2 ZwickRoell Protective Clothing Tensile Testing Machine Product Portfolios and Specifications
- 13.11.3 ZwickRoell Protective Clothing Tensile Testing Machine Sales, Revenue, Price and Gross Margin (2019-2024)
  - 13.11.4 ZwickRoell Main Business Overview
  - 13.11.5 ZwickRoell Latest Developments
- 13.12 Amade-Tech
  - 13.12.1 Amade-Tech Company Information
- 13.12.2 Amade-Tech Protective Clothing Tensile Testing Machine Product Portfolios and Specifications
- 13.12.3 Amade-Tech Protective Clothing Tensile Testing Machine Sales, Revenue, Price and Gross Margin (2019-2024)
  - 13.12.4 Amade-Tech Main Business Overview
  - 13.12.5 Amade-Tech Latest Developments
- 13.13 Packaging Testing Equipment
  - 13.13.1 Packaging Testing Equipment Company Information
- 13.13.2 Packaging Testing Equipment Protective Clothing Tensile Testing Machine Product Portfolios and Specifications
- 13.13.3 Packaging Testing Equipment Protective Clothing Tensile Testing Machine Sales, Revenue, Price and Gross Margin (2019-2024)
  - 13.13.4 Packaging Testing Equipment Main Business Overview
  - 13.13.5 Packaging Testing Equipment Latest Developments

#### 14 RESEARCH FINDINGS AND CONCLUSION



# **List Of Tables**

#### LIST OF TABLES

Table 1. Protective Clothing Tensile Testing Machine Annual Sales CAGR by Geographic Region (2019, 2023 & 2030) & (\$ millions)

Table 2. Protective Clothing Tensile Testing Machine Annual Sales CAGR by Country/Region (2019, 2023 & 2030) & (\$ millions)

Table 3. Major Players of Single Pillar

Table 4. Major Players of Double Pillar

Table 5. Global Protective Clothing Tensile Testing Machine Sales by Type (2019-2024) & (K Units)

Table 6. Global Protective Clothing Tensile Testing Machine Sales Market Share by Type (2019-2024)

Table 7. Global Protective Clothing Tensile Testing Machine Revenue by Type (2019-2024) & (\$ million)

Table 8. Global Protective Clothing Tensile Testing Machine Revenue Market Share by Type (2019-2024)

Table 9. Global Protective Clothing Tensile Testing Machine Sale Price by Type (2019-2024) & (US\$/Unit)

Table 10. Global Protective Clothing Tensile Testing Machine Sale by Application (2019-2024) & (K Units)

Table 11. Global Protective Clothing Tensile Testing Machine Sale Market Share by Application (2019-2024)

Table 12. Global Protective Clothing Tensile Testing Machine Revenue by Application (2019-2024) & (\$ million)

Table 13. Global Protective Clothing Tensile Testing Machine Revenue Market Share by Application (2019-2024)

Table 14. Global Protective Clothing Tensile Testing Machine Sale Price by Application (2019-2024) & (US\$/Unit)

Table 15. Global Protective Clothing Tensile Testing Machine Sales by Company (2019-2024) & (K Units)

Table 16. Global Protective Clothing Tensile Testing Machine Sales Market Share by Company (2019-2024)

Table 17. Global Protective Clothing Tensile Testing Machine Revenue by Company (2019-2024) & (\$ millions)

Table 18. Global Protective Clothing Tensile Testing Machine Revenue Market Share by Company (2019-2024)

Table 19. Global Protective Clothing Tensile Testing Machine Sale Price by Company



(2019-2024) & (US\$/Unit)

Table 20. Key Manufacturers Protective Clothing Tensile Testing Machine Producing Area Distribution and Sales Area

Table 21. Players Protective Clothing Tensile Testing Machine Products Offered

Table 22. Protective Clothing Tensile Testing Machine Concentration Ratio (CR3, CR5 and CR10) & (2019-2024)

Table 23. New Products and Potential Entrants

Table 24. Market M&A Activity & Strategy

Table 25. Global Protective Clothing Tensile Testing Machine Sales by Geographic Region (2019-2024) & (K Units)

Table 26. Global Protective Clothing Tensile Testing Machine Sales Market Share Geographic Region (2019-2024)

Table 27. Global Protective Clothing Tensile Testing Machine Revenue by Geographic Region (2019-2024) & (\$ millions)

Table 28. Global Protective Clothing Tensile Testing Machine Revenue Market Share by Geographic Region (2019-2024)

Table 29. Global Protective Clothing Tensile Testing Machine Sales by Country/Region (2019-2024) & (K Units)

Table 30. Global Protective Clothing Tensile Testing Machine Sales Market Share by Country/Region (2019-2024)

Table 31. Global Protective Clothing Tensile Testing Machine Revenue by Country/Region (2019-2024) & (\$ millions)

Table 32. Global Protective Clothing Tensile Testing Machine Revenue Market Share by Country/Region (2019-2024)

Table 33. Americas Protective Clothing Tensile Testing Machine Sales by Country (2019-2024) & (K Units)

Table 34. Americas Protective Clothing Tensile Testing Machine Sales Market Share by Country (2019-2024)

Table 35. Americas Protective Clothing Tensile Testing Machine Revenue by Country (2019-2024) & (\$ millions)

Table 36. Americas Protective Clothing Tensile Testing Machine Sales by Type (2019-2024) & (K Units)

Table 37. Americas Protective Clothing Tensile Testing Machine Sales by Application (2019-2024) & (K Units)

Table 38. APAC Protective Clothing Tensile Testing Machine Sales by Region (2019-2024) & (K Units)

Table 39. APAC Protective Clothing Tensile Testing Machine Sales Market Share by Region (2019-2024)

Table 40. APAC Protective Clothing Tensile Testing Machine Revenue by Region



(2019-2024) & (\$ millions)

Table 41. APAC Protective Clothing Tensile Testing Machine Sales by Type (2019-2024) & (K Units)

Table 42. APAC Protective Clothing Tensile Testing Machine Sales by Application (2019-2024) & (K Units)

Table 43. Europe Protective Clothing Tensile Testing Machine Sales by Country (2019-2024) & (K Units)

Table 44. Europe Protective Clothing Tensile Testing Machine Revenue by Country (2019-2024) & (\$ millions)

Table 45. Europe Protective Clothing Tensile Testing Machine Sales by Type (2019-2024) & (K Units)

Table 46. Europe Protective Clothing Tensile Testing Machine Sales by Application (2019-2024) & (K Units)

Table 47. Middle East & Africa Protective Clothing Tensile Testing Machine Sales by Country (2019-2024) & (K Units)

Table 48. Middle East & Africa Protective Clothing Tensile Testing Machine Revenue Market Share by Country (2019-2024)

Table 49. Middle East & Africa Protective Clothing Tensile Testing Machine Sales by Type (2019-2024) & (K Units)

Table 50. Middle East & Africa Protective Clothing Tensile Testing Machine Sales by Application (2019-2024) & (K Units)

Table 51. Key Market Drivers & Growth Opportunities of Protective Clothing Tensile Testing Machine

Table 52. Key Market Challenges & Risks of Protective Clothing Tensile Testing Machine

Table 53. Key Industry Trends of Protective Clothing Tensile Testing Machine

Table 54. Protective Clothing Tensile Testing Machine Raw Material

Table 55. Key Suppliers of Raw Materials

Table 56. Protective Clothing Tensile Testing Machine Distributors List

Table 57. Protective Clothing Tensile Testing Machine Customer List

Table 58. Global Protective Clothing Tensile Testing Machine Sales Forecast by Region (2025-2030) & (K Units)

Table 59. Global Protective Clothing Tensile Testing Machine Revenue Forecast by Region (2025-2030) & (\$ millions)

Table 60. Americas Protective Clothing Tensile Testing Machine Sales Forecast by Country (2025-2030) & (K Units)

Table 61. Americas Protective Clothing Tensile Testing Machine Annual Revenue Forecast by Country (2025-2030) & (\$ millions)

Table 62. APAC Protective Clothing Tensile Testing Machine Sales Forecast by Region



(2025-2030) & (K Units)

Table 63. APAC Protective Clothing Tensile Testing Machine Annual Revenue Forecast by Region (2025-2030) & (\$ millions)

Table 64. Europe Protective Clothing Tensile Testing Machine Sales Forecast by Country (2025-2030) & (K Units)

Table 65. Europe Protective Clothing Tensile Testing Machine Revenue Forecast by Country (2025-2030) & (\$ millions)

Table 66. Middle East & Africa Protective Clothing Tensile Testing Machine Sales Forecast by Country (2025-2030) & (K Units)

Table 67. Middle East & Africa Protective Clothing Tensile Testing Machine Revenue Forecast by Country (2025-2030) & (\$ millions)

Table 68. Global Protective Clothing Tensile Testing Machine Sales Forecast by Type (2025-2030) & (K Units)

Table 69. Global Protective Clothing Tensile Testing Machine Revenue Forecast by Type (2025-2030) & (\$ millions)

Table 70. Global Protective Clothing Tensile Testing Machine Sales Forecast by Application (2025-2030) & (K Units)

Table 71. Global Protective Clothing Tensile Testing Machine Revenue Forecast by Application (2025-2030) & (\$ millions)

Table 72. TensileMill CNC Basic Information, Protective Clothing Tensile Testing Machine Manufacturing Base, Sales Area and Its Competitors

Table 73. TensileMill CNC Protective Clothing Tensile Testing Machine Product Portfolios and Specifications

Table 74. TensileMill CNC Protective Clothing Tensile Testing Machine Sales (K Units),

Revenue (\$ Million), Price (US\$/Unit) and Gross Margin (2019-2024)

Table 75. TensileMill CNC Main Business

Table 76. TensileMill CNC Latest Developments

Table 77. TESTEX Textile Testing Equipment Basic Information, Protective Clothing

Tensile Testing Machine Manufacturing Base, Sales Area and Its Competitors

Table 78. TESTEX Textile Testing Equipment Protective Clothing Tensile Testing Machine Product Portfolios and Specifications

Table 79. TESTEX Textile Testing Equipment Protective Clothing Tensile Testing Machine Sales (K Units), Revenue (\$ Million), Price (US\$/Unit) and Gross Margin (2019-2024)

Table 80. TESTEX Textile Testing Equipment Main Business

Table 81. TESTEX Textile Testing Equipment Latest Developments

Table 82. GESTER Instruments Basic Information, Protective Clothing Tensile Testing Machine Manufacturing Base, Sales Area and Its Competitors

Table 83. GESTER Instruments Protective Clothing Tensile Testing Machine Product



Portfolios and Specifications

Table 84. GESTER Instruments Protective Clothing Tensile Testing Machine Sales (K

Units), Revenue (\$ Million), Price (US\$/Unit) and Gross Margin (2019-2024)

Table 85. GESTER Instruments Main Business

Table 86. GESTER Instruments Latest Developments

Table 87. Haida International Basic Information, Protective Clothing Tensile Testing

Machine Manufacturing Base, Sales Area and Its Competitors

Table 88. Haida International Protective Clothing Tensile Testing Machine Product

Portfolios and Specifications

Table 89. Haida International Protective Clothing Tensile Testing Machine Sales (K

Units), Revenue (\$ Million), Price (US\$/Unit) and Gross Margin (2019-2024)

Table 90. Haida International Main Business

Table 91. Haida International Latest Developments

Table 92. Unuo Instruments Basic Information, Protective Clothing Tensile Testing

Machine Manufacturing Base, Sales Area and Its Competitors

Table 93. Unuo Instruments Protective Clothing Tensile Testing Machine Product

Portfolios and Specifications

Table 94. Unuo Instruments Protective Clothing Tensile Testing Machine Sales (K

Units), Revenue (\$ Million), Price (US\$/Unit) and Gross Margin (2019-2024)

Table 95. Unuo Instruments Main Business

Table 96. Unuo Instruments Latest Developments

Table 97. Jinan Xinghua Instruments Co., Ltd. Basic Information, Protective Clothing

Tensile Testing Machine Manufacturing Base, Sales Area and Its Competitors

Table 98. Jinan Xinghua Instruments Co., Ltd. Protective Clothing Tensile Testing

Machine Product Portfolios and Specifications

Table 99. Jinan Xinghua Instruments Co., Ltd. Protective Clothing Tensile Testing

Machine Sales (K Units), Revenue (\$ Million), Price (US\$/Unit) and Gross Margin

(2019-2024)

Table 100. Jinan Xinghua Instruments Co., Ltd. Main Business

Table 101. Jinan Xinghua Instruments Co., Ltd. Latest Developments

Table 102. utstester Basic Information, Protective Clothing Tensile Testing Machine

Manufacturing Base, Sales Area and Its Competitors

Table 103. utstester Protective Clothing Tensile Testing Machine Product Portfolios and

**Specifications** 

Table 104. utstester Protective Clothing Tensile Testing Machine Sales (K Units),

Revenue (\$ Million), Price (US\$/Unit) and Gross Margin (2019-2024)

Table 105. utstester Main Business

Table 106. utstester Latest Developments

Table 107. Thwing Albert Basic Information, Protective Clothing Tensile Testing



Machine Manufacturing Base, Sales Area and Its Competitors

Table 108. Thwing Albert Protective Clothing Tensile Testing Machine Product Portfolios and Specifications

Table 109. Thwing Albert Protective Clothing Tensile Testing Machine Sales (K Units), Revenue (\$ Million), Price (US\$/Unit) and Gross Margin (2019-2024)

Table 110. Thwing Albert Main Business

Table 111. Thwing Albert Latest Developments

Table 112. Dongguan Haida Equipment Co., Ltd. Basic Information, Protective Clothing Tensile Testing Machine Manufacturing Base, Sales Area and Its Competitors

Table 113. Dongguan Haida Equipment Co., Ltd. Protective Clothing Tensile Testing Machine Product Portfolios and Specifications

Table 114. Dongguan Haida Equipment Co., Ltd. Protective Clothing Tensile Testing Machine Sales (K Units), Revenue (\$ Million), Price (US\$/Unit) and Gross Margin (2019-2024)

Table 115. Dongguan Haida Equipment Co., Ltd. Main Business

Table 116. Dongguan Haida Equipment Co., Ltd. Latest Developments

Table 117. Instron Basic Information, Protective Clothing Tensile Testing Machine Manufacturing Base, Sales Area and Its Competitors

Table 118. Instron Protective Clothing Tensile Testing Machine Product Portfolios and Specifications

Table 119. Instron Protective Clothing Tensile Testing Machine Sales (K Units),

Revenue (\$ Million), Price (US\$/Unit) and Gross Margin (2019-2024)

Table 120. Instron Main Business

Table 121. Instron Latest Developments

Table 122. ZwickRoell Basic Information, Protective Clothing Tensile Testing Machine Manufacturing Base, Sales Area and Its Competitors

Table 123. ZwickRoell Protective Clothing Tensile Testing Machine Product Portfolios and Specifications

Table 124. ZwickRoell Protective Clothing Tensile Testing Machine Sales (K Units),

Revenue (\$ Million), Price (US\$/Unit) and Gross Margin (2019-2024)

Table 125. ZwickRoell Main Business

Table 126. ZwickRoell Latest Developments

Table 127. Amade-Tech Basic Information, Protective Clothing Tensile Testing Machine Manufacturing Base, Sales Area and Its Competitors

Table 128. Amade-Tech Protective Clothing Tensile Testing Machine Product Portfolios and Specifications

Table 129. Amade-Tech Protective Clothing Tensile Testing Machine Sales (K Units),

Revenue (\$ Million), Price (US\$/Unit) and Gross Margin (2019-2024)

Table 130. Amade-Tech Main Business



Table 131. Amade-Tech Latest Developments

Table 132. Packaging Testing Equipment Basic Information, Protective Clothing Tensile Testing Machine Manufacturing Base, Sales Area and Its Competitors

Table 133. Packaging Testing Equipment Protective Clothing Tensile Testing Machine Product Portfolios and Specifications

Table 134. Packaging Testing Equipment Protective Clothing Tensile Testing Machine Sales (K Units), Revenue (\$ Million), Price (US\$/Unit) and Gross Margin (2019-2024)

Table 135. Packaging Testing Equipment Main Business

Table 136. Packaging Testing Equipment Latest Developments



# **List Of Figures**

#### **LIST OF FIGURES**

- Figure 1. Picture of Protective Clothing Tensile Testing Machine
- Figure 2. Protective Clothing Tensile Testing Machine Report Years Considered
- Figure 3. Research Objectives
- Figure 4. Research Methodology
- Figure 5. Research Process and Data Source
- Figure 6. Global Protective Clothing Tensile Testing Machine Sales Growth Rate 2019-2030 (K Units)
- Figure 7. Global Protective Clothing Tensile Testing Machine Revenue Growth Rate 2019-2030 (\$ millions)
- Figure 8. Protective Clothing Tensile Testing Machine Sales by Geographic Region (2019, 2023 & 2030) & (\$ millions)
- Figure 9. Protective Clothing Tensile Testing Machine Sales Market Share by Country/Region (2023)
- Figure 10. Protective Clothing Tensile Testing Machine Sales Market Share by Country/Region (2019, 2023 & 2030)
- Figure 11. Product Picture of Single Pillar
- Figure 12. Product Picture of Double Pillar
- Figure 13. Global Protective Clothing Tensile Testing Machine Sales Market Share by Type in 2023
- Figure 14. Global Protective Clothing Tensile Testing Machine Revenue Market Share by Type (2019-2024)
- Figure 15. Protective Clothing Tensile Testing Machine Consumed in Hospital
- Figure 16. Global Protective Clothing Tensile Testing Machine Market: Hospital (2019-2024) & (K Units)
- Figure 17. Protective Clothing Tensile Testing Machine Consumed in Quarantine Facility
- Figure 18. Global Protective Clothing Tensile Testing Machine Market: Quarantine Facility (2019-2024) & (K Units)
- Figure 19. Protective Clothing Tensile Testing Machine Consumed in Others
- Figure 20. Global Protective Clothing Tensile Testing Machine Market: Others (2019-2024) & (K Units)
- Figure 21. Global Protective Clothing Tensile Testing Machine Sale Market Share by Application (2023)
- Figure 22. Global Protective Clothing Tensile Testing Machine Revenue Market Share by Application in 2023



- Figure 23. Protective Clothing Tensile Testing Machine Sales by Company in 2023 (K Units)
- Figure 24. Global Protective Clothing Tensile Testing Machine Sales Market Share by Company in 2023
- Figure 25. Protective Clothing Tensile Testing Machine Revenue by Company in 2023 (\$ millions)
- Figure 26. Global Protective Clothing Tensile Testing Machine Revenue Market Share by Company in 2023
- Figure 27. Global Protective Clothing Tensile Testing Machine Sales Market Share by Geographic Region (2019-2024)
- Figure 28. Global Protective Clothing Tensile Testing Machine Revenue Market Share by Geographic Region in 2023
- Figure 29. Americas Protective Clothing Tensile Testing Machine Sales 2019-2024 (K Units)
- Figure 30. Americas Protective Clothing Tensile Testing Machine Revenue 2019-2024 (\$ millions)
- Figure 31. APAC Protective Clothing Tensile Testing Machine Sales 2019-2024 (K Units)
- Figure 32. APAC Protective Clothing Tensile Testing Machine Revenue 2019-2024 (\$ millions)
- Figure 33. Europe Protective Clothing Tensile Testing Machine Sales 2019-2024 (K Units)
- Figure 34. Europe Protective Clothing Tensile Testing Machine Revenue 2019-2024 (\$ millions)
- Figure 35. Middle East & Africa Protective Clothing Tensile Testing Machine Sales 2019-2024 (K Units)
- Figure 36. Middle East & Africa Protective Clothing Tensile Testing Machine Revenue 2019-2024 (\$ millions)
- Figure 37. Americas Protective Clothing Tensile Testing Machine Sales Market Share by Country in 2023
- Figure 38. Americas Protective Clothing Tensile Testing Machine Revenue Market Share by Country (2019-2024)
- Figure 39. Americas Protective Clothing Tensile Testing Machine Sales Market Share by Type (2019-2024)
- Figure 40. Americas Protective Clothing Tensile Testing Machine Sales Market Share by Application (2019-2024)
- Figure 41. United States Protective Clothing Tensile Testing Machine Revenue Growth 2019-2024 (\$ millions)
- Figure 42. Canada Protective Clothing Tensile Testing Machine Revenue Growth



2019-2024 (\$ millions)

Figure 43. Mexico Protective Clothing Tensile Testing Machine Revenue Growth 2019-2024 (\$ millions)

Figure 44. Brazil Protective Clothing Tensile Testing Machine Revenue Growth 2019-2024 (\$ millions)

Figure 45. APAC Protective Clothing Tensile Testing Machine Sales Market Share by Region in 2023

Figure 46. APAC Protective Clothing Tensile Testing Machine Revenue Market Share by Region (2019-2024)

Figure 47. APAC Protective Clothing Tensile Testing Machine Sales Market Share by Type (2019-2024)

Figure 48. APAC Protective Clothing Tensile Testing Machine Sales Market Share by Application (2019-2024)

Figure 49. China Protective Clothing Tensile Testing Machine Revenue Growth 2019-2024 (\$ millions)

Figure 50. Japan Protective Clothing Tensile Testing Machine Revenue Growth 2019-2024 (\$ millions)

Figure 51. South Korea Protective Clothing Tensile Testing Machine Revenue Growth 2019-2024 (\$ millions)

Figure 52. Southeast Asia Protective Clothing Tensile Testing Machine Revenue Growth 2019-2024 (\$ millions)

Figure 53. India Protective Clothing Tensile Testing Machine Revenue Growth 2019-2024 (\$ millions)

Figure 54. Australia Protective Clothing Tensile Testing Machine Revenue Growth 2019-2024 (\$ millions)

Figure 55. China Taiwan Protective Clothing Tensile Testing Machine Revenue Growth 2019-2024 (\$ millions)

Figure 56. Europe Protective Clothing Tensile Testing Machine Sales Market Share by Country in 2023

Figure 57. Europe Protective Clothing Tensile Testing Machine Revenue Market Share by Country (2019-2024)

Figure 58. Europe Protective Clothing Tensile Testing Machine Sales Market Share by Type (2019-2024)

Figure 59. Europe Protective Clothing Tensile Testing Machine Sales Market Share by Application (2019-2024)

Figure 60. Germany Protective Clothing Tensile Testing Machine Revenue Growth 2019-2024 (\$ millions)

Figure 61. France Protective Clothing Tensile Testing Machine Revenue Growth 2019-2024 (\$ millions)



Figure 62. UK Protective Clothing Tensile Testing Machine Revenue Growth 2019-2024 (\$ millions)

Figure 63. Italy Protective Clothing Tensile Testing Machine Revenue Growth 2019-2024 (\$ millions)

Figure 64. Russia Protective Clothing Tensile Testing Machine Revenue Growth 2019-2024 (\$ millions)

Figure 65. Middle East & Africa Protective Clothing Tensile Testing Machine Sales Market Share by Country (2019-2024)

Figure 66. Middle East & Africa Protective Clothing Tensile Testing Machine Sales Market Share by Type (2019-2024)

Figure 67. Middle East & Africa Protective Clothing Tensile Testing Machine Sales Market Share by Application (2019-2024)

Figure 68. Egypt Protective Clothing Tensile Testing Machine Revenue Growth 2019-2024 (\$ millions)

Figure 69. South Africa Protective Clothing Tensile Testing Machine Revenue Growth 2019-2024 (\$ millions)

Figure 70. Israel Protective Clothing Tensile Testing Machine Revenue Growth 2019-2024 (\$ millions)

Figure 71. Turkey Protective Clothing Tensile Testing Machine Revenue Growth 2019-2024 (\$ millions)

Figure 72. GCC Countries Protective Clothing Tensile Testing Machine Revenue Growth 2019-2024 (\$ millions)

Figure 73. Manufacturing Cost Structure Analysis of Protective Clothing Tensile Testing Machine in 2023

Figure 74. Manufacturing Process Analysis of Protective Clothing Tensile Testing Machine

Figure 75. Industry Chain Structure of Protective Clothing Tensile Testing Machine

Figure 76. Channels of Distribution

Figure 77. Global Protective Clothing Tensile Testing Machine Sales Market Forecast by Region (2025-2030)

Figure 78. Global Protective Clothing Tensile Testing Machine Revenue Market Share Forecast by Region (2025-2030)

Figure 79. Global Protective Clothing Tensile Testing Machine Sales Market Share Forecast by Type (2025-2030)

Figure 80. Global Protective Clothing Tensile Testing Machine Revenue Market Share Forecast by Type (2025-2030)

Figure 81. Global Protective Clothing Tensile Testing Machine Sales Market Share Forecast by Application (2025-2030)

Figure 82. Global Protective Clothing Tensile Testing Machine Revenue Market Share



Forecast by Application (2025-2030)



#### I would like to order

Product name: Global Protective Clothing Tensile Testing Machine Market Growth 2024-2030

Product link: https://marketpublishers.com/r/G73AF4D93719EN.html

Price: US\$ 3,660.00 (Single User License / Electronic Delivery)

If you want to order Corporate License or Hard Copy, please, contact our Customer

Service:

info@marketpublishers.com

# **Payment**

To pay by Credit Card (Visa, MasterCard, American Express, PayPal), please, click button on product page <a href="https://marketpublishers.com/r/G73AF4D93719EN.html">https://marketpublishers.com/r/G73AF4D93719EN.html</a>

To pay by Wire Transfer, please, fill in your contact details in the form below:

First name:	
Last name:	
Email:	
Company:	
Address:	
City:	
Zip code:	
Country:	
Tel:	
Fax:	
Your message:	
	**All fields are required
	Custumer signature

Please, note that by ordering from marketpublishers.com you are agreeing to our Terms & Conditions at <a href="https://marketpublishers.com/docs/terms.html">https://marketpublishers.com/docs/terms.html</a>

To place an order via fax simply print this form, fill in the information below and fax the completed form to +44 20 7900 3970