

# Global Prochloraz Fungicide Market Growth 2023-2029

https://marketpublishers.com/r/GCE53A68C0C7EN.html

Date: November 2023

Pages: 94

Price: US\$ 3,660.00 (Single User License)

ID: GCE53A68C0C7EN

#### **Abstracts**

The report requires updating with new data and is sent in 48 hours after order is placed.

According to our LPI (LP Information) latest study, the global Prochloraz Fungicide market size was valued at US\$ million in 2022. With growing demand in downstream market, the Prochloraz Fungicide is forecast to a readjusted size of US\$ million by 2029 with a CAGR of % during review period.

The research report highlights the growth potential of the global Prochloraz Fungicide market. Prochloraz Fungicide are expected to show stable growth in the future market. However, product differentiation, reducing costs, and supply chain optimization remain crucial for the widespread adoption of Prochloraz Fungicide. Market players need to invest in research and development, forge strategic partnerships, and align their offerings with evolving consumer preferences to capitalize on the immense opportunities presented by the Prochloraz Fungicide market.

Prochloraz is a broad-spectrum fungicide that is used to control a wide range of fungal diseases in various crops.

#### Key Features:

The report on Prochloraz Fungicide market reflects various aspects and provide valuable insights into the industry.

Market Size and Growth: The research report provide an overview of the current size and growth of the Prochloraz Fungicide market. It may include historical data, market segmentation by Type (e.g., 25% Prochloraz Water Emulsion, 45% Prochloraz Water Emulsion), and regional breakdowns.



Market Drivers and Challenges: The report can identify and analyse the factors driving the growth of the Prochloraz Fungicide market, such as government regulations, environmental concerns, technological advancements, and changing consumer preferences. It can also highlight the challenges faced by the industry, including infrastructure limitations, range anxiety, and high upfront costs.

Competitive Landscape: The research report provides analysis of the competitive landscape within the Prochloraz Fungicide market. It includes profiles of key players, their market share, strategies, and product offerings. The report can also highlight emerging players and their potential impact on the market.

Technological Developments: The research report can delve into the latest technological developments in the Prochloraz Fungicide industry. This include advancements in Prochloraz Fungicide technology, Prochloraz Fungicide new entrants, Prochloraz Fungicide new investment, and other innovations that are shaping the future of Prochloraz Fungicide.

Downstream Procumbent Preference: The report can shed light on customer procumbent behaviour and adoption trends in the Prochloraz Fungicide market. It includes factors influencing customer 'purchasing decisions, preferences for Prochloraz Fungicide product.

Government Policies and Incentives: The research report analyse the impact of government policies and incentives on the Prochloraz Fungicide market. This may include an assessment of regulatory frameworks, subsidies, tax incentives, and other measures aimed at promoting Prochloraz Fungicide market. The report also evaluates the effectiveness of these policies in driving market growth.

Environmental Impact and Sustainability: The research report assess the environmental impact and sustainability aspects of the Prochloraz Fungicide market.

Market Forecasts and Future Outlook: Based on the analysis conducted, the research report provide market forecasts and outlook for the Prochloraz Fungicide industry. This includes projections of market size, growth rates, regional trends, and predictions on technological advancements and policy developments.

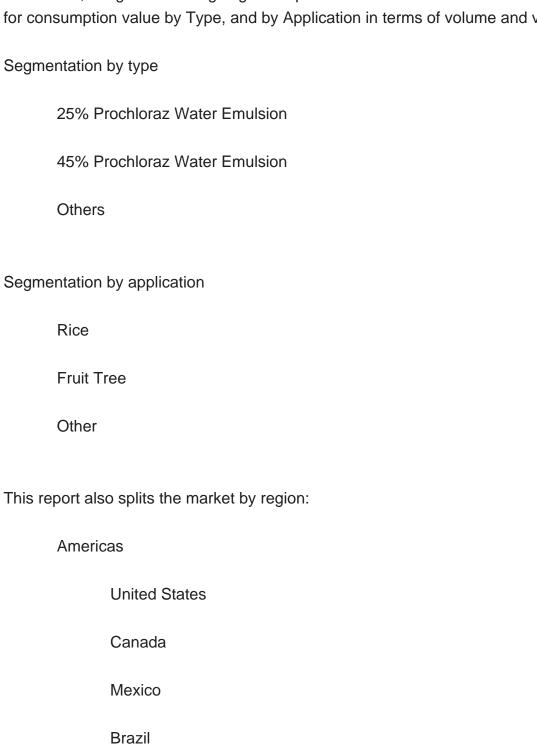
Recommendations and Opportunities: The report conclude with recommendations for industry stakeholders, policymakers, and investors. It highlights potential opportunities for market players to capitalize on emerging trends, overcome challenges, and



contribute to the growth and development of the Prochloraz Fungicide market.

Market Segmentation:

Prochloraz Fungicide market is split by Type and by Application. For the period 2018-2029, the growth among segments provides accurate calculations and forecasts for consumption value by Type, and by Application in terms of volume and value.



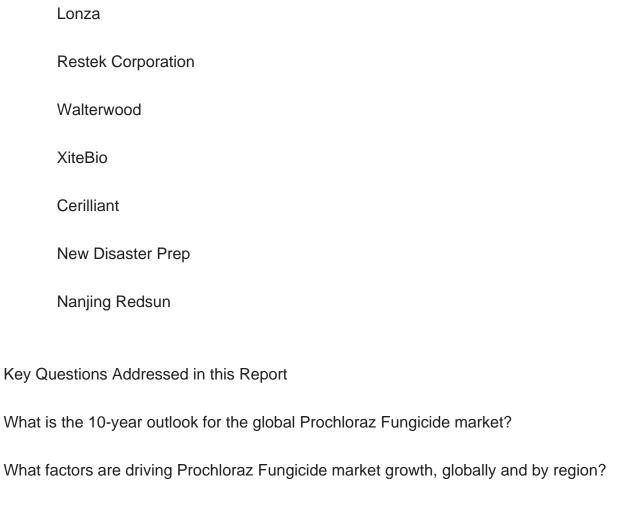


С	china
Ja	apan
K	orea
S	outheast Asia
In	ndia
А	ustralia
Europe	
G	Sermany
F	rance
U	lK
lta	aly
R	ussia
Middle East & Africa	
Е	gypt
S	outh Africa
Is	srael
Т	urkey
G	CC Countries

The below companies that are profiled have been selected based on inputs gathered



from primary experts and analyzing the company's coverage, product portfolio, its market penetration.



Which technologies are poised for the fastest growth by market and region?

How do Prochloraz Fungicide market opportunities vary by end market size?



#### **Contents**

The report requires updating with new data and is sent in 48 hours after order is placed.

According to our LPI (LP Information) latest study, the global Prochloraz Fungicide market size was valued at US\$ million in 2022. With growing demand in downstream market, the Prochloraz Fungicide is forecast to a readjusted size of US\$ million by 2029 with a CAGR of % during review period.

The research report highlights the growth potential of the global Prochloraz Fungicide market. Prochloraz Fungicide are expected to show stable growth in the future market. However, product differentiation, reducing costs, and supply chain optimization remain crucial for the widespread adoption of Prochloraz Fungicide. Market players need to invest in research and development, forge strategic partnerships, and align their offerings with evolving consumer preferences to capitalize on the immense opportunities presented by the Prochloraz Fungicide market.

Prochloraz is a broad-spectrum fungicide that is used to control a wide range of fungal diseases in various crops.

#### **Key Features:**

The report on Prochloraz Fungicide market reflects various aspects and provide valuable insights into the industry.

Market Size and Growth: The research report provide an overview of the current size and growth of the Prochloraz Fungicide market. It may include historical data, market segmentation by Type (e.g., 25% Prochloraz Water Emulsion, 45% Prochloraz Water Emulsion), and regional breakdowns.

Market Drivers and Challenges: The report can identify and analyse the factors driving the growth of the Prochloraz Fungicide market, such as government regulations, environmental concerns, technological advancements, and changing consumer preferences. It can also highlight the challenges faced by the industry, including infrastructure limitations, range anxiety, and high upfront costs.

Competitive Landscape: The research report provides analysis of the competitive landscape within the Prochloraz Fungicide market. It includes profiles of key players,



their market share, strategies, and product offerings. The report can also highlight emerging players and their potential impact on the market.

Technological Developments: The research report can delve into the latest technological developments in the Prochloraz Fungicide industry. This include advancements in Prochloraz Fungicide technology, Prochloraz Fungicide new entrants, Prochloraz Fungicide new investment, and other innovations that are shaping the future of Prochloraz Fungicide.

Downstream Procumbent Preference: The report can shed light on customer procumbent behaviour and adoption trends in the Prochloraz Fungicide market. It includes factors influencing customer 'purchasing decisions, preferences for Prochloraz Fungicide product.

Government Policies and Incentives: The research report analyse the impact of government policies and incentives on the Prochloraz Fungicide market. This may include an assessment of regulatory frameworks, subsidies, tax incentives, and other measures aimed at promoting Prochloraz Fungicide market. The report also evaluates the effectiveness of these policies in driving market growth.

Environmental Impact and Sustainability: The research report assess the environmental impact and sustainability aspects of the Prochloraz Fungicide market.

Market Forecasts and Future Outlook: Based on the analysis conducted, the research report provide market forecasts and outlook for the Prochloraz Fungicide industry. This includes projections of market size, growth rates, regional trends, and predictions on technological advancements and policy developments.

Recommendations and Opportunities: The report conclude with recommendations for industry stakeholders, policymakers, and investors. It highlights potential opportunities for market players to capitalize on emerging trends, overcome challenges, and contribute to the growth and development of the Prochloraz Fungicide market.


#### Market Segmentation:

Prochloraz Fungicide market is split by Type and by Application. For the period 2018-2029, the growth among segments provides accurate calculations and forecasts for consumption value by Type, and by Application in terms of volume and value.



# Segmentation by type 25% Prochloraz Water Emulsion 45% Prochloraz Water Emulsion Others Segmentation by application Rice Fruit Tree Other This report also splits the market by region: **Americas United States** Canada Mexico Brazil **APAC** China Japan Korea Southeast Asia





The below companies that are profiled have been selected based on inputs gathered from primary experts and analyzing the company's coverage, product portfolio, its market penetration.

Lonza

**Restek Corporation** 

Walterwood



XiteBio

Cerilliant

New Disaster Prep	
Nanjing Redsun	
Key Questions Addressed in this Report	
What is the 10-year outlook for the global Prochloraz Fungicide market?	
What factors are driving Prochloraz Fungicide market growth, globally and by region?	
Which technologies are poised for the fastest growth by market and region?	
How do Prochloraz Fungicide market opportunities vary by end market size?	
How does Prochloraz Fungicide break out type, application?	



#### **List Of Tables**

#### LIST OF TABLES

- Table 1. Prochloraz Fungicide Annual Sales CAGR by Geographic Region (2018, 2022
- & 2029) & (\$ millions)
- Table 2. Prochloraz Fungicide Annual Sales CAGR by Country/Region (2018, 2022 &
- 2029) & (\$ millions)
- Table 3. Major Players of 25% Prochloraz Water Emulsion
- Table 4. Major Players of 45% Prochloraz Water Emulsion
- Table 5. Major Players of Others
- Table 6. Global Prochloraz Fungicide Sales by Type (2018-2023) & (Tons)
- Table 7. Global Prochloraz Fungicide Sales Market Share by Type (2018-2023)
- Table 8. Global Prochloraz Fungicide Revenue by Type (2018-2023) & (\$ million)
- Table 9. Global Prochloraz Fungicide Revenue Market Share by Type (2018-2023)
- Table 10. Global Prochloraz Fungicide Sale Price by Type (2018-2023) & (US\$/Ton)
- Table 11. Global Prochloraz Fungicide Sales by Application (2018-2023) & (Tons)
- Table 12. Global Prochloraz Fungicide Sales Market Share by Application (2018-2023)
- Table 13. Global Prochloraz Fungicide Revenue by Application (2018-2023)
- Table 14. Global Prochloraz Fungicide Revenue Market Share by Application (2018-2023)
- Table 15. Global Prochloraz Fungicide Sale Price by Application (2018-2023) & (US\$/Ton)
- Table 16. Global Prochloraz Fungicide Sales by Company (2018-2023) & (Tons)
- Table 17. Global Prochloraz Fungicide Sales Market Share by Company (2018-2023)
- Table 18. Global Prochloraz Fungicide Revenue by Company (2018-2023) (\$ Millions)
- Table 19. Global Prochloraz Fungicide Revenue Market Share by Company (2018-2023)
- Table 20. Global Prochloraz Fungicide Sale Price by Company (2018-2023) & (US\$/Ton)
- Table 21. Key Manufacturers Prochloraz Fungicide Producing Area Distribution and Sales Area
- Table 22. Players Prochloraz Fungicide Products Offered
- Table 23. Prochloraz Fungicide Concentration Ratio (CR3, CR5 and CR10) & (2018-2023)
- Table 24. New Products and Potential Entrants
- Table 25. Mergers & Acquisitions, Expansion
- Table 26. Global Prochloraz Fungicide Sales by Geographic Region (2018-2023) & (Tons)



- Table 27. Global Prochloraz Fungicide Sales Market Share Geographic Region (2018-2023)
- Table 28. Global Prochloraz Fungicide Revenue by Geographic Region (2018-2023) & (\$ millions)
- Table 29. Global Prochloraz Fungicide Revenue Market Share by Geographic Region (2018-2023)
- Table 30. Global Prochloraz Fungicide Sales by Country/Region (2018-2023) & (Tons)
- Table 31. Global Prochloraz Fungicide Sales Market Share by Country/Region (2018-2023)
- Table 32. Global Prochloraz Fungicide Revenue by Country/Region (2018-2023) & (\$ millions)
- Table 33. Global Prochloraz Fungicide Revenue Market Share by Country/Region (2018-2023)
- Table 34. Americas Prochloraz Fungicide Sales by Country (2018-2023) & (Tons)
- Table 35. Americas Prochloraz Fungicide Sales Market Share by Country (2018-2023)
- Table 36. Americas Prochloraz Fungicide Revenue by Country (2018-2023) & (\$ Millions)
- Table 37. Americas Prochloraz Fungicide Revenue Market Share by Country (2018-2023)
- Table 38. Americas Prochloraz Fungicide Sales by Type (2018-2023) & (Tons)
- Table 39. Americas Prochloraz Fungicide Sales by Application (2018-2023) & (Tons)
- Table 40. APAC Prochloraz Fungicide Sales by Region (2018-2023) & (Tons)
- Table 41. APAC Prochloraz Fungicide Sales Market Share by Region (2018-2023)
- Table 42. APAC Prochloraz Fungicide Revenue by Region (2018-2023) & (\$ Millions)
- Table 43. APAC Prochloraz Fungicide Revenue Market Share by Region (2018-2023)
- Table 44. APAC Prochloraz Fungicide Sales by Type (2018-2023) & (Tons)
- Table 45. APAC Prochloraz Fungicide Sales by Application (2018-2023) & (Tons)
- Table 46. Europe Prochloraz Fungicide Sales by Country (2018-2023) & (Tons)
- Table 47. Europe Prochloraz Fungicide Sales Market Share by Country (2018-2023)
- Table 48. Europe Prochloraz Fungicide Revenue by Country (2018-2023) & (\$ Millions)
- Table 49. Europe Prochloraz Fungicide Revenue Market Share by Country (2018-2023)
- Table 50. Europe Prochloraz Fungicide Sales by Type (2018-2023) & (Tons)
- Table 51. Europe Prochloraz Fungicide Sales by Application (2018-2023) & (Tons)
- Table 52. Middle East & Africa Prochloraz Fungicide Sales by Country (2018-2023) & (Tons)
- Table 53. Middle East & Africa Prochloraz Fungicide Sales Market Share by Country (2018-2023)
- Table 54. Middle East & Africa Prochloraz Fungicide Revenue by Country (2018-2023) & (\$ Millions)



- Table 55. Middle East & Africa Prochloraz Fungicide Revenue Market Share by Country (2018-2023)
- Table 56. Middle East & Africa Prochloraz Fungicide Sales by Type (2018-2023) & (Tons)
- Table 57. Middle East & Africa Prochloraz Fungicide Sales by Application (2018-2023) & (Tons)
- Table 58. Key Market Drivers & Growth Opportunities of Prochloraz Fungicide
- Table 59. Key Market Challenges & Risks of Prochloraz Fungicide
- Table 60. Key Industry Trends of Prochloraz Fungicide
- Table 61. Prochloraz Fungicide Raw Material
- Table 62. Key Suppliers of Raw Materials
- Table 63. Prochloraz Fungicide Distributors List
- Table 64. Prochloraz Fungicide Customer List
- Table 65. Global Prochloraz Fungicide Sales Forecast by Region (2024-2029) & (Tons)
- Table 66. Global Prochloraz Fungicide Revenue Forecast by Region (2024-2029) & (\$ millions)
- Table 67. Americas Prochloraz Fungicide Sales Forecast by Country (2024-2029) & (Tons)
- Table 68. Americas Prochloraz Fungicide Revenue Forecast by Country (2024-2029) & (\$ millions)
- Table 69. APAC Prochloraz Fungicide Sales Forecast by Region (2024-2029) & (Tons)
- Table 70. APAC Prochloraz Fungicide Revenue Forecast by Region (2024-2029) & (\$ millions)
- Table 71. Europe Prochloraz Fungicide Sales Forecast by Country (2024-2029) & (Tons)
- Table 72. Europe Prochloraz Fungicide Revenue Forecast by Country (2024-2029) & (\$ millions)
- Table 73. Middle East & Africa Prochloraz Fungicide Sales Forecast by Country (2024-2029) & (Tons)
- Table 74. Middle East & Africa Prochloraz Fungicide Revenue Forecast by Country (2024-2029) & (\$ millions)
- Table 75. Global Prochloraz Fungicide Sales Forecast by Type (2024-2029) & (Tons)
- Table 76. Global Prochloraz Fungicide Revenue Forecast by Type (2024-2029) & (\$ Millions)
- Table 77. Global Prochloraz Fungicide Sales Forecast by Application (2024-2029) & (Tons)
- Table 78. Global Prochloraz Fungicide Revenue Forecast by Application (2024-2029) & (\$ Millions)
- Table 79. Lonza Basic Information, Prochloraz Fungicide Manufacturing Base, Sales



Area and Its Competitors

Table 80. Lonza Prochloraz Fungicide Product Portfolios and Specifications

Table 81. Lonza Prochloraz Fungicide Sales (Tons), Revenue (\$ Million), Price

(US\$/Ton) and Gross Margin (2018-2023)

Table 82. Lonza Main Business

Table 83. Lonza Latest Developments

Table 84. Restek Corporation Basic Information, Prochloraz Fungicide Manufacturing

Base, Sales Area and Its Competitors

Table 85. Restek Corporation Prochloraz Fungicide Product Portfolios and

Specifications

Table 86. Restek Corporation Prochloraz Fungicide Sales (Tons), Revenue (\$ Million),

Price (US\$/Ton) and Gross Margin (2018-2023)

Table 87. Restek Corporation Main Business

Table 88. Restek Corporation Latest Developments

Table 89. Walterwood Basic Information, Prochloraz Fungicide Manufacturing Base,

Sales Area and Its Competitors

Table 90. Walterwood Prochloraz Fungicide Product Portfolios and Specifications

Table 91. Walterwood Prochloraz Fungicide Sales (Tons), Revenue (\$ Million), Price

(US\$/Ton) and Gross Margin (2018-2023)

Table 92. Walterwood Main Business

Table 93. Walterwood Latest Developments

Table 94. XiteBio Basic Information, Prochloraz Fungicide Manufacturing Base, Sales

Area and Its Competitors

Table 95. XiteBio Prochloraz Fungicide Product Portfolios and Specifications

Table 96. XiteBio Prochloraz Fungicide Sales (Tons), Revenue (\$ Million), Price

(US\$/Ton) and Gross Margin (2018-2023)

Table 97. XiteBio Main Business

Table 98. XiteBio Latest Developments

Table 99. Cerilliant Basic Information, Prochloraz Fungicide Manufacturing Base, Sales

Area and Its Competitors

Table 100. Cerilliant Prochloraz Fungicide Product Portfolios and Specifications

Table 101. Cerilliant Prochloraz Fungicide Sales (Tons), Revenue (\$ Million), Price

(US\$/Ton) and Gross Margin (2018-2023)

Table 102. Cerilliant Main Business

Table 103. Cerilliant Latest Developments

Table 104. New Disaster Prep Basic Information, Prochloraz Fungicide Manufacturing

Base, Sales Area and Its Competitors

Table 105. New Disaster Prep Prochloraz Fungicide Product Portfolios and

Specifications



Table 106. New Disaster Prep Prochloraz Fungicide Sales (Tons), Revenue (\$ Million),

Price (US\$/Ton) and Gross Margin (2018-2023)

Table 107. New Disaster Prep Main Business

Table 108. New Disaster Prep Latest Developments

Table 109. Nanjing Redsun Basic Information, Prochloraz Fungicide Manufacturing

Base, Sales Area and Its Competitors

Table 110. Nanjing Redsun Prochloraz Fungicide Product Portfolios and Specifications

Table 111. Nanjing Redsun Prochloraz Fungicide Sales (Tons), Revenue (\$ Million),

Price (US\$/Ton) and Gross Margin (2018-2023)

Table 112. Nanjing Redsun Main Business

Table 113. Nanjing Redsun Latest Developments



## **List Of Figures**

#### LIST OF FIGURES

- Figure 1. Picture of Prochloraz Fungicide
- Figure 2. Prochloraz Fungicide Report Years Considered
- Figure 3. Research Objectives
- Figure 4. Research Methodology
- Figure 5. Research Process and Data Source
- Figure 6. Global Prochloraz Fungicide Sales Growth Rate 2018-2029 (Tons)
- Figure 7. Global Prochloraz Fungicide Revenue Growth Rate 2018-2029 (\$ Millions)
- Figure 8. Prochloraz Fungicide Sales by Region (2018, 2022 & 2029) & (\$ Millions)
- Figure 9. Product Picture of 25% Prochloraz Water Emulsion
- Figure 10. Product Picture of 45% Prochloraz Water Emulsion
- Figure 11. Product Picture of Others
- Figure 12. Global Prochloraz Fungicide Sales Market Share by Type in 2022
- Figure 13. Global Prochloraz Fungicide Revenue Market Share by Type (2018-2023)
- Figure 14. Prochloraz Fungicide Consumed in Rice
- Figure 15. Global Prochloraz Fungicide Market: Rice (2018-2023) & (Tons)
- Figure 16. Prochloraz Fungicide Consumed in Fruit Tree
- Figure 17. Global Prochloraz Fungicide Market: Fruit Tree (2018-2023) & (Tons)
- Figure 18. Prochloraz Fungicide Consumed in Other
- Figure 19. Global Prochloraz Fungicide Market: Other (2018-2023) & (Tons)
- Figure 20. Global Prochloraz Fungicide Sales Market Share by Application (2022)
- Figure 21. Global Prochloraz Fungicide Revenue Market Share by Application in 2022
- Figure 22. Prochloraz Fungicide Sales Market by Company in 2022 (Tons)
- Figure 23. Global Prochloraz Fungicide Sales Market Share by Company in 2022
- Figure 24. Prochloraz Fungicide Revenue Market by Company in 2022 (\$ Million)
- Figure 25. Global Prochloraz Fungicide Revenue Market Share by Company in 2022
- Figure 26. Global Prochloraz Fungicide Sales Market Share by Geographic Region (2018-2023)
- Figure 27. Global Prochloraz Fungicide Revenue Market Share by Geographic Region in 2022
- Figure 28. Americas Prochloraz Fungicide Sales 2018-2023 (Tons)
- Figure 29. Americas Prochloraz Fungicide Revenue 2018-2023 (\$ Millions)
- Figure 30. APAC Prochloraz Fungicide Sales 2018-2023 (Tons)
- Figure 31. APAC Prochloraz Fungicide Revenue 2018-2023 (\$ Millions)
- Figure 32. Europe Prochloraz Fungicide Sales 2018-2023 (Tons)
- Figure 33. Europe Prochloraz Fungicide Revenue 2018-2023 (\$ Millions)



- Figure 34. Middle East & Africa Prochloraz Fungicide Sales 2018-2023 (Tons)
- Figure 35. Middle East & Africa Prochloraz Fungicide Revenue 2018-2023 (\$ Millions)
- Figure 36. Americas Prochloraz Fungicide Sales Market Share by Country in 2022
- Figure 37. Americas Prochloraz Fungicide Revenue Market Share by Country in 2022
- Figure 38. Americas Prochloraz Fungicide Sales Market Share by Type (2018-2023)
- Figure 39. Americas Prochloraz Fungicide Sales Market Share by Application (2018-2023)
- Figure 40. United States Prochloraz Fungicide Revenue Growth 2018-2023 (\$ Millions)
- Figure 41. Canada Prochloraz Fungicide Revenue Growth 2018-2023 (\$ Millions)
- Figure 42. Mexico Prochloraz Fungicide Revenue Growth 2018-2023 (\$ Millions)
- Figure 43. Brazil Prochloraz Fungicide Revenue Growth 2018-2023 (\$ Millions)
- Figure 44. APAC Prochloraz Fungicide Sales Market Share by Region in 2022
- Figure 45. APAC Prochloraz Fungicide Revenue Market Share by Regions in 2022
- Figure 46. APAC Prochloraz Fungicide Sales Market Share by Type (2018-2023)
- Figure 47. APAC Prochloraz Fungicide Sales Market Share by Application (2018-2023)
- Figure 48. China Prochloraz Fungicide Revenue Growth 2018-2023 (\$ Millions)
- Figure 49. Japan Prochloraz Fungicide Revenue Growth 2018-2023 (\$ Millions)
- Figure 50. South Korea Prochloraz Fungicide Revenue Growth 2018-2023 (\$ Millions)
- Figure 51. Southeast Asia Prochloraz Fungicide Revenue Growth 2018-2023 (\$ Millions)
- Figure 52. India Prochloraz Fungicide Revenue Growth 2018-2023 (\$ Millions)
- Figure 53. Australia Prochloraz Fungicide Revenue Growth 2018-2023 (\$ Millions)
- Figure 54. China Taiwan Prochloraz Fungicide Revenue Growth 2018-2023 (\$ Millions)
- Figure 55. Europe Prochloraz Fungicide Sales Market Share by Country in 2022
- Figure 56. Europe Prochloraz Fungicide Revenue Market Share by Country in 2022
- Figure 57. Europe Prochloraz Fungicide Sales Market Share by Type (2018-2023)
- Figure 58. Europe Prochloraz Fungicide Sales Market Share by Application (2018-2023)
- Figure 59. Germany Prochloraz Fungicide Revenue Growth 2018-2023 (\$ Millions)
- Figure 60. France Prochloraz Fungicide Revenue Growth 2018-2023 (\$ Millions)
- Figure 61. UK Prochloraz Fungicide Revenue Growth 2018-2023 (\$ Millions)
- Figure 62. Italy Prochloraz Fungicide Revenue Growth 2018-2023 (\$ Millions)
- Figure 63. Russia Prochloraz Fungicide Revenue Growth 2018-2023 (\$ Millions)
- Figure 64. Middle East & Africa Prochloraz Fungicide Sales Market Share by Country in 2022
- Figure 65. Middle East & Africa Prochloraz Fungicide Revenue Market Share by Country in 2022
- Figure 66. Middle East & Africa Prochloraz Fungicide Sales Market Share by Type (2018-2023)
- Figure 67. Middle East & Africa Prochloraz Fungicide Sales Market Share by



Application (2018-2023)

Figure 68. Egypt Prochloraz Fungicide Revenue Growth 2018-2023 (\$ Millions)

Figure 69. South Africa Prochloraz Fungicide Revenue Growth 2018-2023 (\$ Millions)

Figure 70. Israel Prochloraz Fungicide Revenue Growth 2018-2023 (\$ Millions)

Figure 71. Turkey Prochloraz Fungicide Revenue Growth 2018-2023 (\$ Millions)

Figure 72. GCC Country Prochloraz Fungicide Revenue Growth 2018-2023 (\$ Millions)

Figure 73. Manufacturing Cost Structure Analysis of Prochloraz Fungicide in 2022

Figure 74. Manufacturing Process Analysis of Prochloraz Fungicide

Figure 75. Industry Chain Structure of Prochloraz Fungicide

Figure 76. Channels of Distribution

Figure 77. Global Prochloraz Fungicide Sales Market Forecast by Region (2024-2029)

Figure 78. Global Prochloraz Fungicide Revenue Market Share Forecast by Region (2024-2029)

Figure 79. Global Prochloraz Fungicide Sales Market Share Forecast by Type (2024-2029)

Figure 80. Global Prochloraz Fungicide Revenue Market Share Forecast by Type (2024-2029)

Figure 81. Global Prochloraz Fungicide Sales Market Share Forecast by Application (2024-2029)

Figure 82. Global Prochloraz Fungicide Revenue Market Share Forecast by Application (2024-2029)



#### I would like to order

Product name: Global Prochloraz Fungicide Market Growth 2023-2029
Product link: <a href="https://marketpublishers.com/r/GCE53A68C0C7EN.html">https://marketpublishers.com/r/GCE53A68C0C7EN.html</a>

Price: US\$ 3,660.00 (Single User License / Electronic Delivery)

If you want to order Corporate License or Hard Copy, please, contact our Customer

Service:

info@marketpublishers.com

### **Payment**

Eirot nomo:

To pay by Credit Card (Visa, MasterCard, American Express, PayPal), please, click button on product page <a href="https://marketpublishers.com/r/GCE53A68C0C7EN.html">https://marketpublishers.com/r/GCE53A68C0C7EN.html</a>

To pay by Wire Transfer, please, fill in your contact details in the form below:

riist iiaiiie.	
Last name:	
Email:	
Company:	
Address:	
City:	
Zip code:	
Country:	
Tel:	
Fax:	
Your message:	
	**All fields are required
	Custumer signature

Please, note that by ordering from marketpublishers.com you are agreeing to our Terms & Conditions at <a href="https://marketpublishers.com/docs/terms.html">https://marketpublishers.com/docs/terms.html</a>

To place an order via fax simply print this form, fill in the information below and fax the completed form to +44 20 7900 3970