

Global Private LTE Market Growth (Status and Outlook) 2020-2025

https://marketpublishers.com/r/G22CEB7793AEN.html

Date: September 2020

Pages: 157

Price: US\$ 3,660.00 (Single User License)

ID: G22CEB7793AEN

Abstracts

The report requires updating with new data and is sent in 48 hours after order is placed.

According to this study, over the next five years the Private LTE market will register a 8.7%% CAGR in terms of revenue, the global market size will reach \$ 3909.9 million by 2025, from \$ 2799.2 million in 2019. In particular, this report presents the global revenue market share of key companies in Private LTE business, shared in Chapter 3.

This report presents a comprehensive overview, market shares, and growth opportunities of Private LTE market by product type, application, key manufacturers and key regions and countries.

This study specially analyses the impact of Covid-19 outbreak on the Private LTE, covering the supply chain analysis, impact assessment to the Private LTE market size growth rate in several scenarios, and the measures to be undertaken by Private LTE companies in response to the COVID-19 epidemic.

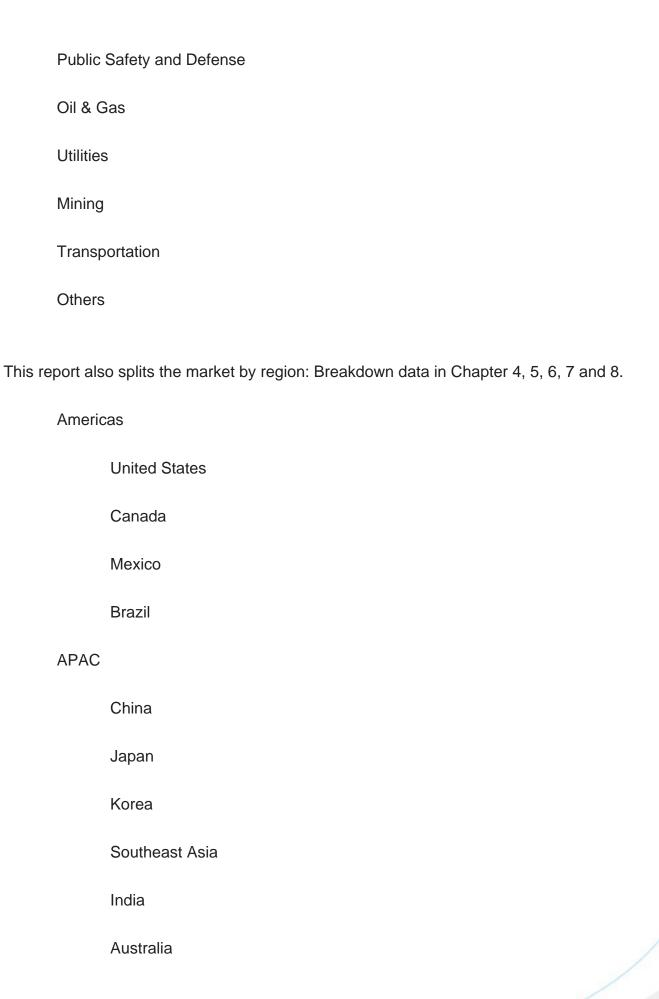
Segmentation by type: breakdown data from 2015 to 2020 in Section 2.3; and forecast to 2025 in section 10.7.

FDD

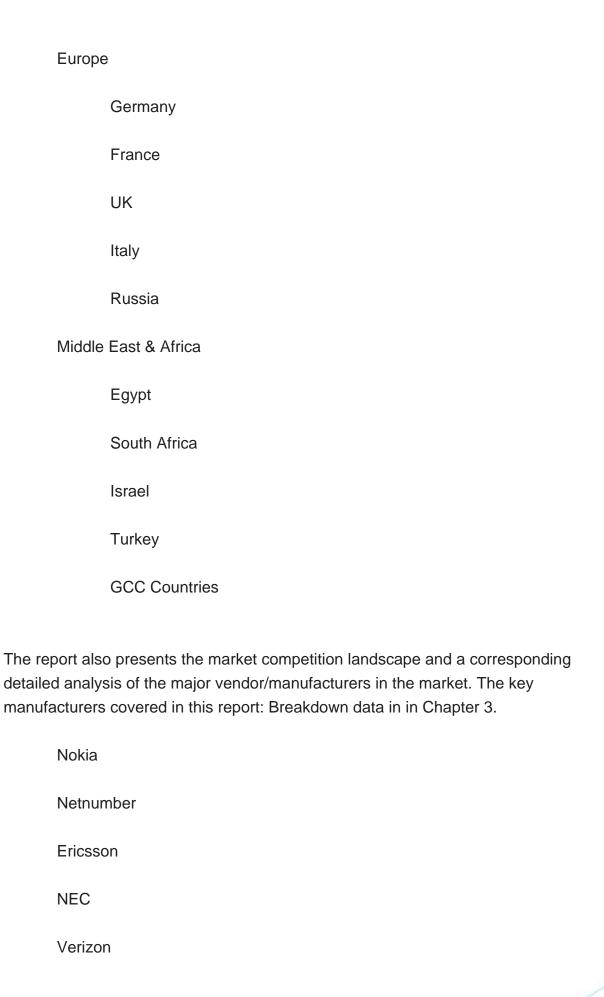
TDD

Segmentation by application: breakdown data from 2015 to 2020, in Section 2.4; and forecast to 2025 in section 10.8.

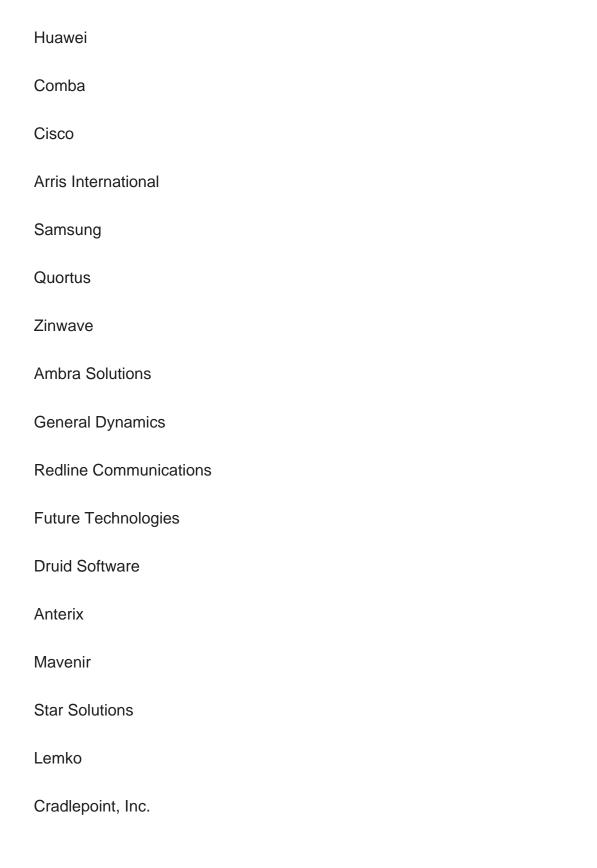












In addition, this report discusses the key drivers influencing market growth, opportunities, the challenges and the risks faced by key players and the market as a whole. It also analyzes key emerging trends and their impact on present and future development.



Research objectives

To study and analyze the global Private LTE market size by key regions/countries, type and application, history data from 2015 to 2019, and forecast to 2025.

To understand the structure of Private LTE market by identifying its various subsegments.

Focuses on the key global Private LTE players, to define, describe and analyze the value, market share, market competition landscape, SWOT analysis and development plans in next few years.

To analyze the Private LTE with respect to individual growth trends, future prospects, and their contribution to the total market.

To share detailed information about the key factors influencing the growth of the market (growth potential, opportunities, drivers, industry-specific challenges and risks).

To project the size of Private LTE submarkets, with respect to key regions (along with their respective key countries).

To analyze competitive developments such as expansions, agreements, new product launches and acquisitions in the market.

To strategically profile the key players and comprehensively analyze their growth strategies.



Contents

1 SCOPE OF THE REPORT

- 1.1 Market Introduction
- 1.2 Research Objectives
- 1.3 Years Considered
- 1.4 Market Research Methodology
- 1.5 Economic Indicators
- 1.6 Currency Considered

2 EXECUTIVE SUMMARY

- 2.1 World Market Overview
 - 2.1.1 Global Private LTE Market Size 2015-2025
 - 2.1.2 Private LTE Market Size CAGR by Region
- 2.2 Private LTE Segment by Type
 - 2.2.1 FDD
 - 2.2.2 FDD
- 2.3 Private LTE Market Size by Type
 - 2.3.1 Global Private LTE Market Size Market Share by Type (2015-2020)
 - 2.3.2 Global Private LTE Market Size Growth Rate by Type (2015-2020)
- 2.4 Private LTE Segment by Application
 - 2.4.1 Public Safety and Defense
 - 2.4.2 Oil & Gas
 - 2.4.3 Utilities
 - 2.4.4 Mining
 - 2.4.5 Transportation
 - 2.4.6 Others
- 2.5 Private LTE Market Size by Application
 - 2.5.1 Global Private LTE Market Size Market Share by Application (2015-2020)
 - 2.5.2 Global Private LTE Market Size Growth Rate by Application (2015-2020)

3 GLOBAL PRIVATE LTE BY PLAYERS

- 3.1 Global Private LTE Market Size Market Share by Players
 - 3.1.1 Global Private LTE Market Size by Players (2018-2020)
 - 3.1.2 Global Private LTE Market Size Market Share by Players (2018-2020)
- 3.2 Global Private LTE Key Players Head office and Products Offered



- 3.3 Market Concentration Rate Analysis
 - 3.3.1 Competition Landscape Analysis
 - 3.3.2 Concentration Ratio (CR3, CR5 and CR10) (2018-2020)
- 3.4 New Products and Potential Entrants
- 3.5 Mergers & Acquisitions, Expansion

4 PRIVATE LTE BY REGIONS

- 4.1 Private LTE Market Size by Regions
- 4.2 Americas Private LTE Market Size Growth
- 4.3 APAC Private LTE Market Size Growth
- 4.4 Europe Private LTE Market Size Growth
- 4.5 Middle East & Africa Private LTE Market Size Growth

5 AMERICAS

- 5.1 Americas Private LTE Market Size by Countries
- 5.2 Americas Private LTE Market Size by Type
- 5.3 Americas Private LTE Market Size by Application
- 5.4 United States
- 5.5 Canada
- 5.6 Mexico
- 5.7 Key Economic Indicators of Few Americas Countries

6 APAC

- 6.1 APAC Private LTE Market Size by Regions
- 6.2 APAC Private LTE Market Size by Type
- 6.3 APAC Private LTE Market Size by Application
- 6.4 China
- 6.5 Japan
- 6.6 Korea
- 6.7 Southeast Asia
- 6.8 India
- 6.9 Australia
- 6.10 Key Economic Indicators of Few APAC Regions

7 EUROPE



- 7.1 Europe Private LTE by Countries
- 7.2 Europe Private LTE Market Size by Type
- 7.3 Europe Private LTE Market Size by Application
- 7.4 Germany
- 7.5 France
- 7.6 UK
- 7.7 Italy
- 7.8 Russia
- 7.9 Key Economic Indicators of Few Europe Countries

8 MIDDLE EAST & AFRICA

- 8.1 Middle East & Africa Private LTE by Countries
- 8.2 Middle East & Africa Private LTE Market Size by Type
- 8.3 Middle East & Africa Private LTE Market Size by Application
- 8.4 Egypt
- 8.5 South Africa
- 8.6 Israel
- 8.7 Turkey
- 8.8 GCC Countries

9 MARKET DRIVERS, CHALLENGES AND TRENDS

- 9.1 Market Drivers and Impact
 - 9.1.1 Growing Demand from Key Regions
 - 9.1.2 Growing Demand from Key Applications and Potential Industries
- 9.2 Market Challenges and Impact
- 9.3 Market Trends

10 GLOBAL PRIVATE LTE MARKET FORECAST

- 10.1 Global Private LTE Market Size Forecast (2021-2025)
- 10.2 Global Private LTE Forecast by Regions
- 10.2.1 Global Private LTE Forecast by Regions (2021-2025)
- 10.2.2 Americas Market Forecast
- 10.2.3 APAC Market Forecast
- 10.2.4 Europe Market Forecast
- 10.2.5 Middle East & Africa Market Forecast
- 10.3 Americas Forecast by Countries



- 10.3.1 United States Market Forecast
- 10.3.2 Canada Market Forecast
- 10.3.3 Mexico Market Forecast
- 10.3.4 Brazil Market Forecast
- 10.4 APAC Forecast by Countries
 - 10.4.1 China Market Forecast
 - 10.4.2 Japan Market Forecast
 - 10.4.3 Korea Market Forecast
 - 10.4.4 Southeast Asia Market Forecast
 - 10.4.5 India Market Forecast
- 10.4.6 Australia Market Forecast
- 10.5 Europe Forecast by Countries
 - 10.5.1 Germany Market Forecast
 - 10.5.2 France Market Forecast
 - 10.5.3 UK Market Forecast
 - 10.5.4 Italy Market Forecast
 - 10.5.5 Russia Market Forecast
 - 10.5.6 Spain Market Forecast
- 10.6 Middle East & Africa Forecast by Countries
 - 10.6.1 Egypt Market Forecast
 - 10.6.2 South Africa Market Forecast
 - 10.6.3 Israel Market Forecast
 - 10.6.4 Turkey Market Forecast
 - 10.6.5 GCC Countries Market Forecast
- 10.7 Global Private LTE Forecast by Type
- 10.8 Global Private LTE Forecast by Application

11 KEY PLAYERS ANALYSIS

- 11.1 Nokia
 - 11.1.1 Company Details
 - 11.1.2 Private LTE Product Offered
 - 11.1.3 Nokia Private LTE Revenue, Gross Margin and Market Share (2018-2020)
 - 11.1.4 Main Business Overview
 - 11.1.5 Nokia News
- 11.2 Netnumber
 - 11.2.1 Company Details
 - 11.2.2 Private LTE Product Offered
- 11.2.3 Netnumber Private LTE Revenue, Gross Margin and Market Share (2018-2020)



- 11.2.4 Main Business Overview
- 11.2.5 Netnumber News
- 11.3 Ericsson
 - 11.3.1 Company Details
 - 11.3.2 Private LTE Product Offered
 - 11.3.3 Ericsson Private LTE Revenue, Gross Margin and Market Share (2018-2020)
 - 11.3.4 Main Business Overview
 - 11.3.5 Ericsson News
- 11.4 NEC
- 11.4.1 Company Details
- 11.4.2 Private LTE Product Offered
- 11.4.3 NEC Private LTE Revenue, Gross Margin and Market Share (2018-2020)
- 11.4.4 Main Business Overview
- 11.4.5 NEC News
- 11.5 Verizon
 - 11.5.1 Company Details
 - 11.5.2 Private LTE Product Offered
 - 11.5.3 Verizon Private LTE Revenue, Gross Margin and Market Share (2018-2020)
 - 11.5.4 Main Business Overview
 - 11.5.5 Verizon News
- 11.6 Huawei
 - 11.6.1 Company Details
 - 11.6.2 Private LTE Product Offered
 - 11.6.3 Huawei Private LTE Revenue, Gross Margin and Market Share (2018-2020)
 - 11.6.4 Main Business Overview
 - 11.6.5 Huawei News
- 11.7 Comba
 - 11.7.1 Company Details
 - 11.7.2 Private LTE Product Offered
 - 11.7.3 Comba Private LTE Revenue, Gross Margin and Market Share (2018-2020)
 - 11.7.4 Main Business Overview
 - 11.7.5 Comba News
- 11.8 Cisco
 - 11.8.1 Company Details
 - 11.8.2 Private LTE Product Offered
 - 11.8.3 Cisco Private LTE Revenue, Gross Margin and Market Share (2018-2020)
 - 11.8.4 Main Business Overview
 - 11.8.5 Cisco News
- 11.9 Arris International



- 11.9.1 Company Details
- 11.9.2 Private LTE Product Offered
- 11.9.3 Arris International Private LTE Revenue, Gross Margin and Market Share (2018-2020)
 - 11.9.4 Main Business Overview
 - 11.9.5 Arris International News
- 11.10 Samsung
 - 11.10.1 Company Details
 - 11.10.2 Private LTE Product Offered
 - 11.10.3 Samsung Private LTE Revenue, Gross Margin and Market Share (2018-2020)
 - 11.10.4 Main Business Overview
 - 11.10.5 Samsung News
- 11.11 Quortus
- 11.12 Zinwave
- 11.13 Ambra Solutions
- 11.14 General Dynamics
- 11.15 Redline Communications
- 11.16 Future Technologies
- 11.17 Druid Software
- 11.18 Anterix
- 11.19 Mavenir
- 11.20 Star Solutions
- 11.21 Lemko
- 11.22 Cradlepoint, Inc.

12 RESEARCH FINDINGS AND CONCLUSION



List Of Tables

LIST OF TABLES

- Table 1. Research Methodology
- Table 2. Data Source
- Table 3. Private LTE Market Size CAGR by Region 2015-2025 (\$ Millions)
- Table 4. Major Players of FDD
- Table 5. Major Players of TDD
- Table 6. Private LTE Market Size by Type (2014-2019) (\$ Millions)
- Table 7. Global Private LTE Market Size Market Share by Type (2015-2020)
- Table 8. Global Private LTE Market Size by Application (2015-2020) (\$ Millions)
- Table 9. Global Private LTE Market Size Market Share by Application (2015-2020)
- Table 10. Global Private LTE Revenue by Players (2018-2020) (\$ Millions)
- Table 11. Global Private LTE Revenue Market Share by Players (2018-2020)
- Table 12. Global Private LTE Key Players Head office and Products Offered
- Table 13. Private LTE Concentration Ratio (CR3, CR5 and CR10) (2018-2020)
- Table 14. New Products and Potential Entrants
- Table 15. Mergers & Acquisitions, Expansion
- Table 16. Global Private LTE Market Size by Regions 2015-2020 (\$ Millions)
- Table 17. Global Private LTE Market Size Market Share by Regions 2015-2020
- Table 18. Americas Private LTE Market Size by Countries (2015-2020) (\$ Millions)
- Table 19. Americas Private LTE Market Size Market Share by Countries (2015-2020)
- Table 20. Americas Private LTE Market Size by Type (2015-2020) (\$ Millions)
- Table 21. Americas Private LTE Market Size Market Share by Type (2015-2020)
- Table 22. Americas Private LTE Market Size by Application (2015-2020) (\$ Millions)
- Table 23. Americas Private LTE Market Size Market Share by Application (2015-2020)
- Table 24. APAC Private LTE Market Size by Regions (2015-2020) (\$ Millions)
- Table 25. APAC Private LTE Market Size Market Share by Regions (2015-2020)
- Table 26. APAC Private LTE Market Size by Type (2015-2020) (\$ Millions)
- Table 27. APAC Private LTE Market Size Market Share by Type (2015-2020)
- Table 28. APAC Private LTE Market Size by Application (2015-2020) (\$ Millions)
- Table 29. APAC Private LTE Market Size Market Share by Application (2015-2020)
- Table 30. Europe Private LTE Market Size by Countries (2015-2020) (\$ Millions)
- Table 31. Europe Private LTE Market Size Market Share by Countries (2015-2020)
- Table 32. Europe Private LTE Market Size by Type (2015-2020) (\$ Millions)
- Table 33. Europe Private LTE Market Size Market Share by Type (2015-2020)
- Table 34. Europe Private LTE Market Size by Application (2015-2020) (\$ Millions)
- Table 35. Europe Private LTE Market Size Market Share by Application (2015-2020)



- Table 36. Middle East & Africa Private LTE Market Size by Countries (2015-2020) (\$ Millions)
- Table 37. Middle East & Africa Private LTE Market Size Market Share by Countries (2015-2020)
- Table 38. Middle East & Africa Private LTE Market Size by Type (2015-2020) (\$ Millions)
- Table 39. Middle East & Africa Private LTE Market Size Market Share by Type (2015-2020)
- Table 40. Middle East & Africa Private LTE Market Size by Application (2015-2020) (\$ Millions)
- Table 41. Middle East & Africa Private LTE Market Size Market Share by Application (2015-2020)
- Table 42. Key and Potential Regions of Private LTE
- Table 43. Key Application and Potential Industries of Private LTE
- Table 44. Key Challenges of Private LTE
- Table 45. Key Trends of Private LTE
- Table 46. Global Private LTE Market Size Forecast by Regions (2021-2025) (\$ Millions)
- Table 47. Global Private LTE Market Size Market Share Forecast by Regions
- Table 48. Global Private LTE Market Size Forecast by Type (2021-2025) (\$ Millions)
- Table 49. Global Private LTE Market Size Market Share Forecast by Type (2021-2025)
- Table 50. Global Private LTE Market Size Forecast by Application (2021-2025) (\$ Millions)
- Table 51. Global Private LTE Market Size Market Share Forecast by Application (2021-2025)
- Table 52. Nokia Details, Company Total Revenue (in \$ million), Head Office, Private LTE Major Market Areas and Its Competitors
- Table 53. Nokia Private LTE Product Offered
- Table 54. Nokia Private LTE Revenue and Gross Margin (2018-2020E)
- Table 55. Nokia Main Business
- Table 56. Nokia Latest Developments
- Table 57. Netnumber Details, Company Total Revenue (in \$ million), Head Office,
- Private LTE Major Market Areas and Its Competitors
- Table 58. Netnumber Private LTE Product Offered
- Table 59. Netnumber Main Business
- Table 60. Netnumber Private LTE Revenue and Gross Margin (2018-2020E)
- Table 61. Netnumber Latest Developments
- Table 62. Ericsson Details, Company Total Revenue (in \$ million), Head Office, Private
- LTE Major Market Areas and Its Competitors
- Table 63. Ericsson Private LTE Product Offered



Table 64. Ericsson Main Business

Table 65. Ericsson Private LTE Revenue and Gross Margin (2018-2020E)

Table 66. Ericsson Latest Developments

Table 67. NEC Details, Company Total Revenue (in \$ million), Head Office, Private LTE

Major Market Areas and Its Competitors

Table 68. NEC Private LTE Product Offered

Table 69. NEC Main Business

Table 70. NEC Private LTE Revenue and Gross Margin (2018-2020E)

Table 71. NEC Latest Developments

Table 72. Verizon Details, Company Total Revenue (in \$ million), Head Office, Private

LTE Major Market Areas and Its Competitors

Table 73. Verizon Private LTE Product Offered

Table 74. Verizon Main Business

Table 75. Verizon Private LTE Revenue and Gross Margin (2018-2020E)

Table 76. Verizon Latest Developments

Table 77. Huawei Details, Company Total Revenue (in \$ million), Head Office, Private

LTE Major Market Areas and Its Competitors

Table 78. Huawei Private LTE Product Offered

Table 79. Huawei Main Business

Table 80. Huawei Private LTE Revenue and Gross Margin (2018-2020E)

Table 81. Huawei Latest Developments

Table 82. Comba Details, Company Total Revenue (in \$ million), Head Office, Private

LTE Major Market Areas and Its Competitors

Table 83. Comba Private LTE Product Offered

Table 84. Comba Main Business

Table 85. Comba Private LTE Revenue and Gross Margin (2018-2020E)

Table 86. Comba Latest Developments

Table 87. Cisco Details, Company Total Revenue (in \$ million), Head Office, Private

LTE Major Market Areas and Its Competitors

Table 88. Cisco Private LTE Product Offered

Table 89. Cisco Main Business

Table 90. Cisco Private LTE Revenue and Gross Margin (2018-2020E)

Table 91. Cisco Latest Developments

Table 92. Arris International Details, Company Total Revenue (in \$ million), Head

Office, Private LTE Major Market Areas and Its Competitors

Table 93. Arris International Private LTE Product Offered

Table 94. Arris International Main Business

Table 95. Arris International Private LTE Revenue and Gross Margin (2018-2020E)

Table 96. Arris International Latest Developments



Table 97. Samsung Details, Company Total Revenue (in \$ million), Head Office, Private LTE Major Market Areas and Its Competitors

Table 98. Samsung Private LTE Product Offered

Table 99. Samsung Main Business

Table 100. Samsung Private LTE Revenue and Gross Margin (2018-2020E)

Table 101. Samsung Latest Developments

Table 102. Quortus Details, Company Total Revenue (in \$ million), Head Office, Private LTE Major Market Areas and Its Competitors

Table 103. Zinwave Details, Company Total Revenue (in \$ million), Head Office, Private LTE Major Market Areas and Its Competitors

Table 104. Ambra Solutions Details, Company Total Revenue (in \$ million), Head Office, Private LTE Major Market Areas and Its Competitors

Table 105. General Dynamics Details, Company Total Revenue (in \$ million), Head Office, Private LTE Major Market Areas and Its Competitors

Table 106. Redline Communications Details, Company Total Revenue (in \$ million), Head Office, Private LTE Major Market Areas and Its Competitors

Table 107. Future Technologies Details, Company Total Revenue (in \$ million), Head Office, Private LTE Major Market Areas and Its Competitors

Table 108. Druid Software Details, Company Total Revenue (in \$ million), Head Office, Private LTE Major Market Areas and Its Competitors

Table 109. Anterix Details, Company Total Revenue (in \$ million), Head Office, Private LTE Major Market Areas and Its Competitors

Table 110. Mavenir Details, Company Total Revenue (in \$ million), Head Office, Private LTE Major Market Areas and Its Competitors

Table 111. Star Solutions Details, Company Total Revenue (in \$ million), Head Office, Private LTE Major Market Areas and Its Competitors

Table 112. Lemko Details, Company Total Revenue (in \$ million), Head Office, Private LTE Major Market Areas and Its Competitors

Table 113. Cradlepoint, Inc. Details, Company Total Revenue (in \$ million), Head Office, Private LTE Major Market Areas and Its Competitors



List Of Figures

LIST OF FIGURES

- Figure 1. Private LTE Report Years Considered
- Figure 2. Market Research Methodology
- Figure 3. Global Private LTE Market Size Growth Rate 2015-2025 (\$ Millions)
- Figure 4. Global Private LTE Market Size Market Share by Type (2015-2020)
- Figure 5. Global FDD Market Size Growth Rate
- Figure 6. Global TDD Market Size Growth Rate
- Figure 7. Private LTE in Public Safety and Defense
- Figure 8. Global Private LTE Market: Public Safety and Defense (2015-2020) (\$ Millions)
- Figure 9. Private LTE in Oil & Gas
- Figure 10. Global Private LTE Market: Oil & Gas (2015-2020) (\$ Millions)
- Figure 11. Private LTE in Utilities
- Figure 12. Global Private LTE Market: Utilities (2015-2020) (\$ Millions)
- Figure 13. Global Utilities YoY Growth (\$ Millions)
- Figure 14. Private LTE in Mining
- Figure 15. Global Private LTE Market: Mining (2015-2020) (\$ Millions)
- Figure 16. Global Mining YoY Growth (\$ Millions)
- Figure 17. Private LTE in Transportation
- Figure 18. Global Private LTE Market: Transportation (2015-2020) (\$ Millions)
- Figure 19. Global Transportation YoY Growth (\$ Millions)
- Figure 20. Global Private LTE Market Size Market Share by Application in 2019
- Figure 21. Global Private LTE Market Size Market Share by Regions 2015-2020
- Figure 22. Americas Private LTE Market Size 2015-2020 (\$ Millions)
- Figure 23. APAC Private LTE Market Size 2015-2020 (\$ Millions)
- Figure 24. Europe Private LTE Market Size 2015-2020 (\$ Millions)
- Figure 25. Middle East & Africa Private LTE Market Size 2015-2020 (\$ Millions)
- Figure 26. Americas Private LTE Market Size Market Share by Countries in 2019
- Figure 27. Americas Private LTE Market Size Market Share by Type in 2019
- Figure 28. Americas Private LTE Market Size Market Share by Application in 2019
- Figure 29. United States Private LTE Market Size Growth 2015-2020 (\$ Millions)
- Figure 30. Canada Private LTE Market Size Growth 2015-2020 (\$ Millions)
- Figure 31. Mexico Private LTE Market Size Growth 2015-2020 (\$ Millions)
- Figure 32. APAC Private LTE Market Size Market Share by Regions in 2019
- Figure 33. APAC Private LTE Market Size Market Share by Type in 2019
- Figure 34. APAC Private LTE Market Size Market Share by Application in 2019



- Figure 35. China Private LTE Market Size Growth 2015-2020 (\$ Millions)
- Figure 36. Japan Private LTE Market Size Growth 2015-2020 (\$ Millions)
- Figure 37. Korea Private LTE Market Size Growth 2015-2020 (\$ Millions)
- Figure 38. Southeast Asia Private LTE Market Size Growth 2015-2020 (\$ Millions)
- Figure 39. India Private LTE Market Size Growth 2015-2020 (\$ Millions)
- Figure 40. Australia Private LTE Market Size Growth 2015-2020 (\$ Millions)
- Figure 41. Europe Private LTE Market Size Market Share by Countries in 2019
- Figure 42. Europe Private LTE Market Size Market Share by Type in 2019
- Figure 43. Europe Private LTE Market Size Market Share by Application in 2019
- Figure 44. Germany Private LTE Market Size Growth 2015-2020 (\$ Millions)
- Figure 45. France Private LTE Market Size Growth 2015-2020 (\$ Millions)
- Figure 46. UK Private LTE Market Size Growth 2015-2020 (\$ Millions)
- Figure 47. Italy Private LTE Market Size Growth 2015-2020 (\$ Millions)
- Figure 48. Russia Private LTE Market Size Growth 2015-2020 (\$ Millions)
- Figure 49. Spain Private LTE Market Size Growth 2015-2020 (\$ Millions)
- Figure 50. Middle East & Africa Private LTE Market Size Market Share by Countries in 2019
- Figure 51. Middle East & Africa Private LTE Market Size Market Share by Type in 2019
- Figure 52. Middle East & Africa Private LTE Market Size Market Share by Application in 2019
- Figure 53. Egypt Private LTE Market Size Growth 2015-2020 (\$ Millions)
- Figure 54. South Africa Private LTE Market Size Growth 2015-2020 (\$ Millions)
- Figure 55. Israel Private LTE Market Size Growth 2015-2020 (\$ Millions)
- Figure 56. Turkey Private LTE Market Size Growth 2015-2020 (\$ Millions)
- Figure 57. GCC Countries Private LTE Market Size Growth 2015-2020 (\$ Millions)
- Figure 58. Global Private LTE arket Size Forecast (2021-2025) (\$ Millions)
- Figure 59. Americas Private LTE Market Size 2021-2025 (\$ Millions)
- Figure 60. APAC Private LTE Market Size 2021-2025 (\$ Millions)
- Figure 61. Europe Private LTE Market Size 2021-2025 (\$ Millions)
- Figure 62. Middle East & Africa Private LTE Market Size 2021-2025 (\$ Millions)
- Figure 63. United States Private LTE Market Size 2021-2025 (\$ Millions)
- Figure 64. Canada Private LTE Market Size 2021-2025 (\$ Millions)
- Figure 65. Mexico Private LTE Market Size 2021-2025 (\$ Millions)
- Figure 66. Brazil Private LTE Market Size 2021-2025 (\$ Millions)
- Figure 67. China Private LTE Market Size 2021-2025 (\$ Millions)
- Figure 68. Japan Private LTE Market Size 2021-2025 (\$ Millions)
- Figure 69. Korea Private LTE Market Size 2021-2025 (\$ Millions)
- Figure 70. Southeast Asia Private LTE Market Size 2021-2025 (\$ Millions)
- Figure 71. India Private LTE Market Size 2021-2025 (\$ Millions)



- Figure 72. Australia Private LTE Market Size 2021-2025 (\$ Millions)
- Figure 73. Germany Private LTE Market Size 2021-2025 (\$ Millions)
- Figure 74. France Private LTE Market Size 2021-2025 (\$ Millions)
- Figure 75. UK Private LTE Market Size 2021-2025 (\$ Millions)
- Figure 76. Italy Private LTE Market Size 2021-2025 (\$ Millions)
- Figure 77. Russia Private LTE Market Size 2021-2025 (\$ Millions)
- Figure 78. Spain Private LTE Market Size 2021-2025 (\$ Millions)
- Figure 79. Egypt Private LTE Market Size 2021-2025 (\$ Millions)
- Figure 80. South Africa Private LTE Market Size 2021-2025 (\$ Millions)
- Figure 81. Israel Private LTE Market Size 2021-2025 (\$ Millions)
- Figure 82. Turkey Private LTE Market Size 2021-2025 (\$ Millions)
- Figure 83. GCC Countries Private LTE Market Size 2021-2025 (\$ Millions)



I would like to order

Product name: Global Private LTE Market Growth (Status and Outlook) 2020-2025

Product link: https://marketpublishers.com/r/G22CEB7793AEN.html

Price: US\$ 3,660.00 (Single User License / Electronic Delivery)

If you want to order Corporate License or Hard Copy, please, contact our Customer

Service:

info@marketpublishers.com

Payment

To pay by Credit Card (Visa, MasterCard, American Express, PayPal), please, click button on product page https://marketpublishers.com/r/G22CEB7793AEN.html

To pay by Wire Transfer, please, fill in your contact details in the form below:

First name:	
Last name:	
Email:	
Company:	
Address:	
City:	
Zip code:	
Country:	
Tel:	
Fax:	
Your message:	
	**All fields are required
	Custumer signature

Please, note that by ordering from marketpublishers.com you are agreeing to our Terms & Conditions at https://marketpublishers.com/docs/terms.html

To place an order via fax simply print this form, fill in the information below and fax the completed form to +44 20 7900 3970