

Global Pressure Swing Adsorption Oxygen Generator Market Growth 2023-2029

https://marketpublishers.com/r/G2E4504B8D63EN.html

Date: March 2023

Pages: 111

Price: US\$ 3,660.00 (Single User License)

ID: G2E4504B8D63EN

Abstracts

The report requires updating with new data and is sent in 48 hours after order is placed.

Pressure Swing Adsorbtion (PSA) is the most commonly used non-cryogenic oxygen production process; most effective for small and medium capacities. The process operates by using two columns filled with adsorbent, a molecular sieve called Zeolite. Pre-treated compressed air enters the first column and follows up through the Zeolite. Nitrogen and some other gases are being trapped while the oxygen is allowed to flow through. When the active column is saturated, the air flow is directed to second column. The first column depressurizes allowing nitrogen to be purged out to the atmosphere and completely regenerates. The process is repeated continuously, when one column is productive, the other regenerates and at the end of each cycle they switch roles. The generator produces constant flow of purified oxygen.

The oxygen production industry is a huge industry. Generally speaking, the market can be divided into two market segments: industrial oxygen and medical oxygen. In the industrial oxygen market, the most common equipment used by industrial manufacturers is an air separation unit. Although the air separation unit also uses PSA technology, it is not classified as a PSA oxygen generator. Therefore, it is necessary to explain the statistical scope of the report. The report covers industrial oxygen generators and medical oxygen generators used in various industries. In general, the price of industrial oxygen generators is relatively high, ranging from thousands of dollars to tens of thousands of dollars. Most industrial oxygen generators are on-site oxygen generators. The price of medical oxygen generators is relatively cheap, ranging from small tens of dollars to thousands of dollars. Of course, large on-site oxygen generators can also be used in the medical field.



LPI (LP Information)' newest research report, the "Pressure Swing Adsorption Oxygen Generator Industry Forecast" looks at past sales and reviews total world Pressure Swing Adsorption Oxygen Generator sales in 2022, providing a comprehensive analysis by region and market sector of projected Pressure Swing Adsorption Oxygen Generator sales for 2023 through 2029. With Pressure Swing Adsorption Oxygen Generator sales broken down by region, market sector and subsector, this report provides a detailed analysis in US\$ millions of the world Pressure Swing Adsorption Oxygen Generator industry.

This Insight Report provides a comprehensive analysis of the global Pressure Swing Adsorption Oxygen Generator landscape and highlights key trends related to product segmentation, company formation, revenue, and market share, latest development, and M&A activity. This report also analyzes the strategies of leading global companies with a focus on Pressure Swing Adsorption Oxygen Generator portfolios and capabilities, market entry strategies, market positions, and geographic footprints, to better understand these firms' unique position in an accelerating global Pressure Swing Adsorption Oxygen Generator market.

This Insight Report evaluates the key market trends, drivers, and affecting factors shaping the global outlook for Pressure Swing Adsorption Oxygen Generator and breaks down the forecast by type, by application, geography, and market size to highlight emerging pockets of opportunity. With a transparent methodology based on hundreds of bottom-up qualitative and quantitative market inputs, this study forecast offers a highly nuanced view of the current state and future trajectory in the global Pressure Swing Adsorption Oxygen Generator.

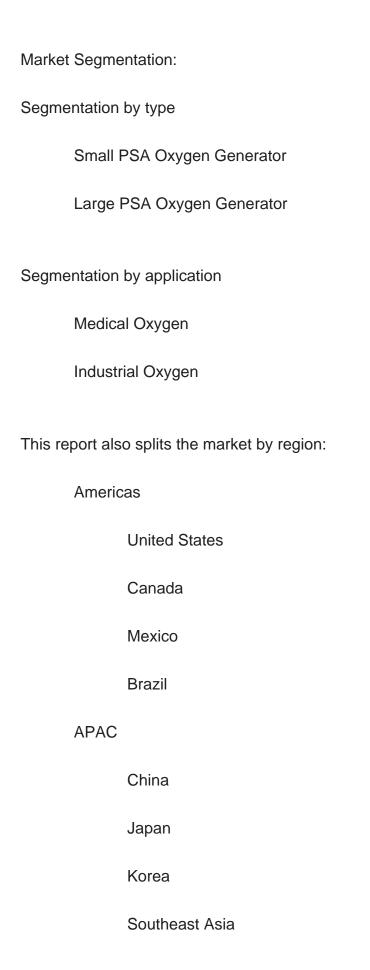
The global Pressure Swing Adsorption Oxygen Generator market size is projected to grow from US\$ 2840.1 million in 2022 to US\$ 3504.8 million in 2029; it is expected to grow at a CAGR of 3504.8 from 2023 to 2029.

Key manufacturers of Global PSA Oxygen Generator Market are mainly Inogen, NGK Spark Plug and Yuyue Medical. These top 3 companies made a total market share of over 76% in 2023.

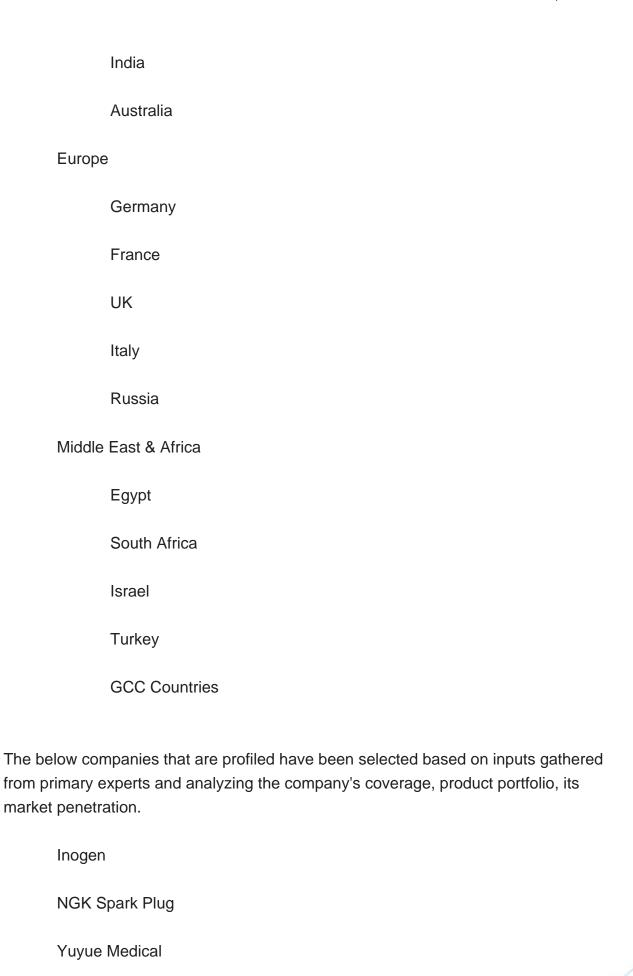
From the perspective of regions, Middle East and Africa is in the leading po?

This report presents a comprehensive overview, market shares, and growth opportunities of Pressure Swing Adsorption Oxygen Generator market by product type, application, key manufacturers and key regions and countries.

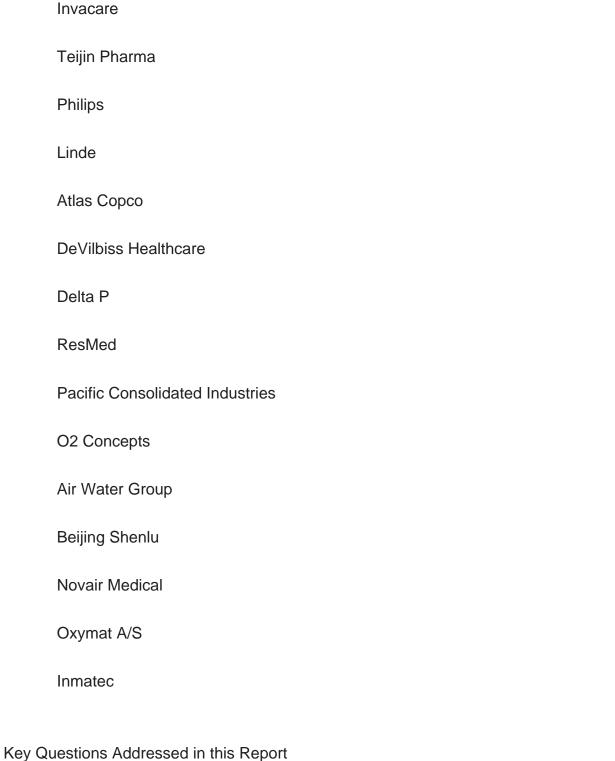












What is the 10-year outlook for the global Pressure Swing Adsorption Oxygen Generator market?

What factors are driving Pressure Swing Adsorption Oxygen Generator market growth, globally and by region?



Which technologies are poised for the fastest growth by market and region?

How do Pressure Swing Adsorption Oxygen Generator market opportunities vary by end market size?

How does Pressure Swing Adsorption Oxygen Generator break out type, application?

What are the influences of COVID-19 and Russia-Ukraine war?



Contents

1 SCOPE OF THE REPORT

- 1.1 Market Introduction
- 1.2 Years Considered
- 1.3 Research Objectives
- 1.4 Market Research Methodology
- 1.5 Research Process and Data Source
- 1.6 Economic Indicators
- 1.7 Currency Considered
- 1.8 Market Estimation Caveats

2 EXECUTIVE SUMMARY

- 2.1 World Market Overview
- 2.1.1 Global Pressure Swing Adsorption Oxygen Generator Annual Sales 2018-2029
- 2.1.2 World Current & Future Analysis for Pressure Swing Adsorption Oxygen Generator by Geographic Region, 2018, 2022 & 2029
- 2.1.3 World Current & Future Analysis for Pressure Swing Adsorption Oxygen Generator by Country/Region, 2018, 2022 & 2029
- 2.2 Pressure Swing Adsorption Oxygen Generator Segment by Type
 - 2.2.1 Small PSA Oxygen Generator
 - 2.2.2 Large PSA Oxygen Generator
- 2.3 Pressure Swing Adsorption Oxygen Generator Sales by Type
- 2.3.1 Global Pressure Swing Adsorption Oxygen Generator Sales Market Share by Type (2018-2023)
- 2.3.2 Global Pressure Swing Adsorption Oxygen Generator Revenue and Market Share by Type (2018-2023)
- 2.3.3 Global Pressure Swing Adsorption Oxygen Generator Sale Price by Type (2018-2023)
- 2.4 Pressure Swing Adsorption Oxygen Generator Segment by Application
 - 2.4.1 Medical Oxygen
 - 2.4.2 Industrial Oxygen
- 2.5 Pressure Swing Adsorption Oxygen Generator Sales by Application
- 2.5.1 Global Pressure Swing Adsorption Oxygen Generator Sale Market Share by Application (2018-2023)
- 2.5.2 Global Pressure Swing Adsorption Oxygen Generator Revenue and Market Share by Application (2018-2023)



2.5.3 Global Pressure Swing Adsorption Oxygen Generator Sale Price by Application (2018-2023)

3 GLOBAL PRESSURE SWING ADSORPTION OXYGEN GENERATOR BY COMPANY

- 3.1 Global Pressure Swing Adsorption Oxygen Generator Breakdown Data by Company
- 3.1.1 Global Pressure Swing Adsorption Oxygen Generator Annual Sales by Company (2018-2023)
- 3.1.2 Global Pressure Swing Adsorption Oxygen Generator Sales Market Share by Company (2018-2023)
- 3.2 Global Pressure Swing Adsorption Oxygen Generator Annual Revenue by Company (2018-2023)
- 3.2.1 Global Pressure Swing Adsorption Oxygen Generator Revenue by Company (2018-2023)
- 3.2.2 Global Pressure Swing Adsorption Oxygen Generator Revenue Market Share by Company (2018-2023)
- 3.3 Global Pressure Swing Adsorption Oxygen Generator Sale Price by Company
- 3.4 Key Manufacturers Pressure Swing Adsorption Oxygen Generator Producing Area Distribution, Sales Area, Product Type
- 3.4.1 Key Manufacturers Pressure Swing Adsorption Oxygen Generator Product Location Distribution
- 3.4.2 Players Pressure Swing Adsorption Oxygen Generator Products Offered
- 3.5 Market Concentration Rate Analysis
 - 3.5.1 Competition Landscape Analysis
 - 3.5.2 Concentration Ratio (CR3, CR5 and CR10) & (2018-2023)
- 3.6 New Products and Potential Entrants
- 3.7 Mergers & Acquisitions, Expansion

4 WORLD HISTORIC REVIEW FOR PRESSURE SWING ADSORPTION OXYGEN GENERATOR BY GEOGRAPHIC REGION

- 4.1 World Historic Pressure Swing Adsorption Oxygen Generator Market Size by Geographic Region (2018-2023)
- 4.1.1 Global Pressure Swing Adsorption Oxygen Generator Annual Sales by Geographic Region (2018-2023)
- 4.1.2 Global Pressure Swing Adsorption Oxygen Generator Annual Revenue by Geographic Region (2018-2023)
- 4.2 World Historic Pressure Swing Adsorption Oxygen Generator Market Size by



Country/Region (2018-2023)

- 4.2.1 Global Pressure Swing Adsorption Oxygen Generator Annual Sales by Country/Region (2018-2023)
- 4.2.2 Global Pressure Swing Adsorption Oxygen Generator Annual Revenue by Country/Region (2018-2023)
- 4.3 Americas Pressure Swing Adsorption Oxygen Generator Sales Growth
- 4.4 APAC Pressure Swing Adsorption Oxygen Generator Sales Growth
- 4.5 Europe Pressure Swing Adsorption Oxygen Generator Sales Growth
- 4.6 Middle East & Africa Pressure Swing Adsorption Oxygen Generator Sales Growth

5 AMERICAS

- 5.1 Americas Pressure Swing Adsorption Oxygen Generator Sales by Country
- 5.1.1 Americas Pressure Swing Adsorption Oxygen Generator Sales by Country (2018-2023)
- 5.1.2 Americas Pressure Swing Adsorption Oxygen Generator Revenue by Country (2018-2023)
- 5.2 Americas Pressure Swing Adsorption Oxygen Generator Sales by Type
- 5.3 Americas Pressure Swing Adsorption Oxygen Generator Sales by Application
- 5.4 United States
- 5.5 Canada
- 5.6 Mexico
- 5.7 Brazil

6 APAC

- 6.1 APAC Pressure Swing Adsorption Oxygen Generator Sales by Region
- 6.1.1 APAC Pressure Swing Adsorption Oxygen Generator Sales by Region (2018-2023)
- 6.1.2 APAC Pressure Swing Adsorption Oxygen Generator Revenue by Region (2018-2023)
- 6.2 APAC Pressure Swing Adsorption Oxygen Generator Sales by Type
- 6.3 APAC Pressure Swing Adsorption Oxygen Generator Sales by Application
- 6.4 China
- 6.5 Japan
- 6.6 South Korea
- 6.7 Southeast Asia
- 6.8 India
- 6.9 Australia



6.10 China Taiwan

7 EUROPE

- 7.1 Europe Pressure Swing Adsorption Oxygen Generator by Country
- 7.1.1 Europe Pressure Swing Adsorption Oxygen Generator Sales by Country (2018-2023)
- 7.1.2 Europe Pressure Swing Adsorption Oxygen Generator Revenue by Country (2018-2023)
- 7.2 Europe Pressure Swing Adsorption Oxygen Generator Sales by Type
- 7.3 Europe Pressure Swing Adsorption Oxygen Generator Sales by Application
- 7.4 Germany
- 7.5 France
- 7.6 UK
- 7.7 Italy
- 7.8 Russia

8 MIDDLE EAST & AFRICA

- 8.1 Middle East & Africa Pressure Swing Adsorption Oxygen Generator by Country
- 8.1.1 Middle East & Africa Pressure Swing Adsorption Oxygen Generator Sales by Country (2018-2023)
- 8.1.2 Middle East & Africa Pressure Swing Adsorption Oxygen Generator Revenue by Country (2018-2023)
- 8.2 Middle East & Africa Pressure Swing Adsorption Oxygen Generator Sales by Type
- 8.3 Middle East & Africa Pressure Swing Adsorption Oxygen Generator Sales by Application
- 8.4 Egypt
- 8.5 South Africa
- 8.6 Israel
- 8.7 Turkey
- 8.8 GCC Countries

9 MARKET DRIVERS, CHALLENGES AND TRENDS

- 9.1 Market Drivers & Growth Opportunities
- 9.2 Market Challenges & Risks
- 9.3 Industry Trends



10 MANUFACTURING COST STRUCTURE ANALYSIS

- 10.1 Raw Material and Suppliers
- 10.2 Manufacturing Cost Structure Analysis of Pressure Swing Adsorption Oxygen Generator
- 10.3 Manufacturing Process Analysis of Pressure Swing Adsorption Oxygen Generator
- 10.4 Industry Chain Structure of Pressure Swing Adsorption Oxygen Generator

11 MARKETING, DISTRIBUTORS AND CUSTOMER

- 11.1 Sales Channel
 - 11.1.1 Direct Channels
 - 11.1.2 Indirect Channels
- 11.2 Pressure Swing Adsorption Oxygen Generator Distributors
- 11.3 Pressure Swing Adsorption Oxygen Generator Customer

12 WORLD FORECAST REVIEW FOR PRESSURE SWING ADSORPTION OXYGEN GENERATOR BY GEOGRAPHIC REGION

- 12.1 Global Pressure Swing Adsorption Oxygen Generator Market Size Forecast by Region
- 12.1.1 Global Pressure Swing Adsorption Oxygen Generator Forecast by Region (2024-2029)
- 12.1.2 Global Pressure Swing Adsorption Oxygen Generator Annual Revenue Forecast by Region (2024-2029)
- 12.2 Americas Forecast by Country
- 12.3 APAC Forecast by Region
- 12.4 Europe Forecast by Country
- 12.5 Middle East & Africa Forecast by Country
- 12.6 Global Pressure Swing Adsorption Oxygen Generator Forecast by Type
- 12.7 Global Pressure Swing Adsorption Oxygen Generator Forecast by Application

13 KEY PLAYERS ANALYSIS

- 13.1 Inogen
 - 13.1.1 Inogen Company Information
- 13.1.2 Inogen Pressure Swing Adsorption Oxygen Generator Product Portfolios and Specifications
 - 13.1.3 Inogen Pressure Swing Adsorption Oxygen Generator Sales, Revenue, Price



and Gross Margin (2018-2023)

13.1.4 Inogen Main Business Overview

13.1.5 Inogen Latest Developments

13.2 NGK Spark Plug

13.2.1 NGK Spark Plug Company Information

13.2.2 NGK Spark Plug Pressure Swing Adsorption Oxygen Generator Product

Portfolios and Specifications

13.2.3 NGK Spark Plug Pressure Swing Adsorption Oxygen Generator Sales,

Revenue, Price and Gross Margin (2018-2023)

13.2.4 NGK Spark Plug Main Business Overview

13.2.5 NGK Spark Plug Latest Developments

13.3 Yuyue Medical

13.3.1 Yuyue Medical Company Information

13.3.2 Yuyue Medical Pressure Swing Adsorption Oxygen Generator Product

Portfolios and Specifications

13.3.3 Yuyue Medical Pressure Swing Adsorption Oxygen Generator Sales, Revenue,

Price and Gross Margin (2018-2023)

13.3.4 Yuyue Medical Main Business Overview

13.3.5 Yuyue Medical Latest Developments

13.4 Invacare

13.4.1 Invacare Company Information

13.4.2 Invacare Pressure Swing Adsorption Oxygen Generator Product Portfolios and Specifications

13.4.3 Invacare Pressure Swing Adsorption Oxygen Generator Sales, Revenue, Price and Gross Margin (2018-2023)

13.4.4 Invacare Main Business Overview

13.4.5 Invacare Latest Developments

13.5 Teijin Pharma

13.5.1 Teijin Pharma Company Information

13.5.2 Teijin Pharma Pressure Swing Adsorption Oxygen Generator Product Portfolios and Specifications

13.5.3 Teijin Pharma Pressure Swing Adsorption Oxygen Generator Sales, Revenue,

Price and Gross Margin (2018-2023)

13.5.4 Teijin Pharma Main Business Overview

13.5.5 Teijin Pharma Latest Developments

13.6 Philips

13.6.1 Philips Company Information

13.6.2 Philips Pressure Swing Adsorption Oxygen Generator Product Portfolios and Specifications



- 13.6.3 Philips Pressure Swing Adsorption Oxygen Generator Sales, Revenue, Price and Gross Margin (2018-2023)
 - 13.6.4 Philips Main Business Overview
 - 13.6.5 Philips Latest Developments
- 13.7 Linde
 - 13.7.1 Linde Company Information
- 13.7.2 Linde Pressure Swing Adsorption Oxygen Generator Product Portfolios and Specifications
- 13.7.3 Linde Pressure Swing Adsorption Oxygen Generator Sales, Revenue, Price and Gross Margin (2018-2023)
 - 13.7.4 Linde Main Business Overview
 - 13.7.5 Linde Latest Developments
- 13.8 Atlas Copco
 - 13.8.1 Atlas Copco Company Information
- 13.8.2 Atlas Copco Pressure Swing Adsorption Oxygen Generator Product Portfolios and Specifications
- 13.8.3 Atlas Copco Pressure Swing Adsorption Oxygen Generator Sales, Revenue, Price and Gross Margin (2018-2023)
 - 13.8.4 Atlas Copco Main Business Overview
 - 13.8.5 Atlas Copco Latest Developments
- 13.9 DeVilbiss Healthcare
 - 13.9.1 DeVilbiss Healthcare Company Information
- 13.9.2 DeVilbiss Healthcare Pressure Swing Adsorption Oxygen Generator Product Portfolios and Specifications
- 13.9.3 DeVilbiss Healthcare Pressure Swing Adsorption Oxygen Generator Sales, Revenue, Price and Gross Margin (2018-2023)
 - 13.9.4 DeVilbiss Healthcare Main Business Overview
 - 13.9.5 DeVilbiss Healthcare Latest Developments
- 13.10 Delta P
 - 13.10.1 Delta P Company Information
- 13.10.2 Delta P Pressure Swing Adsorption Oxygen Generator Product Portfolios and Specifications
- 13.10.3 Delta P Pressure Swing Adsorption Oxygen Generator Sales, Revenue, Price and Gross Margin (2018-2023)
 - 13.10.4 Delta P Main Business Overview
 - 13.10.5 Delta P Latest Developments
- 13.11 ResMed
- 13.11.1 ResMed Company Information
- 13.11.2 ResMed Pressure Swing Adsorption Oxygen Generator Product Portfolios and



Specifications

- 13.11.3 ResMed Pressure Swing Adsorption Oxygen Generator Sales, Revenue, Price and Gross Margin (2018-2023)
 - 13.11.4 ResMed Main Business Overview
 - 13.11.5 ResMed Latest Developments
- 13.12 Pacific Consolidated Industries
 - 13.12.1 Pacific Consolidated Industries Company Information
- 13.12.2 Pacific Consolidated Industries Pressure Swing Adsorption Oxygen Generator Product Portfolios and Specifications
- 13.12.3 Pacific Consolidated Industries Pressure Swing Adsorption Oxygen Generator Sales, Revenue, Price and Gross Margin (2018-2023)
 - 13.12.4 Pacific Consolidated Industries Main Business Overview
 - 13.12.5 Pacific Consolidated Industries Latest Developments
- 13.13 O2 Concepts
 - 13.13.1 O2 Concepts Company Information
 - 13.13.2 O2 Concepts Pressure Swing Adsorption Oxygen Generator Product

Portfolios and Specifications

- 13.13.3 O2 Concepts Pressure Swing Adsorption Oxygen Generator Sales, Revenue, Price and Gross Margin (2018-2023)
 - 13.13.4 O2 Concepts Main Business Overview
 - 13.13.5 O2 Concepts Latest Developments
- 13.14 Air Water Group
 - 13.14.1 Air Water Group Company Information
- 13.14.2 Air Water Group Pressure Swing Adsorption Oxygen Generator Product Portfolios and Specifications
- 13.14.3 Air Water Group Pressure Swing Adsorption Oxygen Generator Sales,

Revenue, Price and Gross Margin (2018-2023)

- 13.14.4 Air Water Group Main Business Overview
- 13.14.5 Air Water Group Latest Developments
- 13.15 Beijing Shenlu
 - 13.15.1 Beijing Shenlu Company Information
- 13.15.2 Beijing Shenlu Pressure Swing Adsorption Oxygen Generator Product Portfolios and Specifications
 - 13.15.3 Beijing Shenlu Pressure Swing Adsorption Oxygen Generator Sales,

Revenue, Price and Gross Margin (2018-2023)

- 13.15.4 Beijing Shenlu Main Business Overview
- 13.15.5 Beijing Shenlu Latest Developments
- 13.16 Novair Medical
- 13.16.1 Novair Medical Company Information



- 13.16.2 Novair Medical Pressure Swing Adsorption Oxygen Generator Product Portfolios and Specifications
- 13.16.3 Novair Medical Pressure Swing Adsorption Oxygen Generator Sales, Revenue, Price and Gross Margin (2018-2023)
 - 13.16.4 Novair Medical Main Business Overview
 - 13.16.5 Novair Medical Latest Developments
- 13.17 Oxymat A/S
 - 13.17.1 Oxymat A/S Company Information
- 13.17.2 Oxymat A/S Pressure Swing Adsorption Oxygen Generator Product Portfolios and Specifications
- 13.17.3 Oxymat A/S Pressure Swing Adsorption Oxygen Generator Sales, Revenue, Price and Gross Margin (2018-2023)
 - 13.17.4 Oxymat A/S Main Business Overview
 - 13.17.5 Oxymat A/S Latest Developments
- 13.18 Inmatec
 - 13.18.1 Inmatec Company Information
- 13.18.2 Inmatec Pressure Swing Adsorption Oxygen Generator Product Portfolios and Specifications
- 13.18.3 Inmatec Pressure Swing Adsorption Oxygen Generator Sales, Revenue, Price and Gross Margin (2018-2023)
 - 13.18.4 Inmatec Main Business Overview
 - 13.18.5 Inmatec Latest Developments

14 RESEARCH FINDINGS AND CONCLUSION



List Of Tables

LIST OF TABLES

Table 1. Pressure Swing Adsorption Oxygen Generator Annual Sales CAGR by Geographic Region (2018, 2022 & 2029) & (\$ millions)

Table 2. Pressure Swing Adsorption Oxygen Generator Annual Sales CAGR by Country/Region (2018, 2022 & 2029) & (\$ millions)

Table 3. Major Players of Small PSA Oxygen Generator

Table 4. Major Players of Large PSA Oxygen Generator

Table 5. Global Pressure Swing Adsorption Oxygen Generator Sales by Type (2018-2023) & (K Units)

Table 6. Global Pressure Swing Adsorption Oxygen Generator Sales Market Share by Type (2018-2023)

Table 7. Global Pressure Swing Adsorption Oxygen Generator Revenue by Type (2018-2023) & (\$ million)

Table 8. Global Pressure Swing Adsorption Oxygen Generator Revenue Market Share by Type (2018-2023)

Table 9. Global Pressure Swing Adsorption Oxygen Generator Sale Price by Type (2018-2023) & (US\$/Unit)

Table 10. Global Pressure Swing Adsorption Oxygen Generator Sales by Application (2018-2023) & (K Units)

Table 11. Global Pressure Swing Adsorption Oxygen Generator Sales Market Share by Application (2018-2023)

Table 12. Global Pressure Swing Adsorption Oxygen Generator Revenue by Application (2018-2023)

Table 13. Global Pressure Swing Adsorption Oxygen Generator Revenue Market Share by Application (2018-2023)

Table 14. Global Pressure Swing Adsorption Oxygen Generator Sale Price by Application (2018-2023) & (US\$/Unit)

Table 15. Global Pressure Swing Adsorption Oxygen Generator Sales by Company (2018-2023) & (K Units)

Table 16. Global Pressure Swing Adsorption Oxygen Generator Sales Market Share by Company (2018-2023)

Table 17. Global Pressure Swing Adsorption Oxygen Generator Revenue by Company (2018-2023) (\$ Millions)

Table 18. Global Pressure Swing Adsorption Oxygen Generator Revenue Market Share by Company (2018-2023)

Table 19. Global Pressure Swing Adsorption Oxygen Generator Sale Price by Company



(2018-2023) & (US\$/Unit)

Table 20. Key Manufacturers Pressure Swing Adsorption Oxygen Generator Producing Area Distribution and Sales Area

Table 21. Players Pressure Swing Adsorption Oxygen Generator Products Offered

Table 22. Pressure Swing Adsorption Oxygen Generator Concentration Ratio (CR3, CR5 and CR10) & (2018-2023)

Table 23. New Products and Potential Entrants

Table 24. Mergers & Acquisitions, Expansion

Table 25. Global Pressure Swing Adsorption Oxygen Generator Sales by Geographic Region (2018-2023) & (K Units)

Table 26. Global Pressure Swing Adsorption Oxygen Generator Sales Market Share Geographic Region (2018-2023)

Table 27. Global Pressure Swing Adsorption Oxygen Generator Revenue by Geographic Region (2018-2023) & (\$ millions)

Table 28. Global Pressure Swing Adsorption Oxygen Generator Revenue Market Share by Geographic Region (2018-2023)

Table 29. Global Pressure Swing Adsorption Oxygen Generator Sales by Country/Region (2018-2023) & (K Units)

Table 30. Global Pressure Swing Adsorption Oxygen Generator Sales Market Share by Country/Region (2018-2023)

Table 31. Global Pressure Swing Adsorption Oxygen Generator Revenue by Country/Region (2018-2023) & (\$ millions)

Table 32. Global Pressure Swing Adsorption Oxygen Generator Revenue Market Share by Country/Region (2018-2023)

Table 33. Americas Pressure Swing Adsorption Oxygen Generator Sales by Country (2018-2023) & (K Units)

Table 34. Americas Pressure Swing Adsorption Oxygen Generator Sales Market Share by Country (2018-2023)

Table 35. Americas Pressure Swing Adsorption Oxygen Generator Revenue by Country (2018-2023) & (\$ Millions)

Table 36. Americas Pressure Swing Adsorption Oxygen Generator Revenue Market Share by Country (2018-2023)

Table 37. Americas Pressure Swing Adsorption Oxygen Generator Sales by Type (2018-2023) & (K Units)

Table 38. Americas Pressure Swing Adsorption Oxygen Generator Sales by Application (2018-2023) & (K Units)

Table 39. APAC Pressure Swing Adsorption Oxygen Generator Sales by Region (2018-2023) & (K Units)

Table 40. APAC Pressure Swing Adsorption Oxygen Generator Sales Market Share by



Region (2018-2023)

Table 41. APAC Pressure Swing Adsorption Oxygen Generator Revenue by Region (2018-2023) & (\$ Millions)

Table 42. APAC Pressure Swing Adsorption Oxygen Generator Revenue Market Share by Region (2018-2023)

Table 43. APAC Pressure Swing Adsorption Oxygen Generator Sales by Type (2018-2023) & (K Units)

Table 44. APAC Pressure Swing Adsorption Oxygen Generator Sales by Application (2018-2023) & (K Units)

Table 45. Europe Pressure Swing Adsorption Oxygen Generator Sales by Country (2018-2023) & (K Units)

Table 46. Europe Pressure Swing Adsorption Oxygen Generator Sales Market Share by Country (2018-2023)

Table 47. Europe Pressure Swing Adsorption Oxygen Generator Revenue by Country (2018-2023) & (\$ Millions)

Table 48. Europe Pressure Swing Adsorption Oxygen Generator Revenue Market Share by Country (2018-2023)

Table 49. Europe Pressure Swing Adsorption Oxygen Generator Sales by Type (2018-2023) & (K Units)

Table 50. Europe Pressure Swing Adsorption Oxygen Generator Sales by Application (2018-2023) & (K Units)

Table 51. Middle East & Africa Pressure Swing Adsorption Oxygen Generator Sales by Country (2018-2023) & (K Units)

Table 52. Middle East & Africa Pressure Swing Adsorption Oxygen Generator Sales Market Share by Country (2018-2023)

Table 53. Middle East & Africa Pressure Swing Adsorption Oxygen Generator Revenue by Country (2018-2023) & (\$ Millions)

Table 54. Middle East & Africa Pressure Swing Adsorption Oxygen Generator Revenue Market Share by Country (2018-2023)

Table 55. Middle East & Africa Pressure Swing Adsorption Oxygen Generator Sales by Type (2018-2023) & (K Units)

Table 56. Middle East & Africa Pressure Swing Adsorption Oxygen Generator Sales by Application (2018-2023) & (K Units)

Table 57. Key Market Drivers & Growth Opportunities of Pressure Swing Adsorption Oxygen Generator

Table 58. Key Market Challenges & Risks of Pressure Swing Adsorption Oxygen Generator

Table 59. Key Industry Trends of Pressure Swing Adsorption Oxygen Generator

Table 60. Pressure Swing Adsorption Oxygen Generator Raw Material



- Table 61. Key Suppliers of Raw Materials
- Table 62. Pressure Swing Adsorption Oxygen Generator Distributors List
- Table 63. Pressure Swing Adsorption Oxygen Generator Customer List
- Table 64. Global Pressure Swing Adsorption Oxygen Generator Sales Forecast by Region (2024-2029) & (K Units)
- Table 65. Global Pressure Swing Adsorption Oxygen Generator Revenue Forecast by Region (2024-2029) & (\$ millions)
- Table 66. Americas Pressure Swing Adsorption Oxygen Generator Sales Forecast by Country (2024-2029) & (K Units)
- Table 67. Americas Pressure Swing Adsorption Oxygen Generator Revenue Forecast by Country (2024-2029) & (\$ millions)
- Table 68. APAC Pressure Swing Adsorption Oxygen Generator Sales Forecast by Region (2024-2029) & (K Units)
- Table 69. APAC Pressure Swing Adsorption Oxygen Generator Revenue Forecast by Region (2024-2029) & (\$ millions)
- Table 70. Europe Pressure Swing Adsorption Oxygen Generator Sales Forecast by Country (2024-2029) & (K Units)
- Table 71. Europe Pressure Swing Adsorption Oxygen Generator Revenue Forecast by Country (2024-2029) & (\$ millions)
- Table 72. Middle East & Africa Pressure Swing Adsorption Oxygen Generator Sales Forecast by Country (2024-2029) & (K Units)
- Table 73. Middle East & Africa Pressure Swing Adsorption Oxygen Generator Revenue Forecast by Country (2024-2029) & (\$ millions)
- Table 74. Global Pressure Swing Adsorption Oxygen Generator Sales Forecast by Type (2024-2029) & (K Units)
- Table 75. Global Pressure Swing Adsorption Oxygen Generator Revenue Forecast by Type (2024-2029) & (\$ Millions)
- Table 76. Global Pressure Swing Adsorption Oxygen Generator Sales Forecast by Application (2024-2029) & (K Units)
- Table 77. Global Pressure Swing Adsorption Oxygen Generator Revenue Forecast by Application (2024-2029) & (\$ Millions)
- Table 78. Inogen Basic Information, Pressure Swing Adsorption Oxygen Generator Manufacturing Base, Sales Area and Its Competitors
- Table 79. Inogen Pressure Swing Adsorption Oxygen Generator Product Portfolios and Specifications
- Table 80. Inogen Pressure Swing Adsorption Oxygen Generator Sales (K Units),
- Revenue (\$ Million), Price (US\$/Unit) and Gross Margin (2018-2023)
- Table 81. Inogen Main Business
- Table 82. Inogen Latest Developments



Table 83. NGK Spark Plug Basic Information, Pressure Swing Adsorption Oxygen Generator Manufacturing Base, Sales Area and Its Competitors

Table 84. NGK Spark Plug Pressure Swing Adsorption Oxygen Generator Product Portfolios and Specifications

Table 85. NGK Spark Plug Pressure Swing Adsorption Oxygen Generator Sales (K Units), Revenue (\$ Million), Price (US\$/Unit) and Gross Margin (2018-2023)

Table 86. NGK Spark Plug Main Business

Table 87. NGK Spark Plug Latest Developments

Table 88. Yuyue Medical Basic Information, Pressure Swing Adsorption Oxygen Generator Manufacturing Base, Sales Area and Its Competitors

Table 89. Yuyue Medical Pressure Swing Adsorption Oxygen Generator Product Portfolios and Specifications

Table 90. Yuyue Medical Pressure Swing Adsorption Oxygen Generator Sales (K Units), Revenue (\$ Million), Price (US\$/Unit) and Gross Margin (2018-2023)

Table 91. Yuyue Medical Main Business

Table 92. Yuyue Medical Latest Developments

Table 93. Invacare Basic Information, Pressure Swing Adsorption Oxygen Generator Manufacturing Base, Sales Area and Its Competitors

Table 94. Invacare Pressure Swing Adsorption Oxygen Generator Product Portfolios and Specifications

Table 95. Invacare Pressure Swing Adsorption Oxygen Generator Sales (K Units),

Revenue (\$ Million), Price (US\$/Unit) and Gross Margin (2018-2023)

Table 96. Invacare Main Business

Table 97. Invacare Latest Developments

Table 98. Teijin Pharma Basic Information, Pressure Swing Adsorption Oxygen Generator Manufacturing Base, Sales Area and Its Competitors

Table 99. Teijin Pharma Pressure Swing Adsorption Oxygen Generator Product Portfolios and Specifications

Table 100. Teijin Pharma Pressure Swing Adsorption Oxygen Generator Sales (K Units), Revenue (\$ Million), Price (US\$/Unit) and Gross Margin (2018-2023)

Table 101. Teijin Pharma Main Business

Table 102. Teijin Pharma Latest Developments

Table 103. Philips Basic Information, Pressure Swing Adsorption Oxygen Generator Manufacturing Base, Sales Area and Its Competitors

Table 104. Philips Pressure Swing Adsorption Oxygen Generator Product Portfolios and Specifications

Table 105. Philips Pressure Swing Adsorption Oxygen Generator Sales (K Units),

Revenue (\$ Million), Price (US\$/Unit) and Gross Margin (2018-2023)

Table 106. Philips Main Business



Table 107. Philips Latest Developments

Table 108. Linde Basic Information, Pressure Swing Adsorption Oxygen Generator Manufacturing Base, Sales Area and Its Competitors

Table 109. Linde Pressure Swing Adsorption Oxygen Generator Product Portfolios and Specifications

Table 110. Linde Pressure Swing Adsorption Oxygen Generator Sales (K Units),

Revenue (\$ Million), Price (US\$/Unit) and Gross Margin (2018-2023)

Table 111. Linde Main Business

Table 112. Linde Latest Developments

Table 113. Atlas Copco Basic Information, Pressure Swing Adsorption Oxygen

Generator Manufacturing Base, Sales Area and Its Competitors

Table 114. Atlas Copco Pressure Swing Adsorption Oxygen Generator Product Portfolios and Specifications

Table 115. Atlas Copco Pressure Swing Adsorption Oxygen Generator Sales (K Units), Revenue (\$ Million), Price (US\$/Unit) and Gross Margin (2018-2023)

Table 116. Atlas Copco Main Business

Table 117. Atlas Copco Latest Developments

Table 118. DeVilbiss Healthcare Basic Information, Pressure Swing Adsorption Oxygen Generator Manufacturing Base, Sales Area and Its Competitors

Table 119. DeVilbiss Healthcare Pressure Swing Adsorption Oxygen Generator Product Portfolios and Specifications

Table 120. DeVilbiss Healthcare Pressure Swing Adsorption Oxygen Generator Sales (K Units), Revenue (\$ Million), Price (US\$/Unit) and Gross Margin (2018-2023)

Table 121. DeVilbiss Healthcare Main Business

Table 122. DeVilbiss Healthcare Latest Developments

Table 123. Delta P Basic Information, Pressure Swing Adsorption Oxygen Generator Manufacturing Base, Sales Area and Its Competitors

Table 124. Delta P Pressure Swing Adsorption Oxygen Generator Product Portfolios and Specifications

Table 125. Delta P Pressure Swing Adsorption Oxygen Generator Sales (K Units),

Revenue (\$ Million), Price (US\$/Unit) and Gross Margin (2018-2023)

Table 126. Delta P Main Business

Table 127. Delta P Latest Developments

Table 128. ResMed Basic Information, Pressure Swing Adsorption Oxygen Generator Manufacturing Base, Sales Area and Its Competitors

Table 129. ResMed Pressure Swing Adsorption Oxygen Generator Product Portfolios and Specifications

Table 130. ResMed Pressure Swing Adsorption Oxygen Generator Sales (K Units), Revenue (\$ Million), Price (US\$/Unit) and Gross Margin (2018-2023)



Table 131. ResMed Main Business

Table 132. ResMed Latest Developments

Table 133. Pacific Consolidated Industries Basic Information, Pressure Swing

Adsorption Oxygen Generator Manufacturing Base, Sales Area and Its Competitors

Table 134. Pacific Consolidated Industries Pressure Swing Adsorption Oxygen

Generator Product Portfolios and Specifications

Table 135. Pacific Consolidated Industries Pressure Swing Adsorption Oxygen

Generator Sales (K Units), Revenue (\$ Million), Price (US\$/Unit) and Gross Margin (2018-2023)

Table 136. Pacific Consolidated Industries Main Business

Table 137. Pacific Consolidated Industries Latest Developments

Table 138. O2 Concepts Basic Information, Pressure Swing Adsorption Oxygen

Generator Manufacturing Base, Sales Area and Its Competitors

Table 139. O2 Concepts Pressure Swing Adsorption Oxygen Generator Product Portfolios and Specifications

Table 140. O2 Concepts Pressure Swing Adsorption Oxygen Generator Sales (K Units),

Revenue (\$ Million), Price (US\$/Unit) and Gross Margin (2018-2023)

Table 141. O2 Concepts Main Business

Table 142. O2 Concepts Latest Developments

Table 143. Air Water Group Basic Information, Pressure Swing Adsorption Oxygen

Generator Manufacturing Base, Sales Area and Its Competitors

Table 144. Air Water Group Pressure Swing Adsorption Oxygen Generator Product Portfolios and Specifications

Table 145. Air Water Group Pressure Swing Adsorption Oxygen Generator Sales (K

Units), Revenue (\$ Million), Price (US\$/Unit) and Gross Margin (2018-2023)

Table 146. Air Water Group Main Business

Table 147. Air Water Group Latest Developments

Table 148. Beijing Shenlu Basic Information, Pressure Swing Adsorption Oxygen

Generator Manufacturing Base, Sales Area and Its Competitors

Table 149. Beijing Shenlu Pressure Swing Adsorption Oxygen Generator Product

Portfolios and Specifications

Table 150. Beijing Shenlu Pressure Swing Adsorption Oxygen Generator Sales (K

Units), Revenue (\$ Million), Price (US\$/Unit) and Gross Margin (2018-2023)

Table 151. Beijing Shenlu Main Business

Table 152. Beijing Shenlu Latest Developments

Table 153. Novair Medical Basic Information, Pressure Swing Adsorption Oxygen

Generator Manufacturing Base, Sales Area and Its Competitors

Table 154. Novair Medical Pressure Swing Adsorption Oxygen Generator Product

Portfolios and Specifications



Table 155. Novair Medical Pressure Swing Adsorption Oxygen Generator Sales (K

Units), Revenue (\$ Million), Price (US\$/Unit) and Gross Margin (2018-2023)

Table 156. Novair Medical Main Business

Table 157. Novair Medical Latest Developments

Table 158. Oxymat A/S Basic Information, Pressure Swing Adsorption Oxygen

Generator Manufacturing Base, Sales Area and Its Competitors

Table 159. Oxymat A/S Pressure Swing Adsorption Oxygen Generator Product

Portfolios and Specifications

Table 160. Oxymat A/S Pressure Swing Adsorption Oxygen Generator Sales (K Units),

Revenue (\$ Million), Price (US\$/Unit) and Gross Margin (2018-2023)

Table 161. Oxymat A/S Main Business

Table 162. Oxymat A/S Latest Developments

Table 163. Inmatec Basic Information, Pressure Swing Adsorption Oxygen Generator

Manufacturing Base, Sales Area and Its Competitors

Table 164. Inmatec Pressure Swing Adsorption Oxygen Generator Product Portfolios

and Specifications

Table 165. Inmatec Pressure Swing Adsorption Oxygen Generator Sales (K Units),

Revenue (\$ Million), Price (US\$/Unit) and Gross Margin (2018-2023)

Table 166. Inmatec Main Business

Table 167. Inmatec Latest Developments



List Of Figures

LIST OF FIGURES

- Figure 1. Picture of Pressure Swing Adsorption Oxygen Generator
- Figure 2. Pressure Swing Adsorption Oxygen Generator Report Years Considered
- Figure 3. Research Objectives
- Figure 4. Research Methodology
- Figure 5. Research Process and Data Source
- Figure 6. Global Pressure Swing Adsorption Oxygen Generator Sales Growth Rate 2018-2029 (K Units)
- Figure 7. Global Pressure Swing Adsorption Oxygen Generator Revenue Growth Rate 2018-2029 (\$ Millions)
- Figure 8. Pressure Swing Adsorption Oxygen Generator Sales by Region (2018, 2022 & 2029) & (\$ Millions)
- Figure 9. Product Picture of Small PSA Oxygen Generator
- Figure 10. Product Picture of Large PSA Oxygen Generator
- Figure 11. Global Pressure Swing Adsorption Oxygen Generator Sales Market Share by Type in 2022
- Figure 12. Global Pressure Swing Adsorption Oxygen Generator Revenue Market Share by Type (2018-2023)
- Figure 13. Pressure Swing Adsorption Oxygen Generator Consumed in Medical Oxygen
- Figure 14. Global Pressure Swing Adsorption Oxygen Generator Market: Medical Oxygen (2018-2023) & (K Units)
- Figure 15. Pressure Swing Adsorption Oxygen Generator Consumed in Industrial Oxygen
- Figure 16. Global Pressure Swing Adsorption Oxygen Generator Market: Industrial Oxygen (2018-2023) & (K Units)
- Figure 17. Global Pressure Swing Adsorption Oxygen Generator Sales Market Share by Application (2022)
- Figure 18. Global Pressure Swing Adsorption Oxygen Generator Revenue Market Share by Application in 2022
- Figure 19. Pressure Swing Adsorption Oxygen Generator Sales Market by Company in 2022 (K Units)
- Figure 20. Global Pressure Swing Adsorption Oxygen Generator Sales Market Share by Company in 2022
- Figure 21. Pressure Swing Adsorption Oxygen Generator Revenue Market by Company in 2022 (\$ Million)
- Figure 22. Global Pressure Swing Adsorption Oxygen Generator Revenue Market



Share by Company in 2022

Figure 23. Global Pressure Swing Adsorption Oxygen Generator Sales Market Share by Geographic Region (2018-2023)

Figure 24. Global Pressure Swing Adsorption Oxygen Generator Revenue Market Share by Geographic Region in 2022

Figure 25. Americas Pressure Swing Adsorption Oxygen Generator Sales 2018-2023 (K Units)

Figure 26. Americas Pressure Swing Adsorption Oxygen Generator Revenue 2018-2023 (\$ Millions)

Figure 27. APAC Pressure Swing Adsorption Oxygen Generator Sales 2018-2023 (K Units)

Figure 28. APAC Pressure Swing Adsorption Oxygen Generator Revenue 2018-2023 (\$ Millions)

Figure 29. Europe Pressure Swing Adsorption Oxygen Generator Sales 2018-2023 (K Units)

Figure 30. Europe Pressure Swing Adsorption Oxygen Generator Revenue 2018-2023 (\$ Millions)

Figure 31. Middle East & Africa Pressure Swing Adsorption Oxygen Generator Sales 2018-2023 (K Units)

Figure 32. Middle East & Africa Pressure Swing Adsorption Oxygen Generator Revenue 2018-2023 (\$ Millions)

Figure 33. Americas Pressure Swing Adsorption Oxygen Generator Sales Market Share by Country in 2022

Figure 34. Americas Pressure Swing Adsorption Oxygen Generator Revenue Market Share by Country in 2022

Figure 35. Americas Pressure Swing Adsorption Oxygen Generator Sales Market Share by Type (2018-2023)

Figure 36. Americas Pressure Swing Adsorption Oxygen Generator Sales Market Share by Application (2018-2023)

Figure 37. United States Pressure Swing Adsorption Oxygen Generator Revenue Growth 2018-2023 (\$ Millions)

Figure 38. Canada Pressure Swing Adsorption Oxygen Generator Revenue Growth 2018-2023 (\$ Millions)

Figure 39. Mexico Pressure Swing Adsorption Oxygen Generator Revenue Growth 2018-2023 (\$ Millions)

Figure 40. Brazil Pressure Swing Adsorption Oxygen Generator Revenue Growth 2018-2023 (\$ Millions)

Figure 41. APAC Pressure Swing Adsorption Oxygen Generator Sales Market Share by Region in 2022



Figure 42. APAC Pressure Swing Adsorption Oxygen Generator Revenue Market Share by Regions in 2022

Figure 43. APAC Pressure Swing Adsorption Oxygen Generator Sales Market Share by Type (2018-2023)

Figure 44. APAC Pressure Swing Adsorption Oxygen Generator Sales Market Share by Application (2018-2023)

Figure 45. China Pressure Swing Adsorption Oxygen Generator Revenue Growth 2018-2023 (\$ Millions)

Figure 46. Japan Pressure Swing Adsorption Oxygen Generator Revenue Growth 2018-2023 (\$ Millions)

Figure 47. South Korea Pressure Swing Adsorption Oxygen Generator Revenue Growth 2018-2023 (\$ Millions)

Figure 48. Southeast Asia Pressure Swing Adsorption Oxygen Generator Revenue Growth 2018-2023 (\$ Millions)

Figure 49. India Pressure Swing Adsorption Oxygen Generator Revenue Growth 2018-2023 (\$ Millions)

Figure 50. Australia Pressure Swing Adsorption Oxygen Generator Revenue Growth 2018-2023 (\$ Millions)

Figure 51. China Taiwan Pressure Swing Adsorption Oxygen Generator Revenue Growth 2018-2023 (\$ Millions)

Figure 52. Europe Pressure Swing Adsorption Oxygen Generator Sales Market Share by Country in 2022

Figure 53. Europe Pressure Swing Adsorption Oxygen Generator Revenue Market Share by Country in 2022

Figure 54. Europe Pressure Swing Adsorption Oxygen Generator Sales Market Share by Type (2018-2023)

Figure 55. Europe Pressure Swing Adsorption Oxygen Generator Sales Market Share by Application (2018-2023)

Figure 56. Germany Pressure Swing Adsorption Oxygen Generator Revenue Growth 2018-2023 (\$ Millions)

Figure 57. France Pressure Swing Adsorption Oxygen Generator Revenue Growth 2018-2023 (\$ Millions)

Figure 58. UK Pressure Swing Adsorption Oxygen Generator Revenue Growth 2018-2023 (\$ Millions)

Figure 59. Italy Pressure Swing Adsorption Oxygen Generator Revenue Growth 2018-2023 (\$ Millions)

Figure 60. Russia Pressure Swing Adsorption Oxygen Generator Revenue Growth 2018-2023 (\$ Millions)

Figure 61. Middle East & Africa Pressure Swing Adsorption Oxygen Generator Sales



Market Share by Country in 2022

Figure 62. Middle East & Africa Pressure Swing Adsorption Oxygen Generator Revenue Market Share by Country in 2022

Figure 63. Middle East & Africa Pressure Swing Adsorption Oxygen Generator Sales Market Share by Type (2018-2023)

Figure 64. Middle East & Africa Pressure Swing Adsorption Oxygen Generator Sales Market Share by Application (2018-2023)

Figure 65. Egypt Pressure Swing Adsorption Oxygen Generator Revenue Growth 2018-2023 (\$ Millions)

Figure 66. South Africa Pressure Swing Adsorption Oxygen Generator Revenue Growth 2018-2023 (\$ Millions)

Figure 67. Israel Pressure Swing Adsorption Oxygen Generator Revenue Growth 2018-2023 (\$ Millions)

Figure 68. Turkey Pressure Swing Adsorption Oxygen Generator Revenue Growth 2018-2023 (\$ Millions)

Figure 69. GCC Country Pressure Swing Adsorption Oxygen Generator Revenue Growth 2018-2023 (\$ Millions)

Figure 70. Manufacturing Cost Structure Analysis of Pressure Swing Adsorption Oxygen Generator in 2022

Figure 71. Manufacturing Process Analysis of Pressure Swing Adsorption Oxygen Generator

Figure 72. Industry Chain Structure of Pressure Swing Adsorption Oxygen Generator

Figure 73. Channels of Distribution

Figure 74. Global Pressure Swing Adsorption Oxygen Generator Sales Market Forecast by Region (2024-2029)

Figure 75. Global Pressure Swing Adsorption Oxygen Generator Revenue Market Share Forecast by Region (2024-2029)

Figure 76. Global Pressure Swing Adsorption Oxygen Generator Sales Market Share Forecast by Type (2024-2029)

Figure 77. Global Pressure Swing Adsorption Oxygen Generator Revenue Market Share Forecast by Type (2024-2029)

Figure 78. Global Pressure Swing Adsorption Oxygen Generator Sales Market Share Forecast by Application (2024-2029)

Figure 79. Global Pressure Swing Adsorption Oxygen Generator Revenue Market Share Forecast by Application (2024-2029)



I would like to order

Product name: Global Pressure Swing Adsorption Oxygen Generator Market Growth 2023-2029

Product link: https://marketpublishers.com/r/G2E4504B8D63EN.html

Price: US\$ 3,660.00 (Single User License / Electronic Delivery)

If you want to order Corporate License or Hard Copy, please, contact our Customer

Service:

info@marketpublishers.com

Payment

To pay by Credit Card (Visa, MasterCard, American Express, PayPal), please, click button on product page https://marketpublishers.com/r/G2E4504B8D63EN.html

To pay by Wire Transfer, please, fill in your contact details in the form below:

First name:	
Last name:	
Email:	
Company:	
Address:	
City:	
Zip code:	
Country:	
Tel:	
Fax:	
Your message:	
	**All fields are required
	Custumer signature

Please, note that by ordering from marketpublishers.com you are agreeing to our Terms & Conditions at https://marketpublishers.com/docs/terms.html

To place an order via fax simply print this form, fill in the information below and fax the completed form to +44 20 7900 3970