

Global Premade Pouch Filling Machines Market Growth 2024-2030

https://marketpublishers.com/r/G1B714BDBED4EN.html

Date: August 2024

Pages: 120

Price: US\$ 3,660.00 (Single User License)

ID: G1B714BDBED4EN

Abstracts

The report requires updating with new data and is sent in 48 hours after order is placed.

Premade pouch filling machines are automated packaging systems designed to fill and seal preformed pouches with various products, including liquids, powders, granules, and solids. These machines streamline the packaging process by automatically handling tasks such as pouch loading, product filling, sealing, and sometimes labeling and coding. They offer high efficiency, consistent quality, and versatility, accommodating different pouch sizes and types, such as stand-up pouches, zipper pouches, and spouted pouches. Premade pouch filling machines are widely used in industries like food and beverage, pharmaceuticals, cosmetics, and household products, enhancing productivity and ensuring reliable, hygienic packaging.

The global Premade Pouch Filling Machines market size is projected to grow from US\$ million in 2024 to US\$ million in 2030; it is expected to grow at a CAGR of %from 2024 to 2030.

LP Information, Inc. (LPI) 'newest research report, the "Premade Pouch Filling Machines Industry Forecast" looks at past sales and reviews total world Premade Pouch Filling Machines sales in 2023, providing a comprehensive analysis by region and market sector of projected Premade Pouch Filling Machines sales for 2024 through 2030. With Premade Pouch Filling Machines sales broken down by region, market sector and sub-sector, this report provides a detailed analysis in US\$ millions of the world Premade Pouch Filling Machines industry.

This Insight Report provides a comprehensive analysis of the global Premade Pouch Filling Machines landscape and highlights key trends related to product segmentation,



company formation, revenue, and market share, latest development, and M&A activity. This report also analyzes the strategies of leading global companies with a focus on Premade Pouch Filling Machines portfolios and capabilities, market entry strategies, market positions, and geographic footprints, to better understand these firms' unique position in an accelerating global Premade Pouch Filling Machines market.

This Insight Report evaluates the key market trends, drivers, and affecting factors shaping the global outlook for Premade Pouch Filling Machines and breaks down the forecast by Type, by Application, geography, and market size to highlight emerging pockets of opportunity. With a transparent methodology based on hundreds of bottom-up qualitative and quantitative market inputs, this study forecast offers a highly nuanced view of the current state and future trajectory in the global Premade Pouch Filling Machines.

United States market for Premade Pouch Filling Machines is estimated to increase from US\$ million in 2023 to US\$ million by 2030, at a CAGR of % from 2024 through 2030.

China market for Premade Pouch Filling Machines is estimated to increase from US\$ million in 2023 to US\$ million by 2030, at a CAGR of % from 2024 through 2030.

Europe market for Premade Pouch Filling Machines is estimated to increase from US\$ million in 2023 to US\$ million by 2030, at a CAGR of % from 2024 through 2030.

Global key Premade Pouch Filling Machines players cover Syntegon Technology, Viking Masek, Mespack, General Packer, All-Fill, etc. In terms of revenue, the global two largest companies occupied for a share nearly

% in 2023.

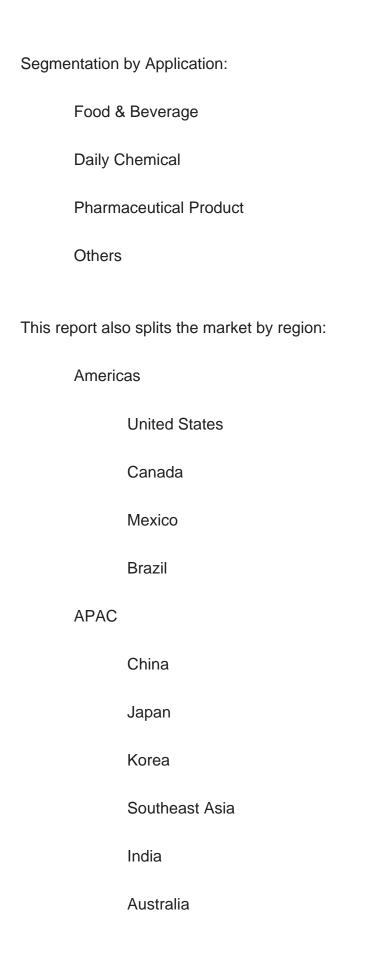
This report presents a comprehensive overview, market shares, and growth opportunities of Premade Pouch Filling Machines market by product type, application, key manufacturers and key regions and countries.

Segmentation by Type:

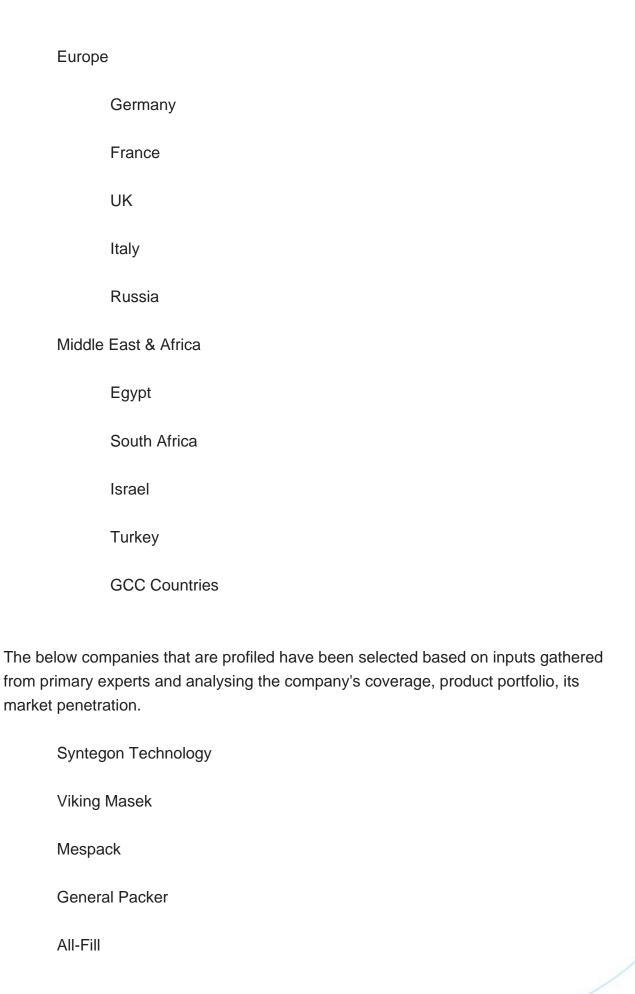
Single-station Packaging Machine

Multi-station Packaging Machine

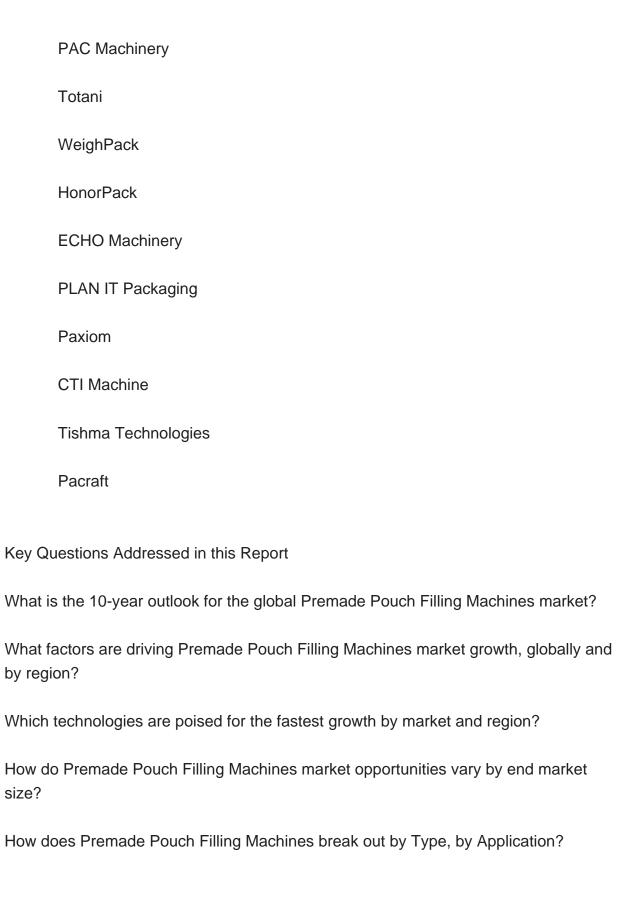














Contents

1 SCOPE OF THE REPORT

- 1.1 Market Introduction
- 1.2 Years Considered
- 1.3 Research Objectives
- 1.4 Market Research Methodology
- 1.5 Research Process and Data Source
- 1.6 Economic Indicators
- 1.7 Currency Considered
- 1.8 Market Estimation Caveats

2 EXECUTIVE SUMMARY

- 2.1 World Market Overview
- 2.1.1 Global Premade Pouch Filling Machines Annual Sales 2019-2030
- 2.1.2 World Current & Future Analysis for Premade Pouch Filling Machines by Geographic Region, 2019, 2023 & 2030
- 2.1.3 World Current & Future Analysis for Premade Pouch Filling Machines by Country/Region, 2019, 2023 & 2030
- 2.2 Premade Pouch Filling Machines Segment by Type
 - 2.2.1 Single-station Packaging Machine
 - 2.2.2 Multi-station Packaging Machine
- 2.3 Premade Pouch Filling Machines Sales by Type
- 2.3.1 Global Premade Pouch Filling Machines Sales Market Share by Type (2019-2024)
- 2.3.2 Global Premade Pouch Filling Machines Revenue and Market Share by Type (2019-2024)
 - 2.3.3 Global Premade Pouch Filling Machines Sale Price by Type (2019-2024)
- 2.4 Premade Pouch Filling Machines Segment by Application
 - 2.4.1 Food & Beverage
 - 2.4.2 Daily Chemical
 - 2.4.3 Pharmaceutical Product
 - 2.4.4 Others
- 2.5 Premade Pouch Filling Machines Sales by Application
- 2.5.1 Global Premade Pouch Filling Machines Sale Market Share by Application (2019-2024)
- 2.5.2 Global Premade Pouch Filling Machines Revenue and Market Share by



Application (2019-2024)

2.5.3 Global Premade Pouch Filling Machines Sale Price by Application (2019-2024)

3 GLOBAL BY COMPANY

- 3.1 Global Premade Pouch Filling Machines Breakdown Data by Company
 - 3.1.1 Global Premade Pouch Filling Machines Annual Sales by Company (2019-2024)
- 3.1.2 Global Premade Pouch Filling Machines Sales Market Share by Company (2019-2024)
- 3.2 Global Premade Pouch Filling Machines Annual Revenue by Company (2019-2024)
 - 3.2.1 Global Premade Pouch Filling Machines Revenue by Company (2019-2024)
- 3.2.2 Global Premade Pouch Filling Machines Revenue Market Share by Company (2019-2024)
- 3.3 Global Premade Pouch Filling Machines Sale Price by Company
- 3.4 Key Manufacturers Premade Pouch Filling Machines Producing Area Distribution, Sales Area, Product Type
- 3.4.1 Key Manufacturers Premade Pouch Filling Machines Product Location Distribution
 - 3.4.2 Players Premade Pouch Filling Machines Products Offered
- 3.5 Market Concentration Rate Analysis
 - 3.5.1 Competition Landscape Analysis
 - 3.5.2 Concentration Ratio (CR3, CR5 and CR10) & (2019-2024)
- 3.6 New Products and Potential Entrants
- 3.7 Market M&A Activity & Strategy

4 WORLD HISTORIC REVIEW FOR PREMADE POUCH FILLING MACHINES BY GEOGRAPHIC REGION

- 4.1 World Historic Premade Pouch Filling Machines Market Size by Geographic Region (2019-2024)
- 4.1.1 Global Premade Pouch Filling Machines Annual Sales by Geographic Region (2019-2024)
- 4.1.2 Global Premade Pouch Filling Machines Annual Revenue by Geographic Region (2019-2024)
- 4.2 World Historic Premade Pouch Filling Machines Market Size by Country/Region (2019-2024)
- 4.2.1 Global Premade Pouch Filling Machines Annual Sales by Country/Region (2019-2024)
 - 4.2.2 Global Premade Pouch Filling Machines Annual Revenue by Country/Region



(2019-2024)

- 4.3 Americas Premade Pouch Filling Machines Sales Growth
- 4.4 APAC Premade Pouch Filling Machines Sales Growth
- 4.5 Europe Premade Pouch Filling Machines Sales Growth
- 4.6 Middle East & Africa Premade Pouch Filling Machines Sales Growth

5 AMERICAS

- 5.1 Americas Premade Pouch Filling Machines Sales by Country
 - 5.1.1 Americas Premade Pouch Filling Machines Sales by Country (2019-2024)
 - 5.1.2 Americas Premade Pouch Filling Machines Revenue by Country (2019-2024)
- 5.2 Americas Premade Pouch Filling Machines Sales by Type (2019-2024)
- 5.3 Americas Premade Pouch Filling Machines Sales by Application (2019-2024)
- 5.4 United States
- 5.5 Canada
- 5.6 Mexico
- 5.7 Brazil

6 APAC

- 6.1 APAC Premade Pouch Filling Machines Sales by Region
 - 6.1.1 APAC Premade Pouch Filling Machines Sales by Region (2019-2024)
 - 6.1.2 APAC Premade Pouch Filling Machines Revenue by Region (2019-2024)
- 6.2 APAC Premade Pouch Filling Machines Sales by Type (2019-2024)
- 6.3 APAC Premade Pouch Filling Machines Sales by Application (2019-2024)
- 6.4 China
- 6.5 Japan
- 6.6 South Korea
- 6.7 Southeast Asia
- 6.8 India
- 6.9 Australia
- 6.10 China Taiwan

7 EUROPE

- 7.1 Europe Premade Pouch Filling Machines by Country
- 7.1.1 Europe Premade Pouch Filling Machines Sales by Country (2019-2024)
- 7.1.2 Europe Premade Pouch Filling Machines Revenue by Country (2019-2024)
- 7.2 Europe Premade Pouch Filling Machines Sales by Type (2019-2024)



- 7.3 Europe Premade Pouch Filling Machines Sales by Application (2019-2024)
- 7.4 Germany
- 7.5 France
- 7.6 UK
- 7.7 Italy
- 7.8 Russia

8 MIDDLE EAST & AFRICA

- 8.1 Middle East & Africa Premade Pouch Filling Machines by Country
- 8.1.1 Middle East & Africa Premade Pouch Filling Machines Sales by Country (2019-2024)
- 8.1.2 Middle East & Africa Premade Pouch Filling Machines Revenue by Country (2019-2024)
- 8.2 Middle East & Africa Premade Pouch Filling Machines Sales by Type (2019-2024)
- 8.3 Middle East & Africa Premade Pouch Filling Machines Sales by Application (2019-2024)
- 8.4 Egypt
- 8.5 South Africa
- 8.6 Israel
- 8.7 Turkey
- 8.8 GCC Countries

9 MARKET DRIVERS, CHALLENGES AND TRENDS

- 9.1 Market Drivers & Growth Opportunities
- 9.2 Market Challenges & Risks
- 9.3 Industry Trends

10 MANUFACTURING COST STRUCTURE ANALYSIS

- 10.1 Raw Material and Suppliers
- 10.2 Manufacturing Cost Structure Analysis of Premade Pouch Filling Machines
- 10.3 Manufacturing Process Analysis of Premade Pouch Filling Machines
- 10.4 Industry Chain Structure of Premade Pouch Filling Machines

11 MARKETING, DISTRIBUTORS AND CUSTOMER

11.1 Sales Channel



- 11.1.1 Direct Channels
- 11.1.2 Indirect Channels
- 11.2 Premade Pouch Filling Machines Distributors
- 11.3 Premade Pouch Filling Machines Customer

12 WORLD FORECAST REVIEW FOR PREMADE POUCH FILLING MACHINES BY GEOGRAPHIC REGION

- 12.1 Global Premade Pouch Filling Machines Market Size Forecast by Region
- 12.1.1 Global Premade Pouch Filling Machines Forecast by Region (2025-2030)
- 12.1.2 Global Premade Pouch Filling Machines Annual Revenue Forecast by Region (2025-2030)
- 12.2 Americas Forecast by Country (2025-2030)
- 12.3 APAC Forecast by Region (2025-2030)
- 12.4 Europe Forecast by Country (2025-2030)
- 12.5 Middle East & Africa Forecast by Country (2025-2030)
- 12.6 Global Premade Pouch Filling Machines Forecast by Type (2025-2030)
- 12.7 Global Premade Pouch Filling Machines Forecast by Application (2025-2030)

13 KEY PLAYERS ANALYSIS

- 13.1 Syntegon Technology
 - 13.1.1 Syntegon Technology Company Information
- 13.1.2 Syntegon Technology Premade Pouch Filling Machines Product Portfolios and Specifications
- 13.1.3 Syntegon Technology Premade Pouch Filling Machines Sales, Revenue, Price and Gross Margin (2019-2024)
 - 13.1.4 Syntegon Technology Main Business Overview
 - 13.1.5 Syntegon Technology Latest Developments
- 13.2 Viking Masek
 - 13.2.1 Viking Masek Company Information
- 13.2.2 Viking Masek Premade Pouch Filling Machines Product Portfolios and Specifications
- 13.2.3 Viking Masek Premade Pouch Filling Machines Sales, Revenue, Price and Gross Margin (2019-2024)
 - 13.2.4 Viking Masek Main Business Overview
 - 13.2.5 Viking Masek Latest Developments
- 13.3 Mespack
- 13.3.1 Mespack Company Information



- 13.3.2 Mespack Premade Pouch Filling Machines Product Portfolios and Specifications
- 13.3.3 Mespack Premade Pouch Filling Machines Sales, Revenue, Price and Gross Margin (2019-2024)
 - 13.3.4 Mespack Main Business Overview
 - 13.3.5 Mespack Latest Developments
- 13.4 General Packer
 - 13.4.1 General Packer Company Information
- 13.4.2 General Packer Premade Pouch Filling Machines Product Portfolios and Specifications
- 13.4.3 General Packer Premade Pouch Filling Machines Sales, Revenue, Price and Gross Margin (2019-2024)
 - 13.4.4 General Packer Main Business Overview
 - 13.4.5 General Packer Latest Developments
- 13.5 All-Fill
 - 13.5.1 All-Fill Company Information
 - 13.5.2 All-Fill Premade Pouch Filling Machines Product Portfolios and Specifications
- 13.5.3 All-Fill Premade Pouch Filling Machines Sales, Revenue, Price and Gross Margin (2019-2024)
 - 13.5.4 All-Fill Main Business Overview
 - 13.5.5 All-Fill Latest Developments
- 13.6 PAC Machinery
 - 13.6.1 PAC Machinery Company Information
- 13.6.2 PAC Machinery Premade Pouch Filling Machines Product Portfolios and Specifications
- 13.6.3 PAC Machinery Premade Pouch Filling Machines Sales, Revenue, Price and Gross Margin (2019-2024)
 - 13.6.4 PAC Machinery Main Business Overview
 - 13.6.5 PAC Machinery Latest Developments
- 13.7 Totani
 - 13.7.1 Totani Company Information
- 13.7.2 Totani Premade Pouch Filling Machines Product Portfolios and Specifications
- 13.7.3 Totani Premade Pouch Filling Machines Sales, Revenue, Price and Gross Margin (2019-2024)
 - 13.7.4 Totani Main Business Overview
 - 13.7.5 Totani Latest Developments
- 13.8 WeighPack
 - 13.8.1 WeighPack Company Information
 - 13.8.2 WeighPack Premade Pouch Filling Machines Product Portfolios and



Specifications

- 13.8.3 WeighPack Premade Pouch Filling Machines Sales, Revenue, Price and Gross Margin (2019-2024)
 - 13.8.4 WeighPack Main Business Overview
 - 13.8.5 WeighPack Latest Developments
- 13.9 HonorPack
 - 13.9.1 HonorPack Company Information
- 13.9.2 HonorPack Premade Pouch Filling Machines Product Portfolios and Specifications
- 13.9.3 HonorPack Premade Pouch Filling Machines Sales, Revenue, Price and Gross Margin (2019-2024)
 - 13.9.4 HonorPack Main Business Overview
 - 13.9.5 HonorPack Latest Developments
- 13.10 ECHO Machinery
 - 13.10.1 ECHO Machinery Company Information
- 13.10.2 ECHO Machinery Premade Pouch Filling Machines Product Portfolios and Specifications
- 13.10.3 ECHO Machinery Premade Pouch Filling Machines Sales, Revenue, Price and Gross Margin (2019-2024)
 - 13.10.4 ECHO Machinery Main Business Overview
 - 13.10.5 ECHO Machinery Latest Developments
- 13.11 PLAN IT Packaging
 - 13.11.1 PLAN IT Packaging Company Information
- 13.11.2 PLAN IT Packaging Premade Pouch Filling Machines Product Portfolios and Specifications
- 13.11.3 PLAN IT Packaging Premade Pouch Filling Machines Sales, Revenue, Price and Gross Margin (2019-2024)
 - 13.11.4 PLAN IT Packaging Main Business Overview
 - 13.11.5 PLAN IT Packaging Latest Developments
- 13.12 Paxiom
 - 13.12.1 Paxiom Company Information
 - 13.12.2 Paxiom Premade Pouch Filling Machines Product Portfolios and Specifications
- 13.12.3 Paxiom Premade Pouch Filling Machines Sales, Revenue, Price and Gross Margin (2019-2024)
 - 13.12.4 Paxiom Main Business Overview
 - 13.12.5 Paxiom Latest Developments
- 13.13 CTI Machine
- 13.13.1 CTI Machine Company Information
- 13.13.2 CTI Machine Premade Pouch Filling Machines Product Portfolios and



Specifications

- 13.13.3 CTI Machine Premade Pouch Filling Machines Sales, Revenue, Price and Gross Margin (2019-2024)
 - 13.13.4 CTI Machine Main Business Overview
 - 13.13.5 CTI Machine Latest Developments
- 13.14 Tishma Technologies
 - 13.14.1 Tishma Technologies Company Information
- 13.14.2 Tishma Technologies Premade Pouch Filling Machines Product Portfolios and Specifications
- 13.14.3 Tishma Technologies Premade Pouch Filling Machines Sales, Revenue, Price and Gross Margin (2019-2024)
 - 13.14.4 Tishma Technologies Main Business Overview
 - 13.14.5 Tishma Technologies Latest Developments
- 13.15 Pacraft
 - 13.15.1 Pacraft Company Information
- 13.15.2 Pacraft Premade Pouch Filling Machines Product Portfolios and Specifications
- 13.15.3 Pacraft Premade Pouch Filling Machines Sales, Revenue, Price and Gross Margin (2019-2024)
 - 13.15.4 Pacraft Main Business Overview
 - 13.15.5 Pacraft Latest Developments

14 RESEARCH FINDINGS AND CONCLUSION



List Of Tables

LIST OF TABLES

- Table 1. Premade Pouch Filling Machines Annual Sales CAGR by Geographic Region (2019, 2023 & 2030) & (\$ millions)
- Table 2. Premade Pouch Filling Machines Annual Sales CAGR by Country/Region (2019, 2023 & 2030) & (\$ millions)
- Table 3. Major Players of Single-station Packaging Machine
- Table 4. Major Players of Multi-station Packaging Machine
- Table 5. Global Premade Pouch Filling Machines Sales by Type (2019-2024) & (Units)
- Table 6. Global Premade Pouch Filling Machines Sales Market Share by Type (2019-2024)
- Table 7. Global Premade Pouch Filling Machines Revenue by Type (2019-2024) & (\$ million)
- Table 8. Global Premade Pouch Filling Machines Revenue Market Share by Type (2019-2024)
- Table 9. Global Premade Pouch Filling Machines Sale Price by Type (2019-2024) & (US\$/Unit)
- Table 10. Global Premade Pouch Filling Machines Sale by Application (2019-2024) & (Units)
- Table 11. Global Premade Pouch Filling Machines Sale Market Share by Application (2019-2024)
- Table 12. Global Premade Pouch Filling Machines Revenue by Application (2019-2024) & (\$ million)
- Table 13. Global Premade Pouch Filling Machines Revenue Market Share by Application (2019-2024)
- Table 14. Global Premade Pouch Filling Machines Sale Price by Application (2019-2024) & (US\$/Unit)
- Table 15. Global Premade Pouch Filling Machines Sales by Company (2019-2024) & (Units)
- Table 16. Global Premade Pouch Filling Machines Sales Market Share by Company (2019-2024)
- Table 17. Global Premade Pouch Filling Machines Revenue by Company (2019-2024) & (\$ millions)
- Table 18. Global Premade Pouch Filling Machines Revenue Market Share by Company (2019-2024)
- Table 19. Global Premade Pouch Filling Machines Sale Price by Company (2019-2024) & (US\$/Unit)



- Table 20. Key Manufacturers Premade Pouch Filling Machines Producing Area Distribution and Sales Area
- Table 21. Players Premade Pouch Filling Machines Products Offered
- Table 22. Premade Pouch Filling Machines Concentration Ratio (CR3, CR5 and CR10) & (2019-2024)
- Table 23. New Products and Potential Entrants
- Table 24. Market M&A Activity & Strategy
- Table 25. Global Premade Pouch Filling Machines Sales by Geographic Region (2019-2024) & (Units)
- Table 26. Global Premade Pouch Filling Machines Sales Market Share Geographic Region (2019-2024)
- Table 27. Global Premade Pouch Filling Machines Revenue by Geographic Region (2019-2024) & (\$ millions)
- Table 28. Global Premade Pouch Filling Machines Revenue Market Share by Geographic Region (2019-2024)
- Table 29. Global Premade Pouch Filling Machines Sales by Country/Region (2019-2024) & (Units)
- Table 30. Global Premade Pouch Filling Machines Sales Market Share by Country/Region (2019-2024)
- Table 31. Global Premade Pouch Filling Machines Revenue by Country/Region (2019-2024) & (\$ millions)
- Table 32. Global Premade Pouch Filling Machines Revenue Market Share by Country/Region (2019-2024)
- Table 33. Americas Premade Pouch Filling Machines Sales by Country (2019-2024) & (Units)
- Table 34. Americas Premade Pouch Filling Machines Sales Market Share by Country (2019-2024)
- Table 35. Americas Premade Pouch Filling Machines Revenue by Country (2019-2024) & (\$ millions)
- Table 36. Americas Premade Pouch Filling Machines Sales by Type (2019-2024) & (Units)
- Table 37. Americas Premade Pouch Filling Machines Sales by Application (2019-2024) & (Units)
- Table 38. APAC Premade Pouch Filling Machines Sales by Region (2019-2024) & (Units)
- Table 39. APAC Premade Pouch Filling Machines Sales Market Share by Region (2019-2024)
- Table 40. APAC Premade Pouch Filling Machines Revenue by Region (2019-2024) & (\$ millions)



- Table 41. APAC Premade Pouch Filling Machines Sales by Type (2019-2024) & (Units)
- Table 42. APAC Premade Pouch Filling Machines Sales by Application (2019-2024) & (Units)
- Table 43. Europe Premade Pouch Filling Machines Sales by Country (2019-2024) & (Units)
- Table 44. Europe Premade Pouch Filling Machines Revenue by Country (2019-2024) & (\$ millions)
- Table 45. Europe Premade Pouch Filling Machines Sales by Type (2019-2024) & (Units)
- Table 46. Europe Premade Pouch Filling Machines Sales by Application (2019-2024) & (Units)
- Table 47. Middle East & Africa Premade Pouch Filling Machines Sales by Country (2019-2024) & (Units)
- Table 48. Middle East & Africa Premade Pouch Filling Machines Revenue Market Share by Country (2019-2024)
- Table 49. Middle East & Africa Premade Pouch Filling Machines Sales by Type (2019-2024) & (Units)
- Table 50. Middle East & Africa Premade Pouch Filling Machines Sales by Application (2019-2024) & (Units)
- Table 51. Key Market Drivers & Growth Opportunities of Premade Pouch Filling Machines
- Table 52. Key Market Challenges & Risks of Premade Pouch Filling Machines
- Table 53. Key Industry Trends of Premade Pouch Filling Machines
- Table 54. Premade Pouch Filling Machines Raw Material
- Table 55. Key Suppliers of Raw Materials
- Table 56. Premade Pouch Filling Machines Distributors List
- Table 57. Premade Pouch Filling Machines Customer List
- Table 58. Global Premade Pouch Filling Machines Sales Forecast by Region (2025-2030) & (Units)
- Table 59. Global Premade Pouch Filling Machines Revenue Forecast by Region (2025-2030) & (\$ millions)
- Table 60. Americas Premade Pouch Filling Machines Sales Forecast by Country (2025-2030) & (Units)
- Table 61. Americas Premade Pouch Filling Machines Annual Revenue Forecast by Country (2025-2030) & (\$ millions)
- Table 62. APAC Premade Pouch Filling Machines Sales Forecast by Region (2025-2030) & (Units)
- Table 63. APAC Premade Pouch Filling Machines Annual Revenue Forecast by Region (2025-2030) & (\$ millions)



Table 64. Europe Premade Pouch Filling Machines Sales Forecast by Country (2025-2030) & (Units)

Table 65. Europe Premade Pouch Filling Machines Revenue Forecast by Country (2025-2030) & (\$ millions)

Table 66. Middle East & Africa Premade Pouch Filling Machines Sales Forecast by Country (2025-2030) & (Units)

Table 67. Middle East & Africa Premade Pouch Filling Machines Revenue Forecast by Country (2025-2030) & (\$ millions)

Table 68. Global Premade Pouch Filling Machines Sales Forecast by Type (2025-2030) & (Units)

Table 69. Global Premade Pouch Filling Machines Revenue Forecast by Type (2025-2030) & (\$ millions)

Table 70. Global Premade Pouch Filling Machines Sales Forecast by Application (2025-2030) & (Units)

Table 71. Global Premade Pouch Filling Machines Revenue Forecast by Application (2025-2030) & (\$ millions)

Table 72. Syntegon Technology Basic Information, Premade Pouch Filling Machines Manufacturing Base, Sales Area and Its Competitors

Table 73. Syntegon Technology Premade Pouch Filling Machines Product Portfolios and Specifications

Table 74. Syntegon Technology Premade Pouch Filling Machines Sales (Units),

Revenue (\$ Million), Price (US\$/Unit) and Gross Margin (2019-2024)

Table 75. Syntegon Technology Main Business

Table 76. Syntegon Technology Latest Developments

Table 77. Viking Masek Basic Information, Premade Pouch Filling Machines Manufacturing Base, Sales Area and Its Competitors

Table 78. Viking Masek Premade Pouch Filling Machines Product Portfolios and Specifications

Table 79. Viking Masek Premade Pouch Filling Machines Sales (Units), Revenue (\$ Million), Price (US\$/Unit) and Gross Margin (2019-2024)

Table 80. Viking Masek Main Business

Table 81. Viking Masek Latest Developments

Table 82. Mespack Basic Information, Premade Pouch Filling Machines Manufacturing Base, Sales Area and Its Competitors

Table 83. Mespack Premade Pouch Filling Machines Product Portfolios and Specifications

Table 84. Mespack Premade Pouch Filling Machines Sales (Units), Revenue (\$ Million), Price (US\$/Unit) and Gross Margin (2019-2024)

Table 85. Mespack Main Business



Table 86. Mespack Latest Developments

Table 87. General Packer Basic Information, Premade Pouch Filling Machines

Manufacturing Base, Sales Area and Its Competitors

Table 88. General Packer Premade Pouch Filling Machines Product Portfolios and Specifications

Table 89. General Packer Premade Pouch Filling Machines Sales (Units), Revenue (\$ Million), Price (US\$/Unit) and Gross Margin (2019-2024)

Table 90. General Packer Main Business

Table 91. General Packer Latest Developments

Table 92. All-Fill Basic Information, Premade Pouch Filling Machines Manufacturing

Base, Sales Area and Its Competitors

Table 93. All-Fill Premade Pouch Filling Machines Product Portfolios and Specifications

Table 94. All-Fill Premade Pouch Filling Machines Sales (Units), Revenue (\$ Million),

Price (US\$/Unit) and Gross Margin (2019-2024)

Table 95. All-Fill Main Business

Table 96. All-Fill Latest Developments

Table 97. PAC Machinery Basic Information, Premade Pouch Filling Machines

Manufacturing Base, Sales Area and Its Competitors

Table 98. PAC Machinery Premade Pouch Filling Machines Product Portfolios and Specifications

Table 99. PAC Machinery Premade Pouch Filling Machines Sales (Units), Revenue (\$

Million), Price (US\$/Unit) and Gross Margin (2019-2024)

Table 100. PAC Machinery Main Business

Table 101. PAC Machinery Latest Developments

Table 102. Totani Basic Information, Premade Pouch Filling Machines Manufacturing

Base, Sales Area and Its Competitors

Table 103. Totani Premade Pouch Filling Machines Product Portfolios and

Specifications

Table 104. Totani Premade Pouch Filling Machines Sales (Units), Revenue (\$ Million),

Price (US\$/Unit) and Gross Margin (2019-2024)

Table 105. Totani Main Business

Table 106. Totani Latest Developments

Table 107. WeighPack Basic Information, Premade Pouch Filling Machines

Manufacturing Base, Sales Area and Its Competitors

Table 108. WeighPack Premade Pouch Filling Machines Product Portfolios and Specifications

Table 109. WeighPack Premade Pouch Filling Machines Sales (Units), Revenue (\$

Million), Price (US\$/Unit) and Gross Margin (2019-2024)

Table 110. WeighPack Main Business



Table 111. WeighPack Latest Developments

Table 112. HonorPack Basic Information, Premade Pouch Filling Machines

Manufacturing Base, Sales Area and Its Competitors

Table 113. HonorPack Premade Pouch Filling Machines Product Portfolios and Specifications

Table 114. HonorPack Premade Pouch Filling Machines Sales (Units), Revenue (\$

Million), Price (US\$/Unit) and Gross Margin (2019-2024)

Table 115. HonorPack Main Business

Table 116. HonorPack Latest Developments

Table 117. ECHO Machinery Basic Information, Premade Pouch Filling Machines

Manufacturing Base, Sales Area and Its Competitors

Table 118. ECHO Machinery Premade Pouch Filling Machines Product Portfolios and Specifications

Table 119. ECHO Machinery Premade Pouch Filling Machines Sales (Units), Revenue

(\$ Million), Price (US\$/Unit) and Gross Margin (2019-2024)

Table 120. ECHO Machinery Main Business

Table 121. ECHO Machinery Latest Developments

Table 122. PLAN IT Packaging Basic Information, Premade Pouch Filling Machines

Manufacturing Base, Sales Area and Its Competitors

Table 123. PLAN IT Packaging Premade Pouch Filling Machines Product Portfolios and Specifications

Table 124. PLAN IT Packaging Premade Pouch Filling Machines Sales (Units),

Revenue (\$ Million), Price (US\$/Unit) and Gross Margin (2019-2024)

Table 125. PLAN IT Packaging Main Business

Table 126. PLAN IT Packaging Latest Developments

Table 127. Paxiom Basic Information, Premade Pouch Filling Machines Manufacturing

Base, Sales Area and Its Competitors

Table 128. Paxiom Premade Pouch Filling Machines Product Portfolios and

Specifications

Table 129. Paxiom Premade Pouch Filling Machines Sales (Units), Revenue (\$ Million),

Price (US\$/Unit) and Gross Margin (2019-2024)

Table 130. Paxiom Main Business

Table 131. Paxiom Latest Developments

Table 132. CTI Machine Basic Information, Premade Pouch Filling Machines

Manufacturing Base, Sales Area and Its Competitors

Table 133. CTI Machine Premade Pouch Filling Machines Product Portfolios and

Specifications

Table 134. CTI Machine Premade Pouch Filling Machines Sales (Units), Revenue (\$

Million), Price (US\$/Unit) and Gross Margin (2019-2024)



Table 135. CTI Machine Main Business

Table 136. CTI Machine Latest Developments

Table 137. Tishma Technologies Basic Information, Premade Pouch Filling Machines Manufacturing Base, Sales Area and Its Competitors

Table 138. Tishma Technologies Premade Pouch Filling Machines Product Portfolios and Specifications

Table 139. Tishma Technologies Premade Pouch Filling Machines Sales (Units),

Revenue (\$ Million), Price (US\$/Unit) and Gross Margin (2019-2024)

Table 140. Tishma Technologies Main Business

Table 141. Tishma Technologies Latest Developments

Table 142. Pacraft Basic Information, Premade Pouch Filling Machines Manufacturing

Base, Sales Area and Its Competitors

Table 143. Pacraft Premade Pouch Filling Machines Product Portfolios and Specifications

Table 144. Pacraft Premade Pouch Filling Machines Sales (Units), Revenue (\$ Million),

Price (US\$/Unit) and Gross Margin (2019-2024)

Table 145. Pacraft Main Business

Table 146. Pacraft Latest Developments



List Of Figures

LIST OF FIGURES

- Figure 1. Picture of Premade Pouch Filling Machines
- Figure 2. Premade Pouch Filling Machines Report Years Considered
- Figure 3. Research Objectives
- Figure 4. Research Methodology
- Figure 5. Research Process and Data Source
- Figure 6. Global Premade Pouch Filling Machines Sales Growth Rate 2019-2030 (Units)
- Figure 7. Global Premade Pouch Filling Machines Revenue Growth Rate 2019-2030 (\$ millions)
- Figure 8. Premade Pouch Filling Machines Sales by Geographic Region (2019, 2023 & 2030) & (\$ millions)
- Figure 9. Premade Pouch Filling Machines Sales Market Share by Country/Region (2023)
- Figure 10. Premade Pouch Filling Machines Sales Market Share by Country/Region (2019, 2023 & 2030)
- Figure 11. Product Picture of Single-station Packaging Machine
- Figure 12. Product Picture of Multi-station Packaging Machine
- Figure 13. Global Premade Pouch Filling Machines Sales Market Share by Type in 2023
- Figure 14. Global Premade Pouch Filling Machines Revenue Market Share by Type (2019-2024)
- Figure 15. Premade Pouch Filling Machines Consumed in Food & Beverage
- Figure 16. Global Premade Pouch Filling Machines Market: Food & Beverage (2019-2024) & (Units)
- Figure 17. Premade Pouch Filling Machines Consumed in Daily Chemical
- Figure 18. Global Premade Pouch Filling Machines Market: Daily Chemical (2019-2024) & (Units)
- Figure 19. Premade Pouch Filling Machines Consumed in Pharmaceutical Product
- Figure 20. Global Premade Pouch Filling Machines Market: Pharmaceutical Product (2019-2024) & (Units)
- Figure 21. Premade Pouch Filling Machines Consumed in Others
- Figure 22. Global Premade Pouch Filling Machines Market: Others (2019-2024) & (Units)
- Figure 23. Global Premade Pouch Filling Machines Sale Market Share by Application (2023)
- Figure 24. Global Premade Pouch Filling Machines Revenue Market Share by



Application in 2023

Figure 25. Premade Pouch Filling Machines Sales by Company in 2023 (Units)

Figure 26. Global Premade Pouch Filling Machines Sales Market Share by Company in 2023

Figure 27. Premade Pouch Filling Machines Revenue by Company in 2023 (\$ millions)

Figure 28. Global Premade Pouch Filling Machines Revenue Market Share by Company in 2023

Figure 29. Global Premade Pouch Filling Machines Sales Market Share by Geographic Region (2019-2024)

Figure 30. Global Premade Pouch Filling Machines Revenue Market Share by Geographic Region in 2023

Figure 31. Americas Premade Pouch Filling Machines Sales 2019-2024 (Units)

Figure 32. Americas Premade Pouch Filling Machines Revenue 2019-2024 (\$ millions)

Figure 33. APAC Premade Pouch Filling Machines Sales 2019-2024 (Units)

Figure 34. APAC Premade Pouch Filling Machines Revenue 2019-2024 (\$ millions)

Figure 35. Europe Premade Pouch Filling Machines Sales 2019-2024 (Units)

Figure 36. Europe Premade Pouch Filling Machines Revenue 2019-2024 (\$ millions)

Figure 37. Middle East & Africa Premade Pouch Filling Machines Sales 2019-2024 (Units)

Figure 38. Middle East & Africa Premade Pouch Filling Machines Revenue 2019-2024 (\$ millions)

Figure 39. Americas Premade Pouch Filling Machines Sales Market Share by Country in 2023

Figure 40. Americas Premade Pouch Filling Machines Revenue Market Share by Country (2019-2024)

Figure 41. Americas Premade Pouch Filling Machines Sales Market Share by Type (2019-2024)

Figure 42. Americas Premade Pouch Filling Machines Sales Market Share by Application (2019-2024)

Figure 43. United States Premade Pouch Filling Machines Revenue Growth 2019-2024 (\$ millions)

Figure 44. Canada Premade Pouch Filling Machines Revenue Growth 2019-2024 (\$ millions)

Figure 45. Mexico Premade Pouch Filling Machines Revenue Growth 2019-2024 (\$ millions)

Figure 46. Brazil Premade Pouch Filling Machines Revenue Growth 2019-2024 (\$ millions)

Figure 47. APAC Premade Pouch Filling Machines Sales Market Share by Region in 2023



- Figure 48. APAC Premade Pouch Filling Machines Revenue Market Share by Region (2019-2024)
- Figure 49. APAC Premade Pouch Filling Machines Sales Market Share by Type (2019-2024)
- Figure 50. APAC Premade Pouch Filling Machines Sales Market Share by Application (2019-2024)
- Figure 51. China Premade Pouch Filling Machines Revenue Growth 2019-2024 (\$ millions)
- Figure 52. Japan Premade Pouch Filling Machines Revenue Growth 2019-2024 (\$ millions)
- Figure 53. South Korea Premade Pouch Filling Machines Revenue Growth 2019-2024 (\$ millions)
- Figure 54. Southeast Asia Premade Pouch Filling Machines Revenue Growth 2019-2024 (\$ millions)
- Figure 55. India Premade Pouch Filling Machines Revenue Growth 2019-2024 (\$ millions)
- Figure 56. Australia Premade Pouch Filling Machines Revenue Growth 2019-2024 (\$ millions)
- Figure 57. China Taiwan Premade Pouch Filling Machines Revenue Growth 2019-2024 (\$ millions)
- Figure 58. Europe Premade Pouch Filling Machines Sales Market Share by Country in 2023
- Figure 59. Europe Premade Pouch Filling Machines Revenue Market Share by Country (2019-2024)
- Figure 60. Europe Premade Pouch Filling Machines Sales Market Share by Type (2019-2024)
- Figure 61. Europe Premade Pouch Filling Machines Sales Market Share by Application (2019-2024)
- Figure 62. Germany Premade Pouch Filling Machines Revenue Growth 2019-2024 (\$ millions)
- Figure 63. France Premade Pouch Filling Machines Revenue Growth 2019-2024 (\$ millions)
- Figure 64. UK Premade Pouch Filling Machines Revenue Growth 2019-2024 (\$ millions)
- Figure 65. Italy Premade Pouch Filling Machines Revenue Growth 2019-2024 (\$ millions)
- Figure 66. Russia Premade Pouch Filling Machines Revenue Growth 2019-2024 (\$ millions)
- Figure 67. Middle East & Africa Premade Pouch Filling Machines Sales Market Share



by Country (2019-2024)

Figure 68. Middle East & Africa Premade Pouch Filling Machines Sales Market Share by Type (2019-2024)

Figure 69. Middle East & Africa Premade Pouch Filling Machines Sales Market Share by Application (2019-2024)

Figure 70. Egypt Premade Pouch Filling Machines Revenue Growth 2019-2024 (\$ millions)

Figure 71. South Africa Premade Pouch Filling Machines Revenue Growth 2019-2024 (\$ millions)

Figure 72. Israel Premade Pouch Filling Machines Revenue Growth 2019-2024 (\$ millions)

Figure 73. Turkey Premade Pouch Filling Machines Revenue Growth 2019-2024 (\$ millions)

Figure 74. GCC Countries Premade Pouch Filling Machines Revenue Growth 2019-2024 (\$ millions)

Figure 75. Manufacturing Cost Structure Analysis of Premade Pouch Filling Machines in 2023

Figure 76. Manufacturing Process Analysis of Premade Pouch Filling Machines

Figure 77. Industry Chain Structure of Premade Pouch Filling Machines

Figure 78. Channels of Distribution

Figure 79. Global Premade Pouch Filling Machines Sales Market Forecast by Region (2025-2030)

Figure 80. Global Premade Pouch Filling Machines Revenue Market Share Forecast by Region (2025-2030)

Figure 81. Global Premade Pouch Filling Machines Sales Market Share Forecast by Type (2025-2030)

Figure 82. Global Premade Pouch Filling Machines Revenue Market Share Forecast by Type (2025-2030)

Figure 83. Global Premade Pouch Filling Machines Sales Market Share Forecast by Application (2025-2030)

Figure 84. Global Premade Pouch Filling Machines Revenue Market Share Forecast by Application (2025-2030)



I would like to order

Product name: Global Premade Pouch Filling Machines Market Growth 2024-2030

Product link: https://marketpublishers.com/r/G1B714BDBED4EN.html

Price: US\$ 3,660.00 (Single User License / Electronic Delivery)

If you want to order Corporate License or Hard Copy, please, contact our Customer

Service:

info@marketpublishers.com

Payment

First name:

To pay by Credit Card (Visa, MasterCard, American Express, PayPal), please, click button on product page https://marketpublishers.com/r/G1B714BDBED4EN.html

To pay by Wire Transfer, please, fill in your contact details in the form below:

Last name:	
Email:	
Company:	
Address:	
City:	
Zip code:	
Country:	
Tel:	
Fax:	
Your message:	
	**All fields are required
	Custumer signature

Please, note that by ordering from marketpublishers.com you are agreeing to our Terms & Conditions at https://marketpublishers.com/docs/terms.html

To place an order via fax simply print this form, fill in the information below and fax the completed form to +44 20 7900 3970