

# Global Premade Pouch Filling Machine Market Growth 2024-2030

https://marketpublishers.com/r/GA339500F5EAEN.html

Date: June 2024

Pages: 140

Price: US\$ 3,660.00 (Single User License)

ID: GA339500F5EAEN

# **Abstracts**

The report requires updating with new data and is sent in 48 hours after order is placed.

According to our LPI (LP Information) latest study, the global Premade Pouch Filling Machine market size was valued at US\$ 1760.9 million in 2023. With growing demand in downstream market, the Premade Pouch Filling Machine is forecast to a readjusted size of US\$ 2742.7 million by 2030 with a CAGR of 6.5% during review period.

The research report highlights the growth potential of the global Premade Pouch Filling Machine market. Premade Pouch Filling Machine are expected to show stable growth in the future market. However, product differentiation, reducing costs, and supply chain optimization remain crucial for the widespread adoption of Premade Pouch Filling Machine. Market players need to invest in research and development, forge strategic partnerships, and align their offerings with evolving consumer preferences to capitalize on the immense opportunities presented by the Premade Pouch Filling Machine market.

A premade pouch filling machine is an industrial device used to fill prefabricated pouches with specific amounts of dry or liquid ingredients such as powders, granules, pastes, creams, lotions, oils, liquids, suspensions, or other free-flowing substances commonly found in the food & beverage, pharmaceutical, nutraceutical, cosmetic, household goods, pet supplies, agricultural/veterinary chemicals, or specialty chemical markets.

The global premade pouch filling machine industry has experienced steady growth in recent years owing to advancements in automation technologies enabling quicker production rates and more efficient use of resources compared to manual labor. This market's success depends on several factors including:



- 1. Growing adoption of vertical form, fill, and seal (VFFS) machines equipped with servo motors reducing energy consumption while providing higher output speeds up to 100 ppm (prepacked pouches per minute). Vacuum conveyors and gear pumps also ensure gentle handling of fragile products during transfers between stations minimizing waste and rejects, satisfying client expectations for quality assurance programs.
- 2. Prevalence of rotary piston pumps or progressive cavity pumps that maintain consistent flow rates adjusting to varying viscosities within diverse fluids like sauces, condiments, spreads, jellies, dressings, marinades, syrups, purees, emulsions, hummus, yogurt dip, fermented soymilk drinks, BBQ sauce, hot mustard, ketchup, mayonnaise, ranch, salad dressing, tartar sauce, teriyaki, vegan mayo, Worcestershire, horseradish, etc., meeting the demands of discerning consumers seeking unique flavors or textures affecting overall purchase decisions.
- 3. Acceleration of high-speed pouch insertion solutions optimally placing flat pouches into trays at speeds surpassing 60 units per minute with minimal operator intervention required beyond basic changeover tasks accomplished within minutes rather than hours or days associated with traditional methods leading to increased overall equipment effectiveness (OEE) metrics contributing to total factor productivity improvements.

# Key Features:

The report on Premade Pouch Filling Machine market reflects various aspects and provide valuable insights into the industry.

Market Size and Growth: The research report provide an overview of the current size and growth of the Premade Pouch Filling Machine market. It may include historical data, market segmentation by Type (e.g., Straight Filling Machine, Spiral Filling Machine), and regional breakdowns.

Market Drivers and Challenges: The report can identify and analyse the factors driving the growth of the Premade Pouch Filling Machine market, such as government regulations, environmental concerns, technological advancements, and changing consumer preferences. It can also highlight the challenges faced by the industry, including infrastructure limitations, range anxiety, and high upfront costs.

Competitive Landscape: The research report provides analysis of the competitive landscape within the Premade Pouch Filling Machine market. It includes profiles of key



players, their market share, strategies, and product offerings. The report can also highlight emerging players and their potential impact on the market.

Technological Developments: The research report can delve into the latest technological developments in the Premade Pouch Filling Machine industry. This include advancements in Premade Pouch Filling Machine technology, Premade Pouch Filling Machine new entrants, Premade Pouch Filling Machine new investment, and other innovations that are shaping the future of Premade Pouch Filling Machine.

Downstream Procumbent Preference: The report can shed light on customer procumbent behaviour and adoption trends in the Premade Pouch Filling Machine market. It includes factors influencing customer 'purchasing decisions, preferences for Premade Pouch Filling Machine product.

Government Policies and Incentives: The research report analyse the impact of government policies and incentives on the Premade Pouch Filling Machine market. This may include an assessment of regulatory frameworks, subsidies, tax incentives, and other measures aimed at promoting Premade Pouch Filling Machine market. The report also evaluates the effectiveness of these policies in driving market growth.

Environmental Impact and Sustainability: The research report assess the environmental impact and sustainability aspects of the Premade Pouch Filling Machine market.

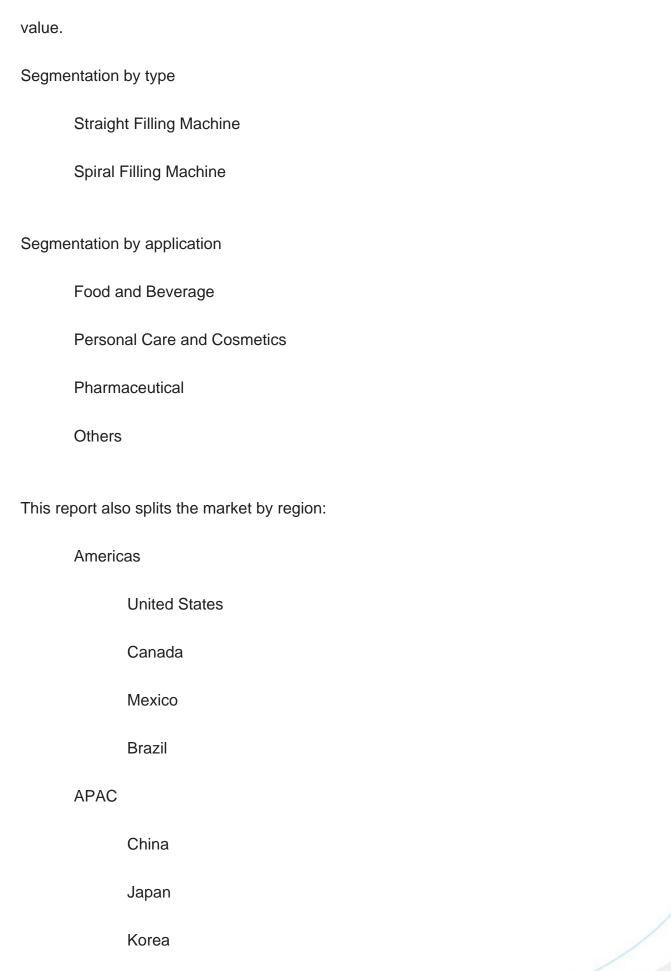
Market Forecasts and Future Outlook: Based on the analysis conducted, the research report provide market forecasts and outlook for the Premade Pouch Filling Machine industry. This includes projections of market size, growth rates, regional trends, and predictions on technological advancements and policy developments.

Recommendations and Opportunities: The report conclude with recommendations for industry stakeholders, policymakers, and investors. It highlights potential opportunities for market players to capitalize on emerging trends, overcome challenges, and contribute to the growth and development of the Premade Pouch Filling Machine market.

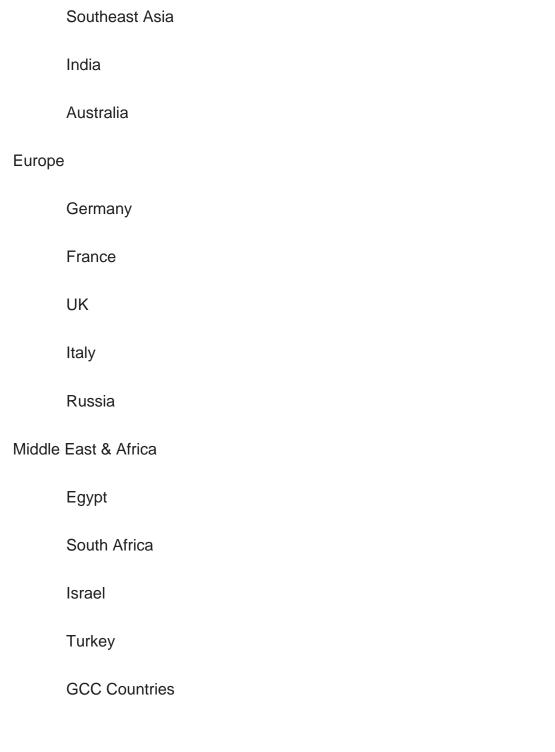
### Market Segmentation:

Premade Pouch Filling Machine market is split by Type and by Application. For the period 2019-2030, the growth among segments provides accurate calculations and forecasts for consumption value by Type, and by Application in terms of volume and







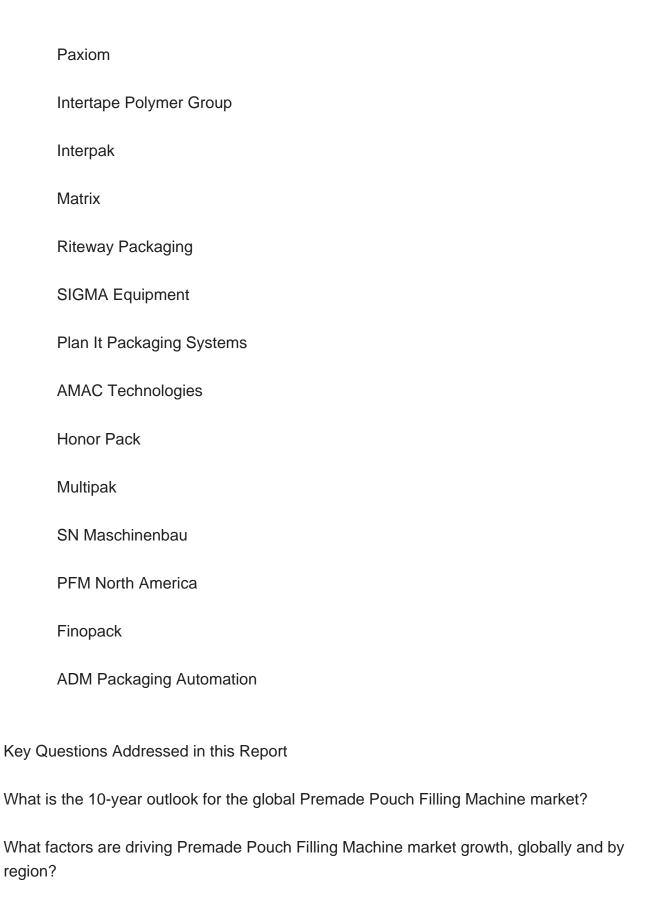


The below companies that are profiled have been selected based on inputs gathered from primary experts and analyzing the company's coverage, product portfolio, its market penetration.

Viking Masek

WeighPack Systems





Which technologies are poised for the fastest growth by market and region?



How do Premade Pouch Filling Machine market opportunities vary by end market size?

How does Premade Pouch Filling Machine break out type, application?



# **Contents**

#### 1 SCOPE OF THE REPORT

- 1.1 Market Introduction
- 1.2 Years Considered
- 1.3 Research Objectives
- 1.4 Market Research Methodology
- 1.5 Research Process and Data Source
- 1.6 Economic Indicators
- 1.7 Currency Considered
- 1.8 Market Estimation Caveats

#### **2 EXECUTIVE SUMMARY**

- 2.1 World Market Overview
  - 2.1.1 Global Premade Pouch Filling Machine Annual Sales 2019-2030
- 2.1.2 World Current & Future Analysis for Premade Pouch Filling Machine by Geographic Region, 2019, 2023 & 2030
- 2.1.3 World Current & Future Analysis for Premade Pouch Filling Machine by Country/Region, 2019, 2023 & 2030
- 2.2 Premade Pouch Filling Machine Segment by Type
  - 2.2.1 Straight Filling Machine
  - 2.2.2 Spiral Filling Machine
- 2.3 Premade Pouch Filling Machine Sales by Type
  - 2.3.1 Global Premade Pouch Filling Machine Sales Market Share by Type (2019-2024)
- 2.3.2 Global Premade Pouch Filling Machine Revenue and Market Share by Type (2019-2024)
  - 2.3.3 Global Premade Pouch Filling Machine Sale Price by Type (2019-2024)
- 2.4 Premade Pouch Filling Machine Segment by Application
  - 2.4.1 Food and Beverage
  - 2.4.2 Personal Care and Cosmetics
  - 2.4.3 Pharmaceutical
  - 2.4.4 Others
- 2.5 Premade Pouch Filling Machine Sales by Application
- 2.5.1 Global Premade Pouch Filling Machine Sale Market Share by Application (2019-2024)
- 2.5.2 Global Premade Pouch Filling Machine Revenue and Market Share by Application (2019-2024)



2.5.3 Global Premade Pouch Filling Machine Sale Price by Application (2019-2024)

#### 3 GLOBAL PREMADE POUCH FILLING MACHINE BY COMPANY

- 3.1 Global Premade Pouch Filling Machine Breakdown Data by Company
  - 3.1.1 Global Premade Pouch Filling Machine Annual Sales by Company (2019-2024)
- 3.1.2 Global Premade Pouch Filling Machine Sales Market Share by Company (2019-2024)
- 3.2 Global Premade Pouch Filling Machine Annual Revenue by Company (2019-2024)
  - 3.2.1 Global Premade Pouch Filling Machine Revenue by Company (2019-2024)
- 3.2.2 Global Premade Pouch Filling Machine Revenue Market Share by Company (2019-2024)
- 3.3 Global Premade Pouch Filling Machine Sale Price by Company
- 3.4 Key Manufacturers Premade Pouch Filling Machine Producing Area Distribution, Sales Area, Product Type
  - 3.4.1 Key Manufacturers Premade Pouch Filling Machine Product Location Distribution
  - 3.4.2 Players Premade Pouch Filling Machine Products Offered
- 3.5 Market Concentration Rate Analysis
  - 3.5.1 Competition Landscape Analysis
  - 3.5.2 Concentration Ratio (CR3, CR5 and CR10) & (2019-2024)
- 3.6 New Products and Potential Entrants
- 3.7 Mergers & Acquisitions, Expansion

# 4 WORLD HISTORIC REVIEW FOR PREMADE POUCH FILLING MACHINE BY GEOGRAPHIC REGION

- 4.1 World Historic Premade Pouch Filling Machine Market Size by Geographic Region (2019-2024)
- 4.1.1 Global Premade Pouch Filling Machine Annual Sales by Geographic Region (2019-2024)
- 4.1.2 Global Premade Pouch Filling Machine Annual Revenue by Geographic Region (2019-2024)
- 4.2 World Historic Premade Pouch Filling Machine Market Size by Country/Region (2019-2024)
- 4.2.1 Global Premade Pouch Filling Machine Annual Sales by Country/Region (2019-2024)
- 4.2.2 Global Premade Pouch Filling Machine Annual Revenue by Country/Region (2019-2024)
- 4.3 Americas Premade Pouch Filling Machine Sales Growth



- 4.4 APAC Premade Pouch Filling Machine Sales Growth
- 4.5 Europe Premade Pouch Filling Machine Sales Growth
- 4.6 Middle East & Africa Premade Pouch Filling Machine Sales Growth

### **5 AMERICAS**

- 5.1 Americas Premade Pouch Filling Machine Sales by Country
  - 5.1.1 Americas Premade Pouch Filling Machine Sales by Country (2019-2024)
  - 5.1.2 Americas Premade Pouch Filling Machine Revenue by Country (2019-2024)
- 5.2 Americas Premade Pouch Filling Machine Sales by Type
- 5.3 Americas Premade Pouch Filling Machine Sales by Application
- 5.4 United States
- 5.5 Canada
- 5.6 Mexico
- 5.7 Brazil

#### 6 APAC

- 6.1 APAC Premade Pouch Filling Machine Sales by Region
  - 6.1.1 APAC Premade Pouch Filling Machine Sales by Region (2019-2024)
  - 6.1.2 APAC Premade Pouch Filling Machine Revenue by Region (2019-2024)
- 6.2 APAC Premade Pouch Filling Machine Sales by Type
- 6.3 APAC Premade Pouch Filling Machine Sales by Application
- 6.4 China
- 6.5 Japan
- 6.6 South Korea
- 6.7 Southeast Asia
- 6.8 India
- 6.9 Australia
- 6.10 China Taiwan

#### **7 EUROPE**

- 7.1 Europe Premade Pouch Filling Machine by Country
- 7.1.1 Europe Premade Pouch Filling Machine Sales by Country (2019-2024)
- 7.1.2 Europe Premade Pouch Filling Machine Revenue by Country (2019-2024)
- 7.2 Europe Premade Pouch Filling Machine Sales by Type
- 7.3 Europe Premade Pouch Filling Machine Sales by Application
- 7.4 Germany



- 7.5 France
- 7.6 UK
- 7.7 Italy
- 7.8 Russia

### **8 MIDDLE EAST & AFRICA**

- 8.1 Middle East & Africa Premade Pouch Filling Machine by Country
- 8.1.1 Middle East & Africa Premade Pouch Filling Machine Sales by Country (2019-2024)
- 8.1.2 Middle East & Africa Premade Pouch Filling Machine Revenue by Country (2019-2024)
- 8.2 Middle East & Africa Premade Pouch Filling Machine Sales by Type
- 8.3 Middle East & Africa Premade Pouch Filling Machine Sales by Application
- 8.4 Egypt
- 8.5 South Africa
- 8.6 Israel
- 8.7 Turkey
- 8.8 GCC Countries

# 9 MARKET DRIVERS, CHALLENGES AND TRENDS

- 9.1 Market Drivers & Growth Opportunities
- 9.2 Market Challenges & Risks
- 9.3 Industry Trends

# 10 MANUFACTURING COST STRUCTURE ANALYSIS

- 10.1 Raw Material and Suppliers
- 10.2 Manufacturing Cost Structure Analysis of Premade Pouch Filling Machine
- 10.3 Manufacturing Process Analysis of Premade Pouch Filling Machine
- 10.4 Industry Chain Structure of Premade Pouch Filling Machine

# 11 MARKETING, DISTRIBUTORS AND CUSTOMER

- 11.1 Sales Channel
  - 11.1.1 Direct Channels
  - 11.1.2 Indirect Channels
- 11.2 Premade Pouch Filling Machine Distributors



# 11.3 Premade Pouch Filling Machine Customer

# 12 WORLD FORECAST REVIEW FOR PREMADE POUCH FILLING MACHINE BY GEOGRAPHIC REGION

- 12.1 Global Premade Pouch Filling Machine Market Size Forecast by Region
- 12.1.1 Global Premade Pouch Filling Machine Forecast by Region (2025-2030)
- 12.1.2 Global Premade Pouch Filling Machine Annual Revenue Forecast by Region (2025-2030)
- 12.2 Americas Forecast by Country
- 12.3 APAC Forecast by Region
- 12.4 Europe Forecast by Country
- 12.5 Middle East & Africa Forecast by Country
- 12.6 Global Premade Pouch Filling Machine Forecast by Type
- 12.7 Global Premade Pouch Filling Machine Forecast by Application

#### 13 KEY PLAYERS ANALYSIS

- 13.1 Viking Masek
  - 13.1.1 Viking Masek Company Information
- 13.1.2 Viking Masek Premade Pouch Filling Machine Product Portfolios and Specifications
- 13.1.3 Viking Masek Premade Pouch Filling Machine Sales, Revenue, Price and Gross Margin (2019-2024)
  - 13.1.4 Viking Masek Main Business Overview
  - 13.1.5 Viking Masek Latest Developments
- 13.2 WeighPack Systems
  - 13.2.1 WeighPack Systems Company Information
- 13.2.2 WeighPack Systems Premade Pouch Filling Machine Product Portfolios and Specifications
- 13.2.3 WeighPack Systems Premade Pouch Filling Machine Sales, Revenue, Price and Gross Margin (2019-2024)
  - 13.2.4 WeighPack Systems Main Business Overview
  - 13.2.5 WeighPack Systems Latest Developments
- 13.3 Paxiom
  - 13.3.1 Paxiom Company Information
  - 13.3.2 Paxiom Premade Pouch Filling Machine Product Portfolios and Specifications
- 13.3.3 Paxiom Premade Pouch Filling Machine Sales, Revenue, Price and Gross Margin (2019-2024)



- 13.3.4 Paxiom Main Business Overview
- 13.3.5 Paxiom Latest Developments
- 13.4 Intertape Polymer Group
  - 13.4.1 Intertape Polymer Group Company Information
- 13.4.2 Intertape Polymer Group Premade Pouch Filling Machine Product Portfolios and Specifications
- 13.4.3 Intertape Polymer Group Premade Pouch Filling Machine Sales, Revenue, Price and Gross Margin (2019-2024)
  - 13.4.4 Intertape Polymer Group Main Business Overview
  - 13.4.5 Intertape Polymer Group Latest Developments
- 13.5 Interpak
  - 13.5.1 Interpak Company Information
  - 13.5.2 Interpak Premade Pouch Filling Machine Product Portfolios and Specifications
- 13.5.3 Interpak Premade Pouch Filling Machine Sales, Revenue, Price and Gross Margin (2019-2024)
  - 13.5.4 Interpak Main Business Overview
  - 13.5.5 Interpak Latest Developments
- 13.6 Matrix
  - 13.6.1 Matrix Company Information
  - 13.6.2 Matrix Premade Pouch Filling Machine Product Portfolios and Specifications
- 13.6.3 Matrix Premade Pouch Filling Machine Sales, Revenue, Price and Gross Margin (2019-2024)
  - 13.6.4 Matrix Main Business Overview
  - 13.6.5 Matrix Latest Developments
- 13.7 Riteway Packaging
  - 13.7.1 Riteway Packaging Company Information
- 13.7.2 Riteway Packaging Premade Pouch Filling Machine Product Portfolios and Specifications
- 13.7.3 Riteway Packaging Premade Pouch Filling Machine Sales, Revenue, Price and Gross Margin (2019-2024)
  - 13.7.4 Riteway Packaging Main Business Overview
  - 13.7.5 Riteway Packaging Latest Developments
- 13.8 SIGMA Equipment
- 13.8.1 SIGMA Equipment Company Information
- 13.8.2 SIGMA Equipment Premade Pouch Filling Machine Product Portfolios and Specifications
- 13.8.3 SIGMA Equipment Premade Pouch Filling Machine Sales, Revenue, Price and Gross Margin (2019-2024)
  - 13.8.4 SIGMA Equipment Main Business Overview



- 13.8.5 SIGMA Equipment Latest Developments
- 13.9 Plan It Packaging Systems
  - 13.9.1 Plan It Packaging Systems Company Information
- 13.9.2 Plan It Packaging Systems Premade Pouch Filling Machine Product Portfolios and Specifications
- 13.9.3 Plan It Packaging Systems Premade Pouch Filling Machine Sales, Revenue, Price and Gross Margin (2019-2024)
  - 13.9.4 Plan It Packaging Systems Main Business Overview
  - 13.9.5 Plan It Packaging Systems Latest Developments
- 13.10 AMAC Technologies
  - 13.10.1 AMAC Technologies Company Information
- 13.10.2 AMAC Technologies Premade Pouch Filling Machine Product Portfolios and Specifications
- 13.10.3 AMAC Technologies Premade Pouch Filling Machine Sales, Revenue, Price and Gross Margin (2019-2024)
  - 13.10.4 AMAC Technologies Main Business Overview
  - 13.10.5 AMAC Technologies Latest Developments
- 13.11 Honor Pack
  - 13.11.1 Honor Pack Company Information
- 13.11.2 Honor Pack Premade Pouch Filling Machine Product Portfolios and Specifications
- 13.11.3 Honor Pack Premade Pouch Filling Machine Sales, Revenue, Price and Gross Margin (2019-2024)
  - 13.11.4 Honor Pack Main Business Overview
  - 13.11.5 Honor Pack Latest Developments
- 13.12 Multipak
- 13.12.1 Multipak Company Information
- 13.12.2 Multipak Premade Pouch Filling Machine Product Portfolios and Specifications
- 13.12.3 Multipak Premade Pouch Filling Machine Sales, Revenue, Price and Gross Margin (2019-2024)
  - 13.12.4 Multipak Main Business Overview
  - 13.12.5 Multipak Latest Developments
- 13.13 SN Maschinenbau
  - 13.13.1 SN Maschinenbau Company Information
- 13.13.2 SN Maschinenbau Premade Pouch Filling Machine Product Portfolios and Specifications
- 13.13.3 SN Maschinenbau Premade Pouch Filling Machine Sales, Revenue, Price and Gross Margin (2019-2024)
  - 13.13.4 SN Maschinenbau Main Business Overview



- 13.13.5 SN Maschinenbau Latest Developments
- 13.14 PFM North America
  - 13.14.1 PFM North America Company Information
- 13.14.2 PFM North America Premade Pouch Filling Machine Product Portfolios and Specifications
- 13.14.3 PFM North America Premade Pouch Filling Machine Sales, Revenue, Price and Gross Margin (2019-2024)
  - 13.14.4 PFM North America Main Business Overview
  - 13.14.5 PFM North America Latest Developments
- 13.15 Finopack
  - 13.15.1 Finopack Company Information
- 13.15.2 Finopack Premade Pouch Filling Machine Product Portfolios and Specifications
- 13.15.3 Finopack Premade Pouch Filling Machine Sales, Revenue, Price and Gross Margin (2019-2024)
  - 13.15.4 Finopack Main Business Overview
  - 13.15.5 Finopack Latest Developments
- 13.16 ADM Packaging Automation
  - 13.16.1 ADM Packaging Automation Company Information
- 13.16.2 ADM Packaging Automation Premade Pouch Filling Machine Product Portfolios and Specifications
- 13.16.3 ADM Packaging Automation Premade Pouch Filling Machine Sales, Revenue, Price and Gross Margin (2019-2024)
  - 13.16.4 ADM Packaging Automation Main Business Overview
  - 13.16.5 ADM Packaging Automation Latest Developments

### 14 RESEARCH FINDINGS AND CONCLUSION



# **List Of Tables**

### LIST OF TABLES

- Table 1. Premade Pouch Filling Machine Annual Sales CAGR by Geographic Region (2019, 2023 & 2030) & (\$ millions)
- Table 2. Premade Pouch Filling Machine Annual Sales CAGR by Country/Region (2019, 2023 & 2030) & (\$ millions)
- Table 3. Major Players of Straight Filling Machine
- Table 4. Major Players of Spiral Filling Machine
- Table 5. Global Premade Pouch Filling Machine Sales by Type (2019-2024) & (K Units)
- Table 6. Global Premade Pouch Filling Machine Sales Market Share by Type (2019-2024)
- Table 7. Global Premade Pouch Filling Machine Revenue by Type (2019-2024) & (\$million)
- Table 8. Global Premade Pouch Filling Machine Revenue Market Share by Type (2019-2024)
- Table 9. Global Premade Pouch Filling Machine Sale Price by Type (2019-2024) & (USD/Unit)
- Table 10. Global Premade Pouch Filling Machine Sales by Application (2019-2024) & (K Units)
- Table 11. Global Premade Pouch Filling Machine Sales Market Share by Application (2019-2024)
- Table 12. Global Premade Pouch Filling Machine Revenue by Application (2019-2024)
- Table 13. Global Premade Pouch Filling Machine Revenue Market Share by Application (2019-2024)
- Table 14. Global Premade Pouch Filling Machine Sale Price by Application (2019-2024) & (USD/Unit)
- Table 15. Global Premade Pouch Filling Machine Sales by Company (2019-2024) & (K Units)
- Table 16. Global Premade Pouch Filling Machine Sales Market Share by Company (2019-2024)
- Table 17. Global Premade Pouch Filling Machine Revenue by Company (2019-2024) (\$ Millions)
- Table 18. Global Premade Pouch Filling Machine Revenue Market Share by Company (2019-2024)
- Table 19. Global Premade Pouch Filling Machine Sale Price by Company (2019-2024) & (USD/Unit)
- Table 20. Key Manufacturers Premade Pouch Filling Machine Producing Area



Distribution and Sales Area

Table 21. Players Premade Pouch Filling Machine Products Offered

Table 22. Premade Pouch Filling Machine Concentration Ratio (CR3, CR5 and CR10) & (2019-2024)

Table 23. New Products and Potential Entrants

Table 24. Mergers & Acquisitions, Expansion

Table 25. Global Premade Pouch Filling Machine Sales by Geographic Region (2019-2024) & (K Units)

Table 26. Global Premade Pouch Filling Machine Sales Market Share Geographic Region (2019-2024)

Table 27. Global Premade Pouch Filling Machine Revenue by Geographic Region (2019-2024) & (\$ millions)

Table 28. Global Premade Pouch Filling Machine Revenue Market Share by Geographic Region (2019-2024)

Table 29. Global Premade Pouch Filling Machine Sales by Country/Region (2019-2024) & (K Units)

Table 30. Global Premade Pouch Filling Machine Sales Market Share by Country/Region (2019-2024)

Table 31. Global Premade Pouch Filling Machine Revenue by Country/Region (2019-2024) & (\$ millions)

Table 32. Global Premade Pouch Filling Machine Revenue Market Share by Country/Region (2019-2024)

Table 33. Americas Premade Pouch Filling Machine Sales by Country (2019-2024) & (K Units)

Table 34. Americas Premade Pouch Filling Machine Sales Market Share by Country (2019-2024)

Table 35. Americas Premade Pouch Filling Machine Revenue by Country (2019-2024) & (\$ Millions)

Table 36. Americas Premade Pouch Filling Machine Revenue Market Share by Country (2019-2024)

Table 37. Americas Premade Pouch Filling Machine Sales by Type (2019-2024) & (K Units)

Table 38. Americas Premade Pouch Filling Machine Sales by Application (2019-2024) & (K Units)

Table 39. APAC Premade Pouch Filling Machine Sales by Region (2019-2024) & (K Units)

Table 40. APAC Premade Pouch Filling Machine Sales Market Share by Region (2019-2024)

Table 41. APAC Premade Pouch Filling Machine Revenue by Region (2019-2024) & (\$



# Millions)

Table 42. APAC Premade Pouch Filling Machine Revenue Market Share by Region (2019-2024)

Table 43. APAC Premade Pouch Filling Machine Sales by Type (2019-2024) & (K Units)

Table 44. APAC Premade Pouch Filling Machine Sales by Application (2019-2024) & (K Units)

Table 45. Europe Premade Pouch Filling Machine Sales by Country (2019-2024) & (K Units)

Table 46. Europe Premade Pouch Filling Machine Sales Market Share by Country (2019-2024)

Table 47. Europe Premade Pouch Filling Machine Revenue by Country (2019-2024) & (\$ Millions)

Table 48. Europe Premade Pouch Filling Machine Revenue Market Share by Country (2019-2024)

Table 49. Europe Premade Pouch Filling Machine Sales by Type (2019-2024) & (K Units)

Table 50. Europe Premade Pouch Filling Machine Sales by Application (2019-2024) & (K Units)

Table 51. Middle East & Africa Premade Pouch Filling Machine Sales by Country (2019-2024) & (K Units)

Table 52. Middle East & Africa Premade Pouch Filling Machine Sales Market Share by Country (2019-2024)

Table 53. Middle East & Africa Premade Pouch Filling Machine Revenue by Country (2019-2024) & (\$ Millions)

Table 54. Middle East & Africa Premade Pouch Filling Machine Revenue Market Share by Country (2019-2024)

Table 55. Middle East & Africa Premade Pouch Filling Machine Sales by Type (2019-2024) & (K Units)

Table 56. Middle East & Africa Premade Pouch Filling Machine Sales by Application (2019-2024) & (K Units)

Table 57. Key Market Drivers & Growth Opportunities of Premade Pouch Filling Machine

Table 58. Key Market Challenges & Risks of Premade Pouch Filling Machine

Table 59. Key Industry Trends of Premade Pouch Filling Machine

Table 60. Premade Pouch Filling Machine Raw Material

Table 61. Key Suppliers of Raw Materials

Table 62. Premade Pouch Filling Machine Distributors List

Table 63. Premade Pouch Filling Machine Customer List



Table 64. Global Premade Pouch Filling Machine Sales Forecast by Region (2025-2030) & (K Units)

Table 65. Global Premade Pouch Filling Machine Revenue Forecast by Region (2025-2030) & (\$ millions)

Table 66. Americas Premade Pouch Filling Machine Sales Forecast by Country (2025-2030) & (K Units)

Table 67. Americas Premade Pouch Filling Machine Revenue Forecast by Country (2025-2030) & (\$ millions)

Table 68. APAC Premade Pouch Filling Machine Sales Forecast by Region (2025-2030) & (K Units)

Table 69. APAC Premade Pouch Filling Machine Revenue Forecast by Region (2025-2030) & (\$ millions)

Table 70. Europe Premade Pouch Filling Machine Sales Forecast by Country (2025-2030) & (K Units)

Table 71. Europe Premade Pouch Filling Machine Revenue Forecast by Country (2025-2030) & (\$ millions)

Table 72. Middle East & Africa Premade Pouch Filling Machine Sales Forecast by Country (2025-2030) & (K Units)

Table 73. Middle East & Africa Premade Pouch Filling Machine Revenue Forecast by Country (2025-2030) & (\$ millions)

Table 74. Global Premade Pouch Filling Machine Sales Forecast by Type (2025-2030) & (K Units)

Table 75. Global Premade Pouch Filling Machine Revenue Forecast by Type (2025-2030) & (\$ Millions)

Table 76. Global Premade Pouch Filling Machine Sales Forecast by Application (2025-2030) & (K Units)

Table 77. Global Premade Pouch Filling Machine Revenue Forecast by Application (2025-2030) & (\$ Millions)

Table 78. Viking Masek Basic Information, Premade Pouch Filling Machine Manufacturing Base, Sales Area and Its Competitors

Table 79. Viking Masek Premade Pouch Filling Machine Product Portfolios and Specifications

Table 80. Viking Masek Premade Pouch Filling Machine Sales (K Units), Revenue (\$ Million), Price (USD/Unit) and Gross Margin (2019-2024)

Table 81. Viking Masek Main Business

Table 82. Viking Masek Latest Developments

Table 83. WeighPack Systems Basic Information, Premade Pouch Filling Machine Manufacturing Base, Sales Area and Its Competitors

Table 84. WeighPack Systems Premade Pouch Filling Machine Product Portfolios and



# Specifications

Table 85. WeighPack Systems Premade Pouch Filling Machine Sales (K Units),

Revenue (\$ Million), Price (USD/Unit) and Gross Margin (2019-2024)

Table 86. WeighPack Systems Main Business

Table 87. WeighPack Systems Latest Developments

Table 88. Paxiom Basic Information, Premade Pouch Filling Machine Manufacturing

Base, Sales Area and Its Competitors

Table 89. Paxiom Premade Pouch Filling Machine Product Portfolios and Specifications

Table 90. Paxiom Premade Pouch Filling Machine Sales (K Units), Revenue (\$ Million),

Price (USD/Unit) and Gross Margin (2019-2024)

Table 91. Paxiom Main Business

Table 92. Paxiom Latest Developments

Table 93. Intertape Polymer Group Basic Information, Premade Pouch Filling Machine

Manufacturing Base, Sales Area and Its Competitors

Table 94. Intertape Polymer Group Premade Pouch Filling Machine Product Portfolios

and Specifications

Table 95. Intertape Polymer Group Premade Pouch Filling Machine Sales (K Units),

Revenue (\$ Million), Price (USD/Unit) and Gross Margin (2019-2024)

Table 96. Intertape Polymer Group Main Business

Table 97. Intertape Polymer Group Latest Developments

Table 98. Interpak Basic Information, Premade Pouch Filling Machine Manufacturing

Base, Sales Area and Its Competitors

Table 99. Interpak Premade Pouch Filling Machine Product Portfolios and

**Specifications** 

Table 100. Interpak Premade Pouch Filling Machine Sales (K Units), Revenue (\$

Million), Price (USD/Unit) and Gross Margin (2019-2024)

Table 101. Interpak Main Business

Table 102. Interpak Latest Developments

Table 103. Matrix Basic Information, Premade Pouch Filling Machine Manufacturing

Base, Sales Area and Its Competitors

Table 104. Matrix Premade Pouch Filling Machine Product Portfolios and Specifications

Table 105. Matrix Premade Pouch Filling Machine Sales (K Units), Revenue (\$ Million),

Price (USD/Unit) and Gross Margin (2019-2024)

Table 106. Matrix Main Business

Table 107. Matrix Latest Developments

Table 108. Riteway Packaging Basic Information, Premade Pouch Filling Machine

Manufacturing Base, Sales Area and Its Competitors

Table 109. Riteway Packaging Premade Pouch Filling Machine Product Portfolios and

Specifications



Table 110. Riteway Packaging Premade Pouch Filling Machine Sales (K Units),

Revenue (\$ Million), Price (USD/Unit) and Gross Margin (2019-2024)

Table 111. Riteway Packaging Main Business

Table 112. Riteway Packaging Latest Developments

Table 113. SIGMA Equipment Basic Information, Premade Pouch Filling Machine

Manufacturing Base, Sales Area and Its Competitors

Table 114. SIGMA Equipment Premade Pouch Filling Machine Product Portfolios and Specifications

Table 115. SIGMA Equipment Premade Pouch Filling Machine Sales (K Units),

Revenue (\$ Million), Price (USD/Unit) and Gross Margin (2019-2024)

Table 116. SIGMA Equipment Main Business

Table 117. SIGMA Equipment Latest Developments

Table 118. Plan It Packaging Systems Basic Information, Premade Pouch Filling

Machine Manufacturing Base, Sales Area and Its Competitors

Table 119. Plan It Packaging Systems Premade Pouch Filling Machine Product

Portfolios and Specifications

Table 120. Plan It Packaging Systems Premade Pouch Filling Machine Sales (K Units),

Revenue (\$ Million), Price (USD/Unit) and Gross Margin (2019-2024)

Table 121. Plan It Packaging Systems Main Business

Table 122. Plan It Packaging Systems Latest Developments

Table 123. AMAC Technologies Basic Information, Premade Pouch Filling Machine

Manufacturing Base, Sales Area and Its Competitors

Table 124. AMAC Technologies Premade Pouch Filling Machine Product Portfolios and Specifications

Table 125. AMAC Technologies Premade Pouch Filling Machine Sales (K Units),

Revenue (\$ Million), Price (USD/Unit) and Gross Margin (2019-2024)

Table 126. AMAC Technologies Main Business

Table 127. AMAC Technologies Latest Developments

Table 128. Honor Pack Basic Information, Premade Pouch Filling Machine

Manufacturing Base, Sales Area and Its Competitors

Table 129. Honor Pack Premade Pouch Filling Machine Product Portfolios and Specifications

Table 130. Honor Pack Premade Pouch Filling Machine Sales (K Units), Revenue (\$

Million), Price (USD/Unit) and Gross Margin (2019-2024)

Table 131. Honor Pack Main Business

Table 132. Honor Pack Latest Developments

Table 133. Multipak Basic Information, Premade Pouch Filling Machine Manufacturing

Base, Sales Area and Its Competitors

Table 134. Multipak Premade Pouch Filling Machine Product Portfolios and



# **Specifications**

Table 135. Multipak Premade Pouch Filling Machine Sales (K Units), Revenue (\$

Million), Price (USD/Unit) and Gross Margin (2019-2024)

Table 136. Multipak Main Business

Table 137. Multipak Latest Developments

Table 138. SN Maschinenbau Basic Information, Premade Pouch Filling Machine

Manufacturing Base, Sales Area and Its Competitors

Table 139. SN Maschinenbau Premade Pouch Filling Machine Product Portfolios and Specifications

Table 140. SN Maschinenbau Premade Pouch Filling Machine Sales (K Units),

Revenue (\$ Million), Price (USD/Unit) and Gross Margin (2019-2024)

Table 141. SN Maschinenbau Main Business

Table 142. SN Maschinenbau Latest Developments

Table 143. PFM North America Basic Information, Premade Pouch Filling Machine

Manufacturing Base, Sales Area and Its Competitors

Table 144. PFM North America Premade Pouch Filling Machine Product Portfolios and Specifications

Table 145. PFM North America Premade Pouch Filling Machine Sales (K Units),

Revenue (\$ Million), Price (USD/Unit) and Gross Margin (2019-2024)

Table 146. PFM North America Main Business

Table 147. PFM North America Latest Developments

Table 148. Finopack Basic Information, Premade Pouch Filling Machine Manufacturing

Base, Sales Area and Its Competitors

Table 149. Finopack Premade Pouch Filling Machine Product Portfolios and

Specifications

Table 150. Finopack Premade Pouch Filling Machine Sales (K Units), Revenue (\$

Million), Price (USD/Unit) and Gross Margin (2019-2024)

Table 151. Finopack Main Business

Table 152. Finopack Latest Developments

Table 153. ADM Packaging Automation Basic Information, Premade Pouch Filling

Machine Manufacturing Base, Sales Area and Its Competitors

Table 154. ADM Packaging Automation Premade Pouch Filling Machine Product

Portfolios and Specifications

Table 155. ADM Packaging Automation Premade Pouch Filling Machine Sales (K

Units), Revenue (\$ Million), Price (USD/Unit) and Gross Margin (2019-2024)

Table 156. ADM Packaging Automation Main Business

Table 157. ADM Packaging Automation Latest Developments



# **List Of Figures**

### **LIST OF FIGURES**

- Figure 1. Picture of Premade Pouch Filling Machine
- Figure 2. Premade Pouch Filling Machine Report Years Considered
- Figure 3. Research Objectives
- Figure 4. Research Methodology
- Figure 5. Research Process and Data Source
- Figure 6. Global Premade Pouch Filling Machine Sales Growth Rate 2019-2030 (K Units)
- Figure 7. Global Premade Pouch Filling Machine Revenue Growth Rate 2019-2030 (\$ Millions)
- Figure 8. Premade Pouch Filling Machine Sales by Region (2019, 2023 & 2030) & (\$ Millions)
- Figure 9. Product Picture of Straight Filling Machine
- Figure 10. Product Picture of Spiral Filling Machine
- Figure 11. Global Premade Pouch Filling Machine Sales Market Share by Type in 2023
- Figure 12. Global Premade Pouch Filling Machine Revenue Market Share by Type (2019-2024)
- Figure 13. Premade Pouch Filling Machine Consumed in Food and Beverage
- Figure 14. Global Premade Pouch Filling Machine Market: Food and Beverage (2019-2024) & (K Units)
- Figure 15. Premade Pouch Filling Machine Consumed in Personal Care and Cosmetics
- Figure 16. Global Premade Pouch Filling Machine Market: Personal Care and Cosmetics (2019-2024) & (K Units)
- Figure 17. Premade Pouch Filling Machine Consumed in Pharmaceutical
- Figure 18. Global Premade Pouch Filling Machine Market: Pharmaceutical (2019-2024) & (K Units)
- Figure 19. Premade Pouch Filling Machine Consumed in Others
- Figure 20. Global Premade Pouch Filling Machine Market: Others (2019-2024) & (K Units)
- Figure 21. Global Premade Pouch Filling Machine Sales Market Share by Application (2023)
- Figure 22. Global Premade Pouch Filling Machine Revenue Market Share by Application in 2023
- Figure 23. Premade Pouch Filling Machine Sales Market by Company in 2023 (K Units)
- Figure 24. Global Premade Pouch Filling Machine Sales Market Share by Company in 2023



- Figure 25. Premade Pouch Filling Machine Revenue Market by Company in 2023 (\$ Million)
- Figure 26. Global Premade Pouch Filling Machine Revenue Market Share by Company in 2023
- Figure 27. Global Premade Pouch Filling Machine Sales Market Share by Geographic Region (2019-2024)
- Figure 28. Global Premade Pouch Filling Machine Revenue Market Share by Geographic Region in 2023
- Figure 29. Americas Premade Pouch Filling Machine Sales 2019-2024 (K Units)
- Figure 30. Americas Premade Pouch Filling Machine Revenue 2019-2024 (\$ Millions)
- Figure 31. APAC Premade Pouch Filling Machine Sales 2019-2024 (K Units)
- Figure 32. APAC Premade Pouch Filling Machine Revenue 2019-2024 (\$ Millions)
- Figure 33. Europe Premade Pouch Filling Machine Sales 2019-2024 (K Units)
- Figure 34. Europe Premade Pouch Filling Machine Revenue 2019-2024 (\$ Millions)
- Figure 35. Middle East & Africa Premade Pouch Filling Machine Sales 2019-2024 (K Units)
- Figure 36. Middle East & Africa Premade Pouch Filling Machine Revenue 2019-2024 (\$ Millions)
- Figure 37. Americas Premade Pouch Filling Machine Sales Market Share by Country in 2023
- Figure 38. Americas Premade Pouch Filling Machine Revenue Market Share by Country in 2023
- Figure 39. Americas Premade Pouch Filling Machine Sales Market Share by Type (2019-2024)
- Figure 40. Americas Premade Pouch Filling Machine Sales Market Share by Application (2019-2024)
- Figure 41. United States Premade Pouch Filling Machine Revenue Growth 2019-2024 (\$ Millions)
- Figure 42. Canada Premade Pouch Filling Machine Revenue Growth 2019-2024 (\$ Millions)
- Figure 43. Mexico Premade Pouch Filling Machine Revenue Growth 2019-2024 (\$ Millions)
- Figure 44. Brazil Premade Pouch Filling Machine Revenue Growth 2019-2024 (\$ Millions)
- Figure 45. APAC Premade Pouch Filling Machine Sales Market Share by Region in 2023
- Figure 46. APAC Premade Pouch Filling Machine Revenue Market Share by Regions in 2023
- Figure 47. APAC Premade Pouch Filling Machine Sales Market Share by Type



(2019-2024)

Figure 48. APAC Premade Pouch Filling Machine Sales Market Share by Application (2019-2024)

Figure 49. China Premade Pouch Filling Machine Revenue Growth 2019-2024 (\$ Millions)

Figure 50. Japan Premade Pouch Filling Machine Revenue Growth 2019-2024 (\$ Millions)

Figure 51. South Korea Premade Pouch Filling Machine Revenue Growth 2019-2024 (\$ Millions)

Figure 52. Southeast Asia Premade Pouch Filling Machine Revenue Growth 2019-2024 (\$ Millions)

Figure 53. India Premade Pouch Filling Machine Revenue Growth 2019-2024 (\$ Millions)

Figure 54. Australia Premade Pouch Filling Machine Revenue Growth 2019-2024 (\$ Millions)

Figure 55. China Taiwan Premade Pouch Filling Machine Revenue Growth 2019-2024 (\$ Millions)

Figure 56. Europe Premade Pouch Filling Machine Sales Market Share by Country in 2023

Figure 57. Europe Premade Pouch Filling Machine Revenue Market Share by Country in 2023

Figure 58. Europe Premade Pouch Filling Machine Sales Market Share by Type (2019-2024)

Figure 59. Europe Premade Pouch Filling Machine Sales Market Share by Application (2019-2024)

Figure 60. Germany Premade Pouch Filling Machine Revenue Growth 2019-2024 (\$ Millions)

Figure 61. France Premade Pouch Filling Machine Revenue Growth 2019-2024 (\$ Millions)

Figure 62. UK Premade Pouch Filling Machine Revenue Growth 2019-2024 (\$ Millions)

Figure 63. Italy Premade Pouch Filling Machine Revenue Growth 2019-2024 (\$ Millions)

Figure 64. Russia Premade Pouch Filling Machine Revenue Growth 2019-2024 (\$ Millions)

Figure 65. Middle East & Africa Premade Pouch Filling Machine Sales Market Share by Country in 2023

Figure 66. Middle East & Africa Premade Pouch Filling Machine Revenue Market Share by Country in 2023

Figure 67. Middle East & Africa Premade Pouch Filling Machine Sales Market Share by Type (2019-2024)



- Figure 68. Middle East & Africa Premade Pouch Filling Machine Sales Market Share by Application (2019-2024)
- Figure 69. Egypt Premade Pouch Filling Machine Revenue Growth 2019-2024 (\$ Millions)
- Figure 70. South Africa Premade Pouch Filling Machine Revenue Growth 2019-2024 (\$ Millions)
- Figure 71. Israel Premade Pouch Filling Machine Revenue Growth 2019-2024 (\$ Millions)
- Figure 72. Turkey Premade Pouch Filling Machine Revenue Growth 2019-2024 (\$ Millions)
- Figure 73. GCC Country Premade Pouch Filling Machine Revenue Growth 2019-2024 (\$ Millions)
- Figure 74. Manufacturing Cost Structure Analysis of Premade Pouch Filling Machine in 2023
- Figure 75. Manufacturing Process Analysis of Premade Pouch Filling Machine
- Figure 76. Industry Chain Structure of Premade Pouch Filling Machine
- Figure 77. Channels of Distribution
- Figure 78. Global Premade Pouch Filling Machine Sales Market Forecast by Region (2025-2030)
- Figure 79. Global Premade Pouch Filling Machine Revenue Market Share Forecast by Region (2025-2030)
- Figure 80. Global Premade Pouch Filling Machine Sales Market Share Forecast by Type (2025-2030)
- Figure 81. Global Premade Pouch Filling Machine Revenue Market Share Forecast by Type (2025-2030)
- Figure 82. Global Premade Pouch Filling Machine Sales Market Share Forecast by Application (2025-2030)
- Figure 83. Global Premade Pouch Filling Machine Revenue Market Share Forecast by Application (2025-2030)



# I would like to order

Product name: Global Premade Pouch Filling Machine Market Growth 2024-2030

Product link: https://marketpublishers.com/r/GA339500F5EAEN.html

Price: US\$ 3,660.00 (Single User License / Electronic Delivery)

If you want to order Corporate License or Hard Copy, please, contact our Customer

Service:

info@marketpublishers.com

# **Payment**

First name: Last name:

To pay by Credit Card (Visa, MasterCard, American Express, PayPal), please, click button on product page <a href="https://marketpublishers.com/r/GA339500F5EAEN.html">https://marketpublishers.com/r/GA339500F5EAEN.html</a>

Please, note that by ordering from marketpublishers.com you are agreeing to our Terms

To pay by Wire Transfer, please, fill in your contact details in the form below:

Email:	
Company:	
Address:	
City:	
Zip code:	
Country:	
Tel:	
Fax:	
Your message:	
	**All fields are required
	Custumer signature

& Conditions at https://marketpublishers.com/docs/terms.html

and fax the completed form to +44 20 7900 3970

To place an order via fax simply print this form, fill in the information below

Global Premade Pouch Filling Machine Market Growth 2024-2030