

# Global Pre Seeded Grass Mats Market Growth 2023-2029

https://marketpublishers.com/r/G3F1F1455ECEEN.html

Date: November 2023

Pages: 116

Price: US\$ 3,660.00 (Single User License)

ID: G3F1F1455ECEEN

# **Abstracts**

The report requires updating with new data and is sent in 48 hours after order is placed.

According to our LPI (LP Information) latest study, the global Pre Seeded Grass Mats market size was valued at US\$ million in 2022. With growing demand in downstream market, the Pre Seeded Grass Mats is forecast to a readjusted size of US\$ million by 2029 with a CAGR of % during review period.

The research report highlights the growth potential of the global Pre Seeded Grass Mats market. Pre Seeded Grass Mats are expected to show stable growth in the future market. However, product differentiation, reducing costs, and supply chain optimization remain crucial for the widespread adoption of Pre Seeded Grass Mats. Market players need to invest in research and development, forge strategic partnerships, and align their offerings with evolving consumer preferences to capitalize on the immense opportunities presented by the Pre Seeded Grass Mats market.

## Key Features:

The report on Pre Seeded Grass Mats market reflects various aspects and provide valuable insights into the industry.

Market Size and Growth: The research report provide an overview of the current size and growth of the Pre Seeded Grass Mats market. It may include historical data, market segmentation by Type (e.g., Biodegradable Type, Non-biodegradable Type), and regional breakdowns.

Market Drivers and Challenges: The report can identify and analyse the factors driving



the growth of the Pre Seeded Grass Mats market, such as government regulations, environmental concerns, technological advancements, and changing consumer preferences. It can also highlight the challenges faced by the industry, including infrastructure limitations, range anxiety, and high upfront costs.

Competitive Landscape: The research report provides analysis of the competitive landscape within the Pre Seeded Grass Mats market. It includes profiles of key players, their market share, strategies, and product offerings. The report can also highlight emerging players and their potential impact on the market.

Technological Developments: The research report can delve into the latest technological developments in the Pre Seeded Grass Mats industry. This include advancements in Pre Seeded Grass Mats technology, Pre Seeded Grass Mats new entrants, Pre Seeded Grass Mats new investment, and other innovations that are shaping the future of Pre Seeded Grass Mats.

Downstream Procumbent Preference: The report can shed light on customer procumbent behaviour and adoption trends in the Pre Seeded Grass Mats market. It includes factors influencing customer 'purchasing decisions, preferences for Pre Seeded Grass Mats product.

Government Policies and Incentives: The research report analyse the impact of government policies and incentives on the Pre Seeded Grass Mats market. This may include an assessment of regulatory frameworks, subsidies, tax incentives, and other measures aimed at promoting Pre Seeded Grass Mats market. The report also evaluates the effectiveness of these policies in driving market growth.

Environmental Impact and Sustainability: The research report assess the environmental impact and sustainability aspects of the Pre Seeded Grass Mats market.

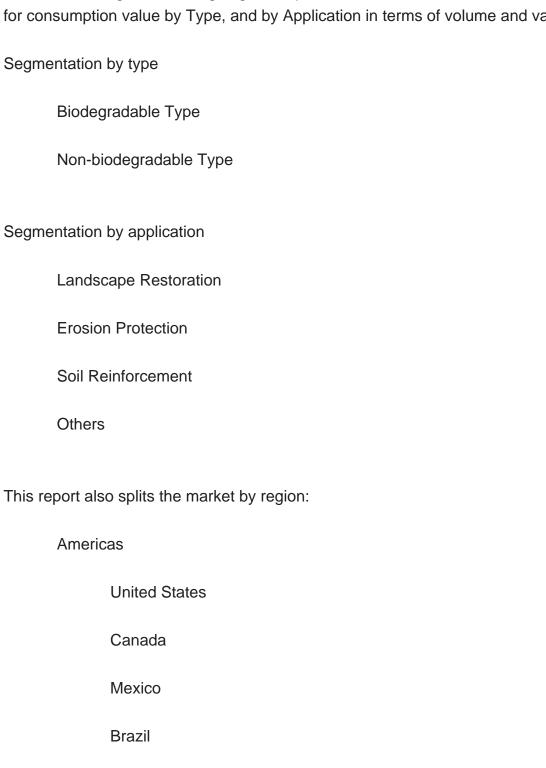
Market Forecasts and Future Outlook: Based on the analysis conducted, the research report provide market forecasts and outlook for the Pre Seeded Grass Mats industry. This includes projections of market size, growth rates, regional trends, and predictions on technological advancements and policy developments.

Recommendations and Opportunities: The report conclude with recommendations for industry stakeholders, policymakers, and investors. It highlights potential opportunities for market players to capitalize on emerging trends, overcome challenges, and contribute to the growth and development of the Pre Seeded Grass Mats market.



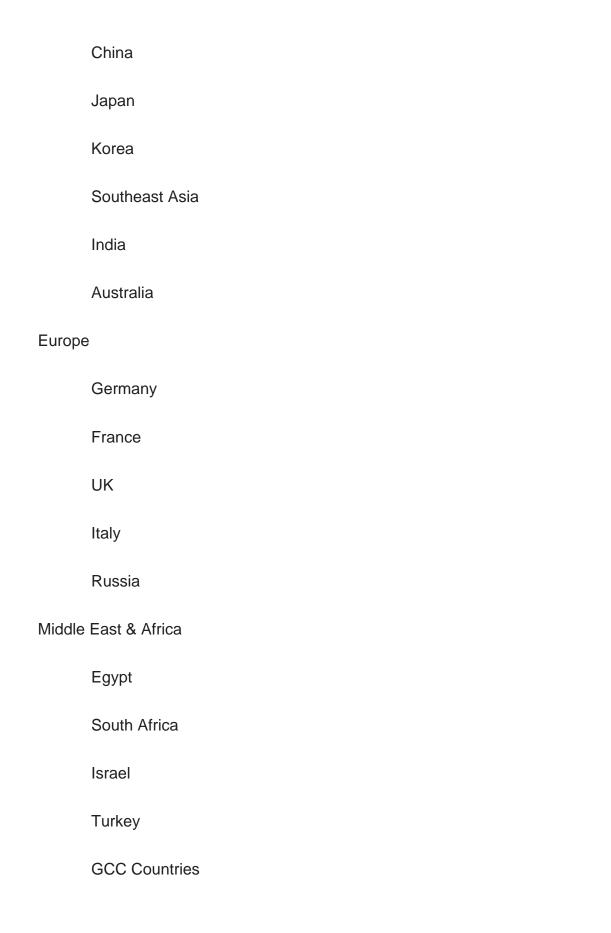
## Market Segmentation:

Pre Seeded Grass Mats market is split by Type and by Application. For the period 2018-2029, the growth among segments provides accurate calculations and forecasts for consumption value by Type, and by Application in terms of volume and value.



**APAC** 





The below companies that are profiled have been selected based on inputs gathered from primary experts and analyzing the company's coverage, product portfolio, its



| market penetration.   |
|---|
| Amturf  |
| Eco Lawn  |
| FRAMUN  |
| Greenfix  |
| Willstar  |
| Virens  |
| Turfquick   |
| Growtrax  |
| Huntop  |
| Hy-Tex (UK) Ltd   |
| Jonathan Green  |
| Miller Seed Company   |
| Mukcare   |
| Viresco   |
| Key Questions Addressed in this Report  |
| What is the 10-year outlook for the global Pre Seeded Grass Mats market?              |
| What factors are driving Pre Seeded Grass Mats market growth, globally and by region' |

Which technologies are poised for the fastest growth by market and region?



How do Pre Seeded Grass Mats market opportunities vary by end market size?

How does Pre Seeded Grass Mats break out type, application?



## **Contents**

The report requires updating with new data and is sent in 48 hours after order is placed.

According to our LPI (LP Information) latest study, the global Pre Seeded Grass Mats market size was valued at US\$ million in 2022. With growing demand in downstream market, the Pre Seeded Grass Mats is forecast to a readjusted size of US\$ million by 2029 with a CAGR of % during review period.

The research report highlights the growth potential of the global Pre Seeded Grass Mats market. Pre Seeded Grass Mats are expected to show stable growth in the future market. However, product differentiation, reducing costs, and supply chain optimization remain crucial for the widespread adoption of Pre Seeded Grass Mats. Market players need to invest in research and development, forge strategic partnerships, and align their offerings with evolving consumer preferences to capitalize on the immense opportunities presented by the Pre Seeded Grass Mats market.

## Key Features:

The report on Pre Seeded Grass Mats market reflects various aspects and provide valuable insights into the industry.

Market Size and Growth: The research report provide an overview of the current size and growth of the Pre Seeded Grass Mats market. It may include historical data, market segmentation by Type (e.g., Biodegradable Type, Non-biodegradable Type), and regional breakdowns.

Market Drivers and Challenges: The report can identify and analyse the factors driving the growth of the Pre Seeded Grass Mats market, such as government regulations, environmental concerns, technological advancements, and changing consumer preferences. It can also highlight the challenges faced by the industry, including infrastructure limitations, range anxiety, and high upfront costs.

Competitive Landscape: The research report provides analysis of the competitive landscape within the Pre Seeded Grass Mats market. It includes profiles of key players, their market share, strategies, and product offerings. The report can also highlight emerging players and their potential impact on the market.



Technological Developments: The research report can delve into the latest technological developments in the Pre Seeded Grass Mats industry. This include advancements in Pre Seeded Grass Mats technology, Pre Seeded Grass Mats new entrants, Pre Seeded Grass Mats new investment, and other innovations that are shaping the future of Pre Seeded Grass Mats.

Downstream Procumbent Preference: The report can shed light on customer procumbent behaviour and adoption trends in the Pre Seeded Grass Mats market. It includes factors influencing customer 'purchasing decisions, preferences for Pre Seeded Grass Mats product.

Government Policies and Incentives: The research report analyse the impact of government policies and incentives on the Pre Seeded Grass Mats market. This may include an assessment of regulatory frameworks, subsidies, tax incentives, and other measures aimed at promoting Pre Seeded Grass Mats market. The report also evaluates the effectiveness of these policies in driving market growth.

Environmental Impact and Sustainability: The research report assess the environmental impact and sustainability aspects of the Pre Seeded Grass Mats market.

Market Forecasts and Future Outlook: Based on the analysis conducted, the research report provide market forecasts and outlook for the Pre Seeded Grass Mats industry. This includes projections of market size, growth rates, regional trends, and predictions on technological advancements and policy developments.

Recommendations and Opportunities: The report conclude with recommendations for industry stakeholders, policymakers, and investors. It highlights potential opportunities for market players to capitalize on emerging trends, overcome challenges, and contribute to the growth and development of the Pre Seeded Grass Mats market.

### Market Segmentation:

Pre Seeded Grass Mats market is split by Type and by Application. For the period 2018-2029, the growth among segments provides accurate calculations and forecasts for consumption value by Type, and by Application in terms of volume and value.

Segmentation by type

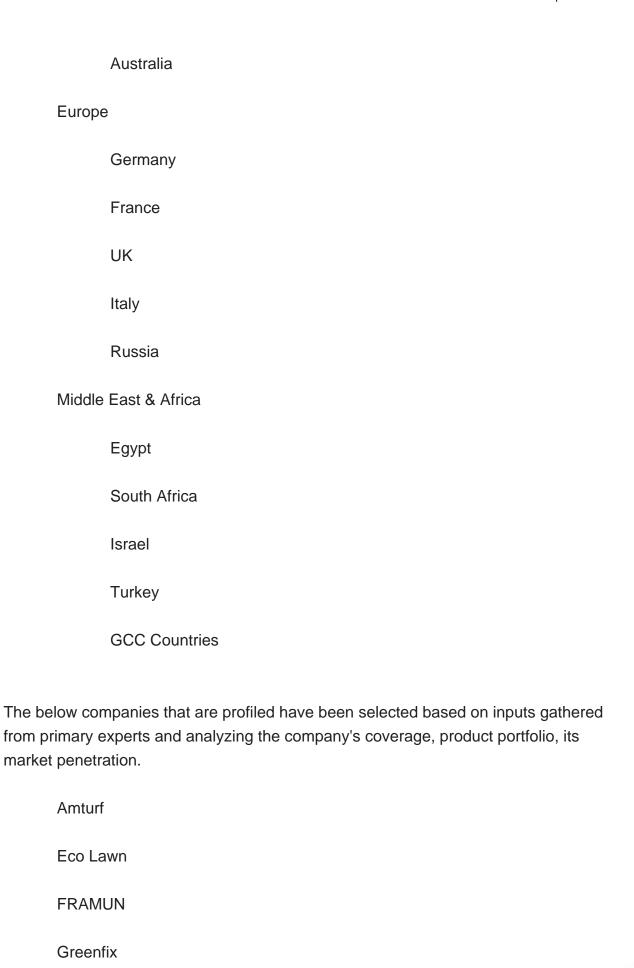
Biodegradable Type



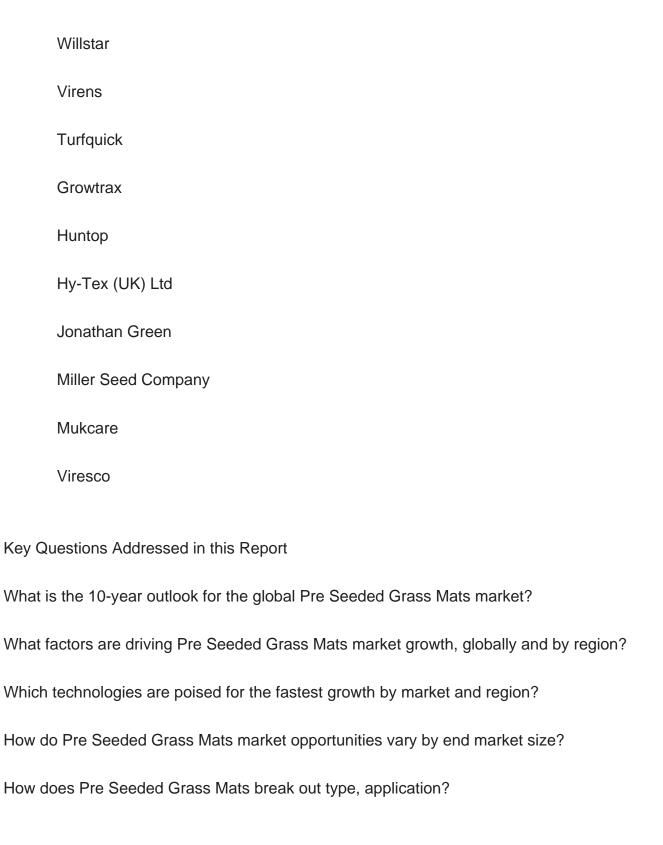
# Non-biodegradable Type

| Segmentation    | by application                 |
|-----------------|--------------------------------|
| Landso          | cape Restoration               |
| Erosio          | n Protection                   |
| Soil Re         | einforcement                   |
| Others          |                                |
| This report als | o splits the market by region: |
| Americ          | cas                            |
|                 | United States                  |
|                 | Canada                         |
|                 | Mexico                         |
|                 | Brazil                         |
| APAC            |                                |
|                 | China                          |
|                 | Japan                          |
|                 | Korea                          |
|                 | Southeast Asia                 |
|                 | India                          |











## **List Of Tables**

### LIST OF TABLES

- Table 1. Pre Seeded Grass Mats Annual Sales CAGR by Geographic Region (2018, 2022 & 2029) & (\$ millions)
- Table 2. Pre Seeded Grass Mats Annual Sales CAGR by Country/Region (2018, 2022 & 2029) & (\$ millions)
- Table 3. Major Players of Biodegradable Type
- Table 4. Major Players of Non-biodegradable Type
- Table 5. Global Pre Seeded Grass Mats Sales by Type (2018-2023) & (K Sqm)
- Table 6. Global Pre Seeded Grass Mats Sales Market Share by Type (2018-2023)
- Table 7. Global Pre Seeded Grass Mats Revenue by Type (2018-2023) & (\$ million)
- Table 8. Global Pre Seeded Grass Mats Revenue Market Share by Type (2018-2023)
- Table 9. Global Pre Seeded Grass Mats Sale Price by Type (2018-2023) & (US\$/Sqm)
- Table 10. Global Pre Seeded Grass Mats Sales by Application (2018-2023) & (K Sqm)
- Table 11. Global Pre Seeded Grass Mats Sales Market Share by Application (2018-2023)
- Table 12. Global Pre Seeded Grass Mats Revenue by Application (2018-2023)
- Table 13. Global Pre Seeded Grass Mats Revenue Market Share by Application (2018-2023)
- Table 14. Global Pre Seeded Grass Mats Sale Price by Application (2018-2023) & (US\$/Sqm)
- Table 15. Global Pre Seeded Grass Mats Sales by Company (2018-2023) & (K Sqm)
- Table 16. Global Pre Seeded Grass Mats Sales Market Share by Company (2018-2023)
- Table 17. Global Pre Seeded Grass Mats Revenue by Company (2018-2023) (\$ Millions)
- Table 18. Global Pre Seeded Grass Mats Revenue Market Share by Company (2018-2023)
- Table 19. Global Pre Seeded Grass Mats Sale Price by Company (2018-2023) & (US\$/Sqm)
- Table 20. Key Manufacturers Pre Seeded Grass Mats Producing Area Distribution and Sales Area
- Table 21. Players Pre Seeded Grass Mats Products Offered
- Table 22. Pre Seeded Grass Mats Concentration Ratio (CR3, CR5 and CR10) & (2018-2023)
- Table 23. New Products and Potential Entrants
- Table 24. Mergers & Acquisitions, Expansion
- Table 25. Global Pre Seeded Grass Mats Sales by Geographic Region (2018-2023) &



(K Sqm)

- Table 26. Global Pre Seeded Grass Mats Sales Market Share Geographic Region (2018-2023)
- Table 27. Global Pre Seeded Grass Mats Revenue by Geographic Region (2018-2023) & (\$ millions)
- Table 28. Global Pre Seeded Grass Mats Revenue Market Share by Geographic Region (2018-2023)
- Table 29. Global Pre Seeded Grass Mats Sales by Country/Region (2018-2023) & (K Sqm)
- Table 30. Global Pre Seeded Grass Mats Sales Market Share by Country/Region (2018-2023)
- Table 31. Global Pre Seeded Grass Mats Revenue by Country/Region (2018-2023) & (\$ millions)
- Table 32. Global Pre Seeded Grass Mats Revenue Market Share by Country/Region (2018-2023)
- Table 33. Americas Pre Seeded Grass Mats Sales by Country (2018-2023) & (K Sqm)
- Table 34. Americas Pre Seeded Grass Mats Sales Market Share by Country (2018-2023)
- Table 35. Americas Pre Seeded Grass Mats Revenue by Country (2018-2023) & (\$ Millions)
- Table 36. Americas Pre Seeded Grass Mats Revenue Market Share by Country (2018-2023)
- Table 37. Americas Pre Seeded Grass Mats Sales by Type (2018-2023) & (K Sqm)
- Table 38. Americas Pre Seeded Grass Mats Sales by Application (2018-2023) & (K Sqm)
- Table 39. APAC Pre Seeded Grass Mats Sales by Region (2018-2023) & (K Sqm)
- Table 40. APAC Pre Seeded Grass Mats Sales Market Share by Region (2018-2023)
- Table 41. APAC Pre Seeded Grass Mats Revenue by Region (2018-2023) & (\$ Millions)
- Table 42. APAC Pre Seeded Grass Mats Revenue Market Share by Region (2018-2023)
- Table 43. APAC Pre Seeded Grass Mats Sales by Type (2018-2023) & (K Sqm)
- Table 44. APAC Pre Seeded Grass Mats Sales by Application (2018-2023) & (K Sqm)
- Table 45. Europe Pre Seeded Grass Mats Sales by Country (2018-2023) & (K Sqm)
- Table 46. Europe Pre Seeded Grass Mats Sales Market Share by Country (2018-2023)
- Table 47. Europe Pre Seeded Grass Mats Revenue by Country (2018-2023) & (\$ Millions)
- Table 48. Europe Pre Seeded Grass Mats Revenue Market Share by Country (2018-2023)
- Table 49. Europe Pre Seeded Grass Mats Sales by Type (2018-2023) & (K Sqm)



- Table 50. Europe Pre Seeded Grass Mats Sales by Application (2018-2023) & (K Sqm)
- Table 51. Middle East & Africa Pre Seeded Grass Mats Sales by Country (2018-2023) & (K Sqm)
- Table 52. Middle East & Africa Pre Seeded Grass Mats Sales Market Share by Country (2018-2023)
- Table 53. Middle East & Africa Pre Seeded Grass Mats Revenue by Country (2018-2023) & (\$ Millions)
- Table 54. Middle East & Africa Pre Seeded Grass Mats Revenue Market Share by Country (2018-2023)
- Table 55. Middle East & Africa Pre Seeded Grass Mats Sales by Type (2018-2023) & (K Sqm)
- Table 56. Middle East & Africa Pre Seeded Grass Mats Sales by Application (2018-2023) & (K Sqm)
- Table 57. Key Market Drivers & Growth Opportunities of Pre Seeded Grass Mats
- Table 58. Key Market Challenges & Risks of Pre Seeded Grass Mats
- Table 59. Key Industry Trends of Pre Seeded Grass Mats
- Table 60. Pre Seeded Grass Mats Raw Material
- Table 61. Key Suppliers of Raw Materials
- Table 62. Pre Seeded Grass Mats Distributors List
- Table 63. Pre Seeded Grass Mats Customer List
- Table 64. Global Pre Seeded Grass Mats Sales Forecast by Region (2024-2029) & (K Sqm)
- Table 65. Global Pre Seeded Grass Mats Revenue Forecast by Region (2024-2029) & (\$ millions)
- Table 66. Americas Pre Seeded Grass Mats Sales Forecast by Country (2024-2029) & (K Sqm)
- Table 67. Americas Pre Seeded Grass Mats Revenue Forecast by Country (2024-2029) & (\$ millions)
- Table 68. APAC Pre Seeded Grass Mats Sales Forecast by Region (2024-2029) & (K Sqm)
- Table 69. APAC Pre Seeded Grass Mats Revenue Forecast by Region (2024-2029) & (\$ millions)
- Table 70. Europe Pre Seeded Grass Mats Sales Forecast by Country (2024-2029) & (K Sqm)
- Table 71. Europe Pre Seeded Grass Mats Revenue Forecast by Country (2024-2029) & (\$ millions)
- Table 72. Middle East & Africa Pre Seeded Grass Mats Sales Forecast by Country (2024-2029) & (K Sqm)
- Table 73. Middle East & Africa Pre Seeded Grass Mats Revenue Forecast by Country



(2024-2029) & (\$ millions)

Table 74. Global Pre Seeded Grass Mats Sales Forecast by Type (2024-2029) & (K Sqm)

Table 75. Global Pre Seeded Grass Mats Revenue Forecast by Type (2024-2029) & (\$ Millions)

Table 76. Global Pre Seeded Grass Mats Sales Forecast by Application (2024-2029) & (K Sqm)

Table 77. Global Pre Seeded Grass Mats Revenue Forecast by Application (2024-2029) & (\$ Millions)

Table 78. Amturf Basic Information, Pre Seeded Grass Mats Manufacturing Base, Sales Area and Its Competitors

Table 79. Amturf Pre Seeded Grass Mats Product Portfolios and Specifications

Table 80. Amturf Pre Seeded Grass Mats Sales (K Sqm), Revenue (\$ Million), Price (US\$/Sqm) and Gross Margin (2018-2023)

Table 81. Amturf Main Business

Table 82. Amturf Latest Developments

Table 83. Eco Lawn Basic Information, Pre Seeded Grass Mats Manufacturing Base, Sales Area and Its Competitors

Table 84. Eco Lawn Pre Seeded Grass Mats Product Portfolios and Specifications

Table 85. Eco Lawn Pre Seeded Grass Mats Sales (K Sqm), Revenue (\$ Million), Price (US\$/Sqm) and Gross Margin (2018-2023)

Table 86. Eco Lawn Main Business

Table 87. Eco Lawn Latest Developments

Table 88. FRAMUN Basic Information, Pre Seeded Grass Mats Manufacturing Base,

Sales Area and Its Competitors

Table 89. FRAMUN Pre Seeded Grass Mats Product Portfolios and Specifications

Table 90. FRAMUN Pre Seeded Grass Mats Sales (K Sqm), Revenue (\$ Million), Price (US\$/Sqm) and Gross Margin (2018-2023)

Table 91. FRAMUN Main Business

Table 92. FRAMUN Latest Developments

Table 93. Greenfix Basic Information, Pre Seeded Grass Mats Manufacturing Base,

Sales Area and Its Competitors

Table 94. Greenfix Pre Seeded Grass Mats Product Portfolios and Specifications

Table 95. Greenfix Pre Seeded Grass Mats Sales (K Sqm), Revenue (\$ Million), Price (US\$/Sqm) and Gross Margin (2018-2023)

Table 96. Greenfix Main Business

Table 97. Greenfix Latest Developments

Table 98. Willstar Basic Information, Pre Seeded Grass Mats Manufacturing Base,

Sales Area and Its Competitors



Table 99. Willstar Pre Seeded Grass Mats Product Portfolios and Specifications

Table 100. Willstar Pre Seeded Grass Mats Sales (K Sqm), Revenue (\$ Million), Price (US\$/Sqm) and Gross Margin (2018-2023)

Table 101. Willstar Main Business

Table 102. Willstar Latest Developments

Table 103. Virens Basic Information, Pre Seeded Grass Mats Manufacturing Base,

Sales Area and Its Competitors

Table 104. Virens Pre Seeded Grass Mats Product Portfolios and Specifications

Table 105. Virens Pre Seeded Grass Mats Sales (K Sqm), Revenue (\$ Million), Price

(US\$/Sqm) and Gross Margin (2018-2023)

Table 106. Virens Main Business

Table 107. Virens Latest Developments

Table 108. Turfquick Basic Information, Pre Seeded Grass Mats Manufacturing Base,

Sales Area and Its Competitors

Table 109. Turfquick Pre Seeded Grass Mats Product Portfolios and Specifications

Table 110. Turfquick Pre Seeded Grass Mats Sales (K Sqm), Revenue (\$ Million), Price

(US\$/Sqm) and Gross Margin (2018-2023)

Table 111. Turfquick Main Business

Table 112. Turfquick Latest Developments

Table 113. Growtrax Basic Information, Pre Seeded Grass Mats Manufacturing Base,

Sales Area and Its Competitors

Table 114. Growtrax Pre Seeded Grass Mats Product Portfolios and Specifications

Table 115. Growtrax Pre Seeded Grass Mats Sales (K Sqm), Revenue (\$ Million), Price

(US\$/Sqm) and Gross Margin (2018-2023)

Table 116. Growtrax Main Business

Table 117. Growtrax Latest Developments

Table 118. Huntop Basic Information, Pre Seeded Grass Mats Manufacturing Base,

Sales Area and Its Competitors

Table 119. Huntop Pre Seeded Grass Mats Product Portfolios and Specifications

Table 120. Huntop Pre Seeded Grass Mats Sales (K Sqm), Revenue (\$ Million), Price

(US\$/Sqm) and Gross Margin (2018-2023)

Table 121. Huntop Main Business

Table 122. Huntop Latest Developments

Table 123. Hy-Tex (UK) Ltd Basic Information, Pre Seeded Grass Mats Manufacturing

Base, Sales Area and Its Competitors

Table 124. Hy-Tex (UK) Ltd Pre Seeded Grass Mats Product Portfolios and

**Specifications** 

Table 125. Hy-Tex (UK) Ltd Pre Seeded Grass Mats Sales (K Sgm), Revenue (\$

Million), Price (US\$/Sqm) and Gross Margin (2018-2023)



Table 126. Hy-Tex (UK) Ltd Main Business

Table 127. Hy-Tex (UK) Ltd Latest Developments

Table 128. Jonathan Green Basic Information, Pre Seeded Grass Mats Manufacturing

Base, Sales Area and Its Competitors

Table 129. Jonathan Green Pre Seeded Grass Mats Product Portfolios and Specifications

Table 130. Jonathan Green Pre Seeded Grass Mats Sales (K Sqm), Revenue (\$

Million), Price (US\$/Sqm) and Gross Margin (2018-2023)

Table 131, Jonathan Green Main Business

Table 132. Jonathan Green Latest Developments

Table 133. Miller Seed Company Basic Information, Pre Seeded Grass Mats

Manufacturing Base, Sales Area and Its Competitors

Table 134. Miller Seed Company Pre Seeded Grass Mats Product Portfolios and Specifications

Table 135. Miller Seed Company Pre Seeded Grass Mats Sales (K Sqm), Revenue (\$

Million), Price (US\$/Sqm) and Gross Margin (2018-2023)

Table 136. Miller Seed Company Main Business

Table 137. Miller Seed Company Latest Developments

Table 138. Mukcare Basic Information, Pre Seeded Grass Mats Manufacturing Base,

Sales Area and Its Competitors

Table 139. Mukcare Pre Seeded Grass Mats Product Portfolios and Specifications

Table 140. Mukcare Pre Seeded Grass Mats Sales (K Sqm), Revenue (\$ Million), Price

(US\$/Sqm) and Gross Margin (2018-2023)

Table 141. Mukcare Main Business

Table 142. Mukcare Latest Developments

Table 143. Viresco Basic Information, Pre Seeded Grass Mats Manufacturing Base,

Sales Area and Its Competitors

Table 144. Viresco Pre Seeded Grass Mats Product Portfolios and Specifications

Table 145. Viresco Pre Seeded Grass Mats Sales (K Sqm), Revenue (\$ Million), Price

(US\$/Sqm) and Gross Margin (2018-2023)

Table 146. Viresco Main Business

Table 147. Viresco Latest Developments



# **List Of Figures**

### **LIST OF FIGURES**

- Figure 1. Picture of Pre Seeded Grass Mats
- Figure 2. Pre Seeded Grass Mats Report Years Considered
- Figure 3. Research Objectives
- Figure 4. Research Methodology
- Figure 5. Research Process and Data Source
- Figure 6. Global Pre Seeded Grass Mats Sales Growth Rate 2018-2029 (K Sqm)
- Figure 7. Global Pre Seeded Grass Mats Revenue Growth Rate 2018-2029 (\$ Millions)
- Figure 8. Pre Seeded Grass Mats Sales by Region (2018, 2022 & 2029) & (\$ Millions)
- Figure 9. Product Picture of Biodegradable Type
- Figure 10. Product Picture of Non-biodegradable Type
- Figure 11. Global Pre Seeded Grass Mats Sales Market Share by Type in 2022
- Figure 12. Global Pre Seeded Grass Mats Revenue Market Share by Type (2018-2023)
- Figure 13. Pre Seeded Grass Mats Consumed in Landscape Restoration
- Figure 14. Global Pre Seeded Grass Mats Market: Landscape Restoration (2018-2023) & (K Sqm)
- Figure 15. Pre Seeded Grass Mats Consumed in Erosion Protection
- Figure 16. Global Pre Seeded Grass Mats Market: Erosion Protection (2018-2023) & (K Sqm)
- Figure 17. Pre Seeded Grass Mats Consumed in Soil Reinforcement
- Figure 18. Global Pre Seeded Grass Mats Market: Soil Reinforcement (2018-2023) & (K Sqm)
- Figure 19. Pre Seeded Grass Mats Consumed in Others
- Figure 20. Global Pre Seeded Grass Mats Market: Others (2018-2023) & (K Sqm)
- Figure 21. Global Pre Seeded Grass Mats Sales Market Share by Application (2022)
- Figure 22. Global Pre Seeded Grass Mats Revenue Market Share by Application in 2022
- Figure 23. Pre Seeded Grass Mats Sales Market by Company in 2022 (K Sqm)
- Figure 24. Global Pre Seeded Grass Mats Sales Market Share by Company in 2022
- Figure 25. Pre Seeded Grass Mats Revenue Market by Company in 2022 (\$ Million)
- Figure 26. Global Pre Seeded Grass Mats Revenue Market Share by Company in 2022
- Figure 27. Global Pre Seeded Grass Mats Sales Market Share by Geographic Region (2018-2023)
- Figure 28. Global Pre Seeded Grass Mats Revenue Market Share by Geographic Region in 2022
- Figure 29. Americas Pre Seeded Grass Mats Sales 2018-2023 (K Sqm)



- Figure 30. Americas Pre Seeded Grass Mats Revenue 2018-2023 (\$ Millions)
- Figure 31. APAC Pre Seeded Grass Mats Sales 2018-2023 (K Sqm)
- Figure 32. APAC Pre Seeded Grass Mats Revenue 2018-2023 (\$ Millions)
- Figure 33. Europe Pre Seeded Grass Mats Sales 2018-2023 (K Sqm)
- Figure 34. Europe Pre Seeded Grass Mats Revenue 2018-2023 (\$ Millions)
- Figure 35. Middle East & Africa Pre Seeded Grass Mats Sales 2018-2023 (K Sqm)
- Figure 36. Middle East & Africa Pre Seeded Grass Mats Revenue 2018-2023 (\$ Millions)
- Figure 37. Americas Pre Seeded Grass Mats Sales Market Share by Country in 2022
- Figure 38. Americas Pre Seeded Grass Mats Revenue Market Share by Country in 2022
- Figure 39. Americas Pre Seeded Grass Mats Sales Market Share by Type (2018-2023)
- Figure 40. Americas Pre Seeded Grass Mats Sales Market Share by Application (2018-2023)
- Figure 41. United States Pre Seeded Grass Mats Revenue Growth 2018-2023 (\$ Millions)
- Figure 42. Canada Pre Seeded Grass Mats Revenue Growth 2018-2023 (\$ Millions)
- Figure 43. Mexico Pre Seeded Grass Mats Revenue Growth 2018-2023 (\$ Millions)
- Figure 44. Brazil Pre Seeded Grass Mats Revenue Growth 2018-2023 (\$ Millions)
- Figure 45. APAC Pre Seeded Grass Mats Sales Market Share by Region in 2022
- Figure 46. APAC Pre Seeded Grass Mats Revenue Market Share by Regions in 2022
- Figure 47. APAC Pre Seeded Grass Mats Sales Market Share by Type (2018-2023)
- Figure 48. APAC Pre Seeded Grass Mats Sales Market Share by Application (2018-2023)
- Figure 49. China Pre Seeded Grass Mats Revenue Growth 2018-2023 (\$ Millions)
- Figure 50. Japan Pre Seeded Grass Mats Revenue Growth 2018-2023 (\$ Millions)
- Figure 51. South Korea Pre Seeded Grass Mats Revenue Growth 2018-2023 (\$ Millions)
- Figure 52. Southeast Asia Pre Seeded Grass Mats Revenue Growth 2018-2023 (\$ Millions)
- Figure 53. India Pre Seeded Grass Mats Revenue Growth 2018-2023 (\$ Millions)
- Figure 54. Australia Pre Seeded Grass Mats Revenue Growth 2018-2023 (\$ Millions)
- Figure 55. China Taiwan Pre Seeded Grass Mats Revenue Growth 2018-2023 (\$ Millions)
- Figure 56. Europe Pre Seeded Grass Mats Sales Market Share by Country in 2022
- Figure 57. Europe Pre Seeded Grass Mats Revenue Market Share by Country in 2022
- Figure 58. Europe Pre Seeded Grass Mats Sales Market Share by Type (2018-2023)
- Figure 59. Europe Pre Seeded Grass Mats Sales Market Share by Application (2018-2023)



- Figure 60. Germany Pre Seeded Grass Mats Revenue Growth 2018-2023 (\$ Millions)
- Figure 61. France Pre Seeded Grass Mats Revenue Growth 2018-2023 (\$ Millions)
- Figure 62. UK Pre Seeded Grass Mats Revenue Growth 2018-2023 (\$ Millions)
- Figure 63. Italy Pre Seeded Grass Mats Revenue Growth 2018-2023 (\$ Millions)
- Figure 64. Russia Pre Seeded Grass Mats Revenue Growth 2018-2023 (\$ Millions)
- Figure 65. Middle East & Africa Pre Seeded Grass Mats Sales Market Share by Country in 2022
- Figure 66. Middle East & Africa Pre Seeded Grass Mats Revenue Market Share by Country in 2022
- Figure 67. Middle East & Africa Pre Seeded Grass Mats Sales Market Share by Type (2018-2023)
- Figure 68. Middle East & Africa Pre Seeded Grass Mats Sales Market Share by Application (2018-2023)
- Figure 69. Egypt Pre Seeded Grass Mats Revenue Growth 2018-2023 (\$ Millions)
- Figure 70. South Africa Pre Seeded Grass Mats Revenue Growth 2018-2023 (\$ Millions)
- Figure 71. Israel Pre Seeded Grass Mats Revenue Growth 2018-2023 (\$ Millions)
- Figure 72. Turkey Pre Seeded Grass Mats Revenue Growth 2018-2023 (\$ Millions)
- Figure 73. GCC Country Pre Seeded Grass Mats Revenue Growth 2018-2023 (\$ Millions)
- Figure 74. Manufacturing Cost Structure Analysis of Pre Seeded Grass Mats in 2022
- Figure 75. Manufacturing Process Analysis of Pre Seeded Grass Mats
- Figure 76. Industry Chain Structure of Pre Seeded Grass Mats
- Figure 77. Channels of Distribution
- Figure 78. Global Pre Seeded Grass Mats Sales Market Forecast by Region (2024-2029)
- Figure 79. Global Pre Seeded Grass Mats Revenue Market Share Forecast by Region (2024-2029)
- Figure 80. Global Pre Seeded Grass Mats Sales Market Share Forecast by Type (2024-2029)
- Figure 81. Global Pre Seeded Grass Mats Revenue Market Share Forecast by Type (2024-2029)
- Figure 82. Global Pre Seeded Grass Mats Sales Market Share Forecast by Application (2024-2029)
- Figure 83. Global Pre Seeded Grass Mats Revenue Market Share Forecast by Application (2024-2029)



## I would like to order

Product name: Global Pre Seeded Grass Mats Market Growth 2023-2029

Product link: <a href="https://marketpublishers.com/r/G3F1F1455ECEEN.html">https://marketpublishers.com/r/G3F1F1455ECEEN.html</a>

Price: US\$ 3,660.00 (Single User License / Electronic Delivery)

If you want to order Corporate License or Hard Copy, please, contact our Customer

Service:

info@marketpublishers.com

# **Payment**

To pay by Credit Card (Visa, MasterCard, American Express, PayPal), please, click button on product page <a href="https://marketpublishers.com/r/G3F1F1455ECEEN.html">https://marketpublishers.com/r/G3F1F1455ECEEN.html</a>

To pay by Wire Transfer, please, fill in your contact details in the form below:

| First name:   |                           |
|---------------|---------------------------|
| Last name:    |                           |
| Email:        |                           |
| Company:      |                           |
| Address:      |                           |
| City:         |                           |
| Zip code:     |                           |
| Country:      |                           |
| Tel:          |                           |
| Fax:          |                           |
| Your message: |                           |
|               |                           |
|               |                           |
|               |                           |
|               | **All fields are required |
|               | Custumer signature        |
|               |                           |
|               |                           |

Please, note that by ordering from marketpublishers.com you are agreeing to our Terms & Conditions at <a href="https://marketpublishers.com/docs/terms.html">https://marketpublishers.com/docs/terms.html</a>

To place an order via fax simply print this form, fill in the information below and fax the completed form to +44 20 7900 3970