

# Global Pre-Seeded Erosion Control Blanket Market Growth 2023-2029

https://marketpublishers.com/r/G298902B4DB9EN.html

Date: November 2023

Pages: 114

Price: US\$ 3,660.00 (Single User License)

ID: G298902B4DB9EN

# **Abstracts**

The report requires updating with new data and is sent in 48 hours after order is placed.

According to our LPI (LP Information) latest study, the global Pre-Seeded Erosion Control Blanket market size was valued at US\$ million in 2022. With growing demand in downstream market, the Pre-Seeded Erosion Control Blanket is forecast to a readjusted size of US\$ million by 2029 with a CAGR of % during review period.

The research report highlights the growth potential of the global Pre-Seeded Erosion Control Blanket market. Pre-Seeded Erosion Control Blanket are expected to show stable growth in the future market. However, product differentiation, reducing costs, and supply chain optimization remain crucial for the widespread adoption of Pre-Seeded Erosion Control Blanket. Market players need to invest in research and development, forge strategic partnerships, and align their offerings with evolving consumer preferences to capitalize on the immense opportunities presented by the Pre-Seeded Erosion Control Blanket market.

#### Key Features:

The report on Pre-Seeded Erosion Control Blanket market reflects various aspects and provide valuable insights into the industry.

Market Size and Growth: The research report provide an overview of the current size and growth of the Pre-Seeded Erosion Control Blanket market. It may include historical data, market segmentation by Type (e.g., Degradable Type, Non-degradable Type), and regional breakdowns.



Market Drivers and Challenges: The report can identify and analyse the factors driving the growth of the Pre-Seeded Erosion Control Blanket market, such as government regulations, environmental concerns, technological advancements, and changing consumer preferences. It can also highlight the challenges faced by the industry, including infrastructure limitations, range anxiety, and high upfront costs.

Competitive Landscape: The research report provides analysis of the competitive landscape within the Pre-Seeded Erosion Control Blanket market. It includes profiles of key players, their market share, strategies, and product offerings. The report can also highlight emerging players and their potential impact on the market.

Technological Developments: The research report can delve into the latest technological developments in the Pre-Seeded Erosion Control Blanket industry. This include advancements in Pre-Seeded Erosion Control Blanket technology, Pre-Seeded Erosion Control Blanket new entrants, Pre-Seeded Erosion Control Blanket new investment, and other innovations that are shaping the future of Pre-Seeded Erosion Control Blanket.

Downstream Procumbent Preference: The report can shed light on customer procumbent behaviour and adoption trends in the Pre-Seeded Erosion Control Blanket market. It includes factors influencing customer ' purchasing decisions, preferences for Pre-Seeded Erosion Control Blanket product.

Government Policies and Incentives: The research report analyse the impact of government policies and incentives on the Pre-Seeded Erosion Control Blanket market. This may include an assessment of regulatory frameworks, subsidies, tax incentives, and other measures aimed at promoting Pre-Seeded Erosion Control Blanket market. The report also evaluates the effectiveness of these policies in driving market growth.

Environmental Impact and Sustainability: The research report assess the environmental impact and sustainability aspects of the Pre-Seeded Erosion Control Blanket market.

Market Forecasts and Future Outlook: Based on the analysis conducted, the research report provide market forecasts and outlook for the Pre-Seeded Erosion Control Blanket industry. This includes projections of market size, growth rates, regional trends, and predictions on technological advancements and policy developments.

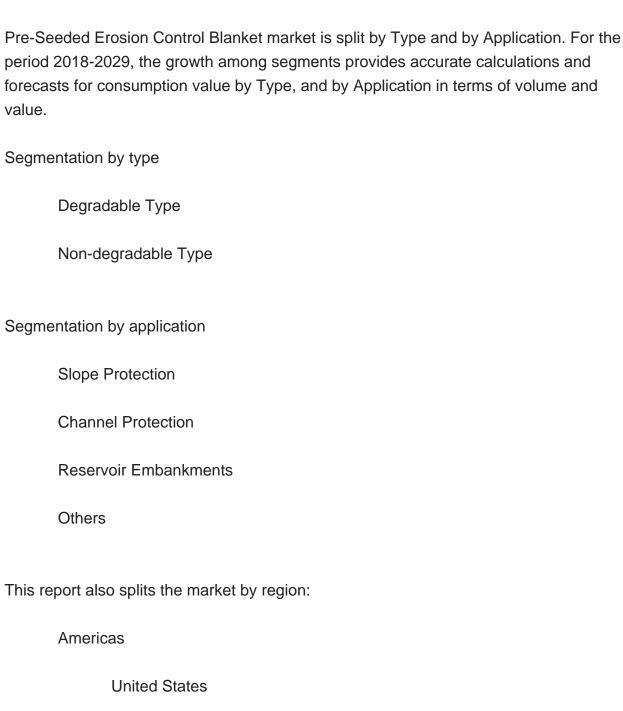
Recommendations and Opportunities: The report conclude with recommendations for industry stakeholders, policymakers, and investors. It highlights potential opportunities



for market players to capitalize on emerging trends, overcome challenges, and contribute to the growth and development of the Pre-Seeded Erosion Control Blanket market.

Market Segmentation:

period 2018-2029, the growth among segments provides accurate calculations and forecasts for consumption value by Type, and by Application in terms of volume and



Canada

Mexico



	Brazil	
APAC		
	China	
	Japan	
	Korea	
	Southeast Asia	
	India	
	Australia	
Europe		
	Germany	
	France	
	UK	
	Italy	
	Russia	
Middle East & Africa		
	Egypt	
	South Africa	
	Israel	
	Turkey	
	000 0	

**GCC** Countries



The below companies that are profiled have been selected based on inputs gathered from primary experts and analyzing the company's coverage, product portfolio, its market penetration.

ABG Geosynthetics
American Excelsior
Western Excelsior
East Coast Erosion
Granite Seed
Greenfix
Jonathan Green
Millborn Seeds
Scotts
Solmax
Tensar Corporation
Terrafix
uestions Addressed in this Report

Key Q

What is the 10-year outlook for the global Pre-Seeded Erosion Control Blanket market?

What factors are driving Pre-Seeded Erosion Control Blanket market growth, globally and by region?

Which technologies are poised for the fastest growth by market and region?



How do Pre-Seeded Erosion Control Blanket market opportunities vary by end market size?

How does Pre-Seeded Erosion Control Blanket break out type, application?



# **Contents**

The report requires updating with new data and is sent in 48 hours after order is placed.

According to our LPI (LP Information) latest study, the global Pre-Seeded Erosion Control Blanket market size was valued at US\$ million in 2022. With growing demand in downstream market, the Pre-Seeded Erosion Control Blanket is forecast to a readjusted size of US\$ million by 2029 with a CAGR of % during review period.

The research report highlights the growth potential of the global Pre-Seeded Erosion Control Blanket market. Pre-Seeded Erosion Control Blanket are expected to show stable growth in the future market. However, product differentiation, reducing costs, and supply chain optimization remain crucial for the widespread adoption of Pre-Seeded Erosion Control Blanket. Market players need to invest in research and development, forge strategic partnerships, and align their offerings with evolving consumer preferences to capitalize on the immense opportunities presented by the Pre-Seeded Erosion Control Blanket market.

## Key Features:

The report on Pre-Seeded Erosion Control Blanket market reflects various aspects and provide valuable insights into the industry.

Market Size and Growth: The research report provide an overview of the current size and growth of the Pre-Seeded Erosion Control Blanket market. It may include historical data, market segmentation by Type (e.g., Degradable Type, Non-degradable Type), and regional breakdowns.

Market Drivers and Challenges: The report can identify and analyse the factors driving the growth of the Pre-Seeded Erosion Control Blanket market, such as government regulations, environmental concerns, technological advancements, and changing consumer preferences. It can also highlight the challenges faced by the industry, including infrastructure limitations, range anxiety, and high upfront costs.

Competitive Landscape: The research report provides analysis of the competitive landscape within the Pre-Seeded Erosion Control Blanket market. It includes profiles of key players, their market share, strategies, and product offerings. The report can also highlight emerging players and their potential impact on the market.



Technological Developments: The research report can delve into the latest technological developments in the Pre-Seeded Erosion Control Blanket industry. This include advancements in Pre-Seeded Erosion Control Blanket technology, Pre-Seeded Erosion Control Blanket new entrants, Pre-Seeded Erosion Control Blanket new investment, and other innovations that are shaping the future of Pre-Seeded Erosion Control Blanket.

Downstream Procumbent Preference: The report can shed light on customer procumbent behaviour and adoption trends in the Pre-Seeded Erosion Control Blanket market. It includes factors influencing customer ' purchasing decisions, preferences for Pre-Seeded Erosion Control Blanket product.

Government Policies and Incentives: The research report analyse the impact of government policies and incentives on the Pre-Seeded Erosion Control Blanket market. This may include an assessment of regulatory frameworks, subsidies, tax incentives, and other measures aimed at promoting Pre-Seeded Erosion Control Blanket market. The report also evaluates the effectiveness of these policies in driving market growth.

Environmental Impact and Sustainability: The research report assess the environmental impact and sustainability aspects of the Pre-Seeded Erosion Control Blanket market.

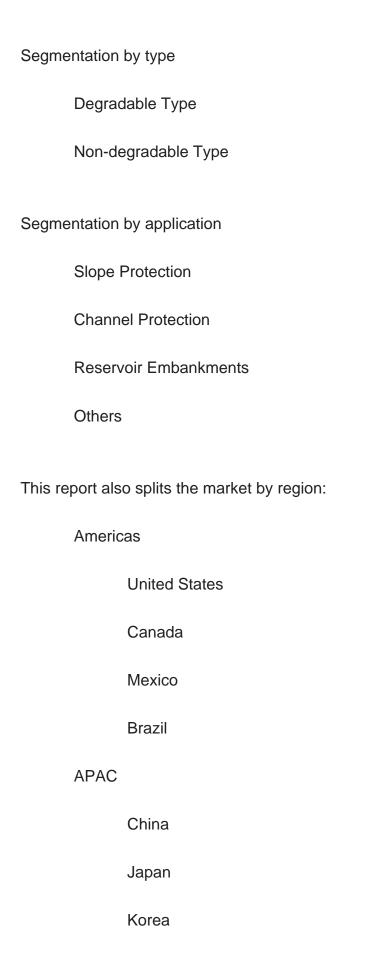
Market Forecasts and Future Outlook: Based on the analysis conducted, the research report provide market forecasts and outlook for the Pre-Seeded Erosion Control Blanket industry. This includes projections of market size, growth rates, regional trends, and predictions on technological advancements and policy developments.

Recommendations and Opportunities: The report conclude with recommendations for industry stakeholders, policymakers, and investors. It highlights potential opportunities for market players to capitalize on emerging trends, overcome challenges, and contribute to the growth and development of the Pre-Seeded Erosion Control Blanket market.


## Market Segmentation:

Pre-Seeded Erosion Control Blanket market is split by Type and by Application. For the period 2018-2029, the growth among segments provides accurate calculations and forecasts for consumption value by Type, and by Application in terms of volume and value.







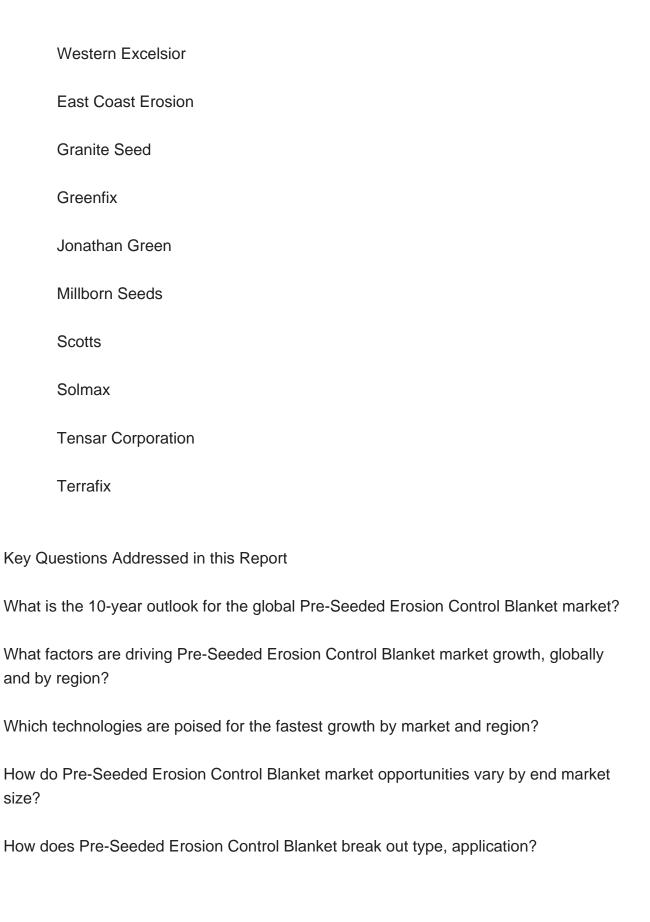


The below companies that are profiled have been selected based on inputs gathered from primary experts and analyzing the company's coverage, product portfolio, its market penetration.

**ABG** Geosynthetics

American Excelsion







# **List Of Tables**

#### LIST OF TABLES

Table 1. Pre-Seeded Erosion Control Blanket Annual Sales CAGR by Geographic Region (2018, 2022 & 2029) & (\$ millions)

Table 2. Pre-Seeded Erosion Control Blanket Annual Sales CAGR by Country/Region (2018, 2022 & 2029) & (\$ millions)

Table 3. Major Players of Degradable Type

Table 4. Major Players of Non-degradable Type

Table 5. Global Pre-Seeded Erosion Control Blanket Sales by Type (2018-2023) & (K Sqm)

Table 6. Global Pre-Seeded Erosion Control Blanket Sales Market Share by Type (2018-2023)

Table 7. Global Pre-Seeded Erosion Control Blanket Revenue by Type (2018-2023) & (\$ million)

Table 8. Global Pre-Seeded Erosion Control Blanket Revenue Market Share by Type (2018-2023)

Table 9. Global Pre-Seeded Erosion Control Blanket Sale Price by Type (2018-2023) & (US\$/Sqm)

Table 10. Global Pre-Seeded Erosion Control Blanket Sales by Application (2018-2023) & (K Sqm)

Table 11. Global Pre-Seeded Erosion Control Blanket Sales Market Share by Application (2018-2023)

Table 12. Global Pre-Seeded Erosion Control Blanket Revenue by Application (2018-2023)

Table 13. Global Pre-Seeded Erosion Control Blanket Revenue Market Share by Application (2018-2023)

Table 14. Global Pre-Seeded Erosion Control Blanket Sale Price by Application (2018-2023) & (US\$/Sqm)

Table 15. Global Pre-Seeded Erosion Control Blanket Sales by Company (2018-2023) & (K Sqm)

Table 16. Global Pre-Seeded Erosion Control Blanket Sales Market Share by Company (2018-2023)

Table 17. Global Pre-Seeded Erosion Control Blanket Revenue by Company (2018-2023) (\$ Millions)

Table 18. Global Pre-Seeded Erosion Control Blanket Revenue Market Share by Company (2018-2023)

Table 19. Global Pre-Seeded Erosion Control Blanket Sale Price by Company



(2018-2023) & (US\$/Sqm)

Table 20. Key Manufacturers Pre-Seeded Erosion Control Blanket Producing Area Distribution and Sales Area

Table 21. Players Pre-Seeded Erosion Control Blanket Products Offered

Table 22. Pre-Seeded Erosion Control Blanket Concentration Ratio (CR3, CR5 and CR10) & (2018-2023)

Table 23. New Products and Potential Entrants

Table 24. Mergers & Acquisitions, Expansion

Table 25. Global Pre-Seeded Erosion Control Blanket Sales by Geographic Region (2018-2023) & (K Sqm)

Table 26. Global Pre-Seeded Erosion Control Blanket Sales Market Share Geographic Region (2018-2023)

Table 27. Global Pre-Seeded Erosion Control Blanket Revenue by Geographic Region (2018-2023) & (\$ millions)

Table 28. Global Pre-Seeded Erosion Control Blanket Revenue Market Share by Geographic Region (2018-2023)

Table 29. Global Pre-Seeded Erosion Control Blanket Sales by Country/Region (2018-2023) & (K Sqm)

Table 30. Global Pre-Seeded Erosion Control Blanket Sales Market Share by Country/Region (2018-2023)

Table 31. Global Pre-Seeded Erosion Control Blanket Revenue by Country/Region (2018-2023) & (\$ millions)

Table 32. Global Pre-Seeded Erosion Control Blanket Revenue Market Share by Country/Region (2018-2023)

Table 33. Americas Pre-Seeded Erosion Control Blanket Sales by Country (2018-2023) & (K Sqm)

Table 34. Americas Pre-Seeded Erosion Control Blanket Sales Market Share by Country (2018-2023)

Table 35. Americas Pre-Seeded Erosion Control Blanket Revenue by Country (2018-2023) & (\$ Millions)

Table 36. Americas Pre-Seeded Erosion Control Blanket Revenue Market Share by Country (2018-2023)

Table 37. Americas Pre-Seeded Erosion Control Blanket Sales by Type (2018-2023) & (K Sqm)

Table 38. Americas Pre-Seeded Erosion Control Blanket Sales by Application (2018-2023) & (K Sqm)

Table 39. APAC Pre-Seeded Erosion Control Blanket Sales by Region (2018-2023) & (K Sqm)

Table 40. APAC Pre-Seeded Erosion Control Blanket Sales Market Share by Region



(2018-2023)

Table 41. APAC Pre-Seeded Erosion Control Blanket Revenue by Region (2018-2023) & (\$ Millions)

Table 42. APAC Pre-Seeded Erosion Control Blanket Revenue Market Share by Region (2018-2023)

Table 43. APAC Pre-Seeded Erosion Control Blanket Sales by Type (2018-2023) & (K Sqm)

Table 44. APAC Pre-Seeded Erosion Control Blanket Sales by Application (2018-2023) & (K Sqm)

Table 45. Europe Pre-Seeded Erosion Control Blanket Sales by Country (2018-2023) & (K Sqm)

Table 46. Europe Pre-Seeded Erosion Control Blanket Sales Market Share by Country (2018-2023)

Table 47. Europe Pre-Seeded Erosion Control Blanket Revenue by Country (2018-2023) & (\$ Millions)

Table 48. Europe Pre-Seeded Erosion Control Blanket Revenue Market Share by Country (2018-2023)

Table 49. Europe Pre-Seeded Erosion Control Blanket Sales by Type (2018-2023) & (K Sqm)

Table 50. Europe Pre-Seeded Erosion Control Blanket Sales by Application (2018-2023) & (K Sqm)

Table 51. Middle East & Africa Pre-Seeded Erosion Control Blanket Sales by Country (2018-2023) & (K Sqm)

Table 52. Middle East & Africa Pre-Seeded Erosion Control Blanket Sales Market Share by Country (2018-2023)

Table 53. Middle East & Africa Pre-Seeded Erosion Control Blanket Revenue by Country (2018-2023) & (\$ Millions)

Table 54. Middle East & Africa Pre-Seeded Erosion Control Blanket Revenue Market Share by Country (2018-2023)

Table 55. Middle East & Africa Pre-Seeded Erosion Control Blanket Sales by Type (2018-2023) & (K Sqm)

Table 56. Middle East & Africa Pre-Seeded Erosion Control Blanket Sales by Application (2018-2023) & (K Sqm)

Table 57. Key Market Drivers & Growth Opportunities of Pre-Seeded Erosion Control Blanket

Table 58. Key Market Challenges & Risks of Pre-Seeded Erosion Control Blanket

Table 59. Key Industry Trends of Pre-Seeded Erosion Control Blanket

Table 60. Pre-Seeded Erosion Control Blanket Raw Material

Table 61. Key Suppliers of Raw Materials



- Table 62. Pre-Seeded Erosion Control Blanket Distributors List
- Table 63. Pre-Seeded Erosion Control Blanket Customer List
- Table 64. Global Pre-Seeded Erosion Control Blanket Sales Forecast by Region (2024-2029) & (K Sqm)
- Table 65. Global Pre-Seeded Erosion Control Blanket Revenue Forecast by Region (2024-2029) & (\$ millions)
- Table 66. Americas Pre-Seeded Erosion Control Blanket Sales Forecast by Country (2024-2029) & (K Sqm)
- Table 67. Americas Pre-Seeded Erosion Control Blanket Revenue Forecast by Country (2024-2029) & (\$ millions)
- Table 68. APAC Pre-Seeded Erosion Control Blanket Sales Forecast by Region (2024-2029) & (K Sqm)
- Table 69. APAC Pre-Seeded Erosion Control Blanket Revenue Forecast by Region (2024-2029) & (\$ millions)
- Table 70. Europe Pre-Seeded Erosion Control Blanket Sales Forecast by Country (2024-2029) & (K Sqm)
- Table 71. Europe Pre-Seeded Erosion Control Blanket Revenue Forecast by Country (2024-2029) & (\$ millions)
- Table 72. Middle East & Africa Pre-Seeded Erosion Control Blanket Sales Forecast by Country (2024-2029) & (K Sqm)
- Table 73. Middle East & Africa Pre-Seeded Erosion Control Blanket Revenue Forecast by Country (2024-2029) & (\$ millions)
- Table 74. Global Pre-Seeded Erosion Control Blanket Sales Forecast by Type (2024-2029) & (K Sqm)
- Table 75. Global Pre-Seeded Erosion Control Blanket Revenue Forecast by Type (2024-2029) & (\$ Millions)
- Table 76. Global Pre-Seeded Erosion Control Blanket Sales Forecast by Application (2024-2029) & (K Sqm)
- Table 77. Global Pre-Seeded Erosion Control Blanket Revenue Forecast by Application (2024-2029) & (\$ Millions)
- Table 78. ABG Geosynthetics Basic Information, Pre-Seeded Erosion Control Blanket Manufacturing Base, Sales Area and Its Competitors
- Table 79. ABG Geosynthetics Pre-Seeded Erosion Control Blanket Product Portfolios and Specifications
- Table 80. ABG Geosynthetics Pre-Seeded Erosion Control Blanket Sales (K Sqm),
- Revenue (\$ Million), Price (US\$/Sqm) and Gross Margin (2018-2023)
- Table 81. ABG Geosynthetics Main Business
- Table 82. ABG Geosynthetics Latest Developments
- Table 83. American Excelsior Basic Information, Pre-Seeded Erosion Control Blanket



Manufacturing Base, Sales Area and Its Competitors

Table 84. American Excelsior Pre-Seeded Erosion Control Blanket Product Portfolios and Specifications

Table 85. American Excelsior Pre-Seeded Erosion Control Blanket Sales (K Sqm),

Revenue (\$ Million), Price (US\$/Sqm) and Gross Margin (2018-2023)

Table 86. American Excelsior Main Business

Table 87. American Excelsior Latest Developments

Table 88. Western Excelsior Basic Information, Pre-Seeded Erosion Control Blanket Manufacturing Base, Sales Area and Its Competitors

Table 89. Western Excelsior Pre-Seeded Erosion Control Blanket Product Portfolios and Specifications

Table 90. Western Excelsior Pre-Seeded Erosion Control Blanket Sales (K Sqm),

Revenue (\$ Million), Price (US\$/Sqm) and Gross Margin (2018-2023)

Table 91. Western Excelsior Main Business

Table 92. Western Excelsior Latest Developments

Table 93. East Coast Erosion Basic Information, Pre-Seeded Erosion Control Blanket Manufacturing Base, Sales Area and Its Competitors

Table 94. East Coast Erosion Pre-Seeded Erosion Control Blanket Product Portfolios and Specifications

Table 95. East Coast Erosion Pre-Seeded Erosion Control Blanket Sales (K Sqm),

Revenue (\$ Million), Price (US\$/Sgm) and Gross Margin (2018-2023)

Table 96. East Coast Erosion Main Business

Table 97. East Coast Erosion Latest Developments

Table 98. Granite Seed Basic Information, Pre-Seeded Erosion Control Blanket

Manufacturing Base, Sales Area and Its Competitors

Table 99. Granite Seed Pre-Seeded Erosion Control Blanket Product Portfolios and Specifications

Table 100. Granite Seed Pre-Seeded Erosion Control Blanket Sales (K Sqm), Revenue (\$ Million), Price (US\$/Sqm) and Gross Margin (2018-2023)

Table 101. Granite Seed Main Business

Table 102. Granite Seed Latest Developments

Table 103. Greenfix Basic Information, Pre-Seeded Erosion Control Blanket

Manufacturing Base, Sales Area and Its Competitors

Table 104. Greenfix Pre-Seeded Erosion Control Blanket Product Portfolios and Specifications

Table 105. Greenfix Pre-Seeded Erosion Control Blanket Sales (K Sqm), Revenue (\$ Million), Price (US\$/Sqm) and Gross Margin (2018-2023)

Table 106. Greenfix Main Business

Table 107. Greenfix Latest Developments



Table 108. Jonathan Green Basic Information, Pre-Seeded Erosion Control Blanket Manufacturing Base, Sales Area and Its Competitors

Table 109. Jonathan Green Pre-Seeded Erosion Control Blanket Product Portfolios and Specifications

Table 110. Jonathan Green Pre-Seeded Erosion Control Blanket Sales (K Sqm),

Revenue (\$ Million), Price (US\$/Sqm) and Gross Margin (2018-2023)

Table 111. Jonathan Green Main Business

Table 112. Jonathan Green Latest Developments

Table 113. Millborn Seeds Basic Information, Pre-Seeded Erosion Control Blanket Manufacturing Base, Sales Area and Its Competitors

Table 114. Millborn Seeds Pre-Seeded Erosion Control Blanket Product Portfolios and Specifications

Table 115. Millborn Seeds Pre-Seeded Erosion Control Blanket Sales (K Sqm),

Revenue (\$ Million), Price (US\$/Sqm) and Gross Margin (2018-2023)

Table 116. Millborn Seeds Main Business

Table 117. Millborn Seeds Latest Developments

Table 118. Scotts Basic Information, Pre-Seeded Erosion Control Blanket

Manufacturing Base, Sales Area and Its Competitors

Table 119. Scotts Pre-Seeded Erosion Control Blanket Product Portfolios and Specifications

Table 120. Scotts Pre-Seeded Erosion Control Blanket Sales (K Sqm), Revenue (\$ Million), Price (US\$/Sqm) and Gross Margin (2018-2023)

Table 121. Scotts Main Business

Table 122. Scotts Latest Developments

Table 123. Solmax Basic Information, Pre-Seeded Erosion Control Blanket

Manufacturing Base, Sales Area and Its Competitors

Table 124. Solmax Pre-Seeded Erosion Control Blanket Product Portfolios and Specifications

Table 125. Solmax Pre-Seeded Erosion Control Blanket Sales (K Sqm), Revenue (\$ Million), Price (US\$/Sqm) and Gross Margin (2018-2023)

Table 126. Solmax Main Business

Table 127. Solmax Latest Developments

Table 128. Tensar Corporation Basic Information, Pre-Seeded Erosion Control Blanket Manufacturing Base, Sales Area and Its Competitors

Table 129. Tensar Corporation Pre-Seeded Erosion Control Blanket Product Portfolios and Specifications

Table 130. Tensar Corporation Pre-Seeded Erosion Control Blanket Sales (K Sqm),

Revenue (\$ Million), Price (US\$/Sqm) and Gross Margin (2018-2023)

Table 131. Tensar Corporation Main Business



Table 132. Tensar Corporation Latest Developments

Table 133. Terrafix Basic Information, Pre-Seeded Erosion Control Blanket

Manufacturing Base, Sales Area and Its Competitors

Table 134. Terrafix Pre-Seeded Erosion Control Blanket Product Portfolios and Specifications

Table 135. Terrafix Pre-Seeded Erosion Control Blanket Sales (K Sqm), Revenue (\$

Million), Price (US\$/Sqm) and Gross Margin (2018-2023)

Table 136. Terrafix Main Business

Table 137. Terrafix Latest Developments



# **List Of Figures**

#### LIST OF FIGURES

- Figure 1. Picture of Pre-Seeded Erosion Control Blanket
- Figure 2. Pre-Seeded Erosion Control Blanket Report Years Considered
- Figure 3. Research Objectives
- Figure 4. Research Methodology
- Figure 5. Research Process and Data Source
- Figure 6. Global Pre-Seeded Erosion Control Blanket Sales Growth Rate 2018-2029 (K Sqm)
- Figure 7. Global Pre-Seeded Erosion Control Blanket Revenue Growth Rate 2018-2029 (\$ Millions)
- Figure 8. Pre-Seeded Erosion Control Blanket Sales by Region (2018, 2022 & 2029) & (\$ Millions)
- Figure 9. Product Picture of Degradable Type
- Figure 10. Product Picture of Non-degradable Type
- Figure 11. Global Pre-Seeded Erosion Control Blanket Sales Market Share by Type in 2022
- Figure 12. Global Pre-Seeded Erosion Control Blanket Revenue Market Share by Type (2018-2023)
- Figure 13. Pre-Seeded Erosion Control Blanket Consumed in Slope Protection
- Figure 14. Global Pre-Seeded Erosion Control Blanket Market: Slope Protection (2018-2023) & (K Sqm)
- Figure 15. Pre-Seeded Erosion Control Blanket Consumed in Channel Protection
- Figure 16. Global Pre-Seeded Erosion Control Blanket Market: Channel Protection (2018-2023) & (K Sqm)
- Figure 17. Pre-Seeded Erosion Control Blanket Consumed in Reservoir Embankments
- Figure 18. Global Pre-Seeded Erosion Control Blanket Market: Reservoir Embankments (2018-2023) & (K Sqm)
- Figure 19. Pre-Seeded Erosion Control Blanket Consumed in Others
- Figure 20. Global Pre-Seeded Erosion Control Blanket Market: Others (2018-2023) & (K Sqm)
- Figure 21. Global Pre-Seeded Erosion Control Blanket Sales Market Share by Application (2022)
- Figure 22. Global Pre-Seeded Erosion Control Blanket Revenue Market Share by Application in 2022
- Figure 23. Pre-Seeded Erosion Control Blanket Sales Market by Company in 2022 (K Sqm)



- Figure 24. Global Pre-Seeded Erosion Control Blanket Sales Market Share by Company in 2022
- Figure 25. Pre-Seeded Erosion Control Blanket Revenue Market by Company in 2022 (\$ Million)
- Figure 26. Global Pre-Seeded Erosion Control Blanket Revenue Market Share by Company in 2022
- Figure 27. Global Pre-Seeded Erosion Control Blanket Sales Market Share by Geographic Region (2018-2023)
- Figure 28. Global Pre-Seeded Erosion Control Blanket Revenue Market Share by Geographic Region in 2022
- Figure 29. Americas Pre-Seeded Erosion Control Blanket Sales 2018-2023 (K Sqm)
- Figure 30. Americas Pre-Seeded Erosion Control Blanket Revenue 2018-2023 (\$ Millions)
- Figure 31. APAC Pre-Seeded Erosion Control Blanket Sales 2018-2023 (K Sqm)
- Figure 32. APAC Pre-Seeded Erosion Control Blanket Revenue 2018-2023 (\$ Millions)
- Figure 33. Europe Pre-Seeded Erosion Control Blanket Sales 2018-2023 (K Sqm)
- Figure 34. Europe Pre-Seeded Erosion Control Blanket Revenue 2018-2023 (\$ Millions)
- Figure 35. Middle East & Africa Pre-Seeded Erosion Control Blanket Sales 2018-2023 (K Sqm)
- Figure 36. Middle East & Africa Pre-Seeded Erosion Control Blanket Revenue 2018-2023 (\$ Millions)
- Figure 37. Americas Pre-Seeded Erosion Control Blanket Sales Market Share by Country in 2022
- Figure 38. Americas Pre-Seeded Erosion Control Blanket Revenue Market Share by Country in 2022
- Figure 39. Americas Pre-Seeded Erosion Control Blanket Sales Market Share by Type (2018-2023)
- Figure 40. Americas Pre-Seeded Erosion Control Blanket Sales Market Share by Application (2018-2023)
- Figure 41. United States Pre-Seeded Erosion Control Blanket Revenue Growth 2018-2023 (\$ Millions)
- Figure 42. Canada Pre-Seeded Erosion Control Blanket Revenue Growth 2018-2023 (\$ Millions)
- Figure 43. Mexico Pre-Seeded Erosion Control Blanket Revenue Growth 2018-2023 (\$ Millions)
- Figure 44. Brazil Pre-Seeded Erosion Control Blanket Revenue Growth 2018-2023 (\$ Millions)
- Figure 45. APAC Pre-Seeded Erosion Control Blanket Sales Market Share by Region in 2022



- Figure 46. APAC Pre-Seeded Erosion Control Blanket Revenue Market Share by Regions in 2022
- Figure 47. APAC Pre-Seeded Erosion Control Blanket Sales Market Share by Type (2018-2023)
- Figure 48. APAC Pre-Seeded Erosion Control Blanket Sales Market Share by Application (2018-2023)
- Figure 49. China Pre-Seeded Erosion Control Blanket Revenue Growth 2018-2023 (\$ Millions)
- Figure 50. Japan Pre-Seeded Erosion Control Blanket Revenue Growth 2018-2023 (\$ Millions)
- Figure 51. South Korea Pre-Seeded Erosion Control Blanket Revenue Growth 2018-2023 (\$ Millions)
- Figure 52. Southeast Asia Pre-Seeded Erosion Control Blanket Revenue Growth 2018-2023 (\$ Millions)
- Figure 53. India Pre-Seeded Erosion Control Blanket Revenue Growth 2018-2023 (\$ Millions)
- Figure 54. Australia Pre-Seeded Erosion Control Blanket Revenue Growth 2018-2023 (\$ Millions)
- Figure 55. China Taiwan Pre-Seeded Erosion Control Blanket Revenue Growth 2018-2023 (\$ Millions)
- Figure 56. Europe Pre-Seeded Erosion Control Blanket Sales Market Share by Country in 2022
- Figure 57. Europe Pre-Seeded Erosion Control Blanket Revenue Market Share by Country in 2022
- Figure 58. Europe Pre-Seeded Erosion Control Blanket Sales Market Share by Type (2018-2023)
- Figure 59. Europe Pre-Seeded Erosion Control Blanket Sales Market Share by Application (2018-2023)
- Figure 60. Germany Pre-Seeded Erosion Control Blanket Revenue Growth 2018-2023 (\$ Millions)
- Figure 61. France Pre-Seeded Erosion Control Blanket Revenue Growth 2018-2023 (\$ Millions)
- Figure 62. UK Pre-Seeded Erosion Control Blanket Revenue Growth 2018-2023 (\$ Millions)
- Figure 63. Italy Pre-Seeded Erosion Control Blanket Revenue Growth 2018-2023 (\$ Millions)
- Figure 64. Russia Pre-Seeded Erosion Control Blanket Revenue Growth 2018-2023 (\$ Millions)
- Figure 65. Middle East & Africa Pre-Seeded Erosion Control Blanket Sales Market



Share by Country in 2022

Figure 66. Middle East & Africa Pre-Seeded Erosion Control Blanket Revenue Market Share by Country in 2022

Figure 67. Middle East & Africa Pre-Seeded Erosion Control Blanket Sales Market Share by Type (2018-2023)

Figure 68. Middle East & Africa Pre-Seeded Erosion Control Blanket Sales Market Share by Application (2018-2023)

Figure 69. Egypt Pre-Seeded Erosion Control Blanket Revenue Growth 2018-2023 (\$ Millions)

Figure 70. South Africa Pre-Seeded Erosion Control Blanket Revenue Growth 2018-2023 (\$ Millions)

Figure 71. Israel Pre-Seeded Erosion Control Blanket Revenue Growth 2018-2023 (\$ Millions)

Figure 72. Turkey Pre-Seeded Erosion Control Blanket Revenue Growth 2018-2023 (\$ Millions)

Figure 73. GCC Country Pre-Seeded Erosion Control Blanket Revenue Growth 2018-2023 (\$ Millions)

Figure 74. Manufacturing Cost Structure Analysis of Pre-Seeded Erosion Control Blanket in 2022

Figure 75. Manufacturing Process Analysis of Pre-Seeded Erosion Control Blanket

Figure 76. Industry Chain Structure of Pre-Seeded Erosion Control Blanket

Figure 77. Channels of Distribution

Figure 78. Global Pre-Seeded Erosion Control Blanket Sales Market Forecast by Region (2024-2029)

Figure 79. Global Pre-Seeded Erosion Control Blanket Revenue Market Share Forecast by Region (2024-2029)

Figure 80. Global Pre-Seeded Erosion Control Blanket Sales Market Share Forecast by Type (2024-2029)

Figure 81. Global Pre-Seeded Erosion Control Blanket Revenue Market Share Forecast by Type (2024-2029)

Figure 82. Global Pre-Seeded Erosion Control Blanket Sales Market Share Forecast by Application (2024-2029)

Figure 83. Global Pre-Seeded Erosion Control Blanket Revenue Market Share Forecast by Application (2024-2029)



## I would like to order

Product name: Global Pre-Seeded Erosion Control Blanket Market Growth 2023-2029

Product link: https://marketpublishers.com/r/G298902B4DB9EN.html

Price: US\$ 3,660.00 (Single User License / Electronic Delivery)

If you want to order Corporate License or Hard Copy, please, contact our Customer

Service:

info@marketpublishers.com

# **Payment**

To pay by Credit Card (Visa, MasterCard, American Express, PayPal), please, click button on product page <a href="https://marketpublishers.com/r/G298902B4DB9EN.html">https://marketpublishers.com/r/G298902B4DB9EN.html</a>

To pay by Wire Transfer, please, fill in your contact details in the form below:

First name:	
Last name:	
Email:	
Company:	
Address:	
City:	
Zip code:	
Country:	
Tel:	
Fax:	
Your message:	
	**All fields are required
	Custumer signature

Please, note that by ordering from marketpublishers.com you are agreeing to our Terms & Conditions at <a href="https://marketpublishers.com/docs/terms.html">https://marketpublishers.com/docs/terms.html</a>

To place an order via fax simply print this form, fill in the information below and fax the completed form to +44 20 7900 3970